APPENDIX J

 ${\bf Analytical\ Laboratory\ Methods,\ Method\ Detection\ Limits,\ Reporting\ Limits,} \\ {\bf QA/QC\ Procedures,\ and\ ELAP\ Certifications}$

			TaatAmariaa	TestAmerica		Laboratory	Monthly Average Limits	Daily Max Limits	Daily Max Limits	Daily Max Limits	Receiving Water Limits	Receiving Water Sediment Limits
Method	Analyte	Units	Laboratory 2014 MDL	Laboratory 2014 RL	SWRCB ML	Laboratory vs ML(1)	019 Compliance	001 Benchmark 002 Benchmark 011 Compliance 018 Compliance 019 Compliance	003-010 Compliance	012-014 Benchmark	Arroyo Simi	Arroyo Simi
EPA 624 - Low-level	1,1,1-Trichloroethane	ug/L	0.25	0.5	2							
	1,1,2,2-Tetrachloroethane	ug/L	0.25	0.5	1							
	1,1,2-Trichloroethane	ug/L	0.25	0.5	2							
	1,1-Dichloroethane	ug/L	0.25	0.5	1							
	1,1-Dichloroethene	ug/L	0.25	0.5	2		3.2	6.0				
	1,2-Dichlorobenzene	ug/L	0.25	0.5	2							
	1,2-Dichloroethane	ug/L	0.25	0.5	2	PL <ml< td=""><td></td><td>0.5</td><td></td><td></td><td></td><td></td></ml<>		0.5				
	1,2-Dichloropropane	ug/L	0.25	0.5	1							
	1,3-Dichlorobenzene	ug/L	0.25	0.5	2							
	1,3-Dichloropropene (reported as cis & trans)	ug/L	0.25	0.5	2							
	1,4-Dichlorobenzene	ug/L	0.25	0.5	2							
	Benzene	ug/L	0.25	0.5	2							
	Bromodichloromethane	ug/L	0.25	0.5	2							
	Bromoform	ug/L	0.4	1	2							
	Bromomethane	ug/L	0.25	0.5	2							
	Carbon tetrachloride	ug/L	0.25	0.5	2							
	Chlorobenzene	ug/L	0.25	0.5	2							
	Chloroethane	ug/L	0.4	1	2							
	Chloroform	ug/L	0.25	0.5	2							
	Chloromethane	ug/L	0.25	0.5	2							
	Dibromochloromethane	ug/L	0.25	0.5	2							
	Ethylbenzene	ug/L	0.25	0.5	2							
	Methylene chloride	ug/L	0.88	1	2							
	Tetrachloroethene	ug/L	0.25	0.5	2							
	Toluene	ug/L	0.25	0.5	2							
	trans-1,2-Dichloroethene	ug/L	0.25	0.5	1							
	Trichloroethene	ug/L	0.25	0.5	2			5.0				
	Vinyl chloride	ug/L	0.25	0.5	2							
	1,2,3-Trichloropropane	ug/L	0.25	0.5	n/a							
	m,p-Xylenes	ug/L	0.5	1	n/a							
	Naphthalene	ug/L	0.4	1	n/a					21		
	o-Xylene	ug/L	0.25	0.5	n/a							
	Trichlorofluoromethane	ug/L	0.25	0.5	n/a							
VOC - Add-ons (EPA 624)	1,1,2-Trichloro-1,2,2-Trifluoromethane (Freon 113)	ug/L	0.5	2	n/a							
	1,2-Dichloro-1,1,2-Trichloroethane (Freon 123a)	ug/L	1	2	n/a							
	Cyclohexane (TIC)	ug/L	1	2	n/a							
EPA 624/8260B A-A+2CVE LOW	Acrolein	ug/L	2.5	5	5							
	Acrylonitrile	ug/L	1	2	2							
	2-Chloroethylvinylether	ug/L	1	2	1	ML <mdl< td=""><td></td><td></td><td></td><td></td><td></td><td></td></mdl<>						

			TestAmerica	TestAmerica		Laboratory	Monthly Average Limits	Daily Max Limits	Daily Max Limits	Daily Max Limits	Receiving Water Limits	Receiving Water Sediment Limits
Method	Analyte	Units	Laboratory 2014 MDL	Laboratory 2014 RL	SWRCB ML	vs ML(1)	019 Compliance	001 Benchmark 002 Benchmark 011 Compliance 018 Compliance 019 Compliance	003-010 Compliance	012-014 Benchmark	Arroyo Simi	Arroyo Simi
EPA 625+NDMA+Hydrazine -Low-level	1,2,4-Trichlorobenzene	ug/L	0.5	1	5			•				
-	1,2-Dichlorobenzene	ug/L	0.2	0.5	2							
	1,2-Diphenylhydrazine/Azobenzene	ug/L	0.5	1	1							
	1,3-Dichlorobenzene	ug/L	0.2	0.5	1							
	1,4-Dichlorobenzene	ug/L	0.2	0.5	1							
	2,4,6-Trichlorophenol	ug/L	0.5	1	10	PL <ml< td=""><td>6.5</td><td>13</td><td></td><td></td><td></td><td></td></ml<>	6.5	13				
	2,4-Dichlorophenol	ug/L	1	2	5							
	2,4-Dimethylphenol	ug/L	1	2	2							
	2,4-Dinitrophenol	ug/L	2	5	5							
	2,4-Dinitrotoluene	ug/L	2	5	5		9.1	18				
	2,6-Dinitrotoluene	ug/L	2	5	5							
	2-Chloronaphthalene	ug/L	0.2	0.5	10							
	2-Chlorophenol	ug/L	0.5	1	5							
	2-Nitrophenol	ug/L	1	2	10							
	3,3-Dichlorobenzidine	ug/L	2	5	5							
	4,6-Dinitro-2-methylphenol	ug/L	2	5	5							
	4-Bromophenyl phenyl ether	ug/L	0.5	1	5							
	4-Chloro-3-methylphenol	ug/L	1	2	1	ML <rl< td=""><td></td><td></td><td></td><td></td><td></td><td></td></rl<>						
	4-Chlorophenyl phenyl ether	ug/L	0.2	0.5	5							
	4-Nitrophenol	ug/L	2	5	10							
	Acenaphthene	ug/L	0.2	0.5	1							
	Acenaphthylene	ug/L	0.2	0.5	10							
	Anthracene	ug/L	0.2	0.5	10							
	Benzidine	ug/L	10	20	5	ML <mdl< td=""><td></td><td></td><td></td><td></td><td></td><td></td></mdl<>						
	Benzo(a)anthracene	ug/L	2	5	5							
	Benzo(a)pyrene	ug/L	1	2	10							
	Benzo(b)fluoranthene	ug/L	1	2	10							
	Benzo(g,h,i)perylene	ug/L	2	5	5							
	Benzo(k)fluoranthene	ug/L	0.2	0.5	10					+		
	Bis(2-chloroethoxy)methane	ug/L	0.2	0.5	5					†		
	Bis(2-chloroethyl)ether	ug/L	0.2	0.5	1					†		
	Bis(2-chloroisopropyl)ether	ug/L	0.2	0.5	2							
	Bis(2-ethylhexyl)phthalate	ug/L	2	5	5	PL <ml&rl< td=""><td></td><td>4.0</td><td></td><td>†</td><td></td><td></td></ml&rl<>		4.0		†		
	Butyl benzyl phthalate	ug/L	2	5	10					†		
	Chrysene	ug/L	0.2	0.5	10					†		
	Dibenz(a,h)anthracene	ug/L	0.2	0.5	10					†		
	Diethyl phthalate	ug/L	0.5	1	2					†		
	Dimethyl phthalate	ug/L	0.2	0.5	2					+		
	Di-n-butyl phthalate	ug/L	1	2	10					+		
	Di-n-octyl phthalate	ug/L	2	5	10							
	Fluoranthene	ug/L	0.2	0.5	10		 			+	+	
	Fluorene	ug/L ug/L	0.2	0.5	10					+		
	Hexachlorobenzene	ug/L ug/L	0.2	1	10					+		
	Hexachlorobutadiene	ug/L ug/L	0.5	2	1	ML <rl< td=""><td></td><td></td><td></td><td>+</td><td>+</td><td></td></rl<>				+	+	
	i iezaci ilotobulaulette	ug/L	0.5		l l	IVIL≤I∖L					J	

			TestAmerica	TestAmerica		Laboratory	Monthly Average Limits	Daily Max Limits	Daily Max Limits	Daily Max Limits	Receiving Water Limits	Receiving Water Sediment Limits
Method	Analyte	Units	Laboratory 2014 MDL	Laboratory 2014 RL	SWRCB ML	Laboratory vs ML(1)	019 Compliance	001 Benchmark 002 Benchmark 011 Compliance 018 Compliance 019 Compliance	003-010 Compliance	012-014 Benchmark	Arroyo Simi	Arroyo Simi
EPA 625+NDMA+Hydrazine -Low-level	Hexachlorocyclopentadiene	ug/L	2	5	5							
	Hexachloroethane	ug/L	0.5	3	1	ML <mdl< td=""><td></td><td></td><td></td><td></td><td></td><td></td></mdl<>						
	Indeno(1,2,3-cd)pyrene	ug/L	1	2	10							
	Isophorone	ug/L	0.5	1	1							
	Naphthalene	ug/L	0.5	1	1							
	Nitrobenzene	ug/L	0.5	1	1							
	n-Nitrosodimethylamine	ug/L	1	2	5		8.1	16				
	n-Nitroso-di-n-propylamine	ug/L	1	2	5							
	n-Nitrosodiphenylamine	ug/L	0.5	1	1							
	Pentachlorophenol	ug/L	1	2	5		8.2	16.5				
	Phenanthrene	ug/L	0.2	0.5	5							
	Phenol	ug/L	0.5	1	1							
	Pyrene	ug/L	0.2	0.5	10							
PCB, Low Level (EPA 608)	Aroclor 1016	ug/L	0.25	0.5	0.5	PL <ml&mdl< td=""><td></td><td></td><td></td><td></td><td>0.0003</td><td>0.12 / 25.7</td></ml&mdl<>					0.0003	0.12 / 25.7
	Aroclor 1221	ug/L	0.25	0.5	0.5	PL <ml&mdl< td=""><td></td><td></td><td></td><td></td><td>0.0003</td><td>0.12 / 25.7</td></ml&mdl<>					0.0003	0.12 / 25.7
	Aroclor 1232	ug/L	0.25	0.5	0.5	PL <ml&mdl< td=""><td></td><td></td><td></td><td></td><td>0.0003</td><td>0.12 / 25.7</td></ml&mdl<>					0.0003	0.12 / 25.7
	Aroclor 1242	ug/L	0.25	0.5	0.5	PL <ml&mdl< td=""><td></td><td></td><td></td><td></td><td>0.0003</td><td>0.12 / 25.7</td></ml&mdl<>					0.0003	0.12 / 25.7
	Aroclor 1248	ug/L	0.25	0.5	0.5	PL <ml&mdl< td=""><td></td><td></td><td></td><td></td><td>0.0003</td><td>0.12 / 25.7</td></ml&mdl<>					0.0003	0.12 / 25.7
	Aroclor 1254	ug/L	0.25	0.5	0.5	PL <ml&mdl< td=""><td></td><td></td><td></td><td></td><td>0.0003</td><td>0.12 / 25.7</td></ml&mdl<>					0.0003	0.12 / 25.7
	Aroclor 1260	ug/L	0.25	0.5	0.5	PL <ml&mdl< td=""><td></td><td></td><td></td><td></td><td>0.0003</td><td>0.12 / 25.7</td></ml&mdl<>					0.0003	0.12 / 25.7
Pesticides, Low Level (EPA 608)	Aldrin	ug/L	0.0015	0.005	0.005							
	alpha-BHC	ug/L	0.0025	0.005	0.01		0.01	0.03				
	beta-BHC	ug/L	0.0038	0.0095	0.005	MDL <ml<rl< td=""><td></td><td></td><td></td><td></td><td></td><td></td></ml<rl<>						
	delta-BHC	ug/L	0.0035	0.005	0.005							
	gamma-BHC (Lindane)	ug/L	0.003	0.01	0.02							
	Chlordane	ug/L	0.08	0.1	0.1	PL <ml&mdl< td=""><td></td><td></td><td></td><td></td><td>0.001</td><td>0.0033 / 0.0033</td></ml&mdl<>					0.001	0.0033 / 0.0033
	4,4'-DDD	ug/L	0.004	0.005	0.05	PL <ml&mdl< td=""><td></td><td></td><td></td><td></td><td>0.0014</td><td>0.002 / 0.014</td></ml&mdl<>					0.0014	0.002 / 0.014
	4,4'-DDE	ug/L	0.003	0.005	0.05	PL <ml&mdl< td=""><td></td><td></td><td></td><td></td><td>0.001</td><td>0.0014 / 0.17</td></ml&mdl<>					0.001	0.0014 / 0.17
	4,4'-DDT	ug/L	0.004	0.01	0.01	PL <ml&mdl< td=""><td></td><td></td><td></td><td></td><td>0.001</td><td>0.0003 / 0.025</td></ml&mdl<>					0.001	0.0003 / 0.025
	Dieldrin	ug/L	0.002	0.005	0.01	PL <ml&mdl< td=""><td></td><td></td><td></td><td></td><td>0.0002</td><td>0.0002 / 0.0011</td></ml&mdl<>					0.0002	0.0002 / 0.0011
	Endosulfan I	ug/L	0.003	0.005	0.02							
	Endosulfan II	ug/L	0.002	0.005	0.01							
	Endosulfan sulfate	ug/L	0.003	0.01	0.05							
	Endrin	ug/L	0.002	0.005	0.01							
	Endrin aldehyde	ug/L	0.002	0.01	0.01							
	Heptachlor	ug/L	0.003	0.01	0.01							
	Heptachlor epoxide	ug/L	0.0025	0.005	0.01							
	Toxaphene	ug/L	0.25	0.5	0.5	PL <ml&mdl< td=""><td></td><td></td><td></td><td></td><td>0.0003</td><td>0.0006 / 0.23</td></ml&mdl<>					0.0003	0.0006 / 0.23
(EPA 525.2)	Chlorpyrifos	ug/L	0.5	1	n/a	PL <mdl< td=""><td></td><td></td><td></td><td></td><td>0.02</td><td></td></mdl<>					0.02	
(LFA 323.2)	Diazinon	ug/L ug/L	0.5	0.25	n/a	PL <rl< td=""><td></td><td></td><td></td><td></td><td>0.02</td><td></td></rl<>					0.02	
	DIALITUIT	uy/L	0.12	0.20	11/a	FLSKL					0.10	

			TastAmarias	Toot A monico		Laboratomy	Monthly Average Limits	Daily Max Limits	Daily Max Limits	Daily Max Limits	Receiving Water Limits	Receiving Water Sediment Limits
Method	Analyte	Units	TestAmerica Laboratory 2014 MDL	TestAmerica Laboratory 2014 RL	SWRCB ML	Laboratory vs ML(1)	019 Compliance	001 Benchmark 002 Benchmark 011 Compliance 018 Compliance 019 Compliance	003-010 Compliance	012-014 Benchmark	Arroyo Simi	Arroyo Simi
SW8141	Chlorpyrifos	ug/L	0.34	1.4	n/a	PL <mdl< td=""><td></td><td></td><td></td><td></td><td>0.02</td><td></td></mdl<>					0.02	
	Diazinon	ug/L	0.14	0.47	n/a	PL <rl< td=""><td></td><td></td><td></td><td></td><td>0.16</td><td></td></rl<>					0.16	
ICD/MC 200 c	Anti-nan-		0.5	0	0.5	MI DI		0.0	0.0			
ICP/MS 200.8	Antimony	ug/L	0.5 0.25	2	0.5 0.25	ML <rl< td=""><td>2.0</td><td>6.0 3.1/4.0</td><td>6.0 3.1 (outfall 008) / 4.0</td><td>2.4</td><td></td><td></td></rl<>	2.0	6.0 3.1/4.0	6.0 3.1 (outfall 008) / 4.0	2.4		
	Cadmium	ug/L	0.25	2	0.25	ML <rl ML<rl< td=""><td>2.0 7.1</td><td></td><td></td><td>3.1 14</td><td></td><td></td></rl<></rl 	2.0 7.1			3.1 14		
	Copper	ug/L	8	20			7.1	14 0.3	14	14		
	Iron Lead	ug/L ug/L	0.5	1	n/a 0.5	 ML <rl< td=""><td>2.6</td><td>5.2</td><td>5.2</td><td>5.2</td><td></td><td></td></rl<>	2.6	5.2	5.2	5.2		
	Selenium	ug/L	0.5	2	2	IVIL <nl< td=""><td>4.1</td><td>8.2/5</td><td>5 (outfall 008)</td><td>5.2</td><td></td><td></td></nl<>	4.1	8.2/5	5 (outfall 008)	5.2		
	Silver	ug/L	0.5	1	10	PL <ml< td=""><td>2.0</td><td>4.1</td><td>J (Julian Juo)</td><td>5</td><td></td><td></td></ml<>	2.0	4.1	J (Julian Juo)	5		
	Thallium	ug/L	0.5	1	10	FL <ivil< td=""><td>2.0</td><td>2.0</td><td>2.0</td><td></td><td></td><td></td></ivil<>	2.0	2.0	2.0			
	Zinc	ug/L	2.5	20	20		54	119	159 (outfall 008)	159		
	Zilic	ug/L	2.5	20	20		34	113	133 (Odilali 000)	100		
ICP 200.7	Aluminum	ug/L	25	50	n/a							
101 200.7	Arsenic	ug/L	7	10	10			10				
	Barium	ug/L	5	10	n/a			1.0				
	Beryllium	ug/L	1	2	2			4.0				
	Boron	ug/L	0.01	0.05	n/a				1.0			
	Calcium	ug/L	0.05	0.1	n/a							
	Chromium	ug/L	2.5	5	10		see Cr VI	see Cr VI				
	Cobalt	ug/L	2.5	10	n/a							
	Hardness as CaCO3	mg/L	0.17	0.33	n/a							
	Iron	ug/L	0.01	0.04	n/a			0.3				
	Manganese	ug/L	10	20	n/a			50				
	Nickel	ug/L	5	10	20		35	96	100			
	Silver	ug/L	5	10	10	PL <ml< td=""><td>2.0</td><td>4.1</td><td></td><td></td><td></td><td></td></ml<>	2.0	4.1				
	Vanadium	ug/L	5	10	n/a							
	Zinc	ug/L	10	20	20		54	119	159 (outfall 008)	159		
Mercury (EPA 245.1)	Mercury	ug/L	0.1	0.2	0.5		0.05	0.10	0.13	0.10		
Chromium VI (EPA 218.6)	Chromium IV	ug/L	0.25	1	10	PL <ml< td=""><td>8</td><td>16</td><td></td><td></td><td></td><td></td></ml<>	8	16				
Chromium III (calc)	Chromium III (calc)	ug/L	n/a	n/a	n/a							
Cyanide by EPA (SM4500)	Cyanide	ug/L	3	5	5.0	PL <ml&rl< td=""><td>4.3</td><td>8.5</td><td>9.5</td><td></td><td></td><td></td></ml&rl<>	4.3	8.5	9.5			
Asbestos by EPA 600	Asbestos	MFL	n/a	n/a	n/a							
EPA 8260B-Mod	1,4-Dioxane	ug/L	0.5	2	n/a					3		
EPA 8015-Mod	Diesel Range Organics (DRO)	mg/L	0.1	0.55	n/a					100		
LI A GUIS-IVIOU	Gasoline Range Organics (GRO)	mg/L	0.025	0.05	n/a					100		
	Casoline Mange Organics (GNO)	IIIg/L	0.023	0.03	11/4					100		

			TestAmerica	TestAmerica		Laboratory	Monthly Average Limits	Daily Max Limits	Daily Max Limits	Daily Max Limits	Receiving Water Limits	Receiving Water Sediment Limits
Method	Analyte	Units	Laboratory 2014 MDL	Laboratory 2014 RL	SWRCB ML	vs ML(1)	019 Compliance	001 Benchmark 002 Benchmark 011 Compliance 018 Compliance 019 Compliance	003-010 Compliance	012-014 Benchmark	Arroyo Simi	Arroyo Simi
EPA 314.0	Perchlorate	ug/L	0.95	4	n/a			6.0	6.0	6.0		
EPA 1613	TODD TEO	/!	/	/	- /-		4 405 00	0.005.00	0.005.00	0.005.00		
EPA 1613	TCDD TEQ	ug/L	n/a	n/a	n/a		1.40E-08	2.80E-08	2.80E-08	2.80E-08		
General Chemistry, (Field Test)	Dissolved Oxygen	mg/L	n/a	n/a	n/a							
,	Total Residual Chlorine (Field Test)	mg/L	n/a	n/a	n/a			0.1				
General Chemistry, EPA 120.1	Conductivity (umhos/cm)	mg/L	n/a	1	n/a							
	011000 (400411514)				,		10	45	45	45		
General Chemistry, EPA 1664	Oil & Grease (1664-HEM)	mg/L	1.4	5	n/a		10	15	15	15		
General Chemistry, EPA 180.1	Turbidity (NTU)	mg/L	0.04	0.1	n/a							
General Ghermatry, El A 100.1	Turbidity (NTO)	IIIg/L	0.04	0.1	11/a							
General Chemistry, EPA 300	Chloride	mg/L	0.25	0.5	n/a			150	150	150		
,	Nitrate + Nitrite-N	mg/L	0.11	0.15	n/a			8	8 (outfall 008) / 10	8		
	Nitrate-N	mg/L	0.055	0.11	n/a			8	8 (outfall 008)	8		
	Nitrite-N	mg/L	0.07	0.15	n/a			1	1 (outfall 008)	1		
	Sulfate	mg/L	0.25	0.5	n/a			300	250 / 300 (outfall 008)	300		
General Chemistry, SM2320B	Alkalinity, Bicarbonate	mg/L	n/a	4	n/a							
	Alkalinity, Carbonate	mg/L	n/a	4	n/a							
	Alkalinity, Hydroxide	mg/L	n/a	4	n/a							
	Alkalinity, Total (as CaCO3)	mg/L	n/a	4	n/a							
0 101 11 0105100	7 (18)	, ,	_	10	,			050	050 (050 (16 11 000)	050		
General Chemistry, SM2540C	Total Dissolved Solids	mg/L	5	10	n/a			950	850 / 950 (outfall 008)	950		
General Chemistry, SM2540D	Suspended Soilids (TSS)	mg/L	0.5	1	n/a		15	45		45		
General Chemistry, SM2340D	ouspended domas (100)	IIIg/L	0.5	1	11/4		13	+0		73		
General Chemistry, SM2540F	Settleable Solids (ml/L)	mg/L	n/a	0.1	n/a		0.1	0.3		0.3		
, , , , , , , , , , , , , , , , , , ,												
General Chemistry, SM4500F-C	Fluoride	mg/L	0.05	0.1	n/a			1.6	1.6	1.6		
General Chemistry, SM4500-NH3	Ammonia-N	mg/L	0.1	0.2	n/a		1.96	10.1	10.1 (outfall 008)	10.1		
0 101 14 0050107	1000	,	0.5					0.0				
General Chemistry, SM5210B	BOD	mg/L	0.5	2	n/a		20	30				
General Chemistry, SM5310B	Total Organic Carbon	mg/L	0.65	1	n/a							
General Gheillistry, Sivissive	Total Organic Garbon	IIIg/L	0.00	 	11/0							
General Chemistry, SM5540	Detergents (MBAS)	mg/L	0.05	0.1	n/a			0.5	†	1	†	<u> </u>
,,			1.00	51.	, 5			3.0				
Radiochemistry	Uranium	pCi/L	n/a	n/a	n/a			20	20			

NPDES PERMIT CA0001309 THE BOEING COMPANY VENTURA COUNTY, CALIFORNIA

			TestAmerica	TestAmerica		Laboratory	Monthly Average Limits	Daily Max Limits	Daily Max Limits	Daily Max Limits	Receiving Water Limits	Receiving Water Sediment Limits
Method	Analyte	Units	Laboratory 2014 MDL	Laboratory 2014 RL	SWRCB ML	vs ML(1)	019 Compliance	001 Benchmark 002 Benchmark 011 Compliance 018 Compliance 019 Compliance	003-010 Compliance	012-014 Benchmark	Arroyo Simi	Arroyo Simi
Radiochemistry, EPA 900	Gross Alpha	pCi/L	n/a	n/a	n/a			15	15			
	Gross Beta	pCi/L	n/a	n/a	n/a			50	50			
Radiochemistry, EPA 901.1	Cesium-137	pCi/L	n/a	n/a	n/a			200	200			
	Potassium-40	pCi/L	n/a	n/a	n/a							
Radiochemistry, EPA 903/904	Radium 226 + 228	pCi/L	n/a	n/a	n/a			5.0	5.0			
Radiochemistry, EPA 905.0	Strontium 90	pCi/L	n/a	n/a	n/a			8.0	8.0			
Radiochemistry, EPA 906.0	Tritium	pCi/L	n/a	n/a	n/a			20000	20000			
8315M (Truesdail Lab)	Dimethyl hydrazine	ug/L	n/a	n/a	n/a							
	Hydrazine	ug/L	n/a	n/a	n/a							
	Monomethyl hydrazine	ug/L	n/a	n/a	n/a							
Toxicity (Aquatic Lab), EPA 600/4-90/027F	Acute Toxicity	% Survival	n/a	n/a	n/a			70	70	70		
Toxicity (Aquatic Lab), EPA 1002	Chronic Toxicity	TUc	n/a	n/a	n/a			1.0	1.0	1.0		
Biological, SM9221F	E. Coli	MPN	n/a	n/a	n/a						235	
				,								
Biological, A9221E	Fecal Coliform	MPN	n/a	n/a	n/a						400	
<u> </u>		1451	,	,	,							
Biological	Total Coliform	MPN	n/a	n/a	n/a							

SWRCB = State Water Resources Control Board

Columns are used to compare laboratory's reporting limits (RLs) and method detection limits (MDLs) to the SWRCB Minimum Levels (MLs) and the permit limits (PL)

(1) This column indicates the status of analytical capabilities if the ML is < the laboratory RL or MDL.

If nothing is displayed in the cell, the RL meets the ML and the Permit Limit.

The following designations which are in the table, summarize the comparison of RLs, MDLs, MLs, and permit limits:

-- = Laboratory reporting limit meets ML and permit limit requirements

ML< MDL = The laboratory method detection limit does not meet the ML

MDL<ML<RL = The ML is less than RL, but greater than the MDL

PL<ML = The established permit limit is less than the ML

PL < ML&RL = The permit limit is less than the ML and the RL

PL < ML&MDL = The permit limit is less than the ML and the MDL

PL < RL = The permit limit is less than the RL

PL < MDL = The permit limit is less than the MDL

The receiving water sediment limits are included for reference are not compared to the ML.

The VOC and SVOC SWRCB ML are GCMS.

MFL = million fibers per liter mg/L = milligrams per liter

MPN = most probable number per 100 milliliters

pCi/L = picocurries per liter µg/L = micrograms per liter % survival = percent survival

n/a = not applicable





SOP CF No. IR-QAM_r3-CF1 Effective Date: 01/12/2015

Page No.: 1 of 2

FACILITY SOP ATTACHMENT

SOP NUMBER: IR-QAM, Rev. 3 (06/20/2014)	CHANGE FORM ID: CF1
SOP TITLE: Quality Assurance Manual	
REASON FOR ADDITION OR CHANGE (Use additional sho	ets if necessary):
Change in approval signatories.	
CHANGE OR ADDITION (Use additional sheets if necessary)	
The current Title Page (page 2 of 179) has been updated to refle the Irvine facility. See attached.	ct recent management changes at
Prepared By: D. Dawes	
APPROVED BY:	
1/12	115
Interim Laboratory Director Date/	
Photo 1-12	2-2015
Quality Assurance Manager Date	
Man dieti	
Technical Manager Date	
- And Andrew And	

Control Copy Number _____





SOP CF No. IR-QAM_r3-CF1 Effective Date: 01/12/2015

Page No.: 2 of 2

Title Page Attachment

Document No.: IR-QAM

Revision No.: 3 Effective Date: 06/20/2014

Page 2 of 179

Title Page:

Quality Assurance Manual Approval Signatories

Interim Laboratory Director - Ben Beauchaine

Date

Quality Assurance Manager - Maria Friedman

Date

Technical Manager - Ben Beauchaine

Date

Company Confidential & Proprietary



Effective Date: 06/20/2014

Page 1 of 179

Quality Assurance Manual

TestAmerica Irvine
17461 Derian Avenue, Suite 100
Irvine, CA 92614
Tel 949-261-1022
Fax 949-260-3299

www.testamericainc.com

Copyright Information:

This documentation has been prepared by TestAmerica Laboratories, Inc. and its affiliates ("TestAmerica"), solely for their own use and the use of their customers in evaluating their qualifications and capabilities in connection with a particular project. The user of this document agrees by its acceptance to return it to TestAmerica upon request and not to reproduce, copy, lend, or otherwise disclose its contents, directly or indirectly, and not to use if for any other purpose other than that for which it was specifically provided. The user also agrees that where consultants or other outside parties are involved in the evaluation process, access to these documents shall not be given to said parties unless those parties also specifically agree to these conditions.

THIS DOCUMENT CONTAINS VALUABLE CONFIDENTIAL AND PROPRIETARY INFORMATION. DISCLOSURE, USE OR REPRODUCTION OF THESE MATERIALS WITHOUT THE WRITTEN AUTHORIZATION OF TESTAMERICA IS STRICTLY PROHIBITED. THIS UNPUBLISHED WORK BY TESTAMERICA IS PROTECTED BY STATE AND FEDERAL LAW OF THE UNITED STATES. IF PUBLICATION OF THIS WORK SHOULD OCCUR THE FOLLOWING NOTICE SHALL APPLY:

©COPYRIGHT 2014 TESTAMERICA LABORATORIES, INC. ALL RIGHTS RESERVED

Facility Distribution No.:	Distributed To:	

Document No.: IR-QAM

Revision No.: 3

Effective Date: 06/20/2014

Page 2 of 179

Title Page:

Quality Assurance Manual Approval Signatories

ZAM Mellen	06/20/2014
Labórátory Director – Kirk Miltimore	Date /
anship I am	6-20-2014
Quality Assurance Manager – Maria Friedman	Date
	6/20/2014
Technical Manager (Chemistry) – Ben Beauchaine	Date
Muismi	6/20/14
Technical Manager (Microbiology) – Priyuni Patel	Date

Document No.: IR-QAM
Revision No.: 3
Effective Date: 06/20/2014

Page 3 of 179

SECTION 2

TABLE OF CONTENTS

0		2009	ISO/IEC	
Section No.	Title	TNI Standard Reference	17025:2005(E) Reference	Page No.
-	COVER PAGE	V1M2 4.2.8.3	•	COVER
1	TITLE PAGE			2
2	TABLE OF CONTENTS	V1M2 4.2.8.3-4.2.8.4		3
3	INTRODUCTION, SCOPE AND APPLICABILITY	V1M2 4.2.8.4		15
3.1	Introduction And Compliance References	V1M2 1.1; 1.2; 2.0; 3.2; 4.1.2; 4.2.4	4.1.2; 4.2.4	15
3.2	Terms And Definitions	V1M2 3.0; 4.2.4	4.2.4	15
3.3	Scope / Fields Of Testing	V1M2 1.2; 4.2.4	4.1.2; 4.2.4	16
3.4	Management Of The Manual	V1M2 4.2.1; 4.2.7; 4.3.3.2; 4.3.3.3	4.2.1; 4.2.7; 4.3.3.2; 4.3.3.3	16
4	MANAGEMENT REQUIREMENTS	V1M2 4.0		17
4.1	Overview	V1M2 4.1.1, 4.1.3; 4.1.5	4.1.1; 4.1.3; 4.1.5; 4.2.6	17
4.2	Roles And Responsibilities	V1M2 4.1.4; 4.1.5; 4.1.6; 4.2.1; 4.2.6; 5.2.4	4.1.3; 4.1.5; 4.1.6; 4.2.1; 4.2.6; 5.2.4	17
4.3	Deputies	V1M2 4.1.5; 4.1.7.2; 4.2.7	4.1.5; 4.2.7	26
5	QUALITY SYSTEM			30
5.1	Quality Policy Statement	V1M2 4.1.5; 4.2.2; 4.2.3; 4.2.8.3	4.1.5; 4.2.2; 4.2.3	30
5.2	Ethics And Data Integrity	V1M2 4.1.5; 4.16; 4.2.2; 4.2.8.1; 5.2.7	4.1.5; 4.2.2	30
5.3	Quality System Documentation	V1M2 4.1.5; 4.2.2; 4.2.5	4.2.2; 4.2.5	31
5.4	QA/QC Objectives For The Measurement Of Data	V1M2 4.2.2	4.1.5; 4.2.2	32
5.5	Criteria For Quality Indicators			34
5.6	Statistical Quality Control			34
5.7	Quality System Metrics	\/4840		35
6	DOCUMENT CONTROL	V1M2 4.2.7; 4.3.1; 4.3.2.2 ; 4.3.3.3; 4.3.3.4	4.2.7; 4.3.1; 4.3.2.2; 4.3.3.3; 4.3.3.4	36
6.1	Overview			36
6.2	Document Approval And Issue	V1M2 4.3.2; 4.3.2.1- 4.3.2.3; 4.3.3.1	4.3.2.1; 4.3.2.2; 4.3.2.3; 4.3.3.1	36
6.3	Procedures For Document Control Policy	V1M2 4.3.2.1–4.3.2.2; 4.3.3.1	4.3.2.1; 4.3.2.2; 4.3.3.1	37
6.4	Obsolete Documents	V1M2 4.3.2.1–4.3.2.2	4.3.2.1; 4.3.2.2	37

Document No.: IR-QAM Revision No.: 3 Effective Date: 06/20/2014 Page 4 of 179

Section No.	Title	2009 TNI Standard Reference	ISO/IEC 17025:2005(E) Reference	Page No.
7	SERVICE TO THE CLIENT	V1M2	4.4.1; 4.4.2; 4.4.3;	38
7.1	Overview	4.4.1 - 4.4.4 V1M2	4.4.4 4.4.5; 5.7.1	38
7.2	Review Sequence And Key Personnel	4.4.5; 4.5.5; 5.7.1 V1M2 4.4.5	4.4.5	39
7.3	Documentation	V1M2 5.7.1	5.7.1	40
7.4	Special Services	V1M2 4.7.1-4.7.2	4.7.1; 4.7.2	41
7.5	Client Communication	V1M2	4.7.1; 4.7.2	42
7.6	Reporting	4.7.1-4.7.2 V1M2	4.7.1; 4.7.2	42
7.7	Client Surveys	4.7.1-4.7.2 V1M2	4.7.1; 4.7.2	42
8	SUBCONTRACTING OF TESTS	4.7.1-4.7.2 V1M2 4.4.3; 4.5.4	4.4.3; 4.5.4	43
8.1	Overview	V1M2 4.5.1 - 4.5.3; 4.5.5; 5.3.1	4.5.1; 4.5.2; 4.5.3; 5.3.1	43
8.2	Qualifying And Monitoring Subcontractors	V1M2 4.5.1; 4.5.2; 4.5.3; 4.5.5	4.5.1; 4.5.2; 4.5.3	43
8.3	Oversight And Reporting	V1M2 4.5.5		45
8.4	Contingency Planning			46
9	PURCHASING SERVICES AND SUPPLIES	V1M2 4.6.1	4.6.1	48
9.1	Overview	V1M2 4.6.2; 4.6.3; 4.6.4	4.6.2; 4.6.3; 4.6.4	48
9.2	Glassware	V1M2 5.5.13.1		48
9.3	Reagents, Standards, And Supplies	V1M2 4.6.2; 4.6.3; 4.6.4	4.6.2; 4.6.3; 4.6.4	48
9.4	Purchase Of Equipment / Instruments / Software	,		50
9.5	Services			51
9.6	Suppliers			51
10	COMPLAINTS	V1M2 4.8	4.8	54
10.1	Overview			54
10.2	External Complaints			54
10.3	Internal Complaints			55
10.4	Management Review			55
11	CONTROL OF NONCONFORMING WORK	V1M2 4.9.1; 5.10.5	4.9.1; 5.10.5	56
11.1	Overview	V1M2 4.9.1; 4.11.3; 4.11.5	4.9.1; 4.11.3; 4.11.5	56
11.2	Responsibilities And Authorities	V1M2 4.9.1; 4.11.3; 4.11.5; 5.2.7	4.9.1; 4.11.3; 4.11.5	56
11.3	Evaluation Of Significance And Actions Taken	V1M2 4.9.1; 4.11.3; 4.11.5	4.9.1; 4.11.3; 4.11.5	57
11.4	Prevention Of Nonconforming Work	V1M2	4.9.2; 4.11.2	57

Section No.	Title	2009 TNI Standard Reference 4.9.4; 4.11.2	ISO/IEC 17025:2005(E) Reference	Page No.
11.5	Method Suspension / Restriction (Stop Work Procedures)	V1M2 4.9.1; 4.9.2; 4.11.5	4.9.1; 4.9.2; 4.11.5	58
12	CORRECTIVE ACTION	V1M2 4.11		59
12.1	Overview	V1M2 . 4.9.2; 4.11.1; 4.11.2	4.9.2; 4.11.1; 4.11.2	59
12.2	General	V1M2 4.11.2; 4.11.3	4.11.2; 4.11.3	59
12.3	Closed-Loop Corrective Action Process	V1M2 4.11.2; 4.11.3; 4.11.4; 4.11.6; 4.11.7; 4.12.2	4.11.2; 4.11.3; 4.11.4; 4.12.2	60
12.4	Technical Corrective Actions	V1M2 4.11.6		62
12.5	Basic Corrections	V1M2 4.11.1; 4.13.2.3	4.11.1; 4.13.2.3	63
13	PREVENTIVE ACTION / IMPROVEMENT	V1M2 4.10; 4.12.1; 4.12.2	4.10; 4.12.1; 4.12.2	70
13.1	Overview	V1M2 4.15.1; 4.15.2	4.15.1; 4.15.2	70
13.2	Management Of Change			71
14	CONTROL OF RECORDS	V1M2 4.2.7; 4.13.1.1; 4.13.3	4.2.7; 4.13.1.1	72
14.1	Overview	V1M2 4.13.1.1; 4.13.1.2; 4.13.1.3; 4.13.1.4; 4.13.2.1; 4.13.2.2; 4.13.2.3; 4.13.3	4.13.1.1; 4.13.1.2; 4.13.1.3; 4.13.1.4; 4.13.2.1; 4.13.2.2; 4.13.2.3	72
14.2	Technical And Analytical Records	V1M2 4.13.2.2 - 4.13.2.3	4.13.2.2; 4.13.2.3	77
14.3	Laboratory Support Activities			78
14.4	Administrative Records			79
14.5	Records Management, Storage, And Disposal	V1M2 4.13.3		79
15	AUDITS			81
15.1	Internal Audits	V1M2 4.2.8.1; 4.14; 4.14.1; 4.14.2; 4.14.3; 4.14.5; 5.9.1; 5.9.2	4.14.1; 4.14.2; 4.14.3; 5.9.1; 5.9.2	81
15.2	External Audits	V1M2 4.14.2; 4.14.3	4.14.2; 4.14.3; 4.14.4	83
15.3	Audit Findings	V1M2 4.14.2; 4.14.3; 4.14.5		84
16	MANAGEMENT REVIEWS	V1M2 4.1.6; 4.15; 4.15.1; 4.15.2	4.1.6; 4.15.1; 4.15.2	85
16.1	Quality Assurance Report			85
16.2	Annual Management Systems Review	V1M2 4.2.2; 4.15.3	4.2.2	85
16.3	Potential Integrity-Related Managerial Reviews			86

Document No.: IR-QAM Revision No.: 3 Effective Date: 06/20/2014 Page 6 of 179

Section No.	Title	2009 TNI Standard Reference	ISO/IEC 17025:2005(E) Reference	Page No.
17	PERSONNEL	V1M2 5.2; 5.2.1	5.2.1	87
17.1	Overview	V1M2 5.2.2; 5.2.3; 5.2.5	5.2.2; 5.2.3; 5.2.5	87
17.2	Education And Experience Requirements For Technical Personnel	V1M2 5.2.1; 5.2.3; 5.2.4	5.2.1; 5.2.3; 5.2.4	87
17.3	Training	V1M2 5.2.5	5.2.5	88
17.4	Data Integrity And Ethics Training Program	V1M2 4.2.8.1; 5.2.7		90
18	ACCOMMODATIONS AND ENVIRONMENTAL CONDITIONS	V1M2 5.3		92
18.1	Overview	V1M2 5.3.1; 5.3.3; 5.3.4, 5.3.5	5.3.1; 5.3.3; 5.3.4; 5.3.5	92
18.2	Environment	V1M2 5.3.1; 5.3.2; 5.3.3; 5.3.4; 5.3.5	5.3.1; 5.3.2; 5.3.3; 5.3.4; 5.3.5	92
18.3	Work Areas	V1M2 5.3.3; 5.3.4; 5.3.5	5.3.3; 5.3.4; 5.3.5	93
18.4	Floor Plan			93
18.5	Building Security	V1M2 5.3.4	5.3.4	93
19	TEST METHODS AND METHOD VALIDATION	V1M2 5.4.1	5.4.1	81
19.1	Overview	V1M2 5.4.1	5.4.1; 5.4.5.1	95
19.2	Standard Operating Procedures	V1M2 4.2.8.5; 4.3.3.1; 5.4.2	4.3.3.1; 5.4.2	95
19.3	Laboratory Methods Manual	V1M2 4.2.8.5		95
19.4	Selection Of Methods	V1M2 4.13.3; 5.4.1; 5.4.2; 5.4.3; V1M4 1.4; 1.5.1; 1.6.1; 1.6.2; 1.6.2.1; 1.6.2.2	5.4.1; 5.4.2; 5.4.3; 5.4.4; 5.4.5.1; 5.4.5.2; 5.4.5.3	
19.5	Laboratory-Developed Methods And Non-Standard Methods	V1M2 5.4.2 ; V1M4 1.5.1	5.4.2; 5.4.4; 5.4.5.2; 5.4.5.3	100
19.6	Validation Of Methods	V1M2 5.4.2; V1M4 1.5.1; 1.5.2; 1.5.2.1; 1.5.2.2; 1.5.3	5.4.2; 5.4.4; 5.4.5.2; 5.4.5.3	100
19.7	Method Detection Limits / Limits Of Detection	V1M2 5.9.3; V1M4 1.5.2; 1.5.2.1; 1.5.2.2	5.4.5.3	102
19.8	Instrument Detection Limits	V1M2 5.9.3		102
19.9	Verification Of Detection And Reporting Limits	V1M2 5.9.3 ; V1M4		103

Document No.: IR-QAM Revision No.: 3 Effective Date: 06/20/2014 Page 7 of 179

Section No.	Title	2009 TNI Standard Reference	ISO/IEC 17025:2005(E) Reference	Page No.
19.10	\/4M2			103
19.11	Evaluation Of Selectivity	V1M2 5.9.3 ; V1M4 1.5.4; 1.7.3.6		103
19.12	Estimation Of Uncertainty Of Measurement	V1M2 5.1.1; 5.1.2; 5.4.6	5.1.1; 5.1.2; 5.4.6.1; 5.4.6.2; 5.4.6.3	104
19.13	Sample Re-Analysis Guidelines	V1M2 5.9.1	5.9.1	104
19.14	Control Of Data	V1M2 5.4.7.1; 5.4.7.2; 5.9.1	5.4.7.1; 5.4.7.2; 5.9.1	105
20	EQUIPMENT AND CALIBRATIONS	V1M2 5.5.4; 5.5.5; 5.5.6	5.5.4; 5.5.5; 5.5.6; 5.6.1	137
20.1	Overview	V1M2 5.5.1; 5.5.2; 5.5.3; 5.5.5; 5.5.10	5.5.1; 5.5.2; 5.5.3; 5.5.5; 5.5.10; 5.6.1	115
20.2	Preventive Maintenance	V1M2 5.5.1; 5.5.3; 5.5.7; 5.5.9	5.5.1; 5.5.3; 5.5.7; 5.5.9; 5.6.1	115
20.3	Support Equipment	V1M2 5.5.10; 5.5.11; 5.5.13.1	5.5.10; 5.5.11; 5.6.2.1.2; 5.6.2.2.1; 5.6.2.2.2	117
20.4	Instrument Calibrations	V1M2 5.5.8; 5.5.10; 5.6.3.1; V1M4 1.7.1.1; 1.7.2	5.5.8; 5.5.9; 5.5.10; 5.6.1; 5.6.2; 5.6.3.1	120
20.5	Tentatively Identified Compounds – GC/MS Analysis	,		123
20.6	G GC/MS Tuning			124
21	MEASUREMENT TRACEABILITY			137
21.1	Overview	V1M2 5.6.3.1	5.6.2.1.2; 5.6.2.2.2; 5.6.3.1	137
21.2	NIST-Traceable Weights And Thermometers	V1M2 5.5.13.1; 5.6.3.1; 5.6.3.2	5.6.3.1; 5.6.3.2	137
21.3	Reference Standards / Materials	V1M2 5.6.3.1; 5.6.3.2; 5.6.3.3; 5.6.3.4; 5.6.4.1; 5.6.4.2; 5.9.1; 5.9.3	5.6.3.1; 5.6.3.2; 5.6.3.3; 5.6.3.4; 5.9.1	137
21.4	Documentation And Labeling Of Standards, Reagents, And Reference Materials	V1M2 5.6.4.2; 5.9.3		138
22	SAMPLING			141
22.1	Overview	V1M2 5.7.1; 5.7.3	5.7.1; 5.7.3	141
22.2	Sampling Containers			141
22.3	Definition Of Holding Time			141
22.4	Sampling Containers, Preservation Requirements, Holding Times			142
22.5	Sample Aliquots / Sub-Sampling	V1M2 5.7.1	5.7.1	142
23	HANDLING OF SAMPLES	V1M2	5.8.1	143

Document No.: IR-QAM Revision No.: 3 Effective Date: 06/20/2014 Page 8 of 179

Section No.	Title	2009 TNI Standard Reference	ISO/IEC 17025:2005(E) Reference	Page No.
23.1	Chain Of Custody	V1M2 5.7.2; 5.7.4; 5.8.4; 5.8.7.5; 5.8.8; 5.9.1	5.7.2; 5.8.4; 5.9.1	143
23.2	Sample Receipt	V1M2 5.8.1; 5.8.2; 5.8.3; 5.8.5; 5.8.7.3; 5.8.7.4; 5.8.7.5	5.8.2; 5.8.3	144
23.3	Sample Acceptance Policy	V1M2 5.8.6; 5.8.7.2		145
23.4	Sample Storage	V1M2 5.7.4; 5.8.4	5.8.4	146
23.5	Hazardous Samples And Foreign Soils		A	146
23.6	Sample Shipping	V1M2 5.8.2	5.8.2	147
23.7	Sample Disposal			147
24	ASSURING THE QUALITY OF TEST RESULTS			154
24.1	Overview	V1M2 5.9.2; 5.9.3	5.9.2	154
24.2	Controls	V1M2 5.9.2; 5.9.3	5.9.2	154
24.3	Negative Controls	V1M2 5.9.2; 5.9.3; V1M4 1.7.3; 1.7.3.1; 1.7.4.1	5.9.2	154
24.4	Positive Controls	V1M2 5.9.2; 5.9.3; V1M4 1.7.3; 1.7.3.2; 1.7.3.2.1; 1.7.3.2.2; 1.7.3.2.3	5.9.2	156
24.5	Sample Matrix Controls	V1M2 5.9.2; 5.9.3; V1M4 1.7.3; 1.7.3.3; 1.7.3.3.1; 1.7.3.3.2; 1.7.3.3.3	5.9.2	157
24.6	Acceptance Criteria (Control Limits)	V1M2 5.9.3 ; V1M4 1.7.4.2; 1.7.4.3		158
24.7	Additional Procedures To Assure Quality Control	V1M2 5.9.3 ; V1M4 1.7.3.4		160
25	REPORTING RESULTS			161
25.1	Overview	V1M2 5.10.1; 5.10.2; 5.10.8	5.10.1; 5.10.2; 5.10.8	161
25.2	Test Reports	V1M2 5.10.1; 5.10.2; 5.10.3.1; 5.10.3.2; 5.10.5; 5.10.6; 5.10.7; 5.10.8; 5.10.10; 5.10.11	5.10.1; 5.10.2; 5.10.3.1; 5.10.3.2; 5.10.5; 5.10.6; 5.10.7; 5.10.8	161
25.3	Reporting Level Or Report Type	V1M2 5.10.1; 5.10.7;	5.10.1; 5.10.7; 5.10.8	163

Document No.: IR-QAM Revision No.: 3 Effective Date: 06/20/2014

Page 9 of 179

Section No.	Title	2009 TNI Standard Reference	ISO/IEC 17025:2005(E) Reference	Page No.
		5.10.8		
25.4	Supplemental Information For Test	V1M2 5.10.1; 5.10.3.1; 5.10.5	5.10.1; 5.10.3.1; 5.10.5	164
25.5	Environmental Testing Obtained From Subcontractors	V1M2 4.5.5; 5.10.1; 5.10.6	5.10.1; 5.10.6	165
25.6	Client Confidentiality	V1M2 4.1.5; 5.10.7	4.1.5; 5.10.7	165
25.7	Format Of Reports	V1M2 5.10.8	5.10.8	166
25.8	Amendments To Test Reports	V1M2 5.10.9	5.10.1; 5.10.9	166
25.9	Policies On Client Requests For Amendments	V1M2 5.9.1; 5.10.9	5.9.1; 5.10.1; 5.10.5; 5.10.9	166

Document No.: IR-QAM Revision No.: 3 Effective Date: 06/20/2014

Page 10 of 179

LIST OF TABLES

Table No.	Title	2009 TNI Standard Reference	ISO/IEC 17025:2005(E) Reference	Page
4-1	Key Personnel And Deputies			27
12-1	Example – General Corrective Action Procedures	V1M2 4.11.6 ; V1M4 1.7.4.1	4.11.2	66
12-2	Timeline for Corrective Action Responses			68
14-1	Record Index		4.13.1.1	72
14-2	Example: Special Record Retention Requirements			77
15-1	Types Of Internal Audits And Frequency		4.14.1	81
17-1	Education And Experience Guidelines			88
17-2	Required Employee Training			89
20-1	Example: Instrumentation List		5.5.4; 5.5.5	124
20-2	Example: Schedule Of Routine Maintenance			134
24-1	Example - Negative Controls			154
24-2	Negative Controls for Microbiology			155
24-3	Sample Matrix Control			157

Document No.: IR-QAM Revision No.: 3 Effective Date: 06/20/2014 Page 11 of 179

LIST OF FIGURES

Figure No.	Title	2009 TNI Standard Reference	ISO/IEC 17025:2005(E) Reference	Page
4-1	Corporate And Laboratory Organization Charts	V1M2 4.1.5	4.1.3; 4.1.5; 4.2.6	28
8-1	Example - Subcontracted Sample Form			47
9-1	New Instrumentation Checklist			53
12-1	Example – NCM Program In Lims			63
12-2	Example – iCAT Program			64
12-3	Example – Corrective Action Report			65
19-1	Example - Demonstration Of Capability Documentation			113
19-2	Testamerica Irvine Workflow			114
23-1	Example - Chain Of Custody			149
23-2	Example - Sample Acceptance Policy	V1M2 5.8.6; 5.8.7.1 ; V1M4 1.7.5		150
23-3	Example - Project Receipt Checklist		5.8.3	152
23-4	Example - Hazardous & Quarantine/Foreign Soil - Drum for Incineration Sample Notice			153

Effective Date: 06/20/2014

Page 12 of 179

LIST OF APPENDICES

Appendix No.	Title	Page
1	Laboratory Floor Plan	168
2	Glossary / Acronyms	169
3	Laboratory Certifications, Accreditations, Validations	179

Effective Date: 06/20/2014 Page 13 of 179

REFERENCED CORPORATE DOCUMENTS

Document Reference	Title
CA-Q-M-002	Corporate Quality Management Plan
CW-L-P-004	Ethics Policy
CW-L-S-002	Internal Investigation of Potential Data Discrepancies and Determination for Data Recall
CW-Q-S-001	Corporate Document Control & Archiving
CA-L-P-002	Contract Compliance Program
CA-L-S-002	Subcontracting Procedures
CW-F-S-007	Capital Expenditure, Controlled Purchase Requests & Fixed Asset Capitalization
CW-F-P-002	Company Wide Authorization Matrix
CW-F-P-004	Procurement and Contracts Policy
CA-Q-S-001	Solvent & Acid Lot Testing and Approval
CW-E-M-001	Environmental Health and Safety Manual
CA-T-P-001	Qualified Products List
CW-F-P-004	Procurement & Contracts Policy
CW-Q-S-003	Internal Auditing
CW-Q-S-004	Management Systems Review
CW-Q-WI-003	Management Systems Review Checklist
CW-Q-S-002	Writing a Standard Operating Procedure (SOP)
CA-Q-S-006	Detection Limits
CA-Q-S-002	Acceptable Manual Integration Practices
CA-I-P-002	Electronic Reporting and Signature Policy

Effective Date: 06/20/2014

Page 14 of 179

REFERENCED LABORATORY DOCUMENTS

Document Reference	Title
IR-QA-DOC	Document Control & Review
IR-QA-CNTRLLIM	Control Charts and Statistical Process Control
IR-QA-TRAIN	Training and Documentation
IR-QA-MDL	Determination of Method Detection Limits
IR-IT-COMPSEC	Computer Security
IR-QA-STDCNTRL	Reagent and Standard Preparation, Control and Documentation
IR-SC-FIELD	Field Sampling
IR-QA SUBSAMP	Subsampling
IR-SC-LOGIN	Sample Login
IR-EHS-WASTE	Hazardous Waste Disposal

Effective Date: 06/20/2014

Page 15 of 179

SECTION 3

INTRODUCTION, SCOPE, AND APPLICABILITY

3.1 INTRODUCTION AND COMPLIANCE REFERENCES

TestAmerica Irvine's QAM is a document prepared to define the overall policies, organization objectives, and functional responsibilities for achieving TestAmerica's data quality goals. The laboratory maintains a local perspective in its scope of services and client relations and maintains a national perspective in terms of quality.

The QAM has been prepared to assure compliance with TNI Standard, dated 2009, Volume 1 Modules 2 and 4. In addition, the policies and procedures outlined in this manual are compliant with TestAmerica's CQMP (Corporate Quality Document No. CA-Q-M-002) and the various accreditation and certification programs listed in Appendix 3. The CQMP provides a summary of TestAmerica's quality and data integrity system. It contains requirements and general guidelines under which all TestAmerica facilities shall conduct their operations.

The QAM has been prepared to be consistent with the requirements of the following documents:

- EPA 600/4-88/039, *Methods for the Determination of Organic Compounds in Drinking Water*, EPA, Revised July 1991.
- EPA 600/R-95/131, Methods for the Determination of Organic Compounds in Drinking Water, Supplement III, EPA, August 1995.
- EPA 600/4-79-019, Handbook for Analytical Quality Control in Water and Wastewater Laboratories, EPA, March 1979.
- <u>Test Methods for Evaluating Solid Waste Physical/Chemical Methods (SW846)</u>, Third Edition, September 1986, Final Update I, July 1992, Final Update IIA, August 1993, Final Update II, September 1994; Final Update IIB, January 1995; Final Update III, December 1996; Final Update IV, January 2008.
- Federal Register, 40 CFR Parts 136, 141, 172, 173, 178, 179 and 261.
- Manual for the Certification of Laboratories Analyzing Drinking Water (EPA 815-R-05-004, January 2005)
- <u>Statement of Work for Inorganics & Organics Analysis</u>, SOM and ISM, current versions, USEPA Contract Laboratory Program Multi-media, Multi-concentration.
 - APHA, Standard Methods for the Examination of Water and Wastewater, 18th, 19th, 20th, 21st, 22nd, and on-line Editions.
- Toxic Substances Control Act (TSCA)

3.2 TERMS AND DEFINITIONS

A QA Program is a company-wide system designed to ensure that data produced by the laboratory conforms to the standards set by state and/or federal regulations. The program functions at the management level through company goals and management policies, and at the analytical level through SOPs and QC. The TestAmerica program is

Document No.: IR-QAM Revision No.: 3 Effective Date: 06/20/2014

Page 16 of 179

designed to minimize systematic error, encourage constructive documented problem solving, and provide a framework for continuous improvement within the organization.

Refer to Appendix 2 for the Glossary/Acronyms.

3.3 SCOPE / FIELDS OF TESTING

The laboratory analyzes a broad range of environmental and industrial samples every month. Sample matrices vary among air, drinking water, effluent water, groundwater, hazardous waste, sludge, and soils. The QA Program contains specific procedures and methods to test samples for chemical, physical, and biological parameters. The Program also contains guidelines on maintaining documentation of analytical processes, reviewing results, servicing clients, and tracking samples through the laboratory. The technical and service requirements of all analytical requests are thoroughly evaluated before commitments are made to accept the work. Measurements are made using published reference methods or methods developed and validated by the laboratory.

The methods covered by this manual include the most frequently requested methodologies needed to provide analytical services in the United States and its territories. The specific list of test methods used by the laboratory can be found in the laboratory's QA server. The approach of this manual is to define the minimum level of QA and QC necessary to meet these requirements. All methods performed by the laboratory shall meet these criteria as appropriate. In some instances, QAPPs, project-specific DQOs, or local regulations may require criteria other than those contained in this manual. In these cases, the laboratory will abide by the requested criteria following review and acceptance of the requirements by the Laboratory Director and the QA Manager. In some cases, QAPPs and DQOs may specify less stringent requirements. The Laboratory Director and the QA Manager must determine if it is in the laboratory's best interest to follow the less stringent requirements.

3.4 MANAGEMENT OF THE MANUAL

3.4.1 Review Process

The template on which this manual is based is reviewed annually by Corporate Quality Management personnel to assure it remains in compliance with Section 3.1. This manual itself is reviewed annually by senior laboratory management to assure that it reflects current practices and meets the requirements of the laboratory's clients and regulators as well as the CQMP. Occasionally, the manual may need changes in order to meet new or changing regulations and operations. The QA Manager will review the changes in the normal course of business and incorporate changes into revisions of the document. All updates will be reviewed by the senior laboratory management staff. The laboratory updates and approves such changes according to the procedures in laboratory SOP No. IR-QA-DOC.

Effective Date: 06/20/2014

Page 17 of 179

SECTION 4

MANAGEMENT REQUIREMENTS

4.1 OVERVIEW

TestAmerica Irvine is a local operating unit of TestAmerica Laboratories, Inc. The organizational structure, responsibilities, and authorities of the corporate staff of TestAmerica Laboratories, Inc. are presented in the CQMP. The laboratory has day-to-day independent operational authority overseen by corporate officers (e.g., CEO, Executive VP of Operations, Corporate Quality, etc.). The laboratory's operational and support staff work under the direction of the Laboratory Director. The organizational structure for both Corporate and TestAmerica Irvine is presented in Figure 4-1.

4.2 ROLES AND RESPONSIBILITIES

In order for the QA Program to function properly, all members of the staff must clearly understand and meet their individual responsibilities as they relate to the QA Program. The following descriptions briefly define key roles and their relationship to the QA Program.

4.2.1 Additional Requirements for Laboratories

The responsibility for quality resides with every employee of the laboratory. All employees have access to the QAM, are trained to this manual, and are responsible for upholding the standards therein. Each employee carries out his/her daily tasks in a manner consistent with the goals and in accordance with the procedures in this manual and the laboratory's SOPs. Role descriptions for Corporate employees are defined in the CQMP. This manual is specific to the operations of TestAmerica Irvine.

4.2.2 Laboratory Director

The Laboratory Director is responsible for the overall quality, safety, financial, technical, human resource, and service performance of the whole laboratory. The Laboratory Director provides the resources necessary to implement and maintain an effective and comprehensive QA and Data Integrity Program.

The Laboratory Director shall:

- Ensure that all tasks performed at the laboratory are conducted according to the requirements of this QAM and appropriate QAPPs (if applicable).
- Ensure that all analysts and supervisors have the appropriate education and training to properly carry out the duties assigned to them and ensures that this training has been documented.
- Ensure that employees are free from any commercial, financial, and other undue pressures which might adversely affect the quality of their work.

Effective Date: 06/20/2014

Page 18 of 179

- Ensure TestAmerica's human resource policies are adhered to and maintained.
- Ensure that sufficient numbers of qualified individuals are employed to supervise and perform the work of the laboratory.
- Communicate resource needs to Corporate Management.
- Supervise staff, set goals and objectives for both the business and the employees, and achieve the financial, business, and quality objectives of the laboratory.
- Establish the priority of sample analysis in order to meet QA and client deadlines.
- Maintain well-versed technical understanding of analytical methodology for the evaluation of laboratory operations, development of procedural improvements, investigation of nonconforming results, and implementation of corrective actions.
- Ensure that appropriate corrective actions are taken to address analyses
 identified as requiring such actions by internal and external performance
 or procedural audits. The Laboratory Director may temporarily suspend
 procedures that do not meet the standards set forth in the QAM or
 laboratory SOPs.
- Review and approve all SOPs prior to their implementation and ensure all approved SOPs are implemented and adhered to.
- Pursue and maintain appropriate laboratory certification and contract approvals.
- Ensure that client-specific reporting and QC requirements are met.

4.2.3 QA Manager or Designee

The QA Manager has responsibility and authority to ensure the continuous implementation of the Quality System.

The QA Manager reports directly to the Laboratory Director and to Corporate Quality, for advice and resources. Corporate Quality may be used as a resource in dealing with regulatory requirements, certifications, and other QA-related concerns.

The QA Manager shall:

- Serve as the focal point for QA/QC in the laboratory.
- Have functions independent from laboratory operations for which he/she has QA oversight.
- Have the final authority to accept or reject data and to stop work in progress in the event that procedures or practices compromise the validity or integrity of analytical data.

Effective Date: 06/20/2014 Page 19 of 179

 Communicate and monitor standards of performance to ensure that systems are in place to produce the level of quality defined in this document.

- Identify areas where corrective action is required and ensure implementation and completion of the resulting action.
- Notify laboratory management of deficiencies in the quality system and ensure corrective action is taken. Procedures that do not meet the standards set forth in the QAM or laboratory SOPs shall be investigated following the procedures outlined in Section 12 and, if deemed necessary, may be temporarily suspended during the investigation.
- Objectively monitor standards of performance in QA/QC without outside (e.g., managerial) influence.
- Maintain, improve, and evaluate the corrective action database and the corrective and preventive action systems.
- Prepare monthly reports to management.
- Maintain, approve, and implement the QAM.
- Conduct internal system and data audits to monitor laboratory conformance to the QAM, SOPs, and policies.
- Provide and document employee training regarding quality system, ethics, and client confidentiality.
- Evaluate the thoroughness and effectiveness of training.
- Review and approve documentation of analyst training records (e.g., demonstration of capability).
- Review and approve MDL studies and MDL verification, method validation studies, and statistical control limits.
- Have documented training and/or experience in QA/QC procedures and the laboratory's Quality System.
- Have a general knowledge of the analytical test methods for which data audit/review is performed (and/or have the means of getting this information when needed).
- Provide assistance in the development and approval of laboratory management documents including SOPs as well as the control, revision, and distribution thereof.
- Direct the controlled distribution of laboratory quality documents.
- Oversee laboratory participation in performance evaluation programs and regulatory certification and accreditation programs.
- Monitor and communicate to management regulatory changes that may affect the laboratory.
- Act as point of contact regarding QA matters for the laboratory, including external audits.

Effective Date: 06/20/2014 Page 20 of 179

- Develop suggestions and recommendations to improve quality systems.
- Comply with the 2009 TNI Standard.

4.2.4 <u>Technical Manager or Designee</u>

The Technical Manager's scope of responsibility ranges from the new-hire process and existing technology through the ongoing training and development programs for existing analysts and second- and third-generation instrumentation. At the Irvine Laboratory, the Technical Manager for the Chemistry Group is also the Operations Manager and reports to the Laboratory Director; the Technical Manager for the Microbiology Group is also the Department Manager for the Microbiology Department and reports to the Operations Manager.

The Technical Manager shall:

- Exercise day-to-day supervision of laboratory operations for the appropriate field of accreditation and reporting of results.
- Monitor the validity of the analyses performed and data generated in the laboratory to assure reliable data. This activity begins with the review and support of all new business contracts, ensuring data quality, analyzing internal and external nonconformances to identify root cause issues, implementing the resulting corrective and preventive actions, and facilitating the data review process (training, development, and accountability at the bench).
- Review and approve, with input from the QA Manager, proposals from marketing, in accordance with an established procedure for the review of requests and contracts.
- Manage laboratory operations: work scheduling, sample tracking, and prompt reporting of results.
- Supervise and train employees, set goals and objectives for the employees, and achieve the quality objectives of the laboratory.
- Determine qualifications required for technical positions and evaluate job candidates against those requirements.
- Certify technical laboratory employees based on education and background to ensure that employees have demonstrated capability in the activities for which they are responsible.
- Enhance efficiency and improve quality through technical advances and improved LIMS utilization.
- Forecast capital needs based on instrument life cycle and manage asset inventory.
- Coordinate audit responses with the Operations Group.
- Comply with the 2009 TNI Standard.

Effective Date: 06/20/2014

Page 21 of 179

4.2.5 **Operations Manager**

The Operations Manager manages and directs the analytical production sections of the laboratory and assists the Technical Manager in determining efficient means to maximize instrument utilization. The Operations Manager reports directly to the Laboratory Director. In the absence of the Operations Manager, the Laboratory Director will fulfill this role.

The Operations Manager shall:

- Evaluate the level of internal/external non-conformances for all departments.
- Continuously evaluate production capacity and improve capacity utilization.
- Continuously evaluate turnaround time and address any problems that may hinder meeting the required and committed turnaround time from the various departments.
- Develop and improve the training of all analysts in cooperation with the Technical Manager and the QA Manager and in compliance with regulatory requirements.
- Ensure efficient utilization of supplies.
- Constantly monitor and modify, if needed, the procedures for processing samples through the departments.
- Coordinate audit responses with Department Managers or supervisors.
- Comply with the 2009 TNI Standard.

4.2.6 Department Manager

Department Managers are accountable for all analyses and analysts under their experienced supervision. The scope of responsibility ranges from the new-hire process and existing technology through the ongoing training and development programs for existing analysts and new instrumentation. Department Managers report directly to the Operations Manager.

The Department Manager shall:

- Manage the department's laboratory operations including work scheduling, sample tracking, analysis, data review, and prompt reporting of results.
- Ensure that all tasks performed by the department are conducted according to the requirements of the QAM, laboratory SOPs, policies, and QAPPs (if applicable).
- Perform frequent SOP reviews to ensure that current practices are consistent with the published SOP. Changes in procedures or deviations from the SOP must be immediately reported to the Operations Manager and the QA Manager for approval and update to the applicable SOP.

Effective Date: 06/20/2014 Page 22 of 179

- Provide guidance to laboratory analysts in resolving problems encountered during daily sample preparation/analysis.
- Perform second-level review of raw data for accuracy and completeness, check calibrations and calculations, reconcile any nonconforming data, and accept or reject data based on conformance with established QA/QC criteria.
- Report nonconformance situations to the Operations Manager and the QA Manager.
- Provide written responses to external and internal audit issues.
- Identify, initiate, and implement corrective actions through root-cause analysis and investigations.
- Develop, implement, and schedule a system for preventive maintenance, troubleshooting, and repair of analytical instruments and equipment, to ensure they meet performance criteria and calibration requirements.
- Maintain adequate and valid inventory of reagents, standards, spare parts, and other relevant resources required to perform daily analysis.
- Ensure all logbooks are reviewed, maintained current, and are properly labeled or archived.
- Achieve optimum TAT on analyses and conform with holding times.
- Supervise, train, and set goals and objectives for the analysts to achieve the quality objectives of the laboratory.

4.2.7 <u>Laboratory Analyst</u>

The laboratory analyst is responsible for the generation, interpretation, review, and reporting of data. Laboratory analysts report directly to their respective Department Managers.

The laboratory analyst shall:

- Perform analyses based on understanding of and conformance to the requirements of the QAM, laboratory SOPs, policies, and QAPPs (if applicable).
- Ensure sample analysis is completed within specified holding time, and immediately notifies the Department Manager if holding time will not be met.
- Ensure that all steps related to sample analysis are timely and completely documented, with integrity and accuracy.
- Document standard and sample preparation, instrument calibration and maintenance, and data calculations and review in logbooks, laboratory notebooks, bench sheets, and in the LIMS, as appropriate.
- Document all nonconformance situations, instrument problems, matrix effects, and QC failures, which might affect the quality and reliability of

Effective Date: 06/20/2014 Page 23 of 179

1 ago 20 01 11

the data, in logbooks, laboratory notebooks, bench sheets, and in an NCM using the NCM program in the LIMS, as appropriate.

- Report changes or deviations from the SOPs to the Department Manager, who will then report the changes or deviations to the Operations Manager and the QA Manager.
- Perform 100% initial technical review of sample preparation, calculations, qualitative identification, and raw data, with the authority to stop, accept, or reject data based on conformance with well-defined QA/QC criteria. This review must be completed prior to submitting data for second-level review.
- Perform second-level review of data, as appropriate.
- Report analytical results within the specified TAT.
- Suggest method improvements to the Department Manager.
- Identify, initiate, and implement corrective actions through root-cause analysis and investigations.
- Monitor, calibrate, and maintain support laboratory equipment such as refrigerators, freezers, water systems, process meters, and gas supply systems, as necessary.

4.2.8 Manager of Project Management

The Manager of Project Management reports directly to the Client Service Director (Western Region) and indirectly to the Laboratory Director. The Manager of Project Management serves as the interface between the laboratory's Project Management team, technical departments, and clients.

The Manager of Project Management shall:

- Oversee training and growth of the Project Management team.
- Act as technical liaison for the Project Management team.
- Provide human resource management support to the Project Management team.
- Assist PMs with responses to client inquiries or with resolutions to problems or complaints.
- Ensure that client specifications, when known, are met by communicating project and QA requirements to the laboratory.
- Notify Department Managers or supervisors of incoming projects and sample delivery schedules.
- Discuss with client any project-related problems, resolve service issues, and coordinate technical details with the laboratory staff.
- Monitor the status of projects in-house to ensure timely and accurate delivery of reports.
- Prepare price quotes or project bids.

Effective Date: 06/20/2014

Page 24 of 179

4.2.9 Project Manager

The PM serves as the liaison between the laboratory and its clients and is instrumental in assisting both the laboratory and the client during the course of a project. PMs report directly to the Manager of Project Management.

The PM shall:

- Understand contractual requirements and effectively communicate client needs to laboratory staff.
- Coordinate client requests for sample containers and other services.
- Coordinate/arrange sample pick-up from client offices or project sites.
- Notify laboratory staff of incoming projects and sample delivery schedules.
- Investigate problems with samples and containers received from the field.
- Review sample login sheets.
- Monitor analytical work progress, provide clients with project status, and ensure timely delivery of reports.
- Notify clients of project-related nonconformances, changes, or difficulties encountered during analysis.
- Assist clients with technical questions and coordinate communication with the laboratory staff regarding technical issues.
- Conduct completeness review of all reports generated for the project.
- Approve final reports, as designated by the Laboratory Director.
- Coordinate subcontract work.
- Resolve service issues and maintain client satisfaction.
- Prepare price quotes or project bids.

4.2.10 Sample Control Department Manager

The Sample Control Department Manager is responsible for the daily activities within the Sample Control department. The Sample Control Department Manager reports directly to the Operations Manager.

The Sample Control Department Manager shall:

- Supervise the department's laboratory operations including, but not limited to, courier scheduling, initiation of container lot testing, sample container order preparation, sample receiving and tracking, shipping, and login.
- Ensure that all tasks performed by the department are conducted according to the requirements of the QAM, laboratory SOPs, policies, and QAPPs (if applicable).

Effective Date: 06/20/2014 Page 25 of 179

 Perform frequent SOP reviews to ensure that current practices are consistent with the published SOP. Changes in procedures or deviations from the SOP must be immediately reported to the Operations Manager and the QA Manager for approval and update to the applicable SOP.

- Assist PMs and analysts in resolving inconsistencies and problems with samples received.
- Assist in routing workshare and subcontract analyses.
- Report nonconforming situations to the Operations Manager and the QA Manager.
- Provide written responses to external and internal audit issues.
- Identify, initiate, and implement corrective actions through root-cause analysis and investigations.
- Ensure all logbooks are reviewed, maintained current, and are properly labeled or archived.

4.2.11 <u>Sample Control Technician</u>

The Sample Control Technician is responsible for sample container order preparation, sample receiving and tracking, shipping, and login. The Sample Control Technician reports directly to the Sample Control Department Manager.

The Sample Control Technician shall:

- Conform to proper sample acceptance policies, sample receipt procedures, sample preservation, sample container order preparation, and shipment, as defined in the QAM, laboratory SOPs, policies, and QAPPs (if applicable).
- Ensure that all procedures related to sample control are timely and completely documented, with integrity and accuracy.
- Report changes or deviations from the SOPs to the Sample Control
 Department Manager, who will then report the changes or deviations to
 the Operations Manager and the QA Manager.
- Login client and QC (e.g., MDL study, PT, and storage blank) samples.
- Communicate with PMs and initiate NCMs for any anomalies or deficiencies identified during sample receipt.
- Identify, initiate, and implement corrective actions through root-cause analysis and investigation.
- Suggest process improvements to the Sample Control Department Manager.
- Monitor, calibrate, and maintain support laboratory equipment such as refrigerators, freezers, and water systems, as necessary.

Effective Date: 06/20/2014

Page 26 of 179

- Secure sample storage and preservation, and review storage monitoring records.
- Route workshare and subcontract analyses.
- Assist with sample disposal.

4.2.12 Environmental Health and Safety Coordinator

The EH&S Coordinator ensures that systems are maintained for the safe operation of the laboratory. The EH&S Coordinator reports directly to the Laboratory Director and to Corporate EH&S, for advice and resources.

The EH&S Coordinator shall:

- Conduct ongoing and necessary safety training for current and new employees.
- Assist in developing and maintaining the Chemical Hygiene/Safety Manual.
- Oversee the inspection and maintenance of general safety equipment (e.g., fire extinguishers, safety showers, eyewash fountains, etc.) and ensure prompt repairs when needed.
- Supervise and schedule fire drills and emergency evacuation drills.
- Ensure that general protective equipment are available when needed.
- Assist in the internal and external coordination of the medical consultation/monitoring program conducted by TestAmerica's medical consultants.
- Oversee hazardous waste accumulation and disposal, and maintain all hazardous waste-related documentation such as manifests, biennial reports, and waste profiles.

4.3 **DEPUTIES**

The following table defines who assumes the responsibilities of key personnel in their absence:

Document No.: IR-QAM Revision No.: 3 Effective Date: 06/20/2014 Page 27 of 179

Table 4-1. Key Personnel and Deputies

Key Personnel	Deputy ¹
Laboratory Director ²	Operations Manager
QA Manager	Senior QA Specialist
Operations Manager	Laboratory Director
Department Manager	Department Group Leader
Manager of Project Management	Senior Project Manager
EH&S Coordinator	Laboratory Director

be notified in writing.

¹ The assigned deputy for each key person is another full-time staff member, at the laboratory, who meets the qualifications of the key person whose functions they would perform in their absence.
² If the Laboratory Director will be absent for more than 65 consecutive calendar days, the regulatory agencies shall

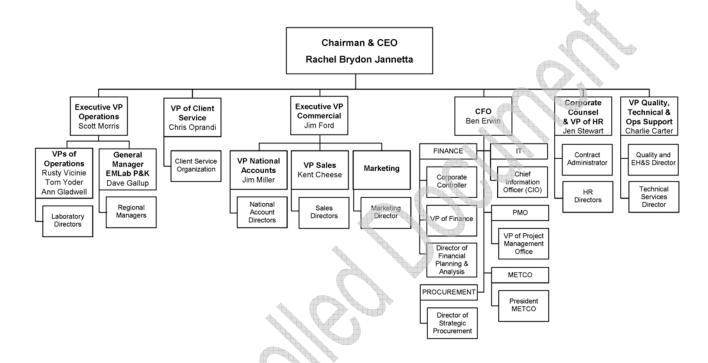
Revision No.: 3

Effective Date: 06/20/2014

Page 28 of 179

Figure 4-1. Corporate and Laboratory Organization Charts

Corporate

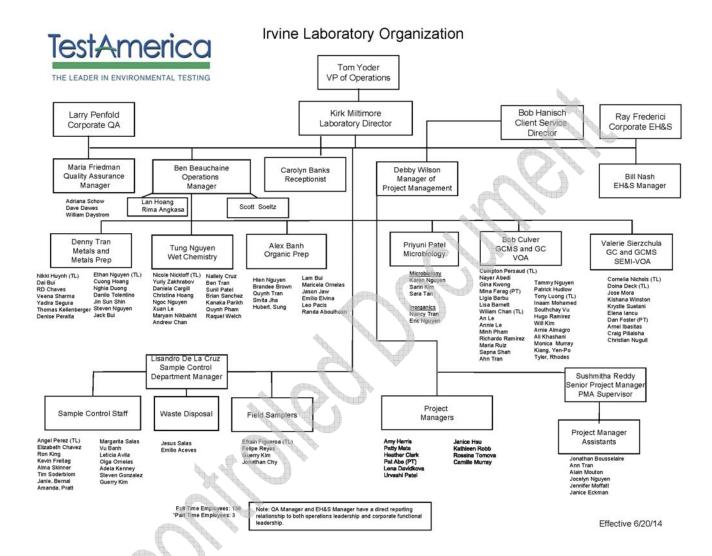


May 2014

Revision No.: 3

Effective Date: 06/20/2014 Page 29 of 179

TestAmerica Irvine



Revision No.: 3 Effective Date: 06/20/2014

Page 30 of 179

SECTION 5

QUALITY SYSTEM

5.1 QUALITY POLICY STATEMENT

It is TestAmerica's Policy to:

- Provide data of known quality to its clients by adhering to approved methodologies, regulatory requirements, and the QA/QC protocols.
- Effectively manage all aspects of the laboratory and business operations by the highest ethical standards.
- Continually improve systems and provide support to quality improvement efforts in laboratory, administrative, and managerial activities. TestAmerica recognizes that the implementation of a QA program requires management's commitment and support as well as the involvement of the entire staff.
- Provide clients with the highest level of professionalism and the best service practices in the industry.
- Comply with ISO/IEC 17025:2005(E) and the 2009 TNI Standard.
- Continually improve the effectiveness of the management system.

Every staff member at the laboratory plays an integral part in QA and is held responsible and accountable for the quality of their work. It is, therefore, required that all laboratory staff are trained and agree to comply with applicable procedures and requirements established by this document.

5.2 ETHICS AND DATA INTEGRITY

TestAmerica is committed to ensuring the integrity of its data and meeting the quality needs of its clients. The elements of TestAmerica's Ethics and Data Integrity Program include:

- An Ethics Policy (Corporate Legal Document No. CW-L-P-004) and Employee Ethics Statements
- ECOs
- A Training Program
- Self-governance through disciplinary action for violations
- A confidential mechanism for anonymously reporting alleged misconduct and a means for conducting internal investigations of all alleged misconduct (Corporate Legal SOP No. CW-L-S-002)
- Procedures and guidance for recalling data, if necessary (Corporate Legal SOP No. CW-L-S-002)
- Effective external and internal monitoring system that includes procedures for internal audits (Section 15)

Effective Date: 06/20/2014

Page 31 of 179

- Producing results that are accurate and include QA/QC information that meets client's pre-defined DQOs
- Presenting services in a confidential, honest, and forthright manner
- Providing employees with guidelines and an understanding of the Ethical and Quality Standards of our industry
- Operating our facilities in a manner that protects the environment and the health and safety of employees and the public
- Obeying all pertinent federal, state, and local laws and regulations, and encouragement to other members of our industry to do the same
- Educating clients as to the extent and kinds of services available
- Asserting competency only for work for which adequate personnel and equipment are available and for which adequate preparation has been made
- Promoting the status of environmental laboratories, their employees, and the value of services rendered by them

5.3 QUALITY SYSTEM DOCUMENTATION

The laboratory's Quality System is communicated through a variety of documents:

- QAM Each laboratory has a laboratory-specific QAM.
- <u>Corporate SOPs and Policies</u> Corporate SOPs and Policies are developed for use by all relevant laboratories. They are incorporated into the laboratory's normal SOP distribution, training, and tracking system. Corporate SOPs may be general or technical.
- Work Instructions Subsets of procedural steps, tasks, or forms associated with an operation of a management system (e.g., checklists, pre-formatted bench sheets, forms).
- Laboratory SOPs General and Technical
- Laboratory QA/QC Policy Memoranda
- QAS Controlled documents that list client-specific project requirements. The QAS can be supplemented with Work Instructions, if necessary.

5.3.1 Order of Precedence

In the event of a conflict or discrepancy between policies, the order of precedence is as follows:

- CQMP
- Corporate SOPs and Policies
- Laboratory QA/QC Policy Memoranda
- Laboratory QAM
- Laboratory SOPs and Policies

Effective Date: 06/20/2014

Page 32 of 179

Other (Work Instructions, memos, flow charts, QAS, etc.)

Note: The laboratory has the responsibility and authority to operate in compliance with regulatory requirements of the jurisdiction in which the work is performed. Where the CQMP conflicts with those regulatory requirements, the regulatory requirements of the jurisdiction shall hold primacy. The laboratory QAM shall take precedence over the CQMP in those cases.

5.4 QA/QC OBJECTIVES FOR THE MEASUREMENT OF DATA

QA and QC are activities undertaken to achieve the goal of producing data that accurately characterize the sites or materials that have been sampled.

QA is generally understood to be more comprehensive than QC. QA can be defined as the integrated system of activities that ensures that a product or service meets defined standards.

QC is generally understood to be limited to the analyses of samples and to be synonymous with the term "analytical quality control." QC refers to the routine application of statistically based procedures to evaluate and control the accuracy of results from analytical measurements. The QC program includes procedures for estimating and controlling precision and bias, and for determining RLs.

RFPs and QAPPs provide a mechanism for the client and the laboratory to discuss the DQOs in order to ensure that analytical services closely correspond to client needs. The client is responsible for developing the QAPP. In order to ensure the ability of the laboratory to meet the DQOs specified in the QAPP, clients are advised to allow time for the laboratory to review the QAPP before being finalized. Additionally, the laboratory will provide support to the client for developing the sections of the QAPP that concern laboratory activities.

Historically, laboratories have described their QC objectives in terms of precision, accuracy, representativeness, comparability, completeness, selectivity, and sensitivity (PARCCSS).

5.4.1 Precision

The laboratory objective for precision is to meet the performance for precision demonstrated for the methods on similar samples and to meet DQOs of the EPA and/or other regulatory programs. Precision is defined as the degree of reproducibility of measurements under a given set of analytical conditions (exclusive of field sampling variability). Precision is documented on the basis of replicate analysis, usually duplicate, MSD, or LCSD samples.

5.4.2 Accuracy

The laboratory objective for accuracy is to meet the performance for accuracy demonstrated for the methods on similar samples and to meet DQOs of the

Page 33 of 179

EPA and/or other regulatory programs. Accuracy is defined as the degree of bias in a measurement system. Accuracy may be documented through the use of LCS and/or MS. A statement of accuracy is expressed as an interval of acceptance recovery about the mean recovery.

5.4.3 Representativeness

The laboratory objective for representativeness is to provide data which is representative of the sampled medium. Representativeness is defined as the degree to which data represent a characteristic of a population or set of samples and is a measurement of both analytical and field sampling precision. The representativeness of the analytical data is a function of the procedures used in procuring and processing the samples. Representativeness can be documented by the RPD between separately procured, but otherwise identical samples or sample aliquots.

The representativeness of the data from the sampling sites depends on both the sampling procedures and the analytical procedures. The laboratory may provide guidance to the client regarding proper sampling and handling methods in order to assure the integrity of the samples.

5.4.4 Comparability

The comparability objective is to provide analytical data for which the accuracy, precision, representativeness, and RL statistics are similar to these quality indicators generated by other laboratories for similar samples, and data generated by the laboratory over time.

The comparability objective is documented by inter-laboratory studies carried out by regulatory agencies or carried out for specific projects or contracts, by comparison of periodically generated statements of accuracy, precision, and RLs, with those of other laboratories.

5.4.5 Completeness

The completeness objective for data is 90% (or as specified by a particular project), expressed as the ratio of the valid data to the total data over the course of the project. Data will be considered valid if they are adequate for their intended use. Data usability will be defined in a QAPP, project scope, or regulatory requirement. Data validation is the process for reviewing data to determine its usability and completeness. If the completeness objective is not met, actions will be taken internally and with the data user to improve performance. This may take the form of an audit to evaluate the methodology and procedures as possible sources for the difficulty or may result in a recommendation to use a different method.

5.4.6 Selectivity

Page 34 of 179

Selectivity is defined as the capability of a test method or instrument to respond to a target substance or constituent in the presence of non-target substances. Target analytes are separated from non-target constituents and subsequently identified/detected through one or more of the following, depending on the analytical method: extractions (separation), digestions (separation), interelement corrections (separation), use of matrix modifiers (separation), specific retention times (separation and identification), confirmations with different columns or detectors (separation and identification), specific wavelengths (identification), specific mass spectra (identification), specific electrodes (separation and identification), etc.

5.4.7 **Sensitivity**

Sensitivity refers to the amount of analyte necessary to produce a detector response that can be reliably detected (the MDL) or quantified (the RL).

5.5 CRITERIA FOR QUALITY INDICATORS

The laboratory maintains the precision and accuracy acceptability limits for performed analyses using the Analysis/Matrix table in the LIMS. This table includes an effective date, is updated each time new limits are generated, and is managed by the laboratory's QA department. Unless otherwise noted, limits within these tables are laboratory-generated. Some acceptability limits are derived from EPA methods when they are required. Where EPA method limits are not required, the laboratory has developed limits from evaluation of data from similar matrices. Criteria for development of control limits are contained in laboratory SOP No. IR-QA-CNTRLIM.

5.6 STATISTICAL QUALITY CONTROL

Statistically-derived precision and accuracy limits are required by selected methods (such as SW-846) and programs. The laboratory routinely utilizes statistically-derived limits to evaluate method performance and determine when corrective action is appropriate. The analysts are instructed to use the current limits in the LIMS (dated and approved by the QA Manager). All historical limits can be queried from the LIMS using the "Historical" feature. If a method defines the QC limits, the method limits are used.

If a method requires the generation of historical limits, the laboratory develops such limits from recent data in the QC database of the LIMS, following the guidelines described in Section 24. All calculations and limits are documented and dated when approved and effective. On occasion, clients request contract-specified limits for a specific project.

Current QC limits are entered and maintained in the LIMS analyte database. As sample results and the related QC are entered into LIMS, the sample QC values are compared with the limits in LIMS to determine if they are within the acceptable range. The analyst then evaluates if the sample needs to be rerun or re-extracted/rerun or if an NCM must be generated to explain the reason for the QC outlier and the corrective action performed.

Effective Date: 06/20/2014

Page 35 of 179

5.6.1 **QC Charts**

When QC limits are calculated, QC charts are generated showing warning and control limits for the purpose of evaluating trends. The QA Manager evaluates these trends to determine if adjustments need to be made to the current QC limits or if a need for corrective action is indicated. All findings are documented and kept on file. Refer to laboratory SOP No. IR-QA-CNTRLIM for more details regarding generation of control limits and development of control charts.

5.7 QUALITY SYSTEM METRICS

In addition to the QC parameters discussed above, the entire quality system is evaluated on a monthly basis through the use of specific metrics (refer to Section 16). These metrics are used to drive continuous improvement in the laboratory's Quality System.

Effective Date: 06/20/2014

Page 36 of 179

SECTION 6

DOCUMENT CONTROL

6.1 OVERVIEW

The QA department is responsible for the control of documents used in the laboratory to ensure that approved and up-to-date documents are in circulation and out-of-date (obsolete) documents are archived or destroyed. The following documents, at a minimum, must be controlled:

- Laboratory QAM
- Laboratory SOPs
- Laboratory Policies
- Work Instructions and Forms
- QAS
- Corporate Policies and Procedures distributed outside the Intranet

Corporate Quality posts Corporate Manuals, SOPs, Policies, Work Instructions, White Papers, and Training Materials on the company Intranet site. These Corporate documents are only considered controlled when they are read on the Intranet site. Printed copies are considered uncontrolled unless the laboratory physically distributes them as controlled documents. A detailed description of the procedure for issuing, authorizing, controlling, distributing, and archiving Corporate documents is found in Corporate SOP No. CW-Q-S-001. The laboratory's internal document control procedure is defined in SOP No. IR-QA-DOC.

The laboratory posts SOPs and Policies on the local QA server. These documents are only considered controlled when they are read on the local QA server. Access to these documents via the local QA server is restricted to viewing only; documents cannot be printed. Additionally, copying of these documents is prohibited. The QA department will provide an uncontrolled copy (watermarked or labeled as "Uncontrolled") upon request.

The QA department also maintains access to various references and document sources integral to the operation of the laboratory. This includes reference methods and regulations. Instrument manuals (hardcopies or electronic copies) are also maintained by the laboratory.

The laboratory maintains control of records for raw analytical data and supporting records such as audit reports and responses, logbooks, training files, MDL studies, PT studies, certifications and related correspondence, and NCMs. Raw analytical data consists of bound logbooks, instrument printouts, any other notes, magnetic media, electronic data, and final reports.

6.2 DOCUMENT APPROVAL AND ISSUE

Page 37 of 179

The pertinent elements of a document control system for each document include a unique document title and number, pagination, the total number of pages of the item or an 'end of document' page, the effective date, the revision number, and the laboratory's name. The QA department is responsible for the maintenance of this system.

Controlled documents are authorized by the QA department. In order to develop a new document, a Department Manager or Supervisor submits a draft (hardcopy or electronic) to the QA department for suggestions and approval before use. Upon approval, the QA department adds the identifying version information to the document and retains that document as the official document on file. That document is then provided to all applicable operational units (may include electronic access). Controlled documents are identified as such and records of their distribution are kept by the QA department. Document control may be achieved by either electronic or hardcopy distribution.

The QA department maintains a list of the official versions of controlled documents.

Quality system policies and procedures will be reviewed at a minimum of every two years and revised as appropriate. Quality system policies and procedures that affect Drinking Water projects will be reviewed annually and revised as appropriate. Changes to documents occur when a procedural change warrants.

6.3 PROCEDURES FOR DOCUMENT CONTROL POLICY

For changes to the QAM, refer to the procedures discussed in Section 3.4. For changes to SOPs, refer to laboratory SOP No. IR-QA-DOC.

Forms, worksheets, Work Instructions, and information are organized by department in the local QA server.

Uncontrolled copies must not be used within the laboratory.

Subsequent employee training in these documents is discussed in laboratory SOP No. IR-QA-TRAIN.

6.4 OBSOLETE DOCUMENTS

All invalid or obsolete documents are removed, or otherwise prevented from unintended use, using specific procedures as described above. In general, obsolete documents are collected from employees according to distribution lists (if applicable) and are marked obsolete on the cover or destroyed. At least one copy of the obsolete document is archived for the retention period described in Section 14.

Effective Date: 06/20/2014

Page 38 of 179

SECTION 7

SERVICE TO THE CLIENT

7.1 OVERVIEW

The laboratory has established procedures for the review of work requests and contracts, oral or written. The procedures include evaluation of the laboratory's capability and resources to meet the contract's requirements within the requested time period. All requirements, including the methods to be used, must be adequately defined, documented, and understood. For many environmental sampling and analysis programs, testing design is site- or program-specific and does not necessarily "fit" into a standard laboratory service or product. It is the laboratory's intent to provide both standard and customized environmental laboratory services to our clients.

A thorough review of technical and QC requirements contained in contracts is performed to ensure project success. The appropriateness of requested methods, and the laboratory's capability to perform them must be established. Projects, proposals, and contracts are reviewed for adequately defined requirements and the laboratory's capability to meet those requirements. Alternate test methods that are capable of meeting the client's requirements may be proposed by the laboratory. A review of the laboratory's capability to analyze non-routine analytes is also part of this review process.

All projects, proposals, and contracts are reviewed for the client's requirements in terms of compound lists, test methodology requested, sensitivity (detection and reporting levels), accuracy (percent recovery), and precision requirements (RPD). The reviewer ensures that the laboratory's test methods are suitable to achieve these requirements and that the laboratory holds the appropriate certifications and approvals to perform the work. The laboratory and any potential subcontract laboratories must be certified, as required, for all proposed tests.

The laboratory must determine if it has the necessary physical, personnel, and information resources to meet the contract, and if the personnel have the expertise needed to perform the testing requested. Each proposal is checked for its impact on the capacity of the laboratory's equipment and personnel. As part of the review, the proposed TAT will be checked for feasibility.

Electronic or hardcopy deliverable requirements are evaluated against the laboratory's capacity for production of the documentation.

If the laboratory cannot provide all services but intends to subcontract such services, whether to another TestAmerica facility or to an outside firm, this will be documented and discussed with the client prior to contract approval. Refer to Section 8 for subcontracting procedures.

The laboratory informs the client of the results of the review if it indicates any potential conflict, deficiency, lack of accreditation, or inability of the laboratory to complete the work satisfactorily. Any discrepancy between the client's requirements and the laboratory's capability to meet those requirements is resolved in writing before

Effective Date: 06/20/2014

Page 39 of 179

acceptance of the contract. It is necessary that the contract be acceptable to both the laboratory and the client. Amendments initiated by the client and/or TestAmerica, are documented in writing.

All contracts, QAPPs, SAPs, contract amendments, and documented communications become part of the project record.

The same contract review process used for the initial review is repeated when there are amendments to the original contract by the client, and the participating personnel are informed of the changes.

7.2 REVIEW SEQUENCE AND KEY PERSONNEL

Appropriate personnel will review the work request at each stage of evaluation.

For routine projects and other simple tasks, a review by the PM is considered adequate. The PM confirms that the laboratory has any required certifications, that it can meet the client's data quality and reporting requirements and that the laboratory has the capacity to meet the client's TAT needs. It is recommended that, where there is a sales person assigned to the account, an attempt should be made to contact that sales person to inform them of the incoming samples.

For new, complex, or large projects, the proposed contract is given to the Sales Director, who will decide which laboratory will receive the work based on the scope of work and other requirements, including certification, testing methodology, and available capacity to perform the work. The contract review process is outlined in Corporate Legal Document No. CA-L-P-002.

This review encompasses all facets of the operation. The scope of work is distributed to the appropriate personnel (not necessarily in the order below) as needed, based on scope of contract, to evaluate all of the requirements shown above:

- Contract Administrator
- VP of Operations
- Laboratory Operations Manager
- Laboratory Manager of Project Management
- Laboratory PM
- Laboratory and/or Corporate Technical Managers
- Laboratory and/or Corporate IT
- AEs
- Laboratory and/or Corporate Quality
- Laboratory and/or Corporate EH&S
- Laboratory Director reviews the formal laboratory quote and makes final acceptance for their facility

Effective Date: 06/20/2014 Page 40 of 179

The Sales Director, Contract Administrator, AE, or Client Relations Manager then submits the final proposal to the client.

In the event that one of the above personnel is not available to review the contract, his or her backup will fulfill the review requirements.

The Contracts department maintains copies of all signed contracts. A copy is also kept with the assigned laboratory PM.

7.3 **DOCUMENTATION**

Appropriate records are maintained for every contract or work request. All stages of the contract review process are documented and include records of any significant changes. These records are kept on file with the assigned laboratory PM.

The contract will be distributed to and maintained by the appropriate sales/marketing personnel and the AE. A copy of the contract and formal quote will be filed with the laboratory PM and the Laboratory Director.

Records are maintained of pertinent discussions with a client relating to the client's requirements or the results of the work during the period of execution of the contract. The PM keeps a phone log or e-mail documentation of conversations with the client. These records are stored with the project or client folder, as appropriate, and become part of the project records.

7.3.1 Project-Specific Quality Planning

Communication of contract-specific technical and QC criteria is an essential activity in ensuring the success of site-specific testing programs. To achieve this goal, the laboratory assigns a PM to each client. It is the PM's and the Technical Manager's responsibility to ensure that project-specific technical and QC requirements are effectively evaluated and communicated to the laboratory personnel before and during the project. QA department involvement may be needed to assist in the evaluation of custom QC requirements.

PMs are the primary client contact and they ensure resources are available to meet project requirements. Although PMs do not have direct reports or staff in production, they coordinate opportunities and work with laboratory management and supervisory staff to ensure available resources are sufficient to perform work for the client's project. Project Management is positioned between the client and the laboratory resources.

The laboratory has established procedures in order to ensure that communication is inclusive and effective. These include, but are not limited to, use of project memos and QAS; discussion/notification during daily production meetings; conducting meetings with the project teams; and/or conducting start-up meetings between the laboratory personnel and the client.

Effective Date: 06/20/2014

Page 41 of 179

Whenever a new or revised technical SOP or SOP Change Form is issued, QA will notify all PMs if there are any changes that will affect how final results will be reported compared to the previous revision. QA and the PM will work together to ensure the client is properly notified of the change. Changes in a technical SOP that should be considered with regards to impact on client data include, but are not limited to:

- Increase in RL
- Deletion of target analytes from a method
- Change in method name or method reference e(e.g., 8260B to 8260C)
- Change in how target analytes are qualitatively or quantitatively determined (e.g., how peaks are identified, how integrations are performed)

During the project, any change that may occur within an active project is agreed upon between the client/regulatory agency and the PM/laboratory. These changes (e.g., use of a non-standard method or modification of a method) and approvals must be documented prior to implementation. Documentation pertains to any document, e.g., letter, e-mail, variance, contract addendum, which has been signed by both parties.

Such changes are also communicated to the laboratory, as stated above. Project notes are updated. After the modification is implemented into the laboratory process, documentation of the modification is made in the case narrative of the data report(s).

The laboratory strongly encourages client visits to the laboratory and for formal/informal information sharing session with employees in order to effectively communicate ongoing client needs as well as project-specific details for customized testing programs.

7.4 SPECIAL SERVICES

The laboratory cooperates with clients and their representatives to monitor the laboratory's performance in relation to work performed for the client. It is the laboratory's goal to meet all client requirements in addition to statutory and regulatory requirements. The laboratory has procedures to ensure confidentiality to clients (Sections 15 and 25).

The laboratory's standard procedures for reporting data are described in Section 25. Special services are also available and provided upon request. These services include:

- Reasonable access for our clients or their representatives to the relevant areas of the laboratory for the witnessing of tests performed for the client.
- Assist client-specified third party data validators, as specified in the client's contract.
- Supplemental information pertaining to the analysis of their samples.

Effective Date: 06/20/2014

Page 42 of 179

Note: An additional charge may apply for additional data/information that was not requested prior to the time of sample analysis or previously agreed upon.

7.5 CLIENT COMMUNICATION

PMs are the primary communication link to the clients. They shall inform their clients of any delays in project completion as well as any nonconformances in either sample receipt or sample analysis. Project Management will maintain ongoing client communication throughout the entire client project.

The Laboratory Director, QA Manager, and Technical Manager are available to discuss any technical questions or concerns that the client may have.

7.6 REPORTING

The laboratory works with our clients to produce any special communication reports required by the contract.

7.7 CLIENT SURVEYS

The laboratory assesses both positive and negative client feedback. The results are used to improve overall laboratory quality and client service.

TestAmerica's Sales and Marketing teams periodically develop laboratory- and client-specific surveys to assess client satisfaction.

Effective Date: 06/20/2014

Page 43 of 179

SECTION 8

SUBCONTRACTING OF TESTS

8.1 OVERVIEW

For the purpose of this QAM, the phrase "subcontract laboratory" refers to a laboratory external to the TestAmerica laboratories. The phrase "worksharing" refers to internal transfers of samples between the TestAmerica laboratories. The term outsourcing refers to the act of subcontracting tests.

When contracting with our clients, the laboratory makes commitments regarding the services to be performed and the data quality for the results to be generated. When the need arises to outsource testing for our clients because of project scope, changes in laboratory capabilities, capacity, or unforeseen circumstances, we must be assured that the subcontractors or worksharing laboratories understand the requirements and will meet the same commitments we have made to the client. Refer to Corporate Legal Document No. CA-L-S-002.

When outsourcing analytical services, the laboratory will assure, to the extent necessary, that the subcontract or worksharing laboratory maintains a program consistent with the requirements of this document, the requirements specified in TNI/ISO 17025 and/or the client's QAPP. All QC guidelines specific to the client's analytical program are transmitted to the subcontractor and agreed upon before sending the samples to the subcontract facility. Additionally, work requiring accreditation will be placed with an appropriately accredited laboratory. The laboratory performing the subcontracted work will be identified in the final report, as will non-TNI accredited work where required.

PMs and AEs for the Export Lab (TestAmerica laboratory that transfers samples to another laboratory) are responsible for obtaining client approval prior to subcontracting any samples. The laboratory will advise the client of a subcontract arrangement in writing and, when possible, approval from the client shall be retained in the client folder or project folder. Standard TestAmerica Terms & Conditions include the flexibility to subcontract samples within the TestAmerica laboratories. Therefore, additional advance notification to clients for intra-laboratory subcontracting is not necessary unless specifically required by a client contract.

Note: In addition to the client, some regulatory agencies (e.g., USDA) or contracts, may require notification prior to placing such work.

8.2 QUALIFYING AND MONITORING SUBCONTRACTORS

Whenever a PM (or AE) becomes aware of a client requirement or laboratory need where samples must be outsourced to another laboratory, the other laboratory shall be selected based on the following:

- The first priority is to attempt to place the work in a qualified TestAmerica laboratory.
- Firms specified by the client for the task. Documentation that a subcontractor was

Page 44 of 179

designated by the client must be maintained with the project file. This documentation can be as simple as placing a copy of an e-mail from the client in the client folder or project folder.

- Firms listed as pre-qualified and currently under a subcontract with TestAmerica. A
 listing of all approved subcontract laboratories is available on the TestAmerica
 Intranet site. Supporting documentation is maintained by Corporate offices and by
 the TestAmerica laboratory originally requesting approval of the subcontract
 laboratory. Verify necessary accreditation, where applicable (e.g., TNI, A2LA, or
 State certification).
- Firms identified in accordance with the company's Small Business Subcontracting program as small, women-owned, veteran-owned, and/or minority-owned businesses.
- TNI or A2LA accredited laboratories.
- Firms selected must hold the appropriate certification to perform the work required.

All TestAmerica laboratories are pre-qualified for worksharing provided they hold the appropriate accreditations, can adhere to the project/program requirements, and the client approved sending samples to that laboratory. The client must provide acknowledgment that the samples can be sent to that laboratory (an e-mail is sufficient documentation or if acknowledgment is verbal, the date, time, and name of person providing acknowledgment must be documented). The originating laboratory is responsible for communicating all technical, quality, and deliverable requirements as well as other contract needs.

When the potential subcontract laboratory has not been previously approved, AEs or PMs may nominate a laboratory as a subcontractor based on need. The decision to nominate a laboratory must be approved by the Laboratory Director. The Laboratory Director requests that the QA Manager begin the process of approving the subcontract laboratory, as outlined in Corporate Legal Document No. CA-L-S-002 on subcontracting. The client must provide acknowledgment that the samples can be sent to that laboratory (an e-mail is sufficient documentation or if acknowledgment is verbal, the date, time, and name of person providing acknowledgment must be documented).

- 8.2.1 Once the appropriate accreditation and legal information is received by the laboratory, it is evaluated for acceptability (where applicable) and forwarded to the Corporate QIM for review. Once all documents are reviewed for completeness, the Corporate QIM will forward the documents to the Purchasing Manager for formal signature and contracting with the laboratory. The approved vendor will be added to the approved subcontractor list on the Intranet site and the Finance Group is concurrently notified for JD Edwards assignment.
- 8.2.2 The client will assume responsibility for the quality of the data generated from the use of a subcontractor they have requested the laboratory to use. The qualified subcontractors on the Intranet site are known to meet minimal standards. TestAmerica does not certify laboratories. The subcontractor is

Page 45 of 179

on our approved list and can only be recommended to the extent that we would use them.

- 8.2.3 The status and performance of qualified subcontractors will be monitored periodically by the Corporate Contracts and/or Quality departments. Any problems identified will be brought to the attention of TestAmerica's Corporate Finance or Corporate Quality personnel.
 - Complaints shall be investigated. Documentation of the complaint, investigation, and corrective action will be maintained in the subcontractor's file on the Intranet site. Complaints must be posted using the Vendor Performance Report.
 - Information must be updated on the Intranet when new information is received from the subcontract laboratories.
 - Subcontractors in good standing will be retained on the Intranet listing.
 The QA Manager will notify all TestAmerica laboratories, Corporate
 Quality, and Corporate Contracts if any laboratory requires removal from
 the Intranet site. This notification will be posted on the Intranet site and emailed to all Laboratory Directors, QA Managers, and Sales personnel.

8.3 OVERSIGHT AND REPORTING

The PM must request that the selected subcontractor be presented with a subcontract, if one is not already executed between the laboratory and the subcontractor. The subcontract must include terms which flow down the requirements of our clients, either in the subcontract itself or through the mechanism of jobs relating to individual projects. A standard subcontract and the Laboratory Subcontractor Vendor Package (posted on the Intranet) can be used to accomplish this, and Corporate Counsel can tailor the document or assist with negotiations, if needed. The PM (or AE) responsible for the project must advise and obtain client consent to the subcontract as appropriate, and provide the scope of work to ensure that the proper requirements are made a part of the subcontract and are made known to the subcontractor.

Prior to sending samples to the subcontract laboratory, the PM confirms their certification status to determine if it is current and scope-inclusive. The information is documented in a Subcontracted Sample Form (Figure 8-1) and the form is retained in the client folder or project folder. For TestAmerica laboratories, certifications can be viewed on the company's TotalAccess Database.

The Sample Control department is responsible for ensuring compliance with QA requirements and applicable shipping regulations when shipping samples to a subcontract laboratory.

All subcontracted samples must be accompanied by a TestAmerica COC form. A copy of the original COC sent by the client must also be included with all samples subcontracted within TestAmerica. Client COCs are only forwarded to external subcontractors when samples are shipped directly from the project site to the subcontract laboratory. Under routine circumstances, client COCs are not provided to external subcontractors.

Page 46 of 179

Through communication with the subcontract laboratory, the PM monitors the status of the subcontracted analyses, facilitates successful execution of the work, and ensures the timeliness and completeness of the analytical report.

Non-TNI accredited work must be identified in the subcontractor's report as appropriate. If accreditation is not required, the report does not need to include this information.

Reports submitted from subcontract laboratories are not altered and are included in their original form in the final project report. This clearly identifies the data as being produced by a subcontract laboratory. If subcontract laboratory data is incorporated into the originating laboratory's EDD (i.e., imported), the report must explicitly indicate which laboratory produced the data for which methods and samples. A copy of the subcontract laboratory's report must be included in the originating laboratory's final report, regardless of whether the subcontract laboratory's results are incorporated into the originating laboratory's report.

Note: The results submitted by a TestAmerica workshare laboratory may be transferred electronically and the results reported by the TestAmerica worksharing laboratory are identified on the final report. The report must explicitly indicate which laboratory produced the data and for which methods and samples. The final report must include a copy of the completed COC for all worksharing reports.

8.4 CONTINGENCY PLANNING

The Laboratory Director may waive the full qualification of a subcontractor process temporarily to meet emergency needs, however, this decision and justification must be documented in the client files or project files and the Purchase Order Terms and Conditions For Subcontracted Laboratory Services must be sent with the samples and COC. In the event this provision is utilized, the laboratory (e.g., PM) will be required to verify and document the applicable accreditations of the subcontractor. All other quality and accreditation requirements will still be applicable, but the subcontractor need not have signed a subcontract with TestAmerica at this time. The comprehensive approval process must then be initiated within 30 calendar days of subcontracting.

Effective Date: 06/20/2014

Page 47 of 179

Figure 8-1.	
Example - Subcontracted Sample Form	
Date/Time:	
Subcontracted Laboratory Information:	
Subcontractor's Name:	
Subcontractor Point of Contact:	
Subcontractor's Address:	
Subcontractor's Phone:	
Analyte/Method:	
Certified for State of Origin:	
TNI Certified:	YesNo
USDA Permit (DomesticForeign)	YesNo
A2LA (or ISO 17025) Certified:	YesNo
CLP-like Required: (Full doc required)	YesNo
 Requested Sample Due Date: (Must be put on COC) 	
 Client POC Approval on file to Subcontract Samples to Sub Laboratory 	YesNo
Project Manager:	
Laboratory Sample # Range: (Only of Subcontracted Samples)	
Laboratory Project Number (Billing Control #):	
All subcontracted samples are to be sent via bonded care tracking number below and maintain these records in the	
PM Signature	Date

Effective Date: 06/20/2014

Page 48 of 179

SECTION 9

PURCHASING SERVICES AND SUPPLIES

9.1 **OVERVIEW**

Evaluation and selection of suppliers and vendors is performed, in part, on the basis of the quality of their products, their ability to meet the demand for their products on a continuous and short-term basis, the overall quality of their services, their past history, and competitive pricing. This is achieved through evaluation of objective evidence of quality furnished by the supplier, which can include certificates of analysis, recommendations, and proof of historical compliance with similar programs for other clients. To ensure that quality critical consumables and equipment conform to specified requirements, which may affect quality, all purchases from specific vendors are approved by a member of the supervisory or management staff. Capital expenditures are made in accordance with Corporate Finance Document No. CW-F-S-007.

Contracts will be signed in accordance with Corporate Finance Document No. CW-F-P-002. RFPs will be issued where more information is required from the potential vendors than just price. Process details regarding procurement are available in Corporate Finance Policy No. CW-F-P-004. RFPs allow TestAmerica to determine if a vendor is capable of meeting requirements such as supplying to all of the TestAmerica laboratories, meeting required quality standards, and adhering to necessary ethical and environmental standards. The RFP process also allows potential vendors to outline any additional capabilities they may offer.

9.2 GLASSWARE

Glassware used for volumetric measurements must be Class A or verified for accuracy according to laboratory procedure. Pyrex (or equivalent) glass should be used where possible. For safety purposes, thick-wall glassware should be used where available.

9.3 REAGENTS, STANDARDS, AND SUPPLIES

Purchasing guidelines for equipment and reagents must meet with the requirements of the specific method and testing procedures for which they are being purchased. Solvents and acids are pre-tested in accordance with Corporate Quality Document No. CA-Q-S-001.

9.3.1 Purchasing

Chemical reagents, solvents, glassware, and general supplies are ordered as needed to maintain sufficient quantities on hand. Materials used in the analytical process must be of a known quality. The wide variety of materials

Page 49 of 179

and reagents available makes it advisable to specify recommendations for the name, brand, and grade of materials to be used in any determination. This information is contained in the laboratory SOPs.

The analyst completes a requisition in JD Edwards when requesting reagents, standards, or supplies or, for select items, may check the item out of the on-site consignment system that contains items approved for laboratory use. The Operations Manager approves orders placed in JD Edwards, as necessary.

9.3.2 Receiving

It is the responsibility of the Sample Control department to receive the shipment. It is the responsibility of the analyst who ordered the materials to document the date the materials were received. Once the ordered reagents or materials are received, the analyst compares the information on the label or packaging to the original order to ensure that the purchase meets the quality level specified. MSDS are available online through the company's Intranet website. Anyone may review these for relevant information on the safe handling and emergency precautions of on-site chemicals.

9.3.3 Specifications

Methods in use in the laboratory specify the grade of reagent that must be used in the procedure. If the quality of the reagent is not specified, analytical reagent grade will be used. It is the responsibility of the analyst to check the procedure carefully for the suitability of grade of reagent.

Chemicals must not be used past the manufacturer's expiration date and must not be used past the expiration date noted in the laboratory SOPs. If expiration dates are not provided, the laboratory may contact the manufacturer to determine an expiration date.

The laboratory assumes a five year expiration date on inorganic dry chemicals and solvents, unless noted otherwise by the manufacturer or by the reference source method. Chemicals/solvents should not be used past the manufacturer's or SOP's expiration date.

Wherever possible, standards must be traceable to national or international standards of measurement or to national or international reference materials. Records to that effect are available to the user.

Compressed gases in use are checked for pressure and secure positioning daily. To prevent a tank from going to dryness, or introducing potential impurities, the pressure should be closely watched as it decreases to approximately 15% of the original reading, at which point it should be replaced. For example, a standard sized laboratory gas cylinder containing 3,000 psig of gas should be replaced when it drops to approximately 500

Page 50 of 179

psig. The quality of the gases must meet method or manufacturer specification or be of a grade that does not cause any analytical interference.

Water used in the preparation of standards or reagents must have a specific conductivity of less than 1- µmho/cm (or specific resistivity greater than 1.0 megaohm-cm) at 25 °C. The specific conductivity (or specific resistivity) is checked and recorded daily. If the water's specific conductivity is greater than the specified limits, the Department Manager, Technical Manager, and QA Manager must be notified immediately in order to decide on cessation (based on intended use) of activities, and make arrangements for correction. More stringent method or client requirements, when applicable, must be met.

The laboratory may purchase reagent grade (or other similar quality) water for use in the laboratory. This water must be certified "clean" by the supplier for all target analytes or otherwise verified by the laboratory prior to use. This verification must be documented and submitted to the QA department.

Standard lots are verified before first time use if the laboratory switches manufacturers or has historically had a problem with the type of standard.

Purchased bottleware used for sampling must be certified clean and the certificates must be maintained. If uncertified sampling bottleware is purchased, all lots must be verified clean prior to use. This verification must be documented and submitted to the QA department.

Records of manufacturer's certification and traceability statements are maintained in files or binders in each laboratory section or uploaded in the LIMS. These records include, at a minimum, the date of receipt, the lot number (when applicable), and the expiration date (when applicable). Incorporation of the item into the record indicates that the analyst has compared the new certificate with the previous one for the same purpose and that no difference is noted, unless approved and so documented by the Technical Manager or QA Manager.

9.3.4 Storage

Reagent and chemical storage is important from the aspects of both integrity and safety. Light-sensitive reagents may be stored in brown-glass containers. Storage conditions must meet the Corporate EH&S Document No. CW-E-M-001 and laboratory SOPs or manufacturer instructions.

9.4 PURCHASE OF EQUIPMENT / INSTRUMENTS / SOFTWARE

When a new piece of equipment/instrument/software is needed, either for additional capacity or for replacing inoperable ones, the analyst or the Department Manager makes a request to the Technical Manager and/or the Laboratory Director. If they agree, the procedures outlined in Corporate Technical Services Document No. CA-T-P-001, regarding qualified products list, are followed. A decision is made as to which piece of

Document No.: IR-QAM Revision No.: 3 Effective Date: 06/20/2014 Page 51 of 179

equipment/instrument/software can best satisfy the requirements. The appropriate written requests are completed and the Corporate Purchasing Group places the order.

Upon receipt of a new or used piece of equipment/instrument, a New Instrumentation Checklist is initiated (see figure 9-1). The checklist must be submitted to the QA department so that the equipment/instrument may be assigned an identification name and added to the equipment/instrument list. QA will also notify the IT department so that the instrument may be synchronized for backups. The capability of the equipment/instrument is assessed to determine if it is adequate for the specific application. A calibration curve is generated, followed by MDL studies, DOCs, and other relevant criteria (refer to Section 19). The manufacturer's operation manual is retained at the laboratory bench.

Upon receipt of new software, the IT department is notified so that the new software may be added to the software list. The capability of the software is assessed to determine if it is adequate for the specific application. Its operation must be deemed reliable and evidence of verification must be retained by either the IT department or the QA department, depending on software use. Software certificates supplied by the vendors, if any, are filed with the IT department. Records of software purchases are also maintained by the IT department.

9.5 SERVICES

Service to analytical instruments (except analytical balances) is performed on an asneeded basis. Routine preventative maintenance is discussed in Section 20. The need for service is determined by analysts, Department Managers, or the Technical Manager. The service providers that perform the services are approved by the Technical Manager and the Laboratory Director.

9.6 **SUPPLIERS**

TestAmerica selects vendors through a competitive proposal/bid process, strategic business alliances, or negotiated vendor partnerships (contracts). This process is defined in Corporate Finance Policy No. CW-F-P-004. The level of control used in the selection process is dependent on the anticipated spending amount and the potential impact on TestAmerica business. Vendors that provide test and measuring equipment, solvents, standards, certified containers, instrument-related service contracts, or subcontract laboratory services shall be subject to more rigorous controls than vendors that provide off-the-shelf items of defined quality that meet the end use requirements. The JD Edwards purchasing system includes all suppliers/vendors that have been approved for use.

Evaluation of suppliers is accomplished by ensuring the supplier ships the product or material ordered and that the material is of the appropriate quality. This is documented by signing off on packing slips or other supply receipt documents. The purchasing documents contain the data that adequately describe the services and supplies ordered.

Any issues of vendor performance are to be reported immediately by the laboratory staff to the Corporate Purchasing Group by completing a Vendor Performance Report.

Effective Date: 06/20/2014

Page 52 of 179

The Corporate Purchasing Group will work through the appropriate channels to gather the information required to clearly identify the problem and will contact the vendor to report the problem and to make any necessary arrangements for exchange, return authorization, credit, etc.

As deemed appropriate, the Vendor Performance Reports will be summarized and reviewed to determine corrective action necessary, or service improvements required by vendors.

The laboratory has access to a listing of all approved suppliers of critical consumables, supplies, and services. This information is provided through the JD Edwards purchasing system.

9.6.1 New Vendor Procedure

TestAmerica employees who wish to request the addition of a new vendor must complete a JD Edwards Vendor Add Request Form.

New vendors are evaluated based upon criteria appropriate to the products or services provided as well as their ability to provide those products and services at a competitive cost. Vendors are also evaluated to determine if there are ethical reasons or potential conflicts of interest with TestAmerica employees that would make it prohibitive to do business with them as well as their financial stability. The QA department is consulted with vendor and product selection that have an impact on quality.

Effective Date: 06/20/2014 Page 53 of 179

Figure 9-1. New Instrumentation Checklist

	To be completed by the	danartment:			
		department:			
	Department:				
	ID Number:				A
	Date Installed:				
	Method(s) Performed:				
					#4
	Type*:		A A		
	Manufacturer:		1		
	Model Number:	4			
	Serial Number:				
Iter	be completed by QA:		Applicable	Date/ Initials	Comments
Ma	intenance/monitoring logbook	created	Yes No		
IT	informed (so data backup proce	ess can be updated)	Yes No		
	trument tagged with ID number		Yes No		
Ins	trument ID number entered into	Element	Yes No		
	trument ID number emered mit		Yes No		
Ins	librated thermometer placed in				
Ins			Yes No		
Ins Cal	librated thermometer placed in	L database			

Revision No.: 3 Effective Date: 06/20/2014

Page 54 of 179

SECTION 10

COMPLAINTS

10.1 OVERVIEW

The laboratory considers an effective client complaint handling processes to be of significant business and strategic value. Listening to and documenting client concerns captures 'client knowledge' that enables our operations to continually improve processes and client satisfaction. An effective client complaint handling process also provides assurance to the data user that the laboratory will stand behind its data, service obligations, and products.

A client complaint is any expression of dissatisfaction with any aspect of our business services (e.g., communication, responsiveness, data, reports, invoicing, and other functions) expressed by any party, whether received verbally or in written form. Client inquiries, complaints, or noted discrepancies are documented, communicated to management, and addressed promptly and thoroughly.

The laboratory has procedures for addressing both external and internal complaints with the goal of providing satisfactory resolution to complaints in a timely and professional manner.

The nature of the complaint is identified, documented, and investigated, and an appropriate action is determined and taken. In cases where a client complaint indicates that an established policy or procedure was not followed, the QA department must evaluate whether a special audit must be conducted to assist in resolving the issue. A written confirmation or letter to the client, outlining the issue and response taken, is recommended as part of the overall action taken.

The process of complaint resolution and documentation utilizes the procedures outlined in Section 12. The laboratory utilizes the NCM program in the LIMS or the laboratory's iCAT program, as appropriate, to document complaints and the corrective actions performed.

10.2 EXTERNAL COMPLAINTS

An employee that receives a complaint initiates the complaint resolution process by first documenting the complaint in an NCM or in the iCAT, as appropriate.

Complaints fall into two categories: correctable and non-correctable. An example of a correctable complaint would be one where a report re-issue would resolve the complaint. An example of a non-correctable complaint would be one where a client complains that their data was repeatedly late. Non-correctable complaints should be reviewed for preventive action measures to reduce the likelihood of future occurrence and mitigation of client impact.

The general steps in the complaint handling process are:

Effective Date: 06/20/2014

Page 55 of 179

- Receiving and Documenting Complaints
- Complaint Investigation and Service Recovery
- Process Improvement

The laboratory shall inform the initiator of the complaint of the results of the investigation and the corrective action taken, if any.

10.3 INTERNAL COMPLAINTS

Internal complaints include, but are not limited to, errors and nonconformances, training issues, internal audit findings, and deviations from methods. Corrective actions may be initiated by any staff member who observes a nonconformance and shall follow the procedures outlined in Section 12. In addition, Corporate Management, Sales and Marketing, and IT may initiate a complaint by contacting the laboratory or through the corrective action system described in Section 12.

10.4 MANAGEMENT REVIEW

The number and nature of client complaints is reported by the QA Manager to the Laboratory Director, the VP of Operations, and the Corporate Quality Director in the QA monthly report. Monitoring and addressing the overall level and nature of client complaints and the effectiveness of the solutions is part of the annual Management Systems Review (Section 16).

Effective Date: 06/20/2014 Page 56 of 179

SECTION 11

CONTROL OF NONCONFORMING WORK

11.1 OVERVIEW

When data discrepancies are discovered or deviations and departures from laboratory SOPs, policies, and/or client requests have occurred, corrective action is taken immediately. First, the laboratory evaluates the significance of the nonconforming work. Then, a corrective action plan is initiated based on the outcome of the evaluation. If it is determined that the nonconforming work is an isolated incident, the plan could be as simple as adding a qualifier to the final results and/or making a notation in the case narrative. If it is determined that the nonconforming work is a systematic or improper practices issue, the corrective action plan could include a more in depth investigation and a possible suspension of an analytical method. In all cases, the actions taken are documented using the laboratory's corrective action system (refer to Section 12).

Due to the frequently unique nature of environmental samples, sometimes, departures from documented policies and procedures are needed. When an analyst encounters such a situation, the problem is presented to the Department Manager. The Department Manager discusses the reason for the departure and proposes a resolution to the Technical Manager and the QA Manager. Depending on the nature of the departure, the PM or the Laboratory Director may be involved to contact the client to decide on a logical course of action. The analyst documents the departure using the NCM program in the LIMS. The NCM is then attached to the final report to the client.

Project Management may encounter situations whereby a client may request that a special procedure that is not standard laboratory practice be applied to a sample. The laboratory may accept or opt to reject the request based on technical or ethical merit. An example might be the need to report a compound that the laboratory does not normally report. The laboratory would not have validated the method for this compound following the procedures in Section 19 and would have to do so if it chooses to accept the request. Another example might be a request to report a compound based only on a one-point calibration. Such a request would need to be approved by the Technical Manager and the QA Manager, documented, and included in the client folder or project folder.

Any compound reported that is not in compliance with TNI Standard or the analytical method requirements must be reported in an NCM. In addition, regardless of whether the data is being reported to a TNI or non-TNI state, deviations must be reported in an NCM. Deviations must be noted and explained in the final reports to the client.

11.2 RESPONSIBILITIES AND AUTHORITIES

Corporate Legal SOP No. CW-L-S-002 outlines the general procedures for the reporting and investigation of data discrepancies and alleged incidents of misconduct or violations of TestAmerica's data integrity policies as well as the policies and procedures related to the determination of the potential need to recall data.

Page 57 of 179

Under certain circumstances, the Laboratory Director, the Technical Manager, or the QA Manager may authorize departures from documented procedures or policies. The departures may be a result of procedural changes due to the nature of the sample, a one-time procedure for a client, QC failures with insufficient sample to re-analyze, etc. In most cases, the client will be informed of the departure prior to the reporting of the data. Any departures must be well documented using the laboratory's corrective action procedures. This information may also be documented in logbooks and/or data review checklists, as appropriate. Any impacted data must be referenced in a case narrative and/or flagged with an appropriate data qualifier.

Any misrepresentation or possible misrepresentation of analytical data discovered by any laboratory staff member must be reported to facility Senior Management (Laboratory Director, QA Manager, and Operations Manager) within 24 hours of discovery. The reporting of issues involving alleged violations of the company's Data Integrity or Manual Integration procedures <u>must</u> be conveyed to an ECO, to the Director of Quality & Client Advocacy, and to the laboratory's Corporate Quality Director within 24 hours of discovery.

Whether an inaccurate result was reported due to calculation or quantitation errors, data entry errors, improper practices, or failure to follow SOPs, the data must be evaluated to determine the possible effect.

The Laboratory Director, the QA Manager, the ECOs, Corporate Quality, Executive VP of Operations, VP of Operations, and the Quality Directors have the authority and responsibility to halt work, withhold final reports, or suspend an analysis for due cause as well as authorize the resumption of work.

11.3 EVALUATION OF SIGNIFICANCE AND ACTIONS TAKEN

For each nonconforming issue reported, an evaluation of its significance and the level of management involvement needed is made. This includes reviewing its impact on the final data, whether or not it is an isolated or systematic issue, and how it relates to any special client requirements.

Corporate Legal SOP No. CW-L-S-002 distinguishes between situations when it would be appropriate for laboratory management to make the decision on the need for client notification (written or verbal) and data recall (report revision) and when the decision must be made with the assistance of the ECOs and Corporate Management. Laboratory level decisions are documented and approved using the laboratory's standard nonconformance/corrective action reporting in lieu of the data recall determination form contained in Corporate Legal SOP No. CW-L-S-002.

11.4 PREVENTION OF NONCONFORMING WORK

If it is determined that the nonconforming work could recur, further corrective actions must be made following the laboratory's corrective action system. On a monthly basis, the QA department evaluates nonconformances to determine if any nonconforming work has been repeated multiple times. If so, the laboratory's corrective action process may be followed.

Effective Date: 06/20/2014

Page 58 of 179

11.5 METHOD SUSPENSION / RESTRICTION (STOP WORK PROCEDURES)

In some cases, it may be necessary to suspend/restrict the use of a method or target compound which constitutes significant risk and/or liability to the laboratory. Suspension/restriction procedures can be initiated by any of the personnel noted in Section 11.2, Paragraph 5.

Prior to suspension/restriction, confidentiality will be respected, and the problem with the required corrective and preventive action will be stated in writing and presented to the Laboratory Director.

The Laboratory Director shall arrange for the appropriate personnel to meet with the QA Manager, as needed. This meeting shall be held to confirm that there is a problem, that suspension/restriction of the method is required and will be concluded with a discussion of the steps necessary to bring the method/target analyte or test fully back on line. In some cases, that may not be necessary if all appropriate personnel have already agreed there is a problem and there is agreement on the steps needed to bring the method, target analyte, or test fully back on line.

The QA Manager will also initiate a corrective action report, as described in Section 12, if one has not already been started. A copy of any meeting notes and agreed upon steps should be faxed or e-mailed by the laboratory to the appropriate VP of Operations and member of Corporate Quality. This fax/e-mail acts as notification of the incident.

After suspension/restriction, the laboratory will hold all reports to clients pending review. No faxing, mailing, or distributing through electronic means may occur. The report must not be posted for viewing on the Internet. It is the responsibility of the Laboratory Director to hold all reporting and to notify all relevant laboratory personnel regarding the suspension/restriction (i.e., Project Management, Sample Control, etc.). Clients will NOT generally be notified at this time. Analysis may proceed in some instances, depending on the nonconformance issue.

Within 72 hours, the QA Manager will determine if conformance is now met and reports can be released, OR determine the plan of action to bring work into conformance, and release work. A team, with all principals involved (Laboratory Director, QA Manager, and Operations Manager) can devise a start-up plan to cover all steps from client notification through conformance and release of reports. Project Management and the Directors of Client Services and Sales and Marketing must be notified if clients must be notified or if the suspension/restriction affects the laboratory's ability to accept work. The QA Manager must approve start-up or elimination of any restrictions after all corrective action is complete. This approval is given by final signature on the completed corrective action report.

Effective Date: 06/20/2014

Page 59 of 179

SECTION 12

CORRECTIVE ACTION

12.1 <u>OVERVIEW</u>

A major component of TestAmerica's QA Program is the problem investigation and feedback mechanism designed to keep the laboratory staff informed on quality-related issues and to provide insight to problem resolution. When nonconforming work or departures from policies and procedures in the quality system or technical operations are identified, the corrective action procedure provides a systematic approach to assess the issues, restore the laboratory's system integrity, and prevent recurrence. Corrective actions are documented using the NCM program in the LIMS or the iCAT, as appropriate. Refer to Figure 12-1 and 12-2, respectively.

12.2 **GENERAL**

Problems within the quality system or within analytical operations may be discovered in a variety of ways, such as QC sample failures, internal or external audits, PT performance, client complaints, staff observation, etc.

The purpose of a corrective action system is to:

- Identify nonconformance events and assign responsibility for investigating.
- Resolve nonconformance events and assign responsibility for any required corrective action.
- Identify systematic problems before they become serious.
- Identify and track client complaints and provide resolution.
- **12.2.1** NCM program in the LIMS is used to document nonconformances (e.g., anomalies and deficiencies). The types of nonconformances to be reported include, but are not limited to, the following:
 - Deviations from an established procedure or SOP
 - QC outside of limits
 - Isolated reporting/calculation errors
 - Client complaints requiring report revisions
 - Discrepancies in materials / goods received vs. manufacturer packing slips
- iCAT The iCAT program is used to document incidents and complaints that are not considered isolated incidents, as well as those that require greater flexibility in the assignment and tracking of corrective actions and associated communications than is afforded by the NCM program. The types of incidents and complaints to be reported in the iCAT include, but are not limited to, the following:

Effective Date: 06/20/2014

Page 60 of 179

- Client complaints
- Internal and external audit findings
- Systematic reporting/calculation errors
- Identified poor process and method performance or questionable trends that are found in the review of NCMs
- Issues found while reviewing NCMs that warrant further investigation
- Data recall investigations
- Failed or unacceptable PT results
- Excessive revised reports

This will provide background documentation to enable root cause analysis and preventive action.

12.3 CLOSED-LOOP CORRECTIVE ACTION PROCESS

Any employee in the company can initiate a corrective action. There are four main components to a closed-loop corrective action process once an issue has been identified: Cause Analysis, Selection and Implementation of Corrective Actions (both short and long term), Monitoring of the Corrective Actions, and Follow-up.

12.3.1 Cause Analysis

- Upon discovery of a nonconformance event, the event must be defined and documented. An NCM or an iCAT record must be initiated, someone is assigned to investigate the issue, and the event is investigated for cause. Table 1 provides some general guidelines on determining responsibility for assessment.
- The cause analysis step is the key to the process as a long-term corrective action cannot be determined until the cause is determined.
- If the cause is not readily obvious, the Operations Manager, the Laboratory Director, or the QA Manager are consulted.

12.3.2 Selection and Implementation of Corrective Actions

- Where corrective action is needed, the laboratory shall identify potential corrective actions. The action(s) most likely to eliminate the problem and prevent recurrence are selected and implemented. Responsibility for implementation is assigned.
- Corrective actions shall be to a degree appropriate to the magnitude of the problem identified through the cause analysis.
- Whatever corrective action is determined to be appropriate, the laboratory shall document and implement the changes. The NCM or the iCAT is used for this documentation.

Effective Date: 06/20/2014 Page 61 of 179

12.3.3 Root Cause Analysis

Root Cause Analysis is a class of problem solving (investigative) methods aimed at identifying the basic or causal factor(s) that underlie variation in performance or the occurrence of a significant failure. The Root Cause may be buried under seemingly innocuous events, many steps preceding the perceived failure. At first glance, the immediate response is typically directed at a symptom and not the cause. Typically, Root Cause Analysis would be best with three or more incidents to triangulate a weakness.

Systematically analyze and document the Root Causes of the more significant problems that are reported. Identify, track, and implement the corrective actions required to reduce the likelihood of recurrence of significant incidents. Trend the Root Cause data from these incidents to identify Root Causes that, when corrected, can lead to dramatic improvements in performance by eliminating entire classes of problems.

Identify the one event associated with problem and ask why this event occurred. Brainstorm the root causes of failures, for example, by asking why events occurred or conditions existed; and then why the cause occurred five consecutive times until you get to the Root Cause. For each of these sub events or causes, ask why it occurred. Repeat the process for the other events associated with the incident.

Root Cause Analysis does not mean the investigation is over. Look at technique, or other systems outside the normal indicators. Often, creative thinking will find Root Causes that ordinarily would be missed, and continue to plague the laboratory or operation.

12.3.4 <u>Monitoring of the Corrective Actions</u>

- The Laboratory Director, Technical Manager, and the QA Manager are responsible to ensure that the corrective action taken was effective.
- Ineffective actions are documented and re-evaluated until acceptable resolution is achieved. The Technical Manager is accountable to the Laboratory Director to ensure final acceptable resolution is achieved and documented appropriately.
- Each NCM is entered into the LIMS for tracking purposes and a monthly summary of all corrective actions is available for review to aid in ensuring that the corrective actions have taken effect.
- The QA Manager reviews monthly NCMs and iCAT issues for trends.
 Highlights are included in the QA monthly report (refer to Section 16). If a
 significant trend develops that adversely affects quality, an audit of the
 area is performed and corrective action implemented.
- Any out-of-control situations that are not addressed acceptably at the laboratory level may be reported to the Corporate Quality Director by the QA Manager, indicating the nature of the out-of-control situation and problems encountered in solving the situation.

Effective Date: 06/20/2014

Page 62 of 179

12.3.5 Follow-up Audits

- Follow-up audits may be initiated by the QA Manager and shall be performed as soon as possible when the identification of a nonconformance casts doubt on the laboratory's conformance with its own policies and procedures, or on its conformance with state or federal requirements.
- These audits often follow the implementation of the corrective actions to verify effectiveness. An additional audit would only be necessary when a critical issue or risk to business is discovered.

(Also refer to Section 15.1.4, Special Audits.)

12.3.6 <u>Timeline for corrective action responses</u>

When anomalies, deficiencies, audit findings (internal and external), and client complaints affect the laboratory operations, corrective actions must be immediately initiated and put in place. To that effect, timely responses are expected from each laboratory employee. Table 12-2 defines the timeline for submitting corrective action responses.

12.4 TECHNICAL CORRECTIVE ACTIONS

In addition to providing acceptance criteria and specific protocols for technical corrective actions in the laboratory SOPs, the laboratory has general procedures to be followed to determine when departures from the documented policies, procedures, and QC have occurred (refer to Section 11). The documentation of these procedures is done using the NCM program in the LIMS or the laboratory's iCAT program, as appropriate.

Table 1 includes examples of general technical corrective actions. For specific criteria and corrective actions, refer to the analytical methods or specific laboratory SOPs.

Table 1 provides some general guidelines for identifying the individual(s) responsible for assessing each QC type and initiating corrective action. The table also provides general guidance on how a data set should be treated if associated QC measurements are unacceptable. Specific procedures are included in laboratory SOPs and in Sections 19 and 20. All corrective actions are reviewed monthly, at a minimum, by the QA Manager and highlights are included in the QA monthly report.

To the extent possible, samples shall be reported only if all QC measures are acceptable. If the deficiency does not impair the usability of the results, data will be reported with an appropriate data qualifier and/or the deficiency will be noted in the case narrative. Where sample results may be impaired, the PM is notified via the NCM and appropriate corrective action (e.g., re-analysis) is taken and documented.

Page 63 of 179

12.5 BASIC CORRECTIONS

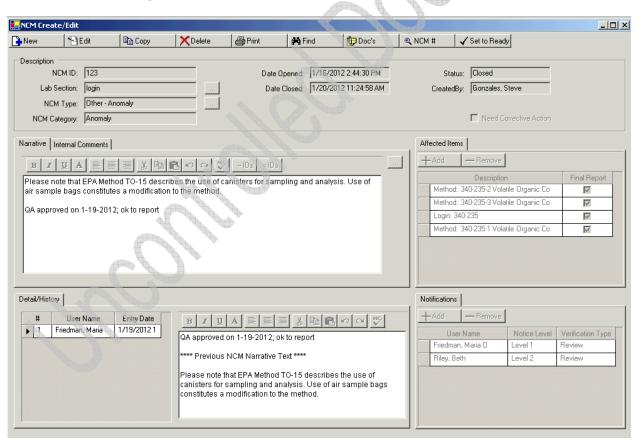
When mistakes occur in records, each mistake shall be crossed-out [not obliterated (e.g. no white-out)], and the correct value entered alongside. All such corrections shall be initialed (or signed) and dated by the person making the correction. In the case of records stored electronically, the original "uncorrected" file must be maintained intact and a second "corrected" file is created.

This same process applies to adding information to a record. All additions made later to the initial record must also be initialed (or signed) and dated.

When corrections are due to reasons other than obvious transcription errors, the reason for the corrections (or additions) shall also be documented.

Figure 12-1.

Example – NCM Program in LIMS



Document No.: IR-QAM Revision No.: 3 Effective Date: 06/20/2014 Page 64 of 179

Figure 12-2.

Example – iCAT Program

			nint Activity Tra	icker (ichi)							
Home	Help	ADD NE	W							F .AP	
Jser Log	ged In: Daystr	omW	Status: Open ▼	Filter: For Any	•				A		
į	Opened By	Opened On	Туре	<u>Subject</u>	Client	<u>Status</u>	Due Date	Action Item Total	Open Action Items	Pending QA Review	Action Du
Select :	B WilsonD	2/21/2013	Data Report Issue - Incomplete Data	MRL Reporting		Open	4/30/2013	3	1	2	SchowA
Select 1	.1 WilsonD	2/22/2013	Service Issue - Other	Disposal Requirements		Open	4/30/2013	1	1	0	DaystromW
Select 2	2 WilsonD	3/15/2013	Data Report Issue - Other	Procedure Changes	Chevron Refinery	Open	4/2/2013	1	1	0	DawesD
Select 2	3 WilsonD	3/15/2013	Technical Issue - QC Data	Special EDD	Ecology Auto Parts	Open	4/19/2013	₩ 1	1	0	DaystromW
Select 2	4 WilsonD	3/15/2013	Data Report Issue - Errors	Notice of Violation	CH2/Honeywell	Open	4/30/2013	5	1	4	DawesD
Select 2	5 WilsonD	3/19/2013	Data Report Issue - Other	Arizona Reporting		Open	4/30/2013	1	0	1	
Select 3	1 FriedmanM	3/28/2013	Audit Finding: external	Tesoro Audit 2013	Tesoro	Open	4/30/2013	3	0	3	
Select 3	5 FriedmanM	3/28/2013	Audit Finding: external	AZ Audit 2013	AZDHS	Open	3/28/2013	23	5	11	BanhA, HoangL, SchowA
Select 3	9 WilsonD	4/1/2013	Service Issue - Other	Vials leaking	American Inc for Eaton	Open	4/30/2013	3	1	0	PatelP
Select 4	WilsonD	4/2/2013	PT and Double Blind Failures	Failed NDMA PT sample for Aerojet	CRA for Aerojet Project	Open	4/12/2013	3	0	3	
Select 4	11 FriedmanM	4/2/2013	Audit finding: internal	Logbooks		Open	4/8/2013	7	5	2	BanhA, NguyenT, PatelP, SchowA, TranD
Select 4	4 WilsonD	4/4/2013	Technical Issue - Other	URS PAH Project	URS	Open	5/1/2013	4	3	1	BanhA, ReddyS, SierzchulaV
Select 4	46 WilsonD	4/7/2013	Data Report Issue - Incomplete Data	Did not log in 524	City of San Juan Capistrano	Open	4/15/2013	5	2	2	HarrisAW, WilsonD
Select 4	17 WilsonD	4/7/2013	Technical Issue - Other	525 contamination issue	TestAmerica Phoenix	Open	4/30/2013	1	0	1	
Select 4	18 WilsonD	4/7/2013	Audit Finding: external	608 analytes being inactivated	various	Open	4/30/2013	1	1	0	beauchaine
Select 4	9 WilsonD	4/7/2013	Other	Cyanide default RL		Open	4/30/2013	1	1	0	SchowA
Select 5	i0 WilsonD	4/7/2013	Other	Policy for MDL and RL's on Summary Analytes		Open	5/15/2013	2	1	1	FriedmanN
elect 5	1 HoangL	4/9/2013	Audit finding: internal	Checklist		Open	5/15/2013	1	1	0	HoangL
Select 5	i4 HoangL	4/9/2013	Audit finding: internal	EPA 3546		Open	5/10/2013	1	1	0	BanhA

Document No.: IR-QAM Revision No.: 3 Effective Date: 06/20/2014 Page 65 of 179

Figure 12-3.

Example – Corrective Action Report

Concouve	ction Report
LABORATORY: Source of Issue: Date Initiated: Initiated By:: Responsible for Investigation:	
Description of Problem:	
Investigation Summary:	
Root Cause Analysis	
The immediate cause(s) include:	
The underlying cause(s) include:	
Corrective Action Plan	
To correct the immediate problem, the following actions v	vill (were) taken:
To correct the immediate problem, the following actions was provent recurrence of this problem, the following action	
To prevent recurrence of this problem, the following action	
To prevent recurrence of this problem, the following action Corrective Action Plan Approved By: QA Manager	ns will (were) taken:
To prevent recurrence of this problem, the following action Corrective Action Plan Approved By:	ns will (were) taken: Date Date Date Ction status. When follow-up performed, enter name
To prevent recurrence of this problem, the following action Corrective Action Plan Approved By: QA Manager Laboratory Director Monitoring of Corrective Action Status [enter schedule for on-going assessments of corrective action date of person who performed the independent assessments and date of person who performed the independent assessments.	ns will (were) taken: Date Date Date Ction status. When follow-up performed, enter name

Document No.: IR-QAM Revision No.: 3 Effective Date: 06/20/2014 Page 66 of 179

Table 12-1.

Example – General Corrective Action Procedures

QC Activity (Individual Responsible for Initiation/Assessment)	Acceptance Criteria	Recommended Corrective Action
Initial Instrument Blank (Analyst)	- Instrument response < MDL	 Prepare another blank. If still unacceptable, determine cause of contamination: reagents, environment, equipment failure, etc.
ICAL standards (Analyst, Department Manager)	- See details in laboratory SOP.	- Re-analyze standards If still unacceptable, re-prepare standards and recalibrate instrument.
ICV standard (second-source) (Analyst, Department Manager)	- See details in laboratory SOP.	 Re-prepare and re-analyze ICV standard. If still unacceptable, then re-prepare ICAL standards or use new primary standards and recalibrate instrument.
CCV standard (Analyst, Data Reviewer)	- See details in laboratory SOP.	- Re-analyze CCV standard. If still unacceptable, then recalibrate and re-analyze affected samples.
LCS and LCSD (Analyst, Data Reviewer)	% Recovery and RPD within limits specified in the LIMS	- Batch must be re-prepared and re- analyzed. This includes any allowable marginal exceedence. When <u>not</u> using marginal exceedences, the following exceptions apply: 1) when the acceptance criteria for the positive control are exceeded high (i.e., high bias) and there are associated samples that are non-detects, then those non-detects may be reported with data qualifying codes; 2) when the acceptance criteria for the positive control are exceeded low (i.e., low bias), those sample results may be reported if they exceed a maximum regulatory limit/decision level, if known, with data qualifying codes. Note: If there is insufficient sample or the holding time cannot be met, contact client and report with flags.

Document No.: IR-QAM Revision No.: 3 Effective Date: 06/20/2014 Page 67 of 179

QC Activity (Individual Responsible for Initiation/Assessment)	Acceptance Criteria	Recommended Corrective Action
MS and MSD (Analyst, Data Reviewer)	- % Recovery and RPD within limits specified in the LIMS	 If the acceptance criteria for duplicates or matrix spikes are not met because of matrix interferences, the acceptance of the analytical batch is determined by the validity of the LCS. If the LCS is within acceptable limits the batch is acceptable. The results of the duplicates, matrix spikes and the LCS are reported with the data set. For matrix spike or duplicate results outside criteria, the data for that sample shall be reported with qualifiers.
Surrogates	- % Recovery within limits of method or within three standard deviations of	- Individual sample must be re-analyzed (to verify matrix interference, if any). Place comment in LIMS report.
(Analyst, Data Reviewer)	the historical mean. See LIMS.	- Surrogate results outside criteria shall be reported with qualifiers.
Method Blank (Analyst, Data Reviewer)	< RL ^{1, 2}	- Re-analyze Method Blank If still positive, determine source of contamination. If necessary, reprocess (i.e., digest or extract) entire sample batch. Report method blank results Qualify the result(s) if the concentration of a targeted analyte in the Method Blank is at or above the reporting limit AND is > 1/10 of the
PT Samples	- Criteria supplied by PT	amount measured in the sample. - Any failures or warnings must be investigated for cause. Failures may result in the need to repeat a PT study to show the problem is corrected.
(QA Manager, Technical Manager, Department Manager)	provider/supplier.	Certifying agencies must be informed of the results of the investigation of failures and the planned or performed corrective actions.

¹ Program- or project-specific requirements may dictate that method blank must not contain target analytes greater

than ½ the RL.

² Except as noted below for certain compounds, or if specified otherwise by the client, the method blank should be below the MDL. Concentrations up to 5X RL will be allowed for the ubiquitous laboratory and reagent contaminants: Methylene chloride, Toluene, Acetone, 2-Butanone, and Phthalates provided they appear in similar levels in the reagent blank and client samples. This allowance presumes that the MDL is significantly below any regulatory limit to which the data are to be compared and that blank subtraction will not occur. For Benzene and Ethylene dibromide (EDB) and other analytes for which regulatory limits are extremely close to the MDL, the method blank must be below MDL.

QC Activity (Individual Responsible for Initiation/Assessment)	Acceptance Criteria	Recommended Corrective Action
Internal / External Audits (QA Manager, Department Manager, Laboratory Director)	- Defined in Quality System documentation such as SOPs, QAM, etc.	- Nonconformances must be investigated, must be reported through the NCM program in the LIMS and in the laboratory's iCAT program, as appropriate, and necessary corrective actions must be performed.
Reporting / Calculation Errors (Depends on issue – possible individuals include Analysts, Data Reviewers, PMs, Department Manager, QA Manager, Corporate Quality, Corporate Management)	- Corporate Legal SOP No. CW-L-S- 002	- Corrective action is determined by type of error. Follow the procedures in Corporate Legal SOP No. CW-L-S-002.
Client Complaints (PMs, Laboratory Director, Sales and Marketing)		- Corrective action is determined by the type of complaint. For example, a complaint regarding an incorrect address on a report will result in the report being corrected and then follow-up must be performed on the reasons the address was incorrect (e.g., database needs to be updated).
QA Monthly Report (refer to Section 16 for an example) (QA Manager, Laboratory Director)	- QAM, SOPs	- Corrective action is determined by the type of issue. For example, NCMs for the month are reviewed and possible trends are investigated.

Table 12-2.

Timeline for Corrective Action Responses

Type of Corrective Action Response	Response Time
Acknowledgment of QA Policies (either electronic or hardcopy)	1 to 14 calendar days, as designated by the QA Manager based on urgency of corrective action
Acknowledgment of SOPs and SOP Revisions	14 to 30 calendar days, as designated by the QA Manager based on urgency of corrective action
Acknowledgment of QA Manual and QA Manual Revisions	30 calendar days, or as designated by the QA Manager
Acknowledgment of Published Methods	30 calendar days

Document No.: IR-QAM Revision No.: 3 Effective Date: 06/20/2014 Page 69 of 179

Type of Corrective Action Response	Response Time
Internal audit findings	7 to 30 calendar days, as designated by the QA Manager based on urgency of corrective action
External audit findings	7 to 30 calendar days, as designated by external auditor based on client requirements
Data Recall Investigations	3 to 7 days, as designated by QA Manager or Corporate QA Director
Client complaints	1 to 14 calendar days, as designated by the QA Manager based on urgency of corrective action
All Others	1 to 30 calendar days, as designated by the QA Manager based on urgency of corrective action

Document No.: IR-QAM

Revision No.: 3 Effective Date: 06/20/2014

Page 70 of 179

SECTION 13

PREVENTIVE ACTION / IMPROVEMENT

13.1 OVERVIEW

The laboratory's preventive action programs improve or eliminate potential causes of nonconforming product and/or nonconformance to the Quality System. This preventive action process is a proactive and continuous process of improvement activities that can be initiated through feedback from clients, employees, business providers, and affiliates. The QA department has the overall responsibility to ensure that the preventive action process is in place, and that relevant information on actions is submitted for management review.

Dedicating resources to an effective preventive action system emphasizes the laboratory's commitment to its Quality Program. It is beneficial to identify and address negative trends before they develop into complaints, problems, and corrective actions. Additionally, customer service and client satisfaction can be improved through continuous improvements to laboratory systems.

Opportunities for improvement may be discovered during management reviews, the QA Metrics Report, evaluation of internal or external audits, results and evaluation of PT performance, data analysis and review processing operations, client complaints, staff observation, etc.

The monthly Management Systems Metrics Report shows performance indicators in all areas of the laboratory and Quality System. These areas include revised reports, corrective actions, audit findings, internal auditing and data authenticity audits, client complaints, PT samples, holding time violations, SOPs, ethics training, etc. These metrics are used in evaluating the management and quality system performance on an ongoing basis and provide a tool for identifying areas for improvement.

The laboratory's corrective action process is integral to implementation of preventive actions. A critical piece of the corrective action process is the implementation of actions to prevent further occurrence of a nonconformance event. Historical review of corrective action provides a valuable mechanism for identifying preventive action opportunities.

- **13.1.1** The following elements are part of a preventive action system:
 - <u>Identification</u> of an opportunity for preventive action.
 - Process for the preventive action.
 - <u>Define the measurements</u> of the effectiveness of the process once undertaken.
 - Execution of the preventive action.
 - Evaluation of the plan using the defined measurements.
 - <u>Verification</u> of the effectiveness of the preventive action.

Document No.: IR-QAM Revision No.: 3 Effective Date: 06/20/2014 Page 71 of 179

<u>Close-out</u> by documenting any permanent changes to the Quality System
as a result of the preventive action. Documentation of preventive action
is incorporated into the monthly QA reports, corrective action process,
and management review.

Any preventive actions undertaken or attempted shall be taken into account during the annual Management Systems Review (Section 16). A highly detailed report is not required; however, a summary of successes and failures within the preventive action program is sufficient to provide management with a measurement for evaluation.

13.2 MANAGEMENT OF CHANGE

The Management of Change process is designed to manage significant events and changes that occur within the laboratory. Through these procedures, the potential risks inherent with a new event or change are identified and evaluated. The risks are minimized or eliminated through pre-planning and the development of preventive measures. Some of the types of changes covered under this system include facility changes, major accreditation changes, addition or deletion to capabilities or instrumentation, key personnel changes, and LIMS changes. TestAmerica Irvine has not implemented the Management of Change process at the time of the effective date of this QAM but is in the planning stage of implementation.

Document No.: IR-QAM Revision No.: 3 Effective Date: 06/20/2014 Page 72 of 179

SECTION 14

CONTROL OF RECORDS

14.1 OVERVIEW

The laboratory maintains a records management system appropriate to its needs and that conforms with applicable standards or regulations, as required. The system produces unequivocal, accurate records that document all laboratory activities. The laboratory retains all original observations, calculations and derived data, calibration records, and a copy of the analytical report for a minimum of five years after it has been issued.

The laboratory has established procedures for identification, collection, indexing, access, filing, storage, maintenance, and disposal of quality and technical records. A record index is listed in Table 14-1. Records are of two types, either electronic or hardcopy paper formats, depending on whether the record is computer- or hand-generated (some records may be in both formats). Quality records are maintained by the QA department in the laboratory's local server, which is backed up as part of the regular laboratory backup. Technical records are maintained by the laboratory department responsible for generating the specific technical record. When archived, they are maintained by the individual Department Managers.

Table 14-1. Record Index¹

	Record Types ¹ :	Retention Time:
Technical Records	 Raw data Logbooks² Certificates of Analysis for standard materials Analytical records 	5 years from the date the laboratory report was mailed to the client ³
Official Documents	- QAM - Work Instructions - Policies - SOPs - Policy memoranda - Manuals	5 years from document retirement date ³

³ See exceptions under Section 14.1.2.

¹ Record types encompass hardcopy and electronic records.

² Examples of logbook types: Maintenance, Instrument Run/Analysis/Injection, Preparation (standard and samples), Standard and Reagent Receipt, Archiving, Temperature Monitoring (hardcopy or electronic records).

Document No.: IR-QAM Revision No.: 3 Effective Date: 06/20/2014 Page 73 of 179

	Record Types ¹ :	Retention Time:
QA Records	 - Data investigation⁴ - Internal and External audits / responses - Laboratory certifications / permits - Corrective / Preventive actions - Management reviews - Method and software validation/ verification data - MDLs, IDLs, RLs, QC limits - DOCs - Storage blank reports - PT reports 	5 years from archival ³
Project Records	 Sample receipt and COC documentation Contracts and Amendments Correspondence QAPPs SAPs Telephone logbooks Laboratory reports 	5 years from the date the laboratory report was mailed to the client ³
Administrative Records	- Finance and Accounting - Employee Handbook - Personnel files, employee signature and initials, training records (administrative and technical) - Administrative Policies - EH&S Manual - Disposal records and permits	10 years Indefinitely Refer to HR Manual 7 years 7 years Indefinitely

All records are stored and retained in such a way that they are secure and readily retrievable at the laboratory facility or from an off-site location that provides a suitable environment to prevent damage, deterioration, and loss. All records shall be protected against fire, theft, loss, environmental deterioration, and vermin. In the case of electronic records, electronic or magnetic sources, storage media are protected from deterioration caused by magnetic fields and/or electronic deterioration.

14.1.2 Retrieval of Archived Records

Retrieval of records archived, whether from on-site or off-site storage, must be documented.

14.1.2.1 For records stored in file boxes or file cabinets on-site, a sign-out sheet, available from the laboratory's designated Record Organizers (either PMAs or the EH&S Coordinator), is completed to document who pulled out the record, what record was pulled out, when the record was pulled out, who returned the record, and

⁴ Retention time is 5 years or the life of the affected raw data storage, whichever is greater (beyond 5 years, if ongoing project or pending investigation).

Document No.: IR-QAM Revision No.: 3 Effective Date: 06/20/2014 Page 74 of 179

when the record was returned. The sign-out sheet replaces the same spot where the original record was filed inside the file box or cabinet. The sign-out sheet is pulled out and completed when the record is returned. This procedure ensures that the chronological order the record was originally filed is not disturbed, remains

14.1.2.2 For records stored off-site, the manifest of the records transferred off-site is consulted to determine which file boxes (that contain the record in question) have to be requested for retrieval:

consistent, and facilitates tracking.

- **14.1.2.2.1** Report Organizers are notified of the request to retrieve a particular record.
- **14.1.2.2.2** Report Organizers consult the manifest to determine the barcode assigned to the file box that contained the requested record.
- **14.1.2.2.3** Report Organizers transmit the request information to the off-site storage facility and the file box is delivered to the laboratory.
- **14.1.2.2.4** Report Organizers maintain records of all transfer of records (in and out) from the off-site storage facility.
- 14.1.2.3 Tracking of stored records both on-site and off-site is accomplished using the laboratory's Archived Records database. Details on the use of this database are addressed in laboratory SOP No. IR-QA-DOC.

14.1.3 Record Retention Requirements

Retention of records are maintained on-site at the laboratory for at least six months after their generation and moved off-site for the remainder of the required storage time. Records stored off-site should be accessible within two business days of a request for such records. Records are maintained for a minimum of five years unless otherwise specified by a client or regulatory requirement.

- For raw data and project records, record retention shall be calculated from the date the project report is issued. For other records, such as controlled documents, QA, or administrative records, the retention time is calculated from the date the record is formally retired.
- **14.1.5** Refer to Table 14-1 for the standard retention times of different types of records.

14.1.6 <u>Programs with Longer Retention Requirements</u>

Page 75 of 179

Some regulatory programs have longer record retention requirements than the standard record retention time. In these cases, the longer retention requirement is enacted. If special instructions exist such that client data cannot be destroyed prior to notification of the client, the container or box containing that data is marked as to who to contact for authorization prior to destroying the data. Records that must be archived longer than the normal five-year retention span are marked with an identifier that is used during archiving to segregate such records from the general population. These records are then archived with the special retention time requirement clearly labeled.

- 14.1.7 The laboratory has procedures to protect and backup records stored electronically and to prevent unauthorized access to or amendment of these records. All analytical data are maintained as hardcopy or in a secure readable electronic format. For analytical reports that are maintained as copies in PDF format, refer to Section 14.1.8 for more information.
- 14.1.8 The record keeping system allows for historical reconstruction of all laboratory activities that produced the analytical data, as well as rapid recovery of historical data. The history of the sample from when the laboratory took possession of the samples must be readily understood through the documentation. This shall include inter-laboratory transfers of samples and/or extracts.
 - The records include the identity of personnel involved in sampling, sample receipt, preparation, and testing. All analytical work contains the initials (at least) of the personnel involved. The laboratory's copy of the COC is stored in the LIMS server. During sample login, the COC is scanned and this copy is stored in the PDF/COC folder in the LIMS server. If a correction was made to a COC at any time before final report is issued, the corrected COC is scanned and is stored with the first scanned copy in the same folder location in the LIMS server. The COC would indicate the name of the sampler.
 - All information relating to the laboratory facilities equipment, analytical test methods, and related laboratory activities, such as sample receipt, sample preparation, or data verification are documented.
 - The record keeping system facilitates the retrieval of all working files and archived records for inspection and verification purposes (e.g., set format for naming electronic files, set format for what is included with a given analytical data set). PDF copies of final reports are automatically designated by the LIMS as "Final" and include the job number (e.g., "440-12345 Final Report.pdf"). The final report package would include the following information in the following order:
 - Cover page
 - Table of Contents
 - Definitions/Glossary
 - Case Narrative (with NCMs, if applicable)

Document No.: IR-QAM

Revision No.: 3 Effective Date: 06/20/2014

Page 76 of 179

- Detection Summary
- Client Sample Results
- QC Sample Results
- QC Association Summary
- Lab Chronicle
- Certification Summary
- Method Summary
- Sample Summary
- o COC
- Receipt Checklists
- o Sampling equipment field data sheets and certification, if applicable
- Subcontract report, if applicable
- o Raw data, if requested
- Instrument data are stored and identified sequentially by instrument. A
 given day's analyses are maintained in the order of the analysis. Injection
 logbooks are maintained for each instrument or method; a copy of each
 day's injection log or instrument sequence is stored with the data to aid in
 reconstructing an analytical sequence. Where an analysis is performed
 without an instrument, bound logbooks or bench sheets are used to
 record and file data. Standard and reagent information is recorded in
 logbooks and/or entered into the LIMS for each method.
- Changes to hardcopy records shall follow the procedures outlined in Sections 12 and 19. Changes to electronic records in LIMS or instrument data are recorded in audit trails.
- The reason for a signature or initials on a document is clearly indicated in the records such as "Received by," "Prepared by," "Reviewed by," "Analyzed by," or Approved by."
- All generated data, except those that are generated by automated data collection systems, are recorded directly, promptly, and legibly in permanent dark ink.
- Hardcopy data may be scanned into PDF for record storage as long as the scanning process can be verified in order to ensure that no data is lost and the data files and storage media must be tested to verify the laboratory's ability to retrieve the information prior to the destruction of the hardcopy that was scanned.
- Also refer to Section 19.14.1.
- **14.1.9** Refer to Table 14-2 for the standard retention times of different types of records.

Effective Date: 06/20/2014

Page 77 of 179

Table 14-2. **Example: Special Record Retention Requirements**

Program	¹ Retention Requirement	
Drinking Water – All States	10 years (all records)	
Drinking Water Lead and Copper Rule	12 years (all records)	
FIFRA – 40 CFR Part 160	Retain for life of research or marketing permit for pesticides regulated by EPA	
TSCA - 40 CFR Part 792	10 years after publication of final test rule or negotiated test agreement	

¹Note: Extended retention requirements must be noted with the archive documents or addressed in facility-specific records retention procedures.

14.2 TECHNICAL AND ANALYTICAL RECORDS

- 14.2.1 The laboratory retains records of original observations, derived data and sufficient information to establish an audit trail, calibration records, staff records, and a copy of each analytical report issued, for a minimum of five years unless otherwise specified by a client or regulatory requirement. The records for each analysis shall contain sufficient information to enable the analysis to be repeated under conditions as close as possible to the original. The records shall include the identity of laboratory personnel responsible for the sampling, performance of each analysis, and reviewing of results.
- 14.2.2 Observations, data, and calculations are recorded real-time and are identifiable to the specific task.
- 14.2.3 Changes to hardcopy records shall follow the procedures outlined in Section 12 and 19. Changes to electronic records in LIMS or instrument data are recorded in audit trails. The essential information to be associated with analysis, such as strip charts, tabular printouts, computer data files, analytical notebooks, and injection logs, include:
 - Laboratory sample ID code
 - Date of analysis; time of analysis is also required if the holding time is 72 hours or less, or when time critical steps are included in the analysis (e.g., drying, incubation, etc.); instrumental analyses have the date and time of analysis recorded as part of their general operations. Where a time critical step exists in an analysis, location for such a time is included as part of the documentation in a specific logbook or on a bench sheet.
 - Instrumentation identification and instrument operating conditions/parameters. Operating conditions/parameters are typically recorded in the instrument maintenance logbook.
 - Analysis type
 - All manual calculations and manual integrations
 - Analyst's or operator's initials/signature

Effective Date: 06/20/2014

Page 78 of 179

- Sample preparation including, but not limited to, cleanup, separation protocols, incubation periods or subculture, ID codes, volumes, weights, instrument printouts, meter readings, calculations, reagents
- Test results
- Standard and reagent origin, receipt, preparation, and use
- Calibration criteria, frequency, and acceptance criteria
- Data and statistical calculations, review, confirmation, interpretation, assessment, and reporting conventions
- QC protocols and assessment
- Electronic data security, software documentation and verification, software and hardware audits, backups, and records of any changes to automated data entries
- Method performance criteria including expected QC requirements. These are indicated both in the LIMS and in specific analytical report formats.
- 14.2.4 All logbooks used during receipt, preparation, storage, analysis, and reporting of samples or monitoring of support equipment shall undergo a documented supervisory or peer review on a monthly basis.

14.3 LABORATORY SUPPORT ACTIVITIES

In addition to documenting all of the above-mentioned activities, the following are retained QA records and project records (previous discussions in this section relate where and how these data are stored):

- All original raw data, whether hardcopy or electronic, for calibrations, samples, and QC measures, including analysts' worksheets and data output records (chromatograms, strip charts, and other instrument response readout records)
- A written description or reference to the specific test method used, which includes a
 description of the specific computational steps used to translate parametric
 observations into a reportable analytical value
- Copies of final reports
- Archived SOPs
- Correspondence relating to laboratory activities for a specific project
- All corrective action reports, audits, and audit responses
- PT results and raw data
- Results of data review, verification, and cross-checking procedures

14.3.1 Sample Handling Records

Records of all procedures to which a sample is subjected while in the possession of the laboratory are maintained. These include, but are not limited to, records pertaining to:

Effective Date: 06/20/2014

Page 79 of 179

 Sample preservation, including appropriateness of sample container and compliance with holding time requirement

- Sample identification, receipt, acceptance or rejection, and login
- Sample storage and tracking, including shipping receipts, sample transmittal/COC forms
- Procedures for the receipt and retention of samples, including all provisions necessary to protect the integrity of samples

14.4 ADMINISTRATIVE RECORDS

The laboratory also maintains the administrative records in either electronic or hardcopy form. Refer to Table 14-1.

14.5 RECORDS MANAGEMENT, STORAGE, AND DISPOSAL

- 14.5.1 All records (including those pertaining to test equipment), certificates, and reports are safely stored, held secure, and in confidence to the client. Certification-related records are available upon request.
- All information necessary for the historical reconstruction of data is maintained by the laboratory. Records that are stored only on electronic media must be supported by the hardware and software necessary for their retrieval.
- 14.5.3 Records that are stored or generated by computers or personal computers have hardcopy, write-protected backup copies, or an electronic audit trail controlling access.
- The laboratory has a record management system (a.k.a., document control) for control of laboratory notebooks, instrument logbooks, standards logbooks, and records for data reduction, validation, storage, and reporting. Laboratory notebooks or logbooks issued by the QA department are numbered sequentially. No more than one notebook or logbook is active at a time for a given analysis, instrument, or task, so all data are recorded sequentially within a series of sequential notebooks or logbooks. Records are considered archived when noted as such in the records management system.

14.5.5 Transfer of ownership

In the event that the laboratory transfers ownership or goes out of business, the laboratory shall ensure that the records are maintained or transferred according to client's instructions. Upon ownership transfer, record retention requirements shall be addressed in the ownership transfer agreement and the responsibility for maintaining archives is clearly established. In addition, in cases of bankruptcy, appropriate regulatory and state legal requirements concerning laboratory records must be followed. In the event of the closure of the laboratory, all records will revert to the control of the Corporate

Page 80 of 179

headquarters. Should the entire company cease to exist, as much notice as possible will be given to clients and the accrediting bodies who have worked with the laboratory during the previous 5 years of such action.

14.5.6 Records Disposal

Records are removed from the archive and destroyed after 5 years, unless otherwise specified by a client or regulatory requirement. On a project-specific or program basis, clients may need to be notified prior to record destruction. Records are destroyed in a manner that ensures their confidentiality such as shredding, mutilation, or incineration. Refer to Tables 14-1 and 14-2.

Electronic copies of records must be destroyed by erasure or physically damaging off-line storage media so no records can be read.

If a third-party records management company is hired to dispose of records, a "Certificate of Destruction" is required.

Effective Date: 06/20/2014 Page 81 of 179

SECTION 15

AUDITS

15.1 INTERNAL AUDITS

Internal audits are performed to verify that laboratory operations comply with the requirements of the laboratory's quality system and with the external quality programs under which the laboratory operates. Audits are planned and organized by the QA Manager. Personnel conducting the audits should be independent of the area being evaluated. Auditors will have sufficient authority, access to work areas, and organizational freedom necessary to observe all activities affecting quality and to report the assessments to laboratory management and, when requested, to Corporate management.

Audits are conducted and documented, as described in Corporate Quality SOP No. CW-Q-S-003. The types and frequency of routine internal audits are described in Table 15-1. Special or ad hoc assessments may be conducted, as needed, under the direction of the QA Manager.

Table 15-1. Types of Internal Audits and Frequency

Description	Performed by	Frequency
Quality Systems Audits	QA Department, QA- approved designee, or Corporate Quality	All areas of the laboratory, annually
Quality Technical Audits	Joint responsibility: a) QA Manager or designee b) Technical Manager or designee (Refer to Corporate Quality SOP CW-Q-S-003)	50% of methods annually
SOP Method Compliance	Joint responsibility: a) QA Manager or designee b) Technical Manager or designee (Refer to Corporate Quality SOP CW-Q-S-003)	Every 2 years, except for all SOPs affecting Drinking Water analyses (including QA and administrative SOPs)
Special Audits	QA Department or designee	Surveillance or spot checks performed as needed (e.g., to confirm corrective actions from other audits)

Page 82 of 179

Description	Performed by	Frequency	
PT	Analysts, with QA oversight	Two successful per year for each TNI field of testing, or as dictated by regulatory requirements	

15.1.1 Annual Quality Systems Audit

An annual quality systems audit is required to ensure compliance to analytical methods and SOPs, TestAmerica's Data Integrity and Ethics Policies, TNI quality systems, client and State requirements, and the effectiveness of the internal controls of the analytical process including, but not limited to, data review, QCs, preventive action, and corrective action. The completeness of earlier corrective actions is assessed for effectiveness and sustainability. The audit is divided into sections for each operating or support area of the laboratory, and each section is comprehensive for a given area. The area audits may be performed on a rotating schedule throughout the year to ensure adequate coverage of all areas. This schedule may change as situations in the laboratory warrant.

15.1.2 QA Technical Audits

QA technical audits are based on client projects, associated sample delivery groups, and the methods performed. Reported results are compared to raw data to verify the authenticity of results. The validity of calibrations and QC results are compared to data qualifiers, footnotes, and case narratives. Documentation is assessed by examining injection logs and records of manual integrations. Manual calculations are checked. Where possible, electronic audit miner programs (e.g., Chrom AuditMiner) are used to identify unusual manipulations of the data deserving closer scrutiny. QA technical audits will include all methods within a two-year period.

15.1.3 SOP Method Compliance

Compliance of all SOPs with the source methods and compliance of the operational groups with the SOPs will be assessed by the Technical Manager or qualified designee, at least every two years, or annually for methods, QA, and administrative SOPs related to the Drinking Water program. The work of each newly hired analyst is assessed within three months of working independently (e.g., completion of method IDOC). In addition, as analysts add methods to their capabilities, (new IDOC) reviews of the analyst work products will be performed within three months of completing the documented training.

15.1.4 Special Audits

Special audits are conducted on an as needed basis, generally as a follow-up to specific issues such as client complaints, corrective actions, PT results, data audits, system audits, validation comments, regulatory audits, or suspected ethical improprieties. Special audits are focused on a specific

Effective Date: 06/20/2014 Page 83 of 179

issue, and report format, distribution, and timeframes are designed to address the nature of the issue.

15.1.5 Performance Testing

The laboratory participates in performance audits conducted through the analysis of PT samples provided by a third party. PT samples are analyzed either annually or semi-annually based on the laboratory's accreditation requirements (e.g., NELAP/TNI and Nevada DEP require semi-annual PT samples while Arizona DHS and California ELAP require annual PT samples). The laboratory generally participates in the following types of PT studies: Drinking Water (WS), Non-potable Water (WP), Underground Storage Tank (UST), and Soil (HW).

It is TestAmerica's policy that PT samples be treated as typical samples in the production process. Furthermore, where PT samples present special or unique problems in the regular production process, they may need to be treated differently, as would any special or unique request submitted by any client. The QA Manager must be consulted and must be in agreement with any decisions made to treat a PT sample differently due to some special circumstance.

Written responses to unacceptable PT results are required. In some cases, it may be necessary for blind QC samples to be submitted to the laboratory to show a return to control.

15.2 EXTERNAL AUDITS

External audits are performed when certifying agencies or clients conduct on-site inspections or submit performance testing samples for analysis. It is TestAmerica's policy to cooperate fully with regulatory authorities and clients. The laboratory makes every effort to provide the auditors with access to personnel, documentation, and assistance. Department Managers are responsible for providing corrective actions to the QA Manager who coordinates the response for any deficiencies discovered during an external audit. Audit responses are due in the time allotted by the client or agency performing the audit. When requested, a copy of the audit report and the laboratory's corrective action plan will be forwarded to Corporate Quality.

The laboratory cooperates with clients and their representatives to monitor the laboratory's performance in relation to work performed for the client. The client may only view data and systems related directly to the client's work. All efforts are made to keep other client information confidential.

15.2.1 <u>Confidential Business Information Considerations</u>

During on-site audits, on-site auditors may come into possession of information claimed as business confidential. A business confidentiality claim is defined as "a claim or allegation that business information is entitled to confidential treatment for reasons of business confidentiality or a request for

Document No.: IR-QAM Revision No.: 3 Effective Date: 06/20/2014 Page 84 of 179

a determination that such information is entitled to such treatment." When information is claimed as business confidential, the laboratory must place on (or attach to) the information at the time it is submitted to the auditor, a cover sheet, stamped or typed legend or other suitable form of notice, employing language such as "trade secret," "proprietary," or "company confidential." Confidential portions of documents otherwise non-confidential must be clearly identified. CBI may be purged of references to client identity by the responsible laboratory official at the time of removal from the laboratory. However, sample identifiers may not be obscured from the information. Additional information regarding CBI can be found in the 2009 TNI Standard.

15.3 **AUDIT FINDINGS**

Audit findings are documented using the iCAT. The laboratory's corrective action responses for both types of audits (internal or external) may include action plans that could not be completed within a pre-defined timeframe. In these instances, a completion date must be set and agreed to by Operations Management and the QA Manager.

Developing and implementing corrective actions to findings is the responsibility of the Department Manager where the finding originated. Findings that are not corrected by specified due dates are reported monthly to management in the QA monthly report. . When requested, a copy of the audit report and the laboratory's corrective action plan will be forwarded to Corporate Quality.

If any audit finding casts doubt on the effectiveness of the operations or on the correctness or validity of the laboratory's test results, the laboratory shall take timely corrective action, and shall notify clients in writing if the investigations show that the laboratory results have been affected. Once corrective action is implemented, a follow-up audit is scheduled to ensure that the problem has been corrected.

Clients must be notified promptly in writing, of any event such as the identification of defective measuring or test equipment that casts doubt on the validity of results given in any test report or amendment to a test report. The investigation must begin within 24 hours of discovery of the problem and all efforts are made to notify the client within two weeks after the completion of the investigation.

Document No.: IR-QAM

Revision No.: 3 Effective Date: 06/20/2014

Page 85 of 179

SECTION 16

MANAGEMENT REVIEWS

16.1 QUALITY ASSURANCE REPORT

A comprehensive QA report shall be prepared each month by the laboratory's QA department and forwarded to the Laboratory Director, Operations Manager, their Corporate Quality Director as well as their VP of Operations. All aspects of the QA system are reviewed to evaluate the suitability of policies and procedures. During the course of the year, the Laboratory Director, VP of Operations, or Corporate Quality may request that additional information be added to the report.

On a monthly basis, Corporate Quality compiles information from all the monthly laboratory reports. The Corporate Quality Directors prepare a report that includes a compilation of all metrics and notable information and concerns regarding the QA programs within the laboratories. The report also includes a listing of new regulations that may potentially impact the laboratories. This report is presented to the Senior Management Team and VPs of Operations.

16.2 ANNUAL MANAGEMENT SYSTEMS REVIEW

The senior laboratory management team (Laboratory Director, Operations Manager, QA Manager, and Manager of Project Management) conducts an annual review of its quality systems and the LIMS to ensure its continuing suitability and effectiveness in meeting client and regulatory requirements and to introduce any necessary changes or improvements. It will also provide a platform for defining goals, objectives, and action items that feed into the laboratory planning system. Corporate Operations and Corporate Quality may be included in this meeting at the discretion of the Laboratory Director. The LIMS review consists of examining any audits, complaints, or concerns that have been raised through the year that are related to the LIMS. The laboratory will summarize any critical findings that cannot be solved by the laboratory and report them to Corporate IT.

This management systems review (Corporate Quality SOP No. CW-Q-S-004 and Work Instruction No. CW-Q-WI-003) uses information generated during the preceding year to assess the "big picture" by ensuring that routine actions taken and reviewed on a monthly basis are not components of larger systematic concerns. The monthly review should keep the quality systems current and effective, therefore, the annual review is a formal senior management process to review specific existing documentation. Significant issues from the following documentation are compiled or summarized by the QA Manager prior to the review meeting:

- Matters arising from the previous annual review
- Prior monthly QA reports issues
- Laboratory QA metrics
- Review of report re-issue requests
- Review of client feedback and complaints

Page 86 of 179

- Issues arising from any prior management or staff meetings
- Minutes from prior senior laboratory management team meetings. Issues that may be raised from these meetings include:
 - o Adequacy of staff, equipment, and facility resources
 - Adequacy of policies and procedures
 - o Future plans for resources and testing capability and capacity
- The annual internal double blind PT program sample performance (if performed)
- Compliance to the Ethics Policy and Data Integrity Plan. Include any
 evidence/incidents of inappropriate actions or vulnerabilities related to data integrity.

A report is generated by the QA Manager and management. The report is distributed to the appropriate VP of Operations and the Corporate Quality Director. The report includes, but is not limited to:

- The date of the review and the names and titles of participants
- A reference to the existing data quality-related documents and topics that were reviewed
- Quality system or operational changes or improvements that will be made as a result
 of the review [e.g., an implementation schedule including assigned responsibilities
 for the changes (Action Table)]. Due dates for corrective actions must be set to be
 no later than six months following the date of the report.

The report will be summarized and communicated to all laboratory personnel during one of the monthly all staff meeting. Changes to the quality systems requiring update to the QAM shall be included in the next revision of the QAM.

16.3 POTENTIAL INTEGRITY-RELATED MANAGERIAL REVIEWS

Potential integrity issues (data- or business-related) must be handled and reviewed in a confidential manner until such time as a follow-up evaluation, full investigation, or other appropriate actions have been completed and issues clarified. Corporate Legal SOP No. CW-L-S-002 shall be followed. All investigations that result in finding of inappropriate activity are documented and include any disciplinary actions involved, corrective actions taken, and all appropriate notification of clients.

TestAmerica's CEO, Executive VP of Operations, VP of Client & Technical Services, VPs of Operations, and Corporate Quality Directors receive a monthly report from the Corporate Quality and EH&S Director summarizing any current data integrity or data recall investigations. The VPs of Operations are also made aware of progress on these issues for their specific laboratories.

Effective Date: 06/20/2014

Page 87 of 179

SECTION 17

PERSONNEL

17.1 OVERVIEW

The laboratory's management believes that its highly qualified and professional staff is the single most important aspect in assuring a high level of data quality and service. The staff consists of professionals and support personnel as outlined in the organization charts in Figure 4-1.

All personnel must demonstrate competence in the areas where they have responsibility. Any staff who is undergoing training shall have appropriate supervision until they have demonstrated their ability to perform their job function on their own. Staff shall be qualified for their tasks based on appropriate education, training, experience, and/or demonstrated skills, as required.

The laboratory employs sufficient personnel with the necessary education, training, technical knowledge, and experience for their assigned responsibilities.

All personnel are responsible for complying with all QA/QC requirements that pertain to the laboratory and their area of responsibility. Each staff member must have a combination of experience and education to adequately demonstrate a specific knowledge of their particular area of responsibility. Technical staff must also have a general knowledge of laboratory operations, test methods, QA/QC procedures, and records management.

Laboratory management is responsible for formulating goals for laboratory staff, with respect to education, training and skills, and ensuring that the laboratory has a policy and procedures for identifying training needs and providing training of personnel. The training shall be relevant to the present and anticipated responsibilities of the laboratory staff.

The laboratory only uses personnel that are employed by, or under contract to, the laboratory. Contracted personnel, when used, must meet competency standards of the laboratory and work in accordance to the laboratory's quality system.

17.2 EDUCATION AND EXPERIENCE REQUIREMENTS FOR TECHNICAL PERSONNEL

The laboratory makes every effort to hire analytical staff that possesses a college degree (AA, BA, and BS) in an applied science with some chemistry in the curriculum. Selection of qualified candidates for laboratory employment begins with documentation of minimum education, training, and experience prerequisites needed to perform the prescribed task. Minimum education and training requirements for TestAmerica employees are outlined in job descriptions and are generally summarized for analytical staff in the table below. Where specific education and experience requirements are dictated by regulatory programs or States, these requirements must be met.

Document No.: IR-QAM Revision No.: 3 Effective Date: 06/20/2014 Page 88 of 179

The laboratory maintains job descriptions for all personnel who manage, perform, or verify work affecting the quality of the environmental testing the laboratory performs. Job descriptions are located in the TestAmerica Intranet's Human Resources webpage. See also Section 4 for position descriptions/responsibilities.

Experience and specialized training are occasionally accepted in lieu of a college degree (basic lab skills such as using a balance, colony counting, aseptic or quantitation techniques, etc., are also considered).

As a general rule for analytical staff, see guidelines in the table below.

Table 17-1. Education and Experience Guidelines

Specialty	Education	Experience
Extractions, Digestions, some electrode methods (pH, Dissolved Oxygen, Redox, etc.), or Titrimetric and Gravimetric Analyses	H.S. Diploma	On the job training
GFAA, CVAA, FLAA, Single component or short list chromatography (e.g., Fuels, BTEX-GC, IC)	A college degree in an applied science or 2 years of college and at least 1 year of college chemistry, or	2 years prior analytical experience is required
ICP, ICPMS, Long list or complex chromatography (e.g., Pesticides, PCB, Herbicides, etc.), HPLC, GCMS	A college degree in an applied science or 2 years of college chemistry, or	5 years of prior analytical experience is required
Spectra interpretation	A college degree in an applied science or 2 years of college chemistry, and	2 years relevant experience or 5 years of prior analytical experience
Technical Managers/Department Managers	Bachelor degree in an applied science or engineering with 24 semester hours in chemistry (or 16 semester hours in general microbiology and biology for Microbiology), and	2 years experience in environmental analysis of representative analytes for which they will oversee An advanced (MS, PhD) degree may substitute for one year of experience

When an analyst does not meet these requirements, they can perform a task under the direct supervision of a qualified analyst, peer reviewer, or Department Manager, and are considered an analyst in training. The person supervising an analyst in training is accountable for the quality of the analytical data and must review and approve data and associated corrective actions.

17.3 TRAINING

Effective Date: 06/20/2014 Page 89 of 179

The laboratory is committed to furthering the professional and technical development of employees at all levels.

Orientation to the laboratory's policies and procedures, in-house method training, and employee attendance at outside training courses and conferences all contribute toward employee proficiency. Below are examples of required employee training:

Table 17-2. Required Employee Training

Required Training	Time Frame	Employee Type
EH&S	Prior to laboratory	All
	work	
Ethics – New Hires	1 week of hire	All
Ethics – Comprehensive	90 days of hire	All
Data Integrity	30 days of hire	Technical and PMs
QAM	30 days of hire	All
Ethics – Refresher	Quarterly	All
IDOC	Prior to unsupervised	Technical
	method performance	
	or analysis of client	
	samples	

The laboratory maintains records of relevant authorization/competence, education, professional qualifications, training, skills, and experience of technical personnel (including contracted personnel) as well as the date that approval/authorization was given. These records are kept on file at the laboratory. Also refer to Section 19.4.2.

The training of technical staff is kept up to date by:

- Documentation in each employee training file that they have read, understood, and agreed to follow the most recent version of the QAM and SOPs in their area of responsibility. This documentation is updated as the QAM and the SOPs are updated.
- Documentation from any training courses or workshops on specific equipment, analytical techniques, or other relevant topics that maintained in their training file.
- Documentation of proficiency (refer to Section 19).
- An Ethics Agreement signed by each staff member (renewed each year) and evidence of quarterly ethics training.
 - A Confidentiality Agreement signed by each staff member signed at the time of employment and annually.
- Documentation and attestation forms, maintained by Human Resources, on employment status and records, benefit programs, timekeeping/payroll, and employee conduct (e.g., ethics violations). This information is maintained in the employee's secured personnel file.

Evidence of successful training could include such items as:

Adequate documentation of training within operational areas, including one-on-one

Effective Date: 06/20/2014 Page 90 of 179

technical training for individual technologies, and particularly for people cross-trained.

- Analysts knowledge to refer to QAM and QA SOPs for quality issues.
- Analysts following SOPs, i.e., practice matches SOPs.
- Analysts regularly communicate to supervisors and QA if SOPs need revision, rather than waiting for auditors to find problems.

Further details regarding the laboratory's training program are described in laboratory SOP No. IR-QA-TRAIN.

17.4 DATA INTEGRITY AND ETHICS TRAINING PROGRAM

Establishing and maintaining a high ethical standard is an important element of a quality system. Ethics and data integrity training is integral to the success of TestAmerica and is provided for each employee at TestAmerica. It is a formal part of the initial employee orientation within one week of hire followed by technical data integrity training within 30 days, comprehensive training within 90 days, and quarterly refresher for all employees. The Laboratory Director or the QA Manager at each facility typically performs the ethics training for their staff.

In order to ensure that all personnel understand the importance TestAmerica places on maintaining high ethical standards at all times, TestAmerica has established an Ethics Policy (Corporate Legal Document No. CW-L-P-004) and an Ethics Statement. All initial and quarterly training is documented by signature on the signed Ethics Statement demonstrating that the employee has participated in the training and understands their obligations related to ethical behavior and data integrity.

Violations of this Ethics Policy will not be tolerated. Employees who violate this policy will be subject to disciplinary actions up to and including termination. Criminal violations may also be referred to the Government for prosecution. In addition, such actions could jeopardize TestAmerica's ability to do work on Government contracts, and for that reason, TestAmerica has a Zero Tolerance approach to such violations.

Employees are trained as to the legal and environmental repercussions that result from data misrepresentation. Key topics covered in the presentation include:

- Organizational mission and its relationship to the critical need for honesty and full disclosure in all analytical reporting
- Ethics Policy
- How and when to report ethical/data integrity issues; confidential reporting
- Record keeping
- Discussion regarding data integrity procedures
- Specific examples of breaches of ethical behavior (e.g., peak shaving, altering data or computer clocks, improper macros, accepting/offering kickbacks, illegal accounting practices, unfair competition/collusion)

Page 91 of 179

- Internal monitoring; investigations and data recalls
- Consequences for infractions including potential for immediate termination, debarment, or criminal prosecution.
- Importance of proper written narration/data qualification by the analyst and PM with respect to those cases where the data may still be usable but are in one sense or another partially deficient

Additionally, a data integrity hotline (800-736-9407) is maintained by TestAmerica and administered by the Corporate Quality department.

Effective Date: 06/20/2014

Page 92 of 179

SECTION 18

ACCOMMODATIONS AND ENVIRONMENTAL CONDITIONS

18.1 OVERVIEW

The laboratory is a 45,000 ft² secure laboratory facility with controlled access and designed to accommodate an efficient work flow and to provide a safe and comfortable work environment for employees. All visitors sign in and are escorted by laboratory personnel. Access is controlled by various measures.

The laboratory is equipped with structural safety features. Each employee is familiar with the location, use, and capabilities of general and specialized safety features associated with their work place. The laboratory provides and requires the use of protective equipment including safety glasses, protective clothing, gloves, etc. The OSHA and other regulatory agency guidelines regarding required amounts of bench and fume hood space, lighting, ventilation (temperature and humidity controlled), access, and safety equipment are met or exceeded.

Traffic flow through sample preparation and analysis areas is minimized to reduce the likelihood of contamination. Adequate floor space and bench top area is provided to allow unencumbered sample preparation and analysis space. Sufficient space is also provided for storage of reagents and media, glassware, and portable equipment. Ample space is also provided for refrigerated sample storage before analysis and archival storage of samples after analysis. Laboratory HVAC and deionized water systems are designed to minimize potential trace contaminants.

The laboratory is separated into specific areas for sample receiving, sample preparation, volatile organic sample analysis, non-volatile organic sample analysis, inorganic sample analysis, microbiological sample analysis, and administrative functions.

18.2 **ENVIRONMENT**

Laboratory accommodation, test areas, energy sources, and lighting are adequate to facilitate proper performance of tests. The facility is equipped with HVAC systems appropriate to the needs of environmental testing performed at this laboratory.

The environment in which these activities are undertaken does not invalidate the results or adversely affect the required accuracy of any measurements.

The laboratory provides for the effective monitoring, control, and recording of environmental conditions that may affect the results of environmental tests, as required by the relevant specifications, methods, and procedures. Such environmental conditions include humidity, voltage, pressure, temperature, and vibration levels in the laboratory.

When any of the method- or regulatory-required environmental conditions change to a point where they may adversely affect test results, analytical testing will be discontinued until the environmental conditions are returned to the required levels.

Effective Date: 06/20/2014

Page 93 of 179

Environmental conditions of the facility housing the computer network and the LIMS are regulated to protect against raw data loss.

18.3 WORK AREAS

There is effective separation between neighboring areas when the activities therein are incompatible with each other. Examples include:

- Microbiological culture handling and sample incubation areas
- Volatile organic chemical handling areas (e.g., sample preparation and waste disposal) and volatile organic chemical analysis areas

Access to and use of all areas affecting the quality of analytical testing is defined and controlled by secure access to the laboratory building, as described below in the Building Security section.

Adequate measures are taken to ensure good housekeeping in the laboratory and to ensure that any contamination does not adversely affect data quality. These measures include regular cleaning to control dirt and dust within the laboratory.

Work areas are available to ensure an unencumbered work environment. Work areas include:

- Access and entry ways to the laboratory
- Sample receipt
- Sample storage
- Chemical and waste storage
- Data handling and storage
- Sample processing
- Sample analysis

Refer to the following documents and procedures for specific requirements for microbiological laboratory facility:

- Standard Methods, 20th Ed., 9020B, Section 2
- TNI V1M5, 1.7.3.7.a

18.4 FLOOR PLAN

A floor plan can be found in Appendix 1.

18.5 BUILDING SECURITY

Building keys and alarm codes are distributed to employees, as necessary.

Visitors to the laboratory sign in and out in a visitor's logbook. A visitor is defined as any person who visits the laboratory who is not an employee of that laboratory. In addition to

Effective Date: 06/20/2014

Page 94 of 179

signing into the laboratory, the EH&S Manual (Corporate EH&S Document No. CW-E-M-001) contains requirements for visitors and vendors. There are specific safety forms that must be reviewed and signed.

Visitors (with the exception of company employees) are escorted by laboratory personnel at all times, or the location of the visitor is noted in the visitor's logbook. Signs are posted in the laboratory designating employee-only areas: "Authorized employees beyond this point."

Effective Date: 06/20/2014

Page 95 of 179

SECTION 19

TEST METHODS AND METHOD VALIDATION

19.1 OVERVIEW

The laboratory uses methods that are appropriate to meet our clients' requirements and that are within the scope of the laboratory's capabilities. These include sample handling and transport, sample storage and preparation, and, where appropriate, an estimation of the measurement of uncertainty as well as statistical techniques for analysis of environmental data.

Instructions are available in the laboratory for the operation of equipment as well as for the handling and preparation of samples. All instructions, SOPs, reference methods, and manuals relevant to the work of the laboratory are readily available to all staff. Deviations from published methods are documented (with justification) in the laboratory's approved SOPs. SOPs are submitted to clients for review at their request. Significant deviations from published methods require client approval and regulatory approval, where applicable.

19.2 STANDARD OPERATING PROCEDURES

The laboratory maintains SOPs that accurately reflect all phases of the laboratory such as assessing data integrity, corrective actions, handling customer complaints, as well as all analytical methods and sampling procedures. The laboratory SOPs are derived from the most recently promulgated/approved published methods and are specifically adapted to the laboratory facility. Modifications or clarifications to published methods are clearly noted in the SOPs. All SOPs are controlled in the laboratory:

- All SOPs contain a revision number, effective date, and appropriate approval signatures. Controlled copies are available to all staff.
- Procedures for writing an SOP are incorporated by reference to Corporate Quality Document No. CW-Q-S-002.
- SOPs are reviewed at a minimum of every 2 years (annually for Drinking Water projects), and where necessary, revised to ensure continuing suitability and compliance with applicable requirements.

19.3 LABORATORY METHODS MANUAL

For each test method, the laboratory shall have available the published referenced method as well as the laboratory developed SOP.

Note: If more stringent standards or requirements are included in a mandated test method or regulation than those specified in this manual, the laboratory shall demonstrate that such requirements are met. If it is not clear which requirements are more stringent, the standard from the method or regulation is to be followed. Any exceptions or deviations from the referenced methods or regulations are noted in the specific laboratory SOP.

Page 96 of 179

The laboratory maintains an SOP Index for both technical and non-technical SOPs. Technical SOPs are maintained to describe a specific test method. Non-technical SOPs are maintained to describe functions and processes not related to a specific test method. The QA Department maintains a list of all laboratory SOPs.

19.4 SELECTION OF METHODS

Since numerous methods and analytical techniques are available, continued communication between the client and the laboratory is imperative to assure the correct methods are utilized. Once client methodology requirements are established, this and other pertinent information is summarized by the PM. These mechanisms ensure that the proper analytical methods are applied when the samples arrive for login. For nonroutine analytical services (e.g., special matrices, non-routine compound lists, etc.), the method of choice is selected based on client needs and available technology. The methods selected should be capable of measuring the specific parameter of interest, in the concentration range of interest, and with the required precision and accuracy.

19.4.1 Sources of Methods

Routine analytical services are performed using standard EPA-approved methodology. In some cases, modification of standard approved methods may be necessary to provide accurate analyses of particularly complex matrices. When the use of specific methods for sample analysis is mandated through project or regulatory requirements, only those methods shall be used.

When clients do not specify the method to be used or when methods are not required, the methods used will be clearly validated and documented in an SOP and available to clients and/or the end user of the data.

The analytical methods used by the laboratory are those currently accepted and approved by the EPA and the state or territory from which the samples were collected. Reference methods include:

- Guidelines Establishing Test Procedures for the Analysis of Pollutants Under the Clean Water Act, and Appendix A-C; 40 CFR Part 136, USEPA Office of Water. Revised as of July 1, 1995, Appendix A to Part 136 Methods for Organic Chemical Analysis of Municipal and Industrial Wastewater (EPA 600 Series)
- Methods for Chemical Analysis of Water and Wastes, EPA 600 (4-79-020), 1983.
- <u>Methods for the Determination of Inorganic Substances in Environmental Samples</u>, EPA-600/R-93/100, August 1993.
- Methods for the Determination of Metals in Environmental Samples, EPA/600/4-91/010, June 1991. Supplement I: EPA-600/R-94/111, May 1994.
- Methods for the Determination of Organic Compounds in Drinking Water, EPA-600/4-88-039, December 1988, Revised, July 1991, Supplement I, EPA-600-4-90-020, July 1990, Supplement II, EPA-600/R-92-129, August 1992. Supplement III EPA/600/R-95/131 August 1995 (EPA 500 Series) (EPA 500 Series methods)
- Technical Notes on Drinking Water Methods, EPA-600/R94-173, October 1994

Document No.: IR-QAM Revision No.: 3 Effective Date: 06/20/2014 Page 97 of 179

- <u>Standard Methods for the Examination of Water and Wastewater</u>, 20th and online editions; Eaton, A.D. Clesceri, L.S. Greenberg, A.E. Eds; American Water Works Association, Water Pollution Control Federation, American Public Health Association: Washington, D.C.
- <u>Test Methods for Evaluating Solid Waste Physical/Chemical Methods (SW846)</u>, Third Edition, September 1986, Final Update I, July 1992, Final Update IIA, August 1993, Final Update II, September 1994; Final Update IIB, January 1995; Final Update III, December 1996; Final Update IV, January 2008.
- <u>Annual Book of ASTM Standards</u>, American Society for Testing & Materials (ASTM), Philadelphia, PA.
- Manual for the Certification of Laboratories Analyzing Drinking Water (EPA 815-R-05-004, January 2005)
- Code of Federal Regulations (CFR) 40, Parts 136, 141, 172, 173, 178, 179 and 261

The laboratory reviews updated versions to all the aforementioned references for adaptation based upon capabilities, instrumentation, etc., and implements them as appropriate. As such, the laboratory strives to perform only the latest versions of each approved method as regulations allow or require.

Other reference procedures for non-routine analyses may include methods established by specific states (e.g., Underground Storage Tank methods), ASTM, or equipment manufacturers. Sample type, source, and the governing regulatory agency requiring the analysis will determine the method utilized.

The laboratory shall inform the client when a method proposed by the client may be inappropriate or out-of-date. After the client has been informed, and they wish to proceed contrary to the laboratory's recommendation, it will be documented.

19.4.2 <u>Demonstration of Capability</u>

Before the laboratory may institute a new method and begin reporting results, the laboratory shall confirm that it can properly operate the method. In general, this demonstration does not test the performance of the method in real world samples, but in an applicable and available clean matrix sample. If the method is for the testing of analytes that are not conducive to spiking, DOC may be performed on QC samples.

A DOC is performed whenever there is a change in instrument type (e.g., new instrumentation), matrix, method, or personnel (e.g., analyst has not performed the method within the last 12 months).

The laboratory shall have a DOC for all analytes included in the methods that the laboratory performs, and proficiency DOCs for each analyst shall include all analytes that the laboratory routinely performs. Addition of non-routine analytes does not require new DOCs for all analysts if those analysts are

Page 98 of 179

already qualified for routine analytes tested using identical chemistry and instrument conditions.

An IDOC for an analyst must include all analytes that the laboratory performs. The IDOC must be thoroughly documented and approved by the QA Manager prior to independently analyzing client samples or reviewing data (first- or second-level review). All associated documentation must be retained in accordance with the laboratory's archiving procedures.

Ongoing DOCs for analysts may include all analytes that the laboratory performs or only those analytes that are routinely analyzed as long as all analytes that the laboratory performs are included in at least one analyst's DOC (initial or ongoing) every two years. Ongoing DOCs are approved by the QA Manager annually or a new IDOC is performed, in order to continue or resume analyzing client samples or reviewing data (first- or second-level reviews). All associated documentation must be retained in accordance with the laboratory's archiving procedures.

The laboratory must have an approved SOP, demonstrate satisfactory performance, and conduct an MDL study. There may be other requirements, as stated within the published method or regulations (e.g., RT window study).

Note: In some instances, a situation may arise where a client requests that an unusual analyte be reported using a method where this analyte is not normally reported. If the analyte is being reported for regulatory purposes, the method must meet all procedures outlined within this QAM (SOP, MDL, and DOC). If the client states that the information is not for regulatory purposes, the result may be reported as long as the following criteria are met:

- The instrument is calibrated for the analyte to be reported using the criteria for the method and ICV/CCV criteria are met (unless an ICV/CCV is not required by the method or criteria are per project DQOs).
- The laboratory's nominal or default RL is equal to the QL, must be at or above the lowest non-zero standard in the calibration curve, and must be reliably determined. Project RLs are client-specified reporting levels, which may be higher than the QL. Results reported below the QL must be qualified as estimated values. Also see Section 19.6.1.3.
- The client request is documented and the laboratory informs the client of its procedure for working with unusual compounds. The final report must be footnoted or qualified, as applicable:

 Reporting Limit based on the low standard of the calibration curve.

19.4.3 <u>IDOC and Ongoing DOC Procedures</u>

19.4.3.1 The spiking standard used must be prepared independently from those used in instrument calibration.

Page 99 of 179

- 19.4.3.2 The analyte(s) shall be diluted in a volume of clean matrix sufficient to prepare four aliquots at one to four times the RL (for IDOCs) or at the concentration specified by a method or the laboratory SOP (for Ongoing DOCs).
- 19.4.3.3 Four aliquots shall be prepared and analyzed according to the test method. The four aliquots shall be analyzed consecutively on the same day or consecutively over a period of consecutive days, meaning one replicate per day for four days or two consecutive aliquots per day for two days, or three consecutive aliquots in one day and one replicate the next day, however preferred, as long as the aliquots are analyzed in consecutive order in consecutive days.
- **19.4.3.4** Using all of the results, calculate the mean recovery in the appropriate reporting units and the standard deviations for each parameter of interest.
- 19.4.3.5 When it is not possible to determine the mean and standard deviations, such as for presence, absence, and logarithmic values, the laboratory will assess performance against criteria described in the laboratory SOP.
- 19.4.3.6 Compare the information obtained above to the corresponding acceptance criteria for precision and accuracy in the test method (if applicable) or to the laboratory-generated acceptance criteria (or interim criteria) for the LCS, if there is no mandatory criteria established. If any one of the parameters do not meet the acceptance criteria, the performance is unacceptable for that parameter.
- **19.4.3.7** When one or more of the tested parameters fail at least one of the acceptance criteria, the analyst must proceed according to either option listed below:
 - Locate and correct the source of the problem and repeat the test for all parameters of interest beginning with Section 19.4.3.3 above.
 - Beginning with Section 19.4.3.3 above, repeat the test for all parameters that failed to meet criteria. Repeated failure, however, will confirm a general problem with the measurement system. If this occurs, locate and correct the source of the problem and repeat the test for all compounds of interest beginning with Section 19.4.3.1 above.

Note: All analytes that the laboratory can possibly report (i.e., those analytes with approved ICAL and MDL studies) must be included in the analyst IDOC. Routine LCS or LCSD analytes may be used for

Effective Date: 06/20/2014

Page 100 of 179

ongoing DOCs.

A certification statement (see Figure 19-1) shall be used to document the completion of each IDOC for an analyst. A similar form may be used to document an ongoing DOC. A copy of the certification is archived in the QA files. Approved DOCs for all analysts are summarized in the QA files.

19.5 LABORATORY-DEVELOPED METHODS AND NON-STANDARD METHODS

Any new method developed by the laboratory must be fully defined in an SOP and validated by qualified personnel with adequate resources to perform the method. Method specifications and the relation to client requirements must be clearly conveyed to the client if the method is a non-standard method (not a published or routinely accepted method). The client must also be in agreement to the use of the non-standard method.

19.6 VALIDATION OF METHODS

Validation is the confirmation by examination and the provision of objective evidence that the particular requirements for a specific intended use are fulfilled.

All non-standard methods, laboratory-designed/developed methods, standard methods used outside of their scope, and major modifications to published methods must be validated to confirm they are fit for their intended use. The validation will be as extensive as necessary to meet the needs of the given application. The results are documented with the validation procedure used and contain a statement as to the fitness for use.

19.6.1 Method Validation and Verification Activities for All New Methods

While method validation can take various courses, the following activities can be required as part of method validation. Method validation records are designated QC records and are archived accordingly.

19.6.1.1 <u>Determination of Method Selectivity</u>

Method selectivity is the demonstrated ability to discriminate the analyte(s) of interest from other compounds in the specific matrix or matrices from other analytes or interference. In some cases, to achieve the required selectivity for an analyte, a confirmation analysis is required as part of the method.

19.6.1.2 <u>Determination of Method Sensitivity</u>

Sensitivity can be both estimated and demonstrated. Whether a study is required to estimate sensitivity depends on the level of method development required when applying a particular measurement system to a specific set of samples. Where estimations and/or demonstrations of sensitivity are required by regulation or client agreement, such as the procedure in 40 CFR

Effective Date: 06/20/2014

Page 101 of 179

Part 136 Appendix B, under the Clean Water Act, these shall be followed.

19.6.1.3 Relationship of Limit of Detection to the Quantitation Limit

An important characteristic of expression of sensitivity is the difference in the LOD and the QL. The LOD is the minimum level at which the presence of an analyte can be reliably concluded. The QL is the minimum concentration of analyte that can be quantitatively determined with acceptable precision and bias. For most instrumental measurement systems, there is a region where semi-quantitative data is generated around the LOD (both above and below the estimated MDL or LOD) and below the QL. In this region, detection of an analyte may be confirmed but quantification of the analyte is unreliable within the accuracy and precision guidelines of the measurement system. When an analyte is detected below the QL, and the presence of the analyte is confirmed by meeting the qualitative identification criteria for the analyte, the analyte can be reliably reported, but the amount of the analyte can only be estimated. If data is to be reported in this region, it must be done so with a qualification that denotes the semi-quantitative nature of the result.

The LOD (MDL) of the analyte shall be multiplied by a correction factor, when applicable, based on actual divided by expected sample weights. The adjusted LOD (MDL) shall not be reported if the adjustment lowers the LOD (MDL) by more than 50%.

The QL (RL) of the analyte shall be multiplied by a correction factor, when applicable, based on actual divided by expected sample weights. The adjusted QL (RL) cannot be lower than the lowest non-zero calibration level.

19.6.1.4 <u>Determination of Interferences</u>

A determination that the method is free from interferences in a blank matrix is performed.

19.6.1.5 Determination of Range

Where appropriate to the method, the quantitation range is determined by comparison of the response of an analyte in a curve to established or targeted criteria. Generally, the upper QL is defined by the highest acceptable calibration concentration. The lower QL cannot be lower than the lowest non-zero calibration level, and can be constrained by required levels of bias and precision.

19.6.1.6 Determination of Accuracy and Precision

Effective Date: 06/20/2014

Page 102 of 179

Accuracy and precision studies are generally performed using replicate analyses, with a resulting percent recovery and measure of reproducibility (standard deviation, relative standard deviation) calculated and measured against a set of target criteria.

19.6.1.7 Documentation of Method

The method is formally documented in an SOP. If the method is a minor modification of a standard laboratory method that is already documented in an SOP, an SOP Attachment describing the specific differences in the new method is acceptable in place of a separate SOP.

19.6.1.8 Continued Demonstration of Method Performance

Continued demonstration of method performance is addressed in the SOP. Continued demonstration of method performance is generally accomplished by batch-specific QC samples such as LCS, method blank, or PT samples.

19.7 METHOD DETECTION LIMITS / LIMITS OF DETECTION

MDLs are initially determined in accordance with 40 CFR Part 136, Appendix B or, alternatively, by other technically acceptable practices that have been accepted by regulators. MDL is also sometimes referred to as LOD. The MDL theoretically represents the concentration level for each analyte within a method at which the analyst is 99% confident that the true value is not zero. The MDL is determined for each analyte initially during the method validation process and updated as required in the analytical methods, whenever there is a significant change in the procedure or equipment, or based on project-specific requirements. Generally, the analyst prepares at least 7 replicates of standard spiked at one to five times the estimated MDL (most often at the lowest standard in the calibration curve) into the applicable matrix with all the analytes of interest. Each of these aliquots is analyzed in the same manner as the samples. Where possible, the 7 replicates should be analyzed over two to four days to provide a more realistic MDL.

Refer to Corporate Quality SOP No. CA-Q-S-006 or laboratory SOP No. IR-QA-MDL for details on the MDL study process.

19.8 INSTRUMENT DETECTION LIMITS

- 19.8.1 The IDL is sometimes used to assess the reasonableness of the MDLs or, in some cases, required by the analytical method or program requirements. IDLs are mostly used in metals analyses but may be useful in demonstration of instrument performance in other areas.
- 19.8.2 IDLs are calculated to determine an instrument's sensitivity independent of any preparation method. IDLs are calculated either using 7 replicate spike

Effective Date: 06/20/2014

Page 103 of 179

analyses, like MDL but without sample preparation, or by the analysis of 10 instrument blanks and calculating three times the absolute value of the standard deviation.

19.8.3 If IDL is greater than the MDL, it may be used as the reported MDL.

19.9 VERIFICATION OF DETECTION AND REPORTING LIMITS

- Once the MDL is determined, it must be verified on each instrument used for the given method, by analyzing a QC sample (prepared in the same manner as client samples) at no more than three times the calculated MDL for single analyte analyses (e.g., most Wet Chemistry methods, Atomic Absorption, etc.) or no more than four times the calculated MDL for multiple analyte analyses (e.g., GC, GC/MS, ICP methods, etc.). MDLV standards, like MDL standards, are analyzed through the entire analytical process under acceptable calibration and batch QC. The analytes must be qualitatively identified. This verification does not apply to methods that are not readily spiked (e.g., pH, Turbidity, etc.) or where the laboratory does not report to the MDL. If the MDL cannot be successfully verified, then the laboratory will not report to the MDL, or redevelop their MDL, or perform and pass two consecutive MDLVs at a higher concentration and set the MDL (or LOD) at the higher concentration.
- 19.9.2 When the laboratory establishes a QL, it must be initially verified by the analysis of a low-level standard or QC sample at one to two times the RL and annually, thereafter. The annual requirement is waived for methods that have an annually verified MDL. The laboratory will comply with any regulatory requirement.

19.10 RETENTION TIME WINDOWS

Most organic analyses and some inorganic analyses use chromatography techniques for qualitative and quantitative determinations. For every chromatography analysis, or as specified in the reference method, each analyte will have a specific time of elution from the column to the detector. This is known as the analyte's RT. The variance in the expected time of elution is defined as the RT window. As the key to analyte identification in chromatography, RT windows must be established on every column for every analyte used for that method. These records are kept with the files associated with an instrument for later quantitation of the analytes. Procedures to be followed are defined in the laboratory SOPs.

19.11 EVALUATION OF SELECTIVITY

The laboratory evaluates selectivity by following the checks within the applicable analytical methods, which include mass spectral tuning, second column confirmation, ICP interelement interference checks, chromatography RT windows, sample blanks, spectrochemical, atomic absorption, or fluorescence profiles, co-precipitation evaluations, and specific electrode response factors.

Effective Date: 06/20/2014 Page 104 of 179

19.12 ESTIMATION OF UNCERTAINTY OF MEASUREMENT

Uncertainty is "a parameter associated with the result of a measurement, that characterizes the dispersion of the values that could reasonably be attributed to the measurand" (as defined by the International Vocabulary of Basic and General Terms in Metrology, ISO Geneva, 1993, ISBN 9610171). Knowledge of the uncertainty of a measurement provides additional confidence in a result's validity. Its value accounts for all the factors which could possibly affect the result, such as adequacy of analyte definition, sampling, matrix effects and interferences, climatic conditions, variances in weights, volumes, standards, analytical procedure, and random variation. Some national accreditation organizations require the use of an "expanded uncertainty": the range within which the value of the measurand is believed to lie within at least a 95% confidence level with the coverage factor k=2.

- 19.12.2 Uncertainty is not error. Error is a single value, the difference between the true result and the measured result. In environmental samples, the true result is never known. The measurement is the sum of the unknown true value and the unknown error. Unknown error is a combination of systematic error, or bias, and random error. Bias varies predictably, constantly, and independently from the number of measurements. Random error is unpredictable, assumed to be Gaussian in distribution, and reducible by increasing the number of measurements.
- 19.12.3 The minimum uncertainty associated with results generated by the laboratory can be determined by using the LCS accuracy range for a given analyte. The LCS limits are used to assess the performance of the measurement system since they take into consideration all of the laboratory variables associated with a given test over time (except for variability associated with the sampling and the variability due to matrix effects). The percent recovery of the LCS is compared either to the method-required LCS accuracy limits or to the statistical, historical, in-house LCS accuracy limits.
- 19.12.4 To calculate the uncertainty for the specific result reported, multiply the result by the decimal of the lower end of the LCS range percent value for the lower end of the uncertainty range, and multiply the result by the decimal of the upper end of the LCS range percent value for the upper end of the uncertainty range. These calculated values represent uncertainties at approximately the 99% confidence level with a coverage factor of k = 3. As an example, for a reported result of 1.0 mg/L with an LCS recovery range of 50 to 150%, the estimated uncertainty in the result would be 1.0 ± 0.5 mg/L.
- 19.12.5 In the case where a well-recognized test method specifies limits to the values of major sources of uncertainty of measurement (e.g., EPA 524.2, EPA 525, etc.) and specifies the form of presentation of calculated results, no further discussion of uncertainty is required.

19.13 SAMPLE RE-ANALYSIS GUIDELINES

Document No.: IR-QAM

Revision No.: 3 Effective Date: 06/20/2014

Page 105 of 179

Because there is a certain level of uncertainty with any analytical measurement, a sample re-preparation (where appropriate) and subsequent analysis (hereafter referred to as 're-analysis") may result in either a higher or lower value from an initial sample analysis. There are also variables that may be present that may affect the results of a re-analysis. Based on the above comments, the laboratory will re-analyze samples at a client's request with the following caveats. Client-specific Contractual Terms & Conditions for re-analysis protocols may supersede the following items:

- Homogenous samples: If a re-analysis agrees with the original result to within the RPD limits for MS/MSD or duplicate sample analyses, or within ± 1 RL for samples ≤ 5x the RL, the original analysis will be reported. At the client's request, both results may be reported on the same report, but not on two separate reports.
- If the re-analysis does not agree (as defined above) with the original result, then the laboratory will investigate the discrepancy and re-analyze the sample a third time for confirmation, if sufficient sample is available.
- Any potential charges related to re-analysis are discussed in the contract terms and conditions or discussed at the time of the request. The client will typically be charged for re-analysis unless it is determined that the laboratory was in error.
 - Due to the potential for increased variability, reanalysis may not be applicable to Non-homogenous, Encore, and Sodium Bisulfate preserved samples. See the Department Manager if unsure.

19.14 CONTROL OF DATA

The laboratory has policies and procedures in place to ensure the authenticity, integrity, and accuracy of the analytical data generated by the laboratory.

19.14.1 Computer- and Electronic Data-Related Requirements

The three basic objectives of our computer security procedures and policies are shown below. Details are outlined in laboratory SOP No. IR-IT-COMPSEC. The laboratory is currently using TALS, which is a proprietary LIMS that has been designed to meet the needs of the laboratory. It is referred to as LIMS for the remainder of this section. The LIMS utilizes Microsoft SQL Server, which is an industry standard relational database platform. It is referred to as Database for the remainder of this section.

- **Maintain the Database Integrity:** Assurance that data is reliable and accurate through data verification (review) procedures, password-protecting access, anti-virus protection, data change requirements, as well as an internal LIMS permissions procedure.
 - LIMS Database Integrity is achieved through data input validation, internal user controls, and data change requirements.
 - Spreadsheets and other software developed in-house must be verified with documentation through hand calculations prior to use. QA approval must be received prior to use. Cells

Effective Date: 06/20/2014

Page 106 of 179

containing calculations must be lock-protected and controlled.

- Instrument hardware and software adjustments are safeguarded through maintenance logs, audit trails, and controlled access.
- 19.14.1.2 Ensure Information Availability: Protection against loss of information or service is ensured through scheduled backups, stable file server network architecture, secure storage of media, line filter, Uninterruptible Power Supply, and maintaining older versions of software as revisions are implemented.
- **19.14.1.3** <u>Maintain Confidentiality:</u> Ensure data confidentiality through physical access controls, such as password protection or website access approval, when electronically transmitting data.

19.14.2 Data Reduction

The complexity of the data reduction depends on the analytical method and the number of discrete operations involved (e.g., extractions, dilutions, instrument readings, and concentrations). The analyst calculates the final results from the raw data or uses appropriate computer programs to assist in the calculation of final reportable values.

For manual data entry, the data is reduced by the analyst and then verified by the Department Manager, or alternate analyst, prior to updating the data into LIMS. The spreadsheets, or any other type of applicable documents, are signed by both the analyst and the Department Manager (or alternate analyst) to confirm the accuracy of the manual entry.

Manual integration of peaks will be documented and reviewed and the raw data will be flagged in accordance with Corporate Quality Document No. CA-Q-S-002.

Analytical results are reduced to appropriate concentration units specified by the analytical method, taking into account factors such as dilution, sample weight or volume, etc. Blank correction will be applied only when required by the method or per client instructions; otherwise, it should not be performed. Calculations are independently verified by appropriate laboratory staff. Calculations and data reduction steps for various methods are summarized in the respective laboratory SOPs or program requirements.

19.14.2.1 All raw data must be retained in the work list or project folder, computer file (if appropriate), and/or injection/run log. All criteria pertinent to the method must be recorded. The documentation is recorded at the time observations or calculations are made and must be signed or initialed/dated (month/day/year). It must be easily identifiable who performed which tasks, if multiple employees were involved.

Effective Date: 06/20/2014

Page 107 of 179

- **19.14.2.2** Reporting units are defined in the laboratory SOPs.
- 19.14.2.3 In reporting, the analyst or the instrument output records the raw data result using values of known certainty plus one uncertain digit. If final calculations are performed external to LIMS, the results should be entered into LIMS with at least three significant figures. In general, results are reported to two significant figures in the final report.
- 19.14.2.4 For those methods that do not have an instrument printout or an instrumental output compatible with the LIMS, the raw results and dilution factors are entered directly into LIMS by the analyst, and the software calculates the final result for the analytical report. LIMS has a defined significant figure criterion for each analyte.
- 19.14.2.5 The laboratory strives to import data directly from instruments or calculation spreadsheets to ensure that the reported data are free from transcription and calculation errors. For those analyses with an instrument output compatible with the LIMS, the raw results and dilution factors are transferred into LIMS electronically after reviewing the quantitation report, and removing not needed/not requested or poor spectrally-matched compounds. The analyst prints a copy, if applicable, of what has been entered to check for errors. Otherwise, the instrument's record of calibrations, concentrations, RTs, chromatograms, and mass spectra, if applicable, are retained with the data file. The data file is stored in a folder in the instrument computer. Periodically, this file is transferred to the server and, eventually, to a tape file.

19.14.3 Logbook Use Guidelines

Logbooks are filled out 'real time' and have enough information on them to trace the events of the applicable analysis/task (e.g., calibrations, standards, analyst, sample ID, date, time on short holding time tests, temperature when applicable, calculations being traceable, etc.).

- Corrections are made following the procedures outlined in Section 12.
- Logbooks are controlled by the QA department. A record is maintained of all logbooks in the laboratory.
- Unused portions of pages must be Z'd out, initialed/signed, and dated.
- Logbooks are created with the approval of the QA Manager at the facility.
 The QA Department controls all logbooks following the procedures in Section 6.
- Logbooks are reviewed monthly by the Department Manager of the department where the logbook resides. The name of the reviewer and date of review is documented on each page of the logbook. Once reviewed, the Department Manager updates the laboratory's Logbook Tracking Database to mark the latest review performed on a particular

Effective Date: 06/20/2014

Page 108 of 179

logbook. QA uses the same database to track missing or overdue logbook reviews.

19.14.4 Review / Verification Procedures

Review procedures are outlined in the laboratory SOPs to ensure that reported data are free from calculation and transcription errors and that QC parameters have been reviewed and evaluated before data are reported. The laboratory follows Corporate Quality Document No. CA-Q-S-002 regarding manual integrations to ensure the authenticity of the data. The general review concepts are discussed below; more specific information can be found in the laboratory SOPs.

All data, regardless of regulatory program or level of reporting, are subject to a thorough review process. All levels of the review are documented.

- 19.14.4.1 The data review process at the laboratory starts at the Sample Control level. Sample Control personnel review COC forms and input the sample information and required analyses into the LIMS. The PMAs review the transaction of the COC forms and the information entered into the LIMS. The PMs perform final review of the same.
- 19.14.4.2 The next level of data review occurs with the analysts. As results are generated, analysts review their work to ensure that the results generated meet QC requirements and relevant EPA methodologies. The analysts transfer the data into the LIMS and add data qualifiers, if applicable. To ensure data compliance, the Department Manager or a different analyst performs a second level of review.

Primary Technical Review

The primary technical review of analytical data is often referred to as a "bench-level" review. In most cases, the analyst who generates the data (prepares and/or analyzes the sample/reduces the data) is the primary technical reviewer. In some cases, an analyst may be reducing data for samples ran by an autosampler that was set up by a different analyst. In this case, the identities of both analysts must be identified in the raw data. At a minimum, this information must be identified in the injection or run log.

One of the most important aspects of primary technical review is to make sure that the test instructions are clear, and that all project-specific requirements have been understood and followed. If directions to the analyst are unclear, the analyst must go to the Department Manager or to the PM, who must clarify the instructions.

Effective Date: 06/20/2014

Page 109 of 179

Once an analysis is complete, the primary technical reviewer ensures the following requirements are met:

- Sample preparation information is complete, accurate, and documented
- Initial and/or continuing calibrations are valid
- Calculations have been performed correctly
- Quantitation has been performed accurately
- Qualitative identifications are accurate
- Manual integrations are appropriate and the reason for performing them is documented with dated initials or signature
- Data flags to indicate manual integrations are recorded
- Manual integrations are authorized by a date and signature or initials of primary analyst
- · Client-specific requirements have been followed
- Method and process SOPs have been followed
- Method QC criteria have been met
- QC samples are within established limits
- QC data are properly linked to the client samples
- Dilution factors are correctly recorded and applied
- Deficiencies and/or anomalies have been properly documented and communicated into the NCM program in the LIMS
- COC instructions have been followed
- All components of a full raw data package, if applicable, have been submitted

Anomalous results and/or nonconformances noted during the primary technical review are communicated to the Department Manager and to the PM, for immediate resolution. Unacceptable analytical results may require re-analysis of the samples. Any problems that cannot be immediately resolved are brought to the attention of the Technical Manager and the QA Manager for further investigation and corrective action. As stated above, anomalies, nonconformances, and/or deficiencies are documented using the NCM program in the LIMS or in iCAT, as appropriate.

Revisions are never erased, deleted, or overwritten. They are corrected by the person who edited the data by drawing a single line through the error, documenting the correction, and adding their dated initials or signature. See Section 12.5.

Effective Date: 06/20/2014 Page 110 of 179

Primary technical review is documented by the dated initials or signature of the primary technical reviewer, on pre-printed checklists (or electronic checklists, where applicable).

Secondary Technical Review

The secondary technical review is a complete technical review of a data set. The following items are reviewed:

- Qualitative Identification
- Quantitative Accuracy
- Calibration (initial and continuing)
- QC Samples
- Method QC Criteria
- Adherence to method and process SOPs.
- Manual integrations, with dated initials or signature of the primary reviewer
- Special Requirements/Instructions
- Completed full raw data package, if applicable

Secondary technical review is documented by the dated initials or signature of the secondary technical reviewer, on the same preprinted checklist (or electronic checklist, where applicable) used during the primary technical review.

If problems are found during the secondary technical review, the reviewer must work with the appropriate personnel to resolve them. If changes are made to the data, such as alternate qualitative identification, identification of additional target analytes, re-quantitation, or re-integration, the reviewer must contact the laboratory analyst and/or primary technical reviewer of the data so that they are aware of the changes made.

19.14.4.3 As a final review prior to the release of the report, the PM reviews the results for appropriateness and completeness. This review and approval ensures that client requirements have been met and that the final report has been properly completed.

The appropriateness and completeness review includes the generation of a case narrative and/or cover letter with the final report to the client, which outlines anomalous data and nonconformances, using project notes and NCMs generated during the primary and secondary technical reviews. This review also focuses on the accuracy of final client reporting forms, the

Effective Date: 06/20/2014

Page 111 of 179

use of appropriate data flags (if applicable), and addresses the following questions:

- Is the project report complete?
- Do the data meet the client's expectations?
- Were the DQOs of the project met?
- Are QC failures approved and appropriately explained in the NCM and/or case narrative?

The PM or PMA generates the invoice, and the PM signs the final report package for submission to the client.

19.14.4.4 A visual summary of the flow of samples and information through the laboratory, as well as data review and validation, is presented in Figure 19-2.

19.14.5 <u>Manual Integrations</u>

Computerized data systems provide the analyst with the ability to re-integrate raw instrument data in order to optimize the interpretation of the data. Though manual integration of data is an invaluable tool for resolving variations in instrument performance and some sample matrix problems, when used improperly, this technique would make unacceptable data appear to meet QC acceptance limits. Improper re-integrations lead to legally indefensible data, a poor reputation, or possible laboratory decertification. Because guidelines for re-integration of data are not provided in the methods and most methods were written prior to widespread implementation of computerized data systems, the laboratory trains all analytical staff on proper manual integration techniques using Corporate Quality Document No. CA-Q-S-002 as guideline.

- 19.14.5.1 The analyst must adjust baseline or the area of a peak in some situations, for example, when two compounds are not adequately resolved or when a peak shoulder needs to be separated from the peak of interest. The analyst must use professional judgment and common sense to determine when manual integration is required. Analysts are encouraged to ask for assistance from a senior analyst or Department Manager when in doubt.
- 19.14.5.2 Analysts shall not increase or decrease peak areas for the sole purpose of achieving acceptable QC recoveries that would have otherwise been unacceptable. The intentional recording or reporting of incorrect information (or the intentional omission of correct information) is against company principles and policy and is ground for immediate termination.

Document No.: IR-QAM Revision No.: 3 Effective Date: 06/20/2014

Page 112 of 179

19.14.5.3 Client samples, performance evaluation samples, and QC samples are all treated equally when determining whether or not a peak area or baseline should be manually adjusted.

19.14.5.4 All manual integrations require a second-level review. Manual integrations must be indicated on an expanded scale "after" chromatograms such that the integration performed can be easily evaluated during data review. Expanded scale "before" chromatograms are also required for all manual integrations on QC parameters (calibrations, calibration verifications, LCS, internal standards, surrogates, etc.) unless the laboratory has another documented Corporate-approved procedure in place that can demonstrate an active process for detection and deterrence of improper integration practices.

Document No.: IR-QAM Revision No.: 3 Effective Date: 06/20/2014 Page 113 of 179

Figure 19-1.

Example - Demonstration of Capability Documentation

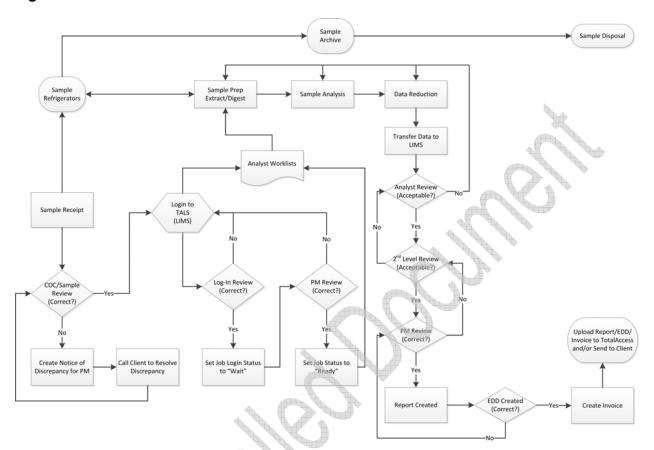
ſ	
	DEMONSTRATION OF CAPABILITY
	CERTIFICATION STATEMENT
	Date: Laboratory Name: Laboratory Address: Analyst(s) Name(s): Matrix:
	SOP# and Rev#: Parameter:
	We, the undersigned, CERTIFY that:
	 The analysts identified above, using the cited test method(s), which is in use at this facility for the analyses of samples under the National Environmental Laboratory Accreditation Program, have met the Demonstration of Capability.
	 The test method(s) was performed by the analyst(s) identified on this certification.
	 A copy of the test method(s) and the laboratory-specific SOPs are available for all personnel on-site.
	 The data associated with the demonstration capability are true, accurate, complete, and self explanatory.
	 All raw data (including a copy of this certification form) necessary to reconstruct and validate these analyses have been retained at the facility, and that the associated information is well organized and available for review by authorized assessors.
	Technical Director's Name and Title Signature Date
	Quality Assurance Manager Signature Date
	True: Consistent with supporting data. Accurate: Based on good laboratory practices consistent with sound scientific principles/practices. Complete: Includes the results of all supporting performance testing. Self-Explanatory: Date properly labeled and stored so that the results are clear and
	require no additional explanation.

Document No.: IR-QAM

Revision No.: 3

Effective Date: 06/20/2014 Page 114 of 179

Figure 19-2. TestAmerica Irvine Workflow



Effective Date: 06/20/2014

Page 115 of 179

SECTION 20

EQUIPMENT AND CALIBRATIONS

20.1 OVERVIEW

The laboratory purchases the most technically advanced analytical instrumentation for sample analyses. Instrumentation is purchased on the basis of accuracy, dependability, efficiency, and sensitivity. Each laboratory is furnished with all items of sampling, preparation, analytical testing, and measurement equipment necessary to correctly perform the tests for which the laboratory has capabilities. Each piece of equipment is capable of achieving the required accuracy and complies with specifications relevant to the method being performed. Before being placed into use, the equipment (including sampling equipment) is calibrated and checked to establish that it meets its intended specification. The calibration routines for analytical instruments establish the range of quantitation. Calibration procedures are specified in laboratory SOPs. A list of laboratory equipment and instrumentation is presented in Table 20-1.

Equipment is only operated by authorized and trained personnel. Manufacturer's instructions for equipment use are readily accessible to all appropriate laboratory personnel.

20.2 PREVENTIVE MAINTENANCE

- 20.2.1 The laboratory follows a well-defined maintenance program to ensure proper equipment operation and to prevent the failure of laboratory equipment or instrumentation during use. This program of preventive maintenance helps to avoid delays due to instrument failure.
- 20.2.2 Routine preventive maintenance procedures and frequency, such as cleaning and replacements, should be performed according to the procedures outlined in the manufacturer's manual. Qualified personnel must also perform maintenance when there is evidence of degradation of peak resolution, a shift in the calibration curve, loss of sensitivity, or failure to continually meet one of the QC criteria.
- Table 20-2 lists examples of scheduled routine maintenance. It is the responsibility of each Department Manager to ensure that instrument maintenance logbooks are kept for all equipment in their respective departments. Preventative maintenance procedures may be or are outlined in laboratory SOPs or instrument manuals.
- 20.2.4 Instrument maintenance logbooks are controlled and are used to document instrument problems, instrument repair, and maintenance activities.
 Maintenance logbooks shall be kept for all major pieces of equipment.
 - **20.2.4.1** Documentation must include all major maintenance activities such as contracted preventive maintenance and service, and in-house

Effective Date: 06/20/2014

Page 116 of 179

activities such as the replacement of electrical components, lamps, tubing, valves, columns, detectors, cleaning, and adjustments.

- 20.2.4.2 Each entry in the instrument maintenance logbook includes the analyst's initials, the date, a detailed description of the problem (or maintenance needed/scheduled), a detailed explanation of the solution or maintenance performed, and a verification that the equipment is functioning properly (state what was used to determine a return to control, e.g., "CCV run on 'date' was acceptable" or "Instrument recalibrated on 'date' with acceptable verification," etc.) must also be documented in the instrument maintenance records.
- 20.2.4.3 When maintenance or repair is performed by an outside agency, service receipts detailing the service performed shall be affixed into the logbooks adjacent to pages describing the maintenance performed. The service receipt that is taped or stapled into the logbook must be initialed and dated on the edge, with initials and date overlapping the attached receipt and the page where attached.

20.2.5 Tag-Out Procedures

If instruments or support equipment require repair or maintenance, they shall be taken out of operation or otherwise isolated, and tagged as out-of-service until such a time as the repairs or maintenance have been made and the instrument or support equipment can be demonstrated as operational by calibration and/or verification or other tests to demonstrate acceptable performance. The laboratory shall examine the effect of this defect on previous analyses or usage of the support equipment.

When an instrument or support equipment must be tagged as outof-service, the laboratory personnel performing the repair or maintenance, or monitoring the repair or maintenance by an outside agency (see Section 20.2.4.3 above), shall notify the QA Department. The QA Department shall then tag the instrument or support equipment as out-of-service.

Note: If the repair or maintenance can be started and completed, and 'return to control' demonstrated and documented, within the same work shift, it is not necessary to tag-out the instrument or support equipment.

20.2.5.2 When repair or maintenance has been completed and 'return to control' has been demonstrated and documented, the QA Department shall be notified so that the out-of-service tag may be removed. Only QA may remove any out-of-service tag attached to an instrument or support equipment.

Effective Date: 06/20/2014 Page 117 of 179

20.2.5.3 The repair or maintenance must be documented in the designated maintenance logbooks.

- 20.2.6 In the event of equipment malfunction that cannot be resolved, service shall be obtained from the instrument vendor manufacturer, or qualified service technician, if such a service can be tendered. If on-site service is unavailable, arrangements shall be made to have the instrument shipped back to the manufacturer for repair. Backup instruments that have been approved for the analysis shall perform the analysis normally carried out by the malfunctioning instrument. If the backup is not available and the analysis cannot be carried out within the needed timeframe, the samples shall be workshared or subcontracted.
- 20.2.7 At a minimum, if an instrument is sent out for service or transferred to another facility, it must be recalibrated and the laboratory MDL verified (using an MDLV) prior to return to laboratory operations.

20.3 SUPPORT EQUIPMENT

This section applies to all devices that may not be the actual test instrument, but are necessary to support laboratory operations. These include, but are not limited to, balances, ovens, refrigerators, freezers, incubators, water baths, field sampling devices, temperature measuring devices, thermal/pressure sample preparation devices, and volumetric dispensing devices, if quantitative results are dependent on their accuracy, as in standard preparation and sample dilution into a specified volume. All raw data records associated with the support equipment are retained to document instrument performance.

20.3.1 Weights and Balances

The accuracy of the balances used in the laboratory is checked every working day, before use. All balances are placed on stable counter tops.

Each balance is checked prior to initial serviceable use with at least two certified ASTM Type 1 weights spanning its range of use (weights that have been calibrated to ASTM Type 1 weights may also be used for daily verification). ASTM Type 1 weights used only for calibration of other weights (and no other purpose) are inspected for corrosion, damage, or nicks, at least annually, and if no damage is observed, they are calibrated at least every 5 years by an outside calibration laboratory. Any weights (including ASTM Type 1) used for daily balance checks or other purposes are recalibrated/recertified annually to NIST standards (this may be done internally if laboratory maintains "calibration only" ASTM Type 1 weights). All balances are serviced annually by a qualified service representative, who supplies the laboratory with a certificate that identifies traceability of the calibration to the NIST standards.

All of this information is recorded in logbooks, and the recalibration or

Effective Date: 06/20/2014

Page 118 of 179

recertification certificates kept in the QA files.

20.3.2 pH, Conductivity, and Turbidity Meters

The pH meters used in the laboratory are accurate to \pm 0.1 pH units, and have a scale readability of at least 0.05 pH units. The meters automatically compensate for the temperature, and are calibrated with at least two working range buffer solutions before each use.

Conductivity meters are also calibrated before each use with a known standard to demonstrate the meters do not exceed an error of 1% or one µmhos/cm.

Turbidity meters are also calibrated before each use.

All of this information is documented in logbooks. See also the laboratory SOPs on pH and Conductivity, and Turbidity for further information.

20.3.3 Thermometers

All thermometers are calibrated on an annual basis with a NIST-traceable thermometer at temperatures bracketing the range of use. IR thermometers, digital probes, and thermocouples are calibrated quarterly. IR thermometers should be calibrated over the full range of use, including ambient, iced (4°C), and frozen (0 to -5°C), per the Drinking Water Manual.

The mercury NIST thermometer is recalibrated every three years (unless thermometer has been exposed to temperature extremes or apparent separation of internal liquid) by an approved outside service and the provided certificate of traceability is kept on file. The NIST thermometers have increments of no more than 1°C (or 0.5°C or less increments for drinking water microbiological laboratories) and have ranges applicable to method and certification requirements. The NIST-traceable thermometer is used for no other purpose than to calibrate other thermometers.

All of this information is recorded in logbooks, and the recalibration or recertification certificates kept in the QA files.

20.3.4 Refrigerators/Freezer Units, Waterbaths, Ovens, and Incubators

The temperature of all refrigerator units and freezers used for sample and standard storage are monitored each working day (twice for microbiology).

Ovens, waterbaths, and incubators are monitored once each working day (twice for microbiology).

All of this equipment has a unique identification number, and is assigned a unique thermometer for monitoring.

Effective Date: 06/20/2014 Page 119 of 179

Samples and standards storage refrigerator temperatures are kept between >0°C and < 6°C. Freezers are kept at -15 \pm 5°C.

Specific temperature settings/ranges for other refrigerators, ovens waterbaths, and incubators can be found in the laboratory SOPs.

All of this information is documented in daily temperature logbooks and method-specific logbooks.

20.3.5 <u>Autopipettors, Dilutors, and Syringes</u>

Mechanical volumetric dispensing devices including burettes (except Class A Glassware) are given unique identification numbers and the delivery volumes are verified gravimetrically, at a minimum, on a monthly basis.

For those dispensers that are not used for analytical measurements, a label must be applied to the device stating that it is not calibrated. Any device not regularly verified must not be used for any quantitative measurement.

Glass micro-syringes with volumes of \geq 20 μ L are checked for accuracy every six months. Glass micro-syringes with volumes < 20 μ L are certified by the manufacturer (e.g., Hamilton Company); certificate of accuracy and precision must be obtained and kept in the QA files.

20.3.6 <u>Autoclaves</u>

The performance of each autoclave shall be initially evaluated by establishing its functional properties and performance, for example heat distribution characteristics with respect to typical uses. Autoclaves shall meet specified temperature tolerances. Pressure cookers shall not be used for sterilization of growth media.

Demonstration of sterilization temperature shall be provided by use of a continuous temperature recording device or by use of a maximum registering thermometer with every cycle. At least once during each month that the autoclave is used, appropriate biological indicators shall be used to determine effective sterilization. The selected biological indicator shall be effective at the sterilization temperature and time needed to sterilize lactose-based media. Temperature sensitive tape shall be used with the contents of each autoclave run to indicate that the autoclave contents have been processed.

Records of autoclave operations shall be maintained for every cycle. Records shall include: date, contents, maximum temperature reached, pressure, time in sterilization mode, total run time (may be recorded as time in and time out) and analyst's initials.

Autoclave maintenance, either internally or by service contract, shall be performed annually, and shall include a pressure check and verification of temperature device. Records of the maintenance shall be maintained in

Effective Date: 06/20/2014

Page 120 of 179

equipment logs.

NOTE: When it has been determined that the autoclave has no leaks, pressure checks can be documented using the formula PV = nRT.

The autoclave mechanical timing device shall be checked quarterly against a stopwatch and the actual time elapsed documented.

20.3.7 Field Sampling Devices (Isco Auto Samplers)

Each Auto Sampler (ISCO) is assigned a unique identification number and is recorded on the sampling documentation.

The Auto Sampler is calibrated each day of use based on the sample volume required for the specific sampling event. The results are recorded on the field sampling request form. The technician will adjust the delivery volume prior final set-up to ensure the correct aliquot is collected.

20.4 INSTRUMENT CALIBRATIONS

Calibration of analytical instrumentation is essential to the production of quality data. Strict calibration procedures are followed for each method. These procedures are designed to determine and document the MDLs, the working range of the analytical instrumentation, and any fluctuations that may occur from day to day.

Sufficient raw data records are retained to allow an outside party to reconstruct all facets of the ICAL. Records contain, but are not limited to, the following: calibration date, method, instrument, analyst(s) initials or signatures, analysis date, analytes, concentration, response, and type of calibration (average RF, curve, or other calculations that may be used to reduce instrument responses to concentration).

Sample results must be quantitated from the ICAL and may not be quantitated from any CCV, unless otherwise required by regulation, method, or program.

If the ICAL results are outside acceptance criteria, corrective action must be performed and any affected samples re-analyzed, if sufficient sample remains. If the re-analysis is not possible, any data associated with an unacceptable ICAL will be reported with appropriate data qualifiers (refer to Section 12).

Note: Instruments must be calibrated initially and as needed thereafter and at least annually. Project-specific requirements may dictate more frequent calibrations (e.g., quarterly), as agreed upon with the client.

20.4.1 <u>Calibration Standards</u>

Calibration standards are prepared using the procedures indicated in the Reagents and Standards section of the determinative laboratory SOP. If a reference method does not specify the number of calibration points, a

Document No.: IR-QAM Revision No.: 3 Effective Date: 06/20/2014

Page 121 of 179

minimum of three calibration points (exception being ICP and ICP/MS methods) will be used.

Standards for instrument calibration are obtained from a variety of sources. All standards are traceable to national or international standards of measurement, or to national or international standard reference materials.

The lowest concentration calibration standard that is analyzed during an ICAL must be at or below the stated RL for the method, based on the final volume of extract or sample.

The other concentrations define the working range of the instrument/method or correspond to the expected range of concentrations found in actual samples that are also within the working range of the instrument/method. Results of samples not bracketed by the ICAL standards (within calibration range to at least the same number of significant figures used to report the data) must be reported as having less certainty (e.g., use defined qualifiers or flags and report in an NCM using the NCM program in the LIMS). The exception to these rules is ICP methods or other methods where the referenced method does not specify two or more standards.

All ICALs are verified with a standard obtained from a second source and traceable to a national standard, when available (or vendor-certified different lot, if a second source is not available). Any claim of unavailability of second-source standards must be accompanied by supporting documentation (e.g., e-mails from several prospective vendors where they state that the standard being sought is unavailable). The ICAL verification must occur immediately after the calibration curve has been analyzed, and before the analysis of any samples.

20.4.2 <u>Calibration Verification</u>

The calibration relationship established during the ICAL must be verified at least daily, as specified in the laboratory SOPs in accordance with the referenced analytical methods and in the 2009 TNI Standard. The process of calibration verification applies to both external standard and internal standard calibration techniques, as well as to linear and non-linear calibration models. The ICAL is verified with a standard source secondary (second source standard) to the ICAL standards, but CCVs may use the same source standards as the calibration curve.

Note: The process of calibration verification referred to is fundamentally different from the approach called "calibration" in some methods. As described in those methods, the CF or RF calculated during calibration is used to update the CF or RF used for sample quantitation. This approach, while employed in other EPA programs, amounts to a daily single-point calibration.

Effective Date: 06/20/2014 Page 122 of 179

All target analytes and surrogates, including those reported as non-detects, must be included in periodic calibration verifications for purposes of RT confirmation and to demonstrate that calibration verification criteria are being met, i.e., RPD, per the 2009 TNI Standard, EL-V1M4 Section 1.7.2.

All samples must be bracketed by periodic analyses of standards that meet the QC acceptance criteria (e.g., calibration and RT). The frequency is found in the determinative methods or laboratory SOPs.

Note: If an internal standard calibration is being used (basically in GC/MS), then bracketing standards are not required; only daily verifications are needed. The results from these verification standards must meet the CCV and the RT criteria (if applicable).

Generally, ICALs must be verified at the beginning of each 12-hour analytical shift during which samples are analyzed. (Some methods may specify more or less frequent verifications.) The 12-hour analytical shift begins with the injection of the CCV (or the GC/MS tuning standard in GC/MS methods). The shift ends after the completion of the analysis of the last sample, QC, or standard that can be injected within 12 hours of the beginning of the shift.

A CCV must be repeated at the beginning and, for methods that have quantitation by external calibration models, at the end of each analytical batch. Some methods may have more frequent CCV requirements. Most inorganic methods require the CCV to be analyzed after every 10 samples or injections, including matrix or batch QC samples.

If the results of a CCV are outside the established acceptance criteria and analysis of a second consecutive (and immediate) CCV fails to produce results within acceptance criteria, corrective action shall be performed. Once corrective actions have been completed and documented, the laboratory shall demonstrate acceptable instrument / method performance by analyzing two consecutive CCVs, or a new initial instrument calibration shall be performed.

Sample analyses and reporting of data may not occur or continue until the analytical system is calibrated or calibration verified. However, data associated with unacceptable calibration verification may be fully useable under the following special conditions:

- when the acceptance criteria for the CCV are exceeded high (i.e., high bias) and the associated samples within the batch are non-detects, then those non-detects may be reported with a footnote or case narrative explaining the high bias. Otherwise the samples affected by the unacceptable CCV shall be re-analyzed after a new calibration curve has been established, evaluated and accepted; or
- when the acceptance criteria for the CCV are exceeded low (i.e., low bias), those sample results may be reported if they exceed a maximum regulatory limit/decision level, if known. Otherwise the samples affected

Effective Date: 06/20/2014

Page 123 of 179

by the unacceptable CCV shall be re-analyzed after a new calibration curve has been established, evaluated and accepted.

Samples reported under the two conditions identified above will be appropriately flagged.

20.4.2.1 Verification of Linear and Non-Linear Calibrations

Calibration verification for calibrations involves the calculation of the percent drift or the percent difference of the instrument response between the ICAL and each subsequent analysis of the verification standard. (These calculations are available in the laboratory SOPs.) Verification standards are evaluated based on the percent difference from the average CF or RF of the ICAL or based on percent drift or percent recovery if a linear or quadratic curve is used.

Regardless of whether a linear or non-linear calibration model is used, if initial verification criterion is not met, then no sample analyses may take place until the calibration has been verified or a new ICAL that meets the specifications listed in the laboratory SOPs is performed.

When the acceptance criteria for the calibration verification are exceeded high (i.e., high bias) and the associated samples within the batch are NDs, then those NDs may be reported with a qualifier or case narrative explaining the high bias. Otherwise, the samples affected by the unacceptable calibration verification shall be re-analyzed after a new ICAL has been established, evaluated, and accepted.

When the acceptance criteria for the calibration verification are exceeded low (i.e., low bias), those sample results may be reported if they exceed a maximum regulatory limit/decision level, if known. Otherwise, the samples affected by the unacceptable calibration verification shall be re-analyzed after a new ICAL has been established, evaluated, and accepted.

20.5 TENTATIVELY IDENTIFIED COMPOUNDS - GC/MS ANALYSIS

For samples containing components not associated with the calibration standards, a library search may be made for the purpose of tentative identification. The necessity to perform this type of identification will be determined by the purpose of the analyses being conducted. Data system library search routines should not use normalization routines that would misrepresent the library or unknown spectra when compared to each other. See the method-specific SOPs for guidelines on analyzing and reporting TICs.

Note: If the TIC compound is not part of the client target analyte list but is calibrated by the laboratory and is both qualitatively and/or quantitatively identifiable, it should

Effective Date: 06/20/2014

Page 124 of 179

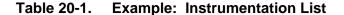
not be reported as a TIC. If the compound is reported on the same form as true TICs, it should be qualified and/or narrated that the reported compound is qualitatively and quantitatively (if verification in control) reported compared to a known standard that is in control (where applicable).

For example, the RCRA permit or waste delisting requirements may require the reporting of non-target analytes. Only after visual comparison of sample spectra with the nearest library searches may the analyst assign a tentative identification.

20.6 **GC/MS TUNING**

Prior to any GC/MS analytical sequence, including calibration, the instrument parameters for the tune and subsequent sample analyses within that sequence must be set.

Prior to tuning/auto-tuning the mass spectrometer, the parameters may be adjusted within the specifications set by the manufacturer or the analytical method. These generally do not need any adjustment but it may be required based on the current instrument performance. If the tune verification does not pass, it may be necessary to clean the source or perform additional maintenance. Any maintenance is documented in the instrument maintenance logbook.



Document No.: IR-QAM Revision No.: 3 Effective Date: 06/20/2014 Page 125 of 179

Table 20-1. Example: Instrumentation List

Department	Instrument Type	Manufacturer	Model	Serial Number	Installation Date	Instrument ID
BTEX	Gas Chromatograph (FID/PID)	Hewlett Packard	5890 Series II	S/N3133A37156	1992	GC14
BTEX	Gas Chromatograph (FID/PID)	Hewlett Packard	5890 Series II	S/N3203A40477	1993	GC15
BTEX	Gas Chromatograph (FID/PID)	Hewlett Packard	5890A	S/N2750A15898	1997	GC19
BTEX	Gas Chromatograph (FID/PID)	Hewlett Packard	5890 Series II	S/N3336A60066	1997	GC21
BTEX	Gas Chromatograph (FID/PID)	Hewlett Packard	5890 Series II	S/N3033A33301	1998	GC24
BTEX	Gas Chromatograph (FID/PID)	Hewlett Packard	5890 Series II	S/N3121A35567	1993	GC29
BTEX	Gas Chromatograph (FID/PID)	Hewlett Packard	5890 Series II	S/N3223A2733	1993	GC33
BTEX	Gas Chromatograph (FID/PID)	Hewlett Packard	5890 Series II	S/N3336A60064	1993	GC41
BTEX	Gas Chromatograph (FID/TCD)	Varian	CP-3800	11827	2013	GC95
BTEX	Gas Chromatograph (FID/TCD)	Varian	CP-3800	05262	2013	GC96
Extractions	Flashpoint Tester	Koehler	K-162	10A/Y-2	1992	
Extractions	Microwave	CEM	MARS5	MD3165	2010	MARS01
Extractions	Microwave	CEM	MARS XPRESS	MD8441	2010	MARS02
Extractions	Rotator/ Shaker	Thermolyne *Big Bill"	M49235		Not Available	ROT02
Extractions	SPE-Controller	Horizon Technology	SPE-DEX	020357	2003	
GCMS-Semi	Gas Chromatograph/Mass Spectrometer	Hewlett Packard	5890Ser.II/5971	3140A39653	1993	GCMS04
GCMS-Semi	Gas Chromatograph/Mass Spectrometer	Hewlett Packard	5890Ser.II/5972	3235A46723	1995	GCMS05
GCMS-Semi	Gas Chromatograph/Mass Spectrometer	Agilent	6890/5973/G2589A	US10130035/US10 480674	2003	GCMS37
GCMS-Semi	Gas Chromatograph/Mass Spectrometer	Agilent	6890N/5973/G2578A	US10341048/US33 210028	2005	GCMS49
GCMS-Semi	Gas Chromatograph/Mass Spectrometer	Hewlett Packard	5890Ser.II/5971	3033A30488/3133 A37717	1993	GCMS50
GCMS-Semi	Gas Chromatograph/Mass Spectrometer	Agilent	6890N/5975B/G3171 A	CN10636107/US62 724086	2006	GCMS61

Document No.: IR-QAM Revision No.: 3 Effective Date: 06/20/2014 Page 126 of 179

Department	Instrument Type	Manufacturer	Model	Serial Number	Installation Date	Instrument ID
GCMS-Semi	Gas Chromatograph/Mass Spectrometer	Hewlett Packard	5890IIB/5971A	2921A24077/3188 A02848	1992	GCMS62
GCMS-Semi	Gas Chromatograph/Mass Spectrometer	Agilent	6890/5973/G2579A	CN10427051/US41 720775	2007	GCMS65
GCMS-Semi	Gas Chromatograph/Mass Spectrometer	Agilent	6890N/5973 Inert	CN10349032/US33 220240	2008	GCMS71
GCMS-Semi	Gas Chromatograph/Mass Spectrometer	Hewlett Packard	6890Plus (G1530A)/5973 (G1098A)	US00032006/US93 122851	2008	GCMS72
GCMS-Semi	Gas Chromatograph/Mass Spectrometer	Agilent	6890/5973	US10226108/US21 843299	2010	GCMS84
GCMS-Semi	Gas Chromatograph/Mass Spectrometer	Agilent	7890/5975	CN10752039/US80 148288	2010	GCMS88
GCMS-Semi	Gas Chromatograph/Mass Spectrometer	Agilent	7890/5975	CN10824037/US83 140433	2010	GCMS89
GCMS-Semi	Gas Chromatograph/Mass Spectrometer	Hewlett Packerd	5890/5970	3336A60053/3307 A00396	2011	GCMS90
GCMS-SV Drinking Water	Gas Chromatograph/Mass Spectrometer	Hewlett Packard	5890II/5971A	3235A46434/3040 A01409	2000	GCMS53
GCMS-SV Drinking Water	Gas Chromatograph/Mass Spectrometer	Agilent	6890N/5973N	US10232062/US21 863660	2009	GCMS75
GCMS-SV Drinking Water	Gas Chromatograph/Mass Spectrometer	Hewlett Packard	5890/5971A	3133A37717/2950 A00539	2009	GCMS76
GCMS-SV Drinking Water	Gas Chromatograph/Mass Spectrometer	Agilent	6890/G1530N	US10226108	2010	GCMS82
GCMS-SV Drinking Water	Gas Chromatograph/Mass Spectrometer	Agilent	6890/G1530N	US10243060	2010	GCMS83
GCMS-Vol Drinking Water	Gas Chromatograph/Mass Spectrometer	Agilent	6890N / 5973	CN10521030 / US40620627	2009	GCMS74
GCMS-Vol Drinking Water	Gas Chromatograph/Mass Spectrometer	Agilent	6890N / 5973	CN10503040 / US10461983	2009	GCMS77
GCMS-Vol Drinking Water	Gas Chromatograph/Mass Spectrometer	Agilent	6890N / 5973	US00002015 / US10440578	2009	GCMS78

Document No.: IR-QAM Revision No.: 3 Effective Date: 06/20/2014 Page 127 of 179

Department	Instrument Type	Manufacturer	Model	Serial Number	Installation Date	Instrument ID
GCMS- Volatiles	Gas Chromatograph/Mass Spectrometer	Hewlett Packard	6890/5973A	US00020097/US72 810389	1999	GCMS01
GCMS- Volatiles	Gas Chromatograph/Mass Spectrometer	Hewlett Packard	589011/5972	3336A60514/3524 A02884	1997	GCMS07
GCMS- Volatiles	Gas Chromatograph/Mass Spectrometer	Hewlett Packard	6890/5973A	US00007750/US70 810354	2000	GCMS09
GCMS- Volatiles	Gas Chromatograph/Mass Spectrometer	Hewlett Packard	6890/5973A	US00022931/US82 311546	2000	GCMS13
GCMS- Volatiles	Gas Chromatograph/Mass Spectrometer	Agilent	6850/5973N	US00001207/US01 140222	2001	GCMS31
GCMS- Volatiles	Gas Chromatograph/Mass Spectrometer	Agilent	6850/5973	US00001206/US01 140215	2001	GCMS32
GCMS- Volatiles	Gas Chromatograph/Mass Spectrometer	Agilent	6850/5973N	US0001947/US103 40261	2002	GCMS33
GCMS- Volatiles	Gas Chromatograph/Mass Spectrometer	Agilent	6850/5973N	US00002140/US10 440793	2002	GCMS34
GCMS- Volatiles	Gas Chromatograph/Mass Spectrometer	Agilent	6850/5973N	US00002860/US21 843317	2003	GCMS36
GCMS- Volatiles	Gas Chromatograph/Mass Spectrometer	Agilent	6890/5973	US00034262/US01 112246	2004	GCMS43
GCMS- Volatiles	Gas Chromatograph/Mass Spectrometer	Agilent	6890N/5973	CN10318006/US30 945515	2004	GCMS44
GCMS- Volatiles	Gas Chromatograph/Mass Spectrometer	Agilent	6890N/5973	CN10318007/US30 945517	2004	GCMS45
GCMS- Volatiles	Gas Chromatograph/Mass Spectrometer	Agilent	6890N/5973	CN0523048/US431 46864	2006	GCMS55
GCMS- Volatiles	Gas Chromatograph/Mass Spectrometer	Agilent	6890N/5973	CN01521014/US44 647184	2005	GCMS56
GCMS- Volatiles	Gas Chromatograph/Mass Spectrometer	Agilent	6890N/5973	US00001682/US92 522712	2001	GCMS58
GCMS- Volatiles	Gas Chromatograph/Mass Spectrometer	Agilent	6890N/5973N	US10222064/US10 462085	2006	GCMS59

Document No.: IR-QAM Revision No.: 3 Effective Date: 06/20/2014 Page 128 of 179

Department	Instrument Type	Manufacturer	Model	Serial Number	Installation Date	Instrument ID
GCMS- Volatiles	Gas Chromatograph/Mass Spectrometer	Agilent	6890N/5973	US10206070/US10 462145	2006	GCMS60
GCMS- Volatiles	Gas Chromatograph/Mass Spectrometer	Agilent	6890N / 5973 Inert	CN10345035 / US33220184	2009	GCMS73
GCMS- Volatiles	Gas Chromatograph/Mass Spectrometer	Hewlett Packard/O.I.	6890/5973	US00029799	2011	GCMS92
GCMS- Volatiles	Gas Chromatograph/Mass Spectrometer	Agilent	6890A/5973	4500041055/45104 41650	2013	GCMS94
GC-Semi	Gas Chromatograph	Agilent	6890N/1530N	CN10551059	2007	GC64
GC-Semi	Gas Chromatograph (Dual ECD)	Hewlett Packard	5890 Series II	3223A43015	2005	GC02
GC-Semi	Gas Chromatograph (Dual ECD)	Hewlett Packard	5890 Series II	336A51142	2005	GC22
GC-Semi	Gas Chromatograph (Dual ECD)	Agilent	6890N	US10215019	2002	GC35
GC-Semi	Gas Chromatograph (Dual ECD)	Agilent	6890N/G1530N	US10250081	2005	GC43
GC-Semi	Gas Chromatograph (Dual ECD)	Agilent	6890N/G1540N	US10423015	2008	GC52
GC-Semi	Gas Chromatograph (Dual ECD)	Agilent	6890N/G1540N	US10423014	2008	GC54
GC-Semi	Gas Chromatograph (Dual ECD)	Agilent	6890N/G1540N	CN10551052	2007	GC63
GC-Semi	Gas Chromatograph (Dual ECD)	Agilent	6890N/G1530N	US10322076	2007	GC67
GC-Semi	Gas Chromatograph (Dual ECD)	Agilent	7890A/G3440A	CN10741034	2007	GC68
GC-Semi	Gas Chromatograph (Dual ECD)	Hewlett Packard	5890 Series II	3336A56851	2010	GC85
GC-Semi	Gas Chromatograph (Dual FID)	Hewlett Packard	5890 Series II	3126A36534	2005	GC12
GC-Semi	Gas Chromatograph (Dual FID)	Agilent	6890N/G1540N	US10546009	2007	GC69
GC-Semi	Gas Chromatograph (Dual FID)	Agilent	6890N/G1540N	US10546010	2007	GC70
GC-Semi	Gas Chromatograph (FID)	Agilent	6890N	CN10505005	2013	GC93
GC-Semi	Gas Chromatograph (FID/PID)	Hewlett Packard	5890 Series II	2921A23920	2011	GC46
GC-Semi	Gas Chromatograph (FID/PID)	Agilent	5890 Series II	S/N3133A37568	2008	GC74
GC-SV Drinking Water	Gas Chromatograph	Agilent	6890N	CN10631072	2010	GCMS86

Document No.: IR-QAM Revision No.: 3 Effective Date: 06/20/2014 Page 129 of 179

Department	Instrument Type	Manufacturer	Model	Serial Number	Installation Date	Instrument ID
GC-SV Drinking Water	Gas Chromatograph (Dual ECD)	Agilent	6890N	US10212094	2009	GC79
GC-SV Drinking Water	Gas Chromatograph (Dual ECD)	Agilent	6890N	US10244152	2009	GC80
GC-SV Drinking Water	Gas Chromatograph (Dual ECD)	Agilent	6890N	US10402034	2009	GC81
GC-SV Drinking Water	Gas Chromatograph (Dual ECD)	Agilent	6890N	US10244151	2010	GC82
GC-SV Drinking Water	Gas Chromatograph/Mass Spectrometer	Hewlett Packerd	5890/5972	3310A48102/2950 A00539	2011	GCMS91
HPLC	HPLC (DAD)	Agilent	1100	DE14914766	2009	HPLC03
HPLC	HPLC (DAD)	Hewlet Packard	G1316A	US54000547	2009	HPLC05
HPLC	HPLC (FLD)	Agilent	1100	DE14903835	2009	HPLC02
HPLC	HPLC (FLD)	Agilent	1100	DE14903629	2009	HPLC04
HPLC	HPLC (MWD)	Hewlett Packard	Series 1050	2807G00138	2008	HPLC01
Inorganic Prep	pH Meter	Mettler Toledo	SevenEasy	1227116127	Not Available	pH01
Inorganic Prep	pH Meter	Thermo	OrionStarA111	J00943	Not Available	pH12
Inorganic Prep	pH Meter	Mettler Toledo	SevenEasy	1231105377	Not Available	pH13
Inorganic Prep	Water Bath	Fisher	IsoTemp 228	1608090911951	2009	
Inorganic Prep	Water Bath	Precision	185	N/A	2010	
Metals	GFAA	Perkin Elmer	AA600	601S3110501	2013	GFAA03
Metals	Hg FIAS Mercury Analyzer	Perkin Elmer	FIMS 400	4167	1995	CV-Hg02
Metals	Hg FIAS Mercury Analyzer	Perkin Elmer	FIMS 400	401510021001	2010	CV-Hg03
Metals	Inductively Coupled Plasma Spectrophotometer	Perkin Elmer	Optima 4300 DV	077N1100901	2002	ICP04
Metals	Inductively Coupled Plasma Spectrophotometer	Perkin Elmer	Optima 5300DV	077N5112802	2006	ICP05
Metals	Inductively Coupled Plasma Spectrophotometer	Perkin Elmer	Optima 8300	078N1051001	2011	ICP07
Metals	Inductively Coupled Plasma Spectrophotometer/MS	Perkin Elmer	ELAN 6100E	1650004	2001	ICP-MS01

Document No.: IR-QAM Revision No.: 3 Effective Date: 06/20/2014 Page 130 of 179

Department	Instrument Type	Manufacturer	Model	Serial Number	Installation Date	Instrument ID
Metals	Inductively Coupled Plasma Spectrophotometer/MS	Perkin Elmer	ELAN 6100E	G1970008	2004	ICP-MS02
Metals	Inductively Coupled Plasma Spectrophotometer/MS	Agilent	7700 series G3281A	JP09480189	2010	ICP-MS04
Metals	Inductively Coupled Plasma Spectrophotometer/MS	Agilent	7700 series G3281A	JP12091608	2012	ICP-MS05
Metals	Mercury Analyzer	Leeman	Hydra AF Gold+	AFG+ 3010	2010	CV-Hg04
Microbiology	Autoclave	Market Forge	STM-E Type C	3Y0521	2009	
Microbiology	Autoclave	Tuttnaur/Brink man	3870E	2903420	2009	
Microbiology	Compound Microscope (10x100)	VWR	BB-P/TB-P	V167531	2009	
Microbiology	Incubator for Micro	Fisher Scientific			2009	106
Microbiology	Incubator for Micro (35C)	VWR	1915	1102003	2009	
Microbiology	Incubator for Micro (35C)	VWR	1915	800902	2009	
Microbiology	Incubator for Micro (55C)	Fisher Scientific	516D	502N0034	2009	107
Microbiology	pH Meter	Fisher Scientific	Accumet AB15 Plus	AB92334024	2010	pH08
Microbiology	pH Meter	Thermo Scientific	Orion Star AllI	J0791	2014	pH15
Microbiology	Quanti Tray Sealer	Idexx	89-10894-04	6345	2009	
Microbiology	Stereo Microscope with Fluorescence source	VWR	HF-745	V167693	2009	
Microbiology	UV Lamp (big)	UVP	C-65	95025701	2009	
Microbiology	UV Lamp (small)	UVP	CC-10	95007201	2009	
Microbiology	Water Bath, circulating (44.5C)	Precision	2862	200035	2009	
Microbiology	Water Bath, circulating (44.5C)	Precision	2866	205648-295	2010	
Sample Control	ISCO Sampler	GLS Teledyne	60-2954-00		Not Available	
Sample Control	ISCO Sampler	GLS Teledyne	60-2954-00		Not Available	
Sample Control	ISCO Sampler	GLS Teledyne	60-2954-00		Not Available	

Document No.: IR-QAM Revision No.: 3 Effective Date: 06/20/2014 Page 131 of 179

Department	Instrument Type	Manufacturer	Model	Serial Number	Installation Date	Instrument ID
Sample Control	ISCO Sampler	GLS Teledyne	60-2954-00		Not Available	
Sample Control	ISCO Sampler	GLS Teledyne	60-2954-00		Not Available	
Sample Control	ISCO Sampler	603714001	3710		Not Available	
Sample Control	ISCO Sampler	603714001	3710		Not Available	
Sample Control	ISCO Sampler	GLS Teledyne	60-2954-00		Not Available	
Sample Control	pH Meter	Thermo Scientific	Orion 3Star 1219000	A11235	2010	FIELD01
Sample Control	pH Meter	Hach	Sens10N™+pH1	321113	2013	FIELD02
Sample Control	pH Meter	Thermo Scientific	Orion 3Star	002502	2011	FIELD04
Wetchem	Ammonia Probe	Orion	96-12		2005	Furnace01
Wetchem	BOD probe	Jenco			Not Available	
Wetchem	Conductivity Meter	VWR	21800-012	Q022545	2009	COND03
Wetchem	Conductivity/TDS Probe	Corning	M90	001253	Not Available	COND01
Wetchem	Conductivity/TDS Probe	Acument	AP75	943318	2013	COND04
Wetchem	Drying Oven	Lab Line			Not Available	Oven01
Wetchem	Drying Oven	Scientific Products	DX-61	194002	Not Available	Oven02
Wetchem	Drying Oven	Fisher	Isotemp Standard OB602G	2032100355237	2010	Oven06
Wetchem	Drying Oven	Fisher	Isotemp Standard OB702F	2153100457536	2010	Oven07
Wetchem	Drying Oven	Fisher	Isotemp Standard	613226-529	2013	Oven08
Wetchem	Fluoride Probe	Orion	96-09	9609BN	Not Available	
Wetchem	Incubator for BOD	VWR	2020	6003205	2002	102
Wetchem	Incubator for BOD	Fisher	307C	00037-090-00	2002	104
Wetchem	Ion Chromatograph	Dionex	CD 20	98060923	1996	IC03
Wetchem	Ion Chromatograph	Dionex	DX-100	94120366	1997	IC05
Wetchem	Ion Chromatograph	Dionex	LC 25	02050420	2005	IC07
Wetchem	Ion Chromatograph	Dionex	ICS-1000	03110585	2002	IC08
Wetchem	Ion Chromatograph	Dionex	LC 30	97040546	2002	IC09
Wetchem	Ion Chromatograph	Dionex	LC20	94010215	2006	IC11
Wetchem	Ion Chromatograph	Dionex	AD 25	01070608	2007	IC12
Wetchem	Ion Chromatograph	Dionex	LC25	03080195	2007	IC13
Wetchem	Ion Chromatograph	Dionex	CD25/IP25	04060626/0406036 3	2008	IC14

Document No.: IR-QAM Revision No.: 3 Effective Date: 06/20/2014 Page 132 of 179

Department	Instrument Type	Manufacturer	Model	Serial Number	Installation Date	Instrument ID
Wetchem	Ion Chromatograph	Metrohm	861/838	1861004003159/18 38001009124	2010	IC15
Wetchem	Ion Chromatograph	Metrohm	881	1881000007119	2010	IC16
Wetchem	Ion Chromatograph	Metrohm	761	NA	2010	IC17
Wetchem	Ion Chromatograph	Metrohm	881	1881000123101	2012	IC20
Wetchem	Ion Chromatograph	Metrohm	861	1861002008105	2013	IC21
Wetchem	Ion Chromatograph	Dionex	ICS-2000-TC	08010736	2013	IC22
Wetchem	Ion Chromatograph	Dionex	ICS-2000	04100753	2013	IC23
Wetchem	Ion Chromatograph	Dionex	ICS-2100	11021089	2014	IC24
Wetchem	Ion Chromatograph	Dionex	ICS-2100	11090596	2014	IC25
Wetchem	Ion Chromatograph (with UV/VIS detector)	Metrohm	881/887	15105/03140	2011	IC18
Wetchem	Ion Chromatograph/Mass Spectrometer	Metrohm (IC) / Agilent (MS)	LC30-1/LC110/IC800	1820023004102/U S34800214	2005	ICMS01
Wetchem	Ion Chromatograph/Mass Spectrometer	Metrohm (IC) / Agilent (MS)	761-SL / G1956B	1830002008183 / US42500764	2012	ICMS02
Wetchem	Lachat auto-analyzer	Lachat	QuickChem 8500 series 2	140100001626	2014	LACHAT01
Wetchem	Muffle Furnace	Fisher	Isotemp 630G	801N0001	Not Available	Oven03
Wetchem	mV Meter	Denver Instrument	Basic	13036	Not Available	pH06
Wetchem	mV Meter	Accumet	Model 25	C0021582	Not Available	pH10
Wetchem	mV Meter	Pinnacles Series	M530P	05470998	Not Available	pH14
Wetchem	pH Meter	Denver Instruments	UB-10	UB10107126	2008	pH09
Wetchem	pH Meter	Accumet	A15	AB92338994	Not Available	pH11
Wetchem	TOC Analyzer	O.I. Analytical	Solids	C905776109	2009	TOC01
Wetchem	TOC Analyzer	Shimadzu	5000A	33N01036A	1998	TOC02
Wetchem	TOC Analyzer	Tekmar- Dohrmann	Phoenix 8000	US02106006	2002	TOC03
Wetchem	TOC Analyzer	Shimadzu	VCSH	HS1104535257CS	2011	TOC04
Wetchem	UV/VS Spectrometer	Thermo Spectronic	Genesys20	3SGG06B0117	2002	SPEC01
Wetchem	UV/VS Spectrometer	Thermo Spectronic	Genesys20	3SGQ068003	2012	SPEC02

Document No.: IR-QAM

Revision No.: 3

Effective Date: 06/20/2014

Page 133 of 179

This page intentionally left blank

Document No.: IR-QAM Revision No.: 3 Effective Date: 06/20/2014 Page 134 of 179

Table 20-2. Example: Schedule of Routine Maintenance

Instrument	Procedure	Frequency
Graphite Furnace	Inspect graphite tube	Daily
(GFAA)	Inspect contact rings	Daily
	Clean windows	Daily
	Align lamp	Daily
Mercury Analyzer	Check tubing for wear	Daily
	Fill rinse tank with 10% HCl	Daily
	Fill reductant bottle with 10% Stannous Chloride	Daily
ICP	Check/replace pump tubing	Daily/as needed
	Check liquid argon supply Check fluid level in waste container	Daily Daily
	Check/clean/replace filters	Daily/as needed
	Check torch	Daily
	Clean torch and nebulizer	As needed
ICP/ MS	Check/replace pump tubing	Daily/as needed
	Inspect torch and injector cones	Daily
	Clean/replace ion lens	As needed
	Replace torch o-rings	As needed
	Check/replace gas filters	As needed
	Change rough pump oil Check chiller water level	As needed
UV-Vis	Clean sample holder	Weekly As required
Spectrophotometer	Precision check/alignment of flow cell	As required As required
	Wavelength verification check	Semi-annually
Gas	Bake trap (VOC only)	Daily
Chromatograph/Mass	Clean source	As needed
Spectrometer (GCMS)	Check/change vacuum pump oil	Annually, as needed
	Clean injectors; replace liners (SVOC only)	Daily
	Replace column	As needed
Gas Chromatograph	Clean cooling fan grills Change septum	Semiannually As needed
(GC)	Check gases	Daily
	Replace or clip column	As needed
	Clean injectors; replace liners	As needed
	Clean cooling fan grills	Semiannually
Electron Capture	Detector wipe test (Ni-63)	Semi-annually
Detector (ECD)	Detector cleaning	Sent out, as needed
Flame Ionization Detector (FID)	Detector cleaning	As required
Flame Photoionization Detector (FPD)	Clean and/or Replace Lamp	As required
Photoionization	Change O-rings	As required
Detector (PID)	Clean lamp window	As required

Document No.: IR-QAM Revision No.: 3 Effective Date: 06/20/2014 Page 135 of 179

Instrument	Procedure	Frequency
Ion Chromatograph (IC)	Replace column disks Change guard columns Check pump seals Replace tubing Replace suppressor Check fluid level in waste container Clean cooling fan grills	As required As required As required As required As required Daily Semiannually
Balances	Class "S" traceable weight check Clean pan and check if level Outside calibration service	Daily, when used Daily At least Annually
Conductivity Meter	0.01M KCl calibration Conductivity cell cleaning	Daily As required
Turbidimeter	Check light bulb Clean sample holder	Daily, when used Daily, when used
Deionized/Distilled Water	Daily conductivity check Check deionizer light Monitor for VOA's System cleaning Replace cartridge & large mixed bed resins	Daily Daily As required As required As required
Drying Ovens	Temperature monitoring Temperature adjustments	When used As required
Refrigerators/ Freezers	Temperature monitoring Temperature adjustment Defrosting/cleaning	Daily As required As required
pH/Specific Ion Meter	Calibration/check slope Clean electrode	Daily As required
BOD Incubator	Temperature monitoring Incubator cleaning	Daily As required
Centrifuge	Check brushes and bearings	As needed
Water baths	Temperature monitoring Water replaced	Daily Monthly or as needed
Automated Solvent Extraction units (ASE)	Check solvent reservoirs Check tubing	Daily Daily
TurboVaps	Check gas lines Check water level Calibrate temperature	Daily Daily Annually
Total Organic Carbon Analyzer	Check gas flow Check reagent reservoir levels Replace o-rings Check autosampler needle Replace scrubbers Replace catalyst	Daily Daily As needed Daily Annually As needed
Automated Analyzer	Clean sampler Check all tubing Clean detector Clean optics and cells	Daily Daily Daily Daily

Document No.: IR-QAM Revision No.: 3 Effective Date: 06/20/2014

Page 136 of 179

Instrument	Procedure	Frequency
Infrared Spectrophotometer (IR)	Clean lens/optimize	As needed
Flashpoint Apparatus	Check gas line for leaks	Daily
	Check stirrer speed	Annually
Rotators	Verify rotation speed	Annually

Effective Date: 06/20/2014

Page 137 of 179

SECTION 21

MEASUREMENT TRACEABILITY

21.1 OVERVIEW

Traceability of measurements shall be assured using a system of documentation, calibration, and analysis of reference standards. Laboratory equipment that are peripheral to analysis and whose calibration is not necessarily documented in a test method analysis or by analysis of a reference standard shall be subject to ongoing certifications of accuracy. At a minimum, these must include procedures for checking specifications of ancillary equipment: balances, thermometers, and Deionized and Reverse Osmosis water systems, automatic pipettes and other volumetric measuring devices. (Refer to Section 20.3.) With the exception of Class A Glassware and Glass microliter syringes, monthly accuracy checks are performed for all mechanical volumetric devices. Microsyringes are verified at least semi-annually or disposed after 6 months of use. Wherever possible, subsidiary or peripheral equipment is checked against standard equipment or standards that are traceable to national or international standards. Class A Glassware and Glass microliter syringes should be routinely inspected for chips, acid etching, or deformity (e.g., bent needle). If the Class A glassware or syringe is suspect, the accuracy of the glassware will be assessed prior to use.

21.2 <u>NIST-TRACEABLE WEIGHTS AND THERMOMETERS</u>

Reference standards of measurement shall be used for calibration only and for no other purpose, unless it can be shown that their performance as reference standards would not be invalidated.

For NIST-traceable weights and thermometers, the laboratory requires that all calibrations be conducted by a calibration laboratory accredited by A2LA, NVLAP, or another accreditation organization that is a signatory to an MRA of one or more of the following cooperations: ILAC or APLAC. A calibration certificate and scope of accreditation is kept on file at the laboratory. Refer to Section 20 for calibration of weights and thermometers.

21.3 REFERENCE STANDARDS / MATERIALS

Reference standards/materials, where commercially available, are traceable to certified reference materials. Commercially prepared reference standards, to the extent available, are purchased from vendors that are accredited to ISO Guide 34 and ISO/IEC Guide 17025. All reference standards from commercial vendors shall be accompanied with a certificate that includes at least the following information:

- Manufacturer
- Analytes or parameters calibrated
- Identification or lot number
- Calibration method

Effective Date: 06/20/2014 Page 138 of 179

- Concentration with associated uncertainties
- Purity

If a standard cannot be purchased from a vendor that supplies a Certificate of Analysis, the purity of the standard is documented by analysis. The receipt of all reference standards must be documented. Reference standards are labeled with a unique Standard Identification Number and expiration date. All documentation received with the reference standard is retained as a QC record and references the Standard Identification Number.

All reference, primary, and working standards/materials, whether commercially purchased or laboratory-prepared, must be checked regularly to ensure that the variability of the standard or material from the 'true' value does not exceed method requirements. The accuracy of calibration standards is checked by comparison with a standard from a second source. In cases where a second standard manufacturer is not available, a vendor-certified different lot is acceptable for use as a second source. The appropriate QC criteria for specific standards are defined in laboratory SOPs. In most cases, the analysis of an ICV or LCS, where there is no sample preparation, is used as the second source confirmation. These checks are generally performed as an integral part of the analysis method (e.g., calibration checks, LCS).

All standards and reference materials must be stored and handled according to manufacturer's recommendations in order to prevent contamination or deterioration. If the manufacturer did not provide a recommendation, the requirements in the specific analytical methods or laboratory SOPs must be followed. Refer to Corporate EH&S Document No. CW-E-M-001 for additional information. For safety requirements, refer to the same documents.

Standards and reference materials shall not be used after their expiration dates.

21.4 <u>DOCUMENTATION AND LABELING OF STANDARDS, REAGENTS, AND REFERENCE MATERIALS</u>

Reagents must be at a minimum the purity required in the test method. The date of reagent receipt and the expiration date are documented. The lots for most of the common solvents and acids are tested for acceptability prior to company-wide purchase. Refer to Corporate Quality Document No. CA-Q-S-001.

All manufacturer- or vendor-supplied Certificate of Analysis or Purity must be retained, stored appropriately, and readily available for use and inspection. These records are maintained in binders or other organized files stored within each department. Records must be kept of the date of receipt and date of expiration of standards, reagents, and reference materials. In addition, records of preparation of laboratory standards, reagents, and reference materials must be retained, stored appropriately, and be readily available for use and inspection. For detailed information on documentation and labeling, please refer to laboratory SOP No. IR-QA-STDCNTRL.

Commercial materials purchased for preparation of calibration solutions, spike solutions, etc., are usually accompanied with an assay certificate or the purity is noted on the label.

Effective Date: 06/20/2014

Page 139 of 179

If the assay purity is 96% or better, the weight provided by the vendor may be used without correction. If the assay purity is less than 96%, a correction will be made to concentrations applied to solutions prepared from the stock commercial material. Blended gas standard cylinders use a nominal concentration if the certified value is within +/- 15%, otherwise the certified value is used for the canister concentration.

- 21.4.1 Standards are logged into the LIMS and are assigned a unique identification number. The following information is typically recorded in the electronic database within the LIMS:
 - Standard ID
 - Description of standard
 - Department
 - Preparer's name
 - Final volume and number of vials prepared
 - Solvent type and lot number
 - Preparation date
 - Expiration date
 - Standard source type (stock or daughter)
 - Standard type (spike, surrogate, other)
 - Parent standard ID (if applicable)
 - Parent standard analyte concentration (if applicable)
 - Parent standard amount used (if applicable)
 - Component analytes
 - Final concentration of each analyte
 - Comments (e.g., recommended storage conditions)

Records are maintained electronically and/or in QA-controlled logbooks for standard and reference material preparation. These records show the traceability to purchased stocks or neat compounds. These records also include method of preparation, date of preparation, expiration date, and preparer's name or initials. Preparation procedures are provided in the laboratory SOPs.

- 21.4.2 All standards, reagents, and reference materials must be labeled in an unambiguous manner, at a minimum, with the following information:
 - Expiration date (include prep date for reagents)
 - Standard ID (specified from LIMS or as recorded in logbook)
 - Date of receipt and initials of analyst who received commercially purchased items or date of preparation and initials of analyst who prepared the laboratory-prepared items

Effective Date: 06/20/2014

Page 140 of 179

- Date opened (for multi-use containers, if applicable) and initials of analyst who opened the container
- Description of standard (if prepared at the laboratory)
- Concentration (if applicable)
- Special health/safety warnings, if applicable

Special health/safety warnings on original standard or reagent containers must be transferred to the containers of any laboratory-prepared standards or reagents.

All containers of prepared reagents must include an expiration date and an ID number to trace back to preparation.

Standard ID numbers must be traceable through associated logbooks, worksheets, and preparation/analytical batch records.

All reagents and standards must be stored in accordance to the following priority: 1) with the manufacturer's recommendations; 2) with requirements in the specific analytical methods as specified in the laboratory SOP.

Document No.: IR-QAM

Revision No.: 3 Effective Date: 06/20/2014

Page 141 of 179

SECTION 22

SAMPLING

22.1 OVERVIEW

The laboratory provides sampling services. Sampling procedures are described in laboratory SOP No. IR-SC-FIELD. The laboratory also supplies samplers with the necessary coolers, sample containers, sample labels, custody seals, COC forms, and packing materials required to properly pack and ship samples to the laboratory.

22.2 SAMPLING CONTAINERS

The laboratory offers clean sampling containers for use by clients. These containers are either obtained from reputable container manufacturers and meet EPA specifications as required. Certificates of cleanliness provided by the supplier are maintained at the laboratory. Alternatively, the certificates may be maintained by the supplier and available to the laboratory on-line.

22.2.1 Preservatives

Upon request, preservatives are provided to the client in pre-cleaned sampling containers. In some cases, containers may be purchased pre-preserved from the container supplier. Whether prepared by the laboratory or bought pre-preserved, the grades of the preservatives are, at a minimum:

- Hydrochloric Acid Reagent ACS (Certified VOA Free) or equivalent
- Methanol Purge and Trap grade
- Nitric Acid Instra-Analyzed or equivalent
- Sodium Bisulfate ACS Grade or equivalent
- Sodium Hydroxide Instra-Analyzed or equivalent
- Sulfuric Acid Instra-Analyzed or equivalent
- Sodium Thiosulfate ACS Grade or equivalent

22.3 <u>DEFINITION OF HOLDING TIME</u>

The date and time of sampling documented on the COC form establishes the start (day and time zero) of the sample holding time. As a general rule, when the maximum

Effective Date: 06/20/2014

Page 142 of 179

allowable holding time is expressed in "days" (e.g., 14 days, 28 days), the holding time is based on calendar day measured. Holding time expressed in "hours" (e.g., 6 hours, 24 hours, etc.) is measured from date and time zero. The first day of holding time ends twenty-four hours after sampling. Holding times for analysis include any necessary reanalysis.

22.4 SAMPLING CONTAINERS, PRESERVATION REQUIREMENTS, HOLDING TIMES

The preservation and holding time criteria specified in the laboratory SOPs are derived from the source documents for the methods. If method-required holding time or preservation requirements (as defined in the laboratory SOP) are not met, the results will be qualified and explained in an NCM. As soon as possible or "ASAP" is an EPA designation for tests for which rapid analysis is advised, but for which neither EPA nor the laboratory have a basis for a holding time.

22.5 SAMPLE ALIQUOTS / SUB-SAMPLING

Taking a representative sub-sample from a container is necessary to ensure that the analytical results are representative of the sample collected in the field. The size of the sample container and the quantity of sample fitted within the container need consideration when sub-sampling for sample preparation. It is the laboratory's responsibility to take a representative sub-sample or aliquot of the sample provided for analysis.

Analysts should handle each sample as if it is potentially dangerous. Personal protective equipment, at a minimum, must be worn when preparing aliquots for analysis.

Guidelines on taking sample aliquots and sub-sampling are defined in laboratory SOP No. IR-QA-SUBSAMP.

Document No.: IR-QAM

Revision No.: 3 Effective Date: 06/20/2014

Page 143 of 179

SECTION 23

HANDLING OF SAMPLES

23.1 CHAIN OF CUSTODY

Sample management procedures at the laboratory ensure that sample integrity and custody are maintained and documented from sampling/receipt through disposal. The COC form is the written documented history of any sample and is initiated when sampling containers are sent to the field, or at the time of sampling. This form is completed by the sampling personnel and accompanies the samples to the laboratory, where it is received and stored under the laboratory's custody. The purpose of the COC form is to provide a legal written record of the handling of samples from the time of collection until they are received at the laboratory. It also serves as the primary written request for analyses from the client to the laboratory. The COC form acts as a purchase order for analytical services when no other contractual agreement is in effect. An example of a COC form may be found in Figure 23-1.

23.1.1 <u>Field Documentation</u>

The information the sampler needs to provide, at the time of sampling, on the container label are:

- Sample identification
- · Date and time of sampling
- Preservative

During the sampling process, the COC form is completed and must be legible. This form includes information such as:

- Client name, address, phone number, and fax number (if available)
- Project name and/or number
- Sample identification
- Date, time, and location of sampling
- Sample collector name
- Matrix description
- Container description
- Total number of each type of container
- Preservatives used
- Analysis requested
- Requested TAT
- Any special instructions
- Purchase Order number or billing information (e.g., quote number), if

Effective Date: 06/20/2014 Page 144 of 179

available

• Date and time that each person received or relinquished the sample(s), including their signed name.

When the sampling personnel delivers the samples directly to TestAmerica personnel, the samples are stored in a cooler with ice, as applicable, and remain solely in the possession of the client's field technician (or sampler) until the samples are delivered to the laboratory personnel. The sample collector must assure that each container is in his/her physical possession or in his/her view at all times, or stored in such a place and manner to preclude tampering. The field technician relinquishes the samples in writing on the COC form to the Sample Control personnel at the laboratory or to a TestAmerica courier.

When the sampling personnel delivers the samples through a common carrier (e.g., FedEx and UPS), the COC relinquished date/time is completed by the sampling personnel and samples are released to the carrier. Samples are only considered to be received by the laboratory when personnel at the fixed laboratory facility have physical contact with the samples.

Note: Independent couriers like FedEX and UPS are not required to sign the COC form. The COC is usually kept in the sealed sample cooler. Receipt information from these couriers is recorded in the Project Receipt Checklist (see Figure 23-3); tracking numbers are recorded for all receipts each date.

23.1.2 Legal / Evidentiary COC

If samples are identified for legal/evidentiary purposes on the COC, Sample Control personnel, at login, will complete the custody seal, retain the shipping record with the COC, and initiate an internal COC for laboratory use by analysts and a sample disposal record.

23.2 SAMPLE RECEIPT

Samples are received at the laboratory by designated sample receiving personnel and a unique laboratory project identification number is assigned. Each sample container shall be assigned a unique sample identification number that is cross-referenced to the client identification number such that traceability of test samples is unambiguous and documented. Each sample container is affixed with a durable sample identification label. Sample acceptance, receipt, tracking, and storage procedures are summarized in the following sections and are discussed in detail in laboratory SOP No. IR-SC-LOGIN.

23.2.1 <u>Laboratory Receipt</u>

When samples arrive at the laboratory, Sample Receiving personnel inspect the coolers and samples. The integrity of each sample must be determined by comparing sample labels or tags with the COC and by visual checks of the container for possible damage. Any nonconformance, irregularity, or

Effective Date: 06/20/2014

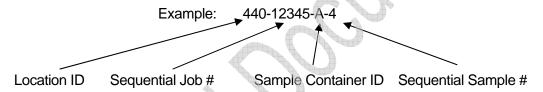
Page 145 of 179

compromised sample receipt must be documented in the NCM program in the LIMS and brought to the immediate attention of the client. The COC, shipping documents, documentation of any nonconformance, irregularity, or compromised sample receipt, record of client contact, and resulting instructions become part of the project record.

23.2.1.1 Unique Sample Identification

All samples that are processed through the laboratory receive a unique sample identification to ensure that there can be no confusion regarding the identity of such samples at any time.

Using the LIMS, the laboratory assigns a unique identification code (i.e., Job) to a particular project/job occurrence. Each client sample is also identified by association with the Job and a unique sequential sample number.



The above example represents the complete Sample ID for the first container of the fourth sample received for Job 440-12345. The Job code includes the Location ID ('440' for the Irvine laboratory) and a sequential number.

With this system, a client sample can be tracked throughout the laboratory in every step from receipt to disposal.

23.3 SAMPLE ACCEPTANCE POLICY

The laboratory has a written Sample Acceptance Policy (Figure 23-2) that clearly outlines the circumstances under which samples shall be accepted or rejected. These include:

- COC filled out completely
- Samples properly labeled
 - Proper sample containers with adequate volume for the analysis and necessary QC
- Samples preserved according to the requirements of the requested analytical method
- Sample holding time adhered to

The PM will be notified if any sample is received in damaged condition.

Data from samples that do not meet these criteria are flagged and the nature of the variation from policy is defined. Sample Control personnel shall include this copy with

Document No.: IR-QAM Revision No.: 3 Effective Date: 06/20/2014

Page 146 of 179

the sample container shipment to the client or the PM may e-mail the client a copy during project setup (prior to shipment of samples to the laboratory).

Once sample acceptance is verified, the samples are logged into the LIMS according to laboratory SOP No. IR-SC-LOGIN.

23.4 SAMPLE STORAGE

In order to avoid deterioration, contamination, or damage to a sample during storage and handling, from the time of receipt until all analyses are complete, samples are stored in an organized manner in refrigerators or freezers suitable for the sample matrix (for analyses requiring thermal preservation) or in protected locations like secured shelvings in the sample receiving area for acid-preserved water containers requiring only metals analysis. In addition, samples to be analyzed for volatile organic parameters are stored in separate refrigerators designated for volatile organic parameters only. Samples are never to be stored with reagents, standards, or materials that may create contamination.

To ensure the integrity of the samples during storage, refrigerator blanks are maintained in the volatile sample refrigerators and analyzed every two weeks.

Analysts and technicians retrieve the sample container allocated to their analysis from the designated refrigerator, analyze the sample, and return the remaining sample or empty container to the refrigerator from which it originally came. All unused portions of samples, including empty sample containers, are returned to the Sample Control area. All samples are kept in the refrigerators for two to four weeks after analysis, which meets or exceeds most sample holding times. After two to four weeks, the samples are moved to dry room temperature Sample Archive area, where they are stored for an additional two to four weeks before they are disposed. This four to eight week holding period allows samples to be checked if a discrepancy or question arises. Special arrangements may be made to store samples for longer periods of time. This extended holding period allows additional metal analyses to be performed on the archived sample and assists clients in dealing with legal matters or regulatory issues.

Access to the laboratory is controlled such that sample storage need not be locked at all times, unless a project specifically demands it. Samples are accessible to laboratory personnel only. Visitors to the laboratory are prohibited from entering the refrigerator and laboratory areas, unless accompanied by an employee of TestAmerica.

23.5 HAZARDOUS SAMPLES AND FOREIGN SOILS

To minimize exposure to personnel and to avoid potential accidents, hazardous and foreign soil samples are stored in an isolated area designated for hazardous waste only. For any sample that is known to be hazardous at the time of receipt, the Sample Control personnel handling wastes clearly marks the sample with a red stamp, stamped on the sample label reading "HAZARDOUS" or "FOREIGN SOIL," and places it in a colored and/or marked bag for easy identification. The Sample Control personnel handling wastes must completely fill out the Hazardous & Quarantine/Foreign Soil – Drum for Incineration Sample Notice (see Figure 23-4) and include a copy with the original COC

Document No.: IR-QAM Revision No.: 3 Effective Date: 06/20/2014

Page 147 of 179

and other sample receipt records that will be submitted to the PM. The original is retained by the Sample Control personnel handling wastes.

If after completion of analysis the analyst has determined a sample to be hazardous (based on action limits that are exceeded, as set up in the LIMS), the analyst will notify the Sample Control personnel handling wastes and submit to that personnel the original of the completed notification form (Figure 23-4) and a copy to the PM for archiving with the job records.

All hazardous samples are either returned to the client or disposed appropriately through a hazardous waste disposal firm that lab-packs all hazardous samples and removes them from the laboratory. Foreign soil samples are sent out for incineration by a USDA-approved waste disposal facility.

23.6 SAMPLE SHIPPING

In the event that the laboratory needs to ship samples, the samples are placed in coolers with enough ice to ensure the samples remain just above freezing and at or below 6.0°C during transit. The samples are carefully surrounded by packing material to avoid breakage (yet maintain appropriate temperature). A trip blank is enclosed for those samples requiring water/solid volatile organic analyses (see Note). The COC form is signed by Sample Control and is attached to the shipping paperwork. Samples are generally shipped overnight express or hand-delivered by a TestAmerica courier to maintain sample integrity. All personnel involved with shipping and receiving samples must be trained to maintain the proper COC documentation and to keep the samples intact and on ice, if needed. Corporate EH&S Document No. CW-E-M-001 contains additional shipping requirements.

Note: If a client does not request trip blank analysis on the COC or other paperwork, the laboratory will not analyze the trip blanks that were supplied. However, in the interest of good client service, the laboratory will advise the client at the time of sample receipt that it was noted that they did not request analysis of the trip blank, and that the laboratory is providing the notification to verify that they are not inadvertently omitting a key part of regulatory compliance testing.

23.7 SAMPLE DISPOSAL

Samples should be retained for a minimum of 30 days after the project report is sent, however, provisions may be made for earlier disposal of samples once the holding time is exceeded. Some samples are required to be held for longer periods based on regulatory or client requirements (e.g., 60 days after project report is sent). The laboratory must follow the longer sample retention requirements, where required by regulation or client agreement. Several possibilities for sample disposal exist: the sample may be used up completely during analysis, the sample may be returned to the customer or location of sampling for disposal, or the sample may be disposed of in accordance with laboratory SOP No. IR-EHS-WASTE. All procedures in the laboratory EH&S Manual are followed during disposal. Samples are normally maintained in the laboratory no longer than two months from receipt, unless otherwise requested. Unused

Effective Date: 06/20/2014

Page 148 of 179


portions of samples found or suspected to be hazardous according to state or federal guidelines may be returned to the client upon completion of the analytical work.

If a sample is part of a known litigation, the affected legal authority, sample data user, and/or submitter of the sample must participate in the decision about the sample's disposal. All documentation and correspondence concerning the disposal decision process must be kept on file. Pertinent information includes the date of disposal, nature of disposal (such as sample depletion, hazardous waste facility disposal, and return to client), and names of individuals who conducted the arrangements and physically completed the task. The laboratory will remove or deface sample labels prior to disposal, unless this is accomplished through the disposal method (e.g., samples are incinerated). A waste disposal record should be completed.

Document No.: IR-QAM Revision No.: 3 Effective Date: 06/20/2014 Page 149 of 179

Figure 23-1.

Example - Chain of Custody



Document No.: IR-QAM Revision No.: 3 Effective Date: 06/20/2014

Page 150 of 179

Figure 23-2.

Example - Sample Acceptance Policy



TestAmerica Sample Acceptance Policy

All incoming work will be evaluated against the criteria listed below. Where applicable, data from any samples that do not meet the criteria listed below will be noted on the laboratory report defining the nature and substance of the variation. In addition the client will be notified either by telephone, fax or e-mail ASAP after the receipt of the samples.

Per State and/or Federal Regulation, the client is responsible to ensure that samples are shipped in accordance with DOT/IATA requirements, and that radioactive materials may only be delivered to licensed facilities. Any samples containing (or suspected to contain) Source Byproduct, or Special Nuclear Material as defined by 10 CFR should be delivered directly to facilities licensed to handle such radioactive material. Natural material or ores containing naturally occurring radionuclides may be delivered to any TestAmerica facility or courier as long as the activity concentration of the material does not exceed 270 pCi/g alpha or 2700 pCi/g beta (49 CFR Part 173).

- Samples must arrive with labels intact with a Chain of Custody filled out completely. The following information must be recorded.
 - > Client name, address, phone number and fax number (if available)
 - Project name and/or number
 - The sample identification
 - > Date, time and location of sampling
 - > The collectors name
 - > The matrix description
 - > The container description
 - > The total number of each type of container
 - Preservatives used
 - > Analysis requested
 - > Requested turnaround time (TAT)
 - > Any special instructions
 - > Purchase Order number or billing information (e.g. quote number) if available
 - > The date and time each person received or relinquished the sample(s), including their signed name.
 - The date and time of receipt must be recorded between the last person to relinquish the samples and the person who receives the samples in the lab, and they must be exactly the same.
 - Information must be legible
- 2) Samples must be properly labeled.
 - Use durable labels (labels provided by TestAmerica are preferred)
 - > Include a unique identification number
 - Include sampling date and time & sampler ID
 - > Include preservative used.
 - Use indelible ink
 - Information must be legible
- Proper sample containers with adequate volume for the analysis and necessary QC are required for each analysis requested. See TA Sample Container Guide.
- 4) Samples must be preserved according to the requirements of the requested analytical method (See TA Sample Container Guide). Most analytical methods require chilling samples

Continued on other side.

17461 Derian Ave., Suite 100, Irvine, CA 92606 (949) 261-1022 FAX (949) 261-1228

Document No.: IR-QAM Revision No.: 3 Effective Date: 06/20/2014

Page 151 of 179

to 4°C (other than water samples for metals analysis and samples for air analysis). For these methods, the criteria are met if the samples are chilled to below 6°C and above freezing (0°C). For methods with other temperature criteria (e.g. some bacteriological methods require \leq 10°C), the samples must arrive within \pm 2° C of the required temperature or within the method specified range. Note: Samples that are hand-delivered to the laboratory immediately after collection may not have had time to cool sufficiently. In this case the samples will be considered acceptable as long as there is evidence that the chilling process has begun (arrival on ice).

Chemical preservation (pH) will be verified at the time of analysis and the project manager will be notified immediately if there is a discrepancy. If analyses will still be reported, all affected results will be flagged to indicate improper preservation.

5) Sample Holding Times

- TestAmerica will make every effort to analyze samples within the regulatory holding time. Samples must be received in the laboratory with enough time to perform the sample analysis. Except for short holding time samples (< 72hr HT) sample must be received with at least 48 hrs (working days) remaining on the holding time for us to ensure analysis.</p>
- Analyses that are designated as "field" analyses (pH, Dissolved Oxygen, Residual Chlorine, and Redox Potential) should be analyzed within 15 minutes. Dissolved Metals samples should be filtered in the field within 15 minutes. Dissolved Sulfide samples should be flocculated in the field within 15 minutes. The actual times of all "field" sample analyses are noted on the "Short Hold Time Detail Report" in the final report. If the analysis is performed at the laboratory, the data will be flagged on the final report with an 'HF' to indicate holding time is 15 minutes.
- 6) All samples submitted for Volatile Organic analyses should have a Trip Blank submitted at the same time. TestAmerica will supply a blank with the bottle order.
- The project manager will be notified if any sample is received in damaged condition TestAmerica will request that a sample be resubmitted for analysis.
- 8) Recommendations for packing samples for shipment.
 - > Pack samples in "wet" Ice rather than "Blue" ice packs.
 - Soil samples should be placed in plastic zip-lock bags. The containers often have dirt around the top and do not seal very well and are prone to intrusion from the water from melted ice.
 - Water samples would be best if wrapped with bubble-wrap or paper (newspaper, or paper towels work) and then placed in plastic zip-lock bags.
 - Fill extra cooler space with bubble wrap.

G:\FORMS\SampleControl\Sample Acceptance Policy 6-20-2014.doc

Updated June 20, 2014

Document No.: IR-QAM Revision No.: 3 Effective Date: 06/20/2014 Page 152 of 179

Figure 23-3.

Example - Project Receipt Checklist

	Received/Opened On Date/Time: / / :	LIMS JOB #: -
Deliver	ed by TA-Courier Fed Ex Client UPS Other	LIMS JOB #:
	g Number(s):	
IR Ther	mometer ID#: Correction Factor (CF):(must be <0.5	50.00
A Doa	s COC or sample appearance indicate "product" or otherwise	(circle answer) YES (NCM) NO
	ardous matrix?	I ES (NCM) - NO
B. Are t	here any SHORT HOLDS RUSHES (≤48HR) – indicated on C? STANDARD	CIRCLE ONE
	Around Time Requested: SAME DAY – 24-HOUR – 48-	
	- 72-HOUR - STANDARD ustody labels present? COOLER(S) - SAMPLE(S)	YES (Intact/Compromised) - NO
1.	Cooler and samples appear to be uncompromised and not tampered	
**	with	YES NO (NCM) N/A
2.	Samples were received on ice	YES - NO (NCM) N/A
3.	Cooler temp is: Uncorrected: Corrected:	
4.	Is temperature acceptable? ✓ Was a Temp Blank receivedYESNO-(temp taken from sample	YES NO (NCM) N/A
	container)	
5.	Temperature is recorded on both PRC and COC (raw and corrected temps)	YES NO (NCM) N/A
6.	COC is present	YES NO (NCM) N/A
	COC is filled out in ink and legible	YES NO (NCM) N/A
	COC is filled out with pertinent information (signatures, contacts, etc.)	YES NO (NCM) N/A
9.	Field Sampler's name is present on COC	YES NO (NCM) N/A
Logetify	that I received the cooler(s) and answered questions A,B,C & 1-9:	
Initia	Is Date NCM # (if written)	
Section	2 - Cooler Breakdown	
10.	There are no discussed in between containing and an although	
1.1	There are no discrepancies between containers received and the COC	YES NO (NCM) N/A
11.	Samples are within Holding Time	YES NO (NCM) N/A YES NO (NCM) N/A
12.	Samples are within Holding Time	YES NO (NCM) N/A
12. 13.	Samples are within Holding Time Samples have legible labels	YES NO (NCM) N/A YES NO (NCM) N/A
12. 13. 14.	Samples are within Holding Time Samples have legible labels Containers are intact (not broken or leaking)	YES NO (NCM) N/A YES NO (NCM) N/A YES NO (NCM) N/A
12. 13. 14. 15.	Samples are within Holding Time Samples have legible labels Containers are intact (not broken or leaking) Sample collection dates times are provided Appropriate sample containers are supplied Sample bottles are adequately filled	YES NO (NCM) N/A YES NO (NCM) N/A YES NO (NCM) N/A YES NO (NCM) N/A
12. 13. 14. 15. 16.	Samples are within Holding Time Samples have legible labels Containers are intact (not broken or leaking) Sample collection dates times are provided Appropriate sample containers are supplied Sample bottles are adequately filled Sample preservation is Verified	YES NO (NCM) N/A
12. 13. 14. 15. 16.	Samples are within Holding Time Samples have legible labels Containers are intact (not broken or leaking) Sample collection dates times are provided Appropriate sample containers are supplied Sample bottles are adequately filled Sample preservation is Verified There is sufficient volume for all requested analyses, including	YES NO (NCM) N/A
12. 13. 14. 15. 16. 17.	Samples are within Holding Time Samples have legible labels Containers are intact (not broken or leaking) Sample collection dates times are provided Appropriate sample containers are supplied Sample bottles are adequately filled Sample preservation is Verified There is sufficient volume for all requested analyses, including requested MS/MSDs	YES NO (NCM) N/A
12. 13. 14. 15. 16. 17. 18.	Samples are within Holding Time Samples have legible labels Containers are intact (not broken or leaking) Sample collection dates times are provided Appropriate sample containers are supplied Sample bottles are adequately filled Sample preservation is Verified There is sufficient volume for all requested analyses, including requested MS/MSDs Containers requiring zero-headspace have <"pea-sized"(~1/4" or 6mm) bubble	YES NO (NCM) N/A
12. 13. 14. 15. 16. 17. 18.	Samples are within Holding Time Samples have legible labels Containers are intact (not broken or leaking) Sample collection dates times are provided Appropriate sample containers are supplied Sample bottles are adequately filled Sample preservation is Verified There is sufficient volume for all requested analyses, including requested MS/MSDs	YES NO (NCM) N/A
12. 13. 14. 15. 16. 17. 18. 19. 20. 21.	Samples are within Holding Time Samples have legible labels Containers are intact (not broken or leaking) Sample collection dates times are provided Appropriate sample containers are supplied Sample bottles are adequately filled Sample preservation is Verified There is sufficient volume for all requested analyses, including requested MS/MSDs Containers requiring zero-headspace have <"pea-sized"(~1/4" or 6mm) bubble Multiphasic samples are not present Samples do not require splitting or compositing	YES NO (NCM) N/A
12. 13. 14. 15. 16. 17. 18. 19. 20. 21.	Samples are within Holding Time Samples have legible labels Containers are intact (not broken or leaking) Sample collection dates times are provided Appropriate sample containers are supplied Sample bottles are adequately filled Sample preservation is Verified There is sufficient volume for all requested analyses, including requested MS/MSDs Containers requiring zero-headspace have <"pea-sized"(~1/4" or 6mm) bubble Multiphasic samples are not present Samples do not require splitting or compositing Residual chlorine checked	YES NO (NCM) N/A
12. 13. 14. 15. 16. 17. 18. 19. 20. 21.	Samples are within Holding Time Samples have legible labels Containers are intact (not broken or leaking) Sample collection dates times are provided Appropriate sample containers are supplied Sample bottles are adequately filled Sample preservation is Verified There is sufficient volume for all requested analyses, including requested MS/MSDs Containers requiring zero-headspace have <"pea-sized"(~1/4" or 6mm) bubble Multiphasic samples are not present Samples do not require splitting or compositing Residual chlorine checked Number of containers in cooler:	YES NO (NCM) N/A
12. 13. 14. 15. 16. 17. 18. 19. 20. 21. 22. 23. 24.	Samples are within Holding Time Samples have legible labels Containers are intact (not broken or leaking) Sample collection dates times are provided Appropriate sample containers are supplied Sample bottles are adequately filled Sample preservation is Verified There is sufficient volume for all requested analyses, including requested MS/MSDs Containers requiring zero-headspace have <pre>pea-sized*(~1/4** or 6mm)</pre> bubble Multiphasic samples are not present Samples do not require splitting or compositing Residual chlorine checked Number of containers in cooler: Does # of containers in cooler agree with # of containers on COC?	YES NO (NCM) N/A
12. 13. 14. 15. 16. 17. 18. 19. 20. 21. 22. 23. 24.	Samples are within Holding Time Samples have legible labels Containers are intact (not broken or leaking) Sample collection dates times are provided Appropriate sample containers are supplied Sample bottles are adequately filled Sample preservation is Verified There is sufficient volume for all requested analyses, including requested MS/MSDs Containers requiring zero-headspace have <"pea-sized"(~1/4" or 6mm) bubble Multiphasic samples are not present Samples do not require splitting or compositing Residual chlorine checked Number of containers in cooler: Does # of containers in cooler agree with # of containers on COC? Were VOA vials received?	YES NO (NCM) N/A
12. 13. 14. 15. 16. 17. 18. 19. 20. 21. 22. 23. 24.	Samples are within Holding Time Samples have legible labels Containers are intact (not broken or leaking) Sample collection dates times are provided Appropriate sample containers are supplied Sample bottles are adequately filled Sample preservation is Verified There is sufficient volume for all requested analyses, including requested MS/MSDs Containers requiring zero-headspace have <"pea-sized"(~1/4" or 6mm) bubble Multiphasic samples are not present Samples do not require splitting or compositing Residual chlorine checked Number of containers in cooler: Does # of containers in cooler agree with # of containers on COC? Were VOA vials received? Were Encores or Terracores received?	YES NO (NCM) N/A
12. 13. 14. 15. 16. 17. 18. 19. 20. 21. 22. 23. 24. 25.	Samples are within Holding Time Samples have legible labels Containers are intact (not broken or leaking) Sample collection dates times are provided Appropriate sample containers are supplied Sample bottles are adequately filled Sample preservation is Verified There is sufficient volume for all requested analyses, including requested MS/MSDs Containers requiring zero-headspace have <pre>pea-sized*(~1/4** or 6mm)</pre> bubble Multiphasic samples are not present Samples do not require splitting or compositing Residual chlorine checked Number of containers in cooler: Does # of containers in cooler agree with # of containers on COC? Were VOA vials received? Were Encores or Terracores received? ✓ IF YES, what date and time were they placed in freezer	YES NO (NCM) N/A
12. 13. 14. 15. 16. 17. 18. 19. 20. 21. 22. 23. 24. 25.	Samples are within Holding Time Samples have legible labels Containers are intact (not broken or leaking) Sample collection dates times are provided Appropriate sample containers are supplied Sample bottles are adequately filled Sample preservation is Verified There is sufficient volume for all requested analyses, including requested MS/MSDs Containers requiring zero-headspace have <"pea-sized"(~1/4" or 6mm) bubble Multiphasic samples are not present Samples do not require splitting or compositing Residual chlorine checked Number of containers in cooler: Does # of containers in cooler agree with # of containers on COC? Were VOA vials received? Were Encores or Terracores received?	YES NO (NCM) N/A
12. 13. 14. 15. 16. 17. 18. 19. 20. 21. 22. 23. 24. 25. 26.	Samples are within Holding Time Samples have legible labels Containers are intact (not broken or leaking) Sample collection dates times are provided Appropriate sample containers are supplied Sample bottles are adequately filled Sample preservation is Verified There is sufficient volume for all requested analyses, including requested MS/MSDs Containers requiring zero-headspace have <pre>pea-sized*(~1/4** or 6mm)</pre> bubble Multiphasic samples are not present Samples do not require splitting or compositing Residual chlorine checked Number of containers in cooler: Does # of containers in cooler agree with # of containers on COC? Were VOA vials received? Were Encores or Terracores received? ✓ IF YES, what date and time were they placed in freezer	YES NO (NCM) N/A
12. 13. 14. 15. 16. 17. 18. 19. 20. 21. 22. 23. 24. 25. 26.	Samples are within Holding Time Samples have legible labels Containers are intact (not broken or leaking) Sample collection dates times are provided Appropriate sample containers are supplied Sample bottles are adequately filled Sample preservation is Verified There is sufficient volume for all requested analyses, including requested MS/MSDs Containers requiring zero-headspace have <"pea-sized"(~1/4" or 6mm) bubble Multiphasic samples are not present Samples do not require splitting or compositing Residual chlorine checked Number of containers in cooler: Does # of containers in cooler agree with # of containers on COC? Were VOA vials received? Were Encores or Terracores received? ✓ IF YES, what date and time were they placed in freezer — that I unloaded the cooler and answered questions 10-27;	YES NO (NCM) N/A
12. 13. 14. 15. 16. 17. 18. 19. 20. 21. 22. 23. 24. 25. 26. 27. **I certifity**	Samples are within Holding Time Samples have legible labels Containers are intact (not broken or leaking) Sample collection dates times are provided Appropriate sample containers are supplied Sample bottles are adequately filled Sample preservation is Verified There is sufficient volume for all requested analyses, including requested MS/MSDs Containers requiring zero-headspace have <"pea-sized"(~1/4" or 6mm) bubble Multiphasic samples are not present Samples do not require splitting or compositing Residual chlorine checked Number of containers in cooler: Does # of containers in cooler agree with # of containers on COC? Were VOA vials received? Were Encores or Terracores received? ✓ IF YES, what date and time were they placed in freezer — what I unloaded the cooler and answered questions 10-27;	YES NO (NCM) N/A
12. 13. 14. 15. 16. 17. 18. 19. 20. 21. 22. 23. 24. 25. 26. 27. **Locatiff** **Location** Section**	Samples are within Holding Time Samples have legible labels Containers are intact (not broken or leaking) Sample collection dates times are provided Appropriate sample containers are supplied Sample bottles are adequately filled Sample preservation is Verified There is sufficient volume for all requested analyses, including requested MS/MSDs Containers requiring zero-headspace have <"pea-sized"(~1/4" or 6mm) bubble Multiphasic samples are not present Samples do not require splitting or compositing Residual chlorine checked Number of containers in cooler: Does # of containers in cooler agree with # of containers on COC? Were VOA vials received? Were Encores or Terracores received? ✓ IF YES, what date and time were they placed in freezer Were Trip Blank(s) received? **That I unloaded the cooler and answered questions 10-27: **That I unloaded the cooler and answered questions 10-27:	YES NO (NCM) N/A

Document No.: IR-QAM
Revision No.: 3
Effective Date: 06/20/2014

Page 153 of 179

Figure 23-4.

Example - Hazardous & Quarantine/Foreign Soil - Drum for Incineration Sample Notice

		S & QUARANTI	ì	K
		RUM FOR INCIN SAMPLE NOTIC		
		AIIII LL NOTIO	Date:	
С	LIENT:		LOG NO:	
Р	ROJECT ID NO:		MATRIX	
_	Sample Potentially Ha	zardous		
-	Sample Hazardous			
_	Sample From Foreign	Soil (Mexico, Canada, Hawaii, e	HAZARD (Compound &	
	AWIFLE ID	CONTAINER TIPE	Result)	ā
_				
				č
				3
1				
	ATE ARCHIVED:		Initials	8
(S	Sample placed on hazardous shelves)			ì
	ATE DISPOSED: On the date samples are removed for his	azardous sample disposal, please date 8	Initials A return this form to Sample Control)	e e e e e e e e e e e e e e e e e e e
		G:\Depts\QU	JALITY/FORMS\SampleControl\HazSample (2/02/09)	

Effective Date: 06/20/2014 Page 154 of 179

SECTION 24

ASSURING THE QUALITY OF TEST RESULTS

24.1 OVERVIEW

In order to assure our clients of the validity of their data, the laboratory continuously evaluates the quality of the analytical process. The analytical process is controlled not only by instrument calibration as discussed in Section 20, but also by routine process QC measurements (e.g., blanks, LCS, MS, sample duplicates, surrogates, and internal standards). These QC checks are performed as required by the method or regulations to assess precision and accuracy. QC samples are to be treated in the exact same manner as the associated field samples being tested. In addition to the routine process QC samples, PT samples (concentrations unknown to laboratory) are analyzed to help ensure laboratory performance.

24.2 CONTROLS

Sample preparation or pre-treatment is commonly required before analysis. Typical preparation steps include homogenization, grinding, solvent extraction, sonication, acid digestion, distillation, reflux, evaporation, drying, and ashing. During these pre-treatment steps, samples are arranged into discreet manageable groups referred to as preparation (prep) batches. Prep batches provide a means to control variability in sample treatment. Control samples are added to each prep batch to monitor method performance and are processed through the entire analytical procedure with investigative/field samples.

24.3 NEGATIVE CONTROLS

Table 24-1. Example – Negative Controls

Control Type	Details
Method Blank	They are used to assess preparation and analysis for possible contamination during the preparation and processing steps.
	The specific frequency of use for method blanks during the analytical sequence is defined in the specific SOP for each analysis. Generally, it is one for each batch of samples; not to exceed 20 environmental samples.
446	The method blank is prepared from a clean matrix similar to that of the associated samples that is free from target analytes (e.g., reagent water, Ottawa sand, glass beads, etc.) and is processed along with and under the same conditions as the associated samples.
	The method blank goes through all of the steps of the process (including as necessary: filtration, clean-ups, etc.).
	Re-analyze or qualify associated sample results when the concentration of a targeted analyte in the method blank is at or above the RL, as established by the method or by regulation, AND is greater than 1/10 of the amount measured in the sample.
Calibration Blanks	They are prepared and analyzed along with calibration standards, where applicable. They are prepared using the same reagents that are used to prepare the standards. In some analyses, the calibration blank may be included in the calibration curve.

Document No.: IR-QAM Revision No.: 3 Effective Date: 06/20/2014 Page 155 of 179

Control Type	Details
Instrument Blanks	They are blank reagents or reagent water that may be processed during an analytical sequence in order to assess contamination in the analytical system. In general, instrument blanks are used to differentiate between contamination caused by the analytical system and that caused by the sample handling or sample preparation process. Instrument blanks may also be inserted throughout the analytical sequence to minimize the effect of carryover from samples with high analyte content.
Trip Blank ¹	They are required to be submitted by the client with each shipment of samples requiring aqueous volatiles analyses (or as specified in the client's project plan). A trip blank may be purchased (certified-clean) or is prepared by the laboratory by filling a clean container with pure deionized water that has been purged to remove any volatile compounds. Appropriate preservatives are also added to the container. The trip blank is sent with the bottle order and is intended to reflect the environment that the containers are subjected to throughout shipping and handling and help identify possible sources if contamination is found. The field sampler returns the trip blank in the cooler with the field samples.
Field Blanks ¹	They are sometimes used for specific projects by the field samplers. For example, a field blank is prepared in the field by filling a clean container with pure reagent water (and appropriate preservative, if any), for the specific sampling activity being undertaken. (EPA OSWER)
Equipment Blanks ¹	They are also sometimes created in the field for specific projects. Equipment blank is a sample of analyte-free media which has been used to rinse common sampling equipment to check effectiveness of decontamination procedures. (TNI)
Holding Blanks	They are also referred to as refrigerator blanks or storage blanks and are used to monitor the sample storage units for volatile organic compounds during the storage of VOA samples in the laboratory.

¹ When known, these field QC samples should not be selected for matrix QC as it does not provide information on the behavior of the target compounds in the field samples. Usually, the client sample ID will provide information to identify the field blanks, equipment blanks, or trip blanks with labels such as "FB", "EB", or "TB," respectively.

Evaluation criteria and corrective action for these controls are defined in the specific SOP for each analysis.

24.3.1 Negative Controls for Microbiological Methods

Microbiological methods utilize a variety of negative controls throughout the process to ensure that false positive results are not obtained. These controls are critical to the validity of the microbiological analyses. Some of these negative controls are:

Table 24-2. Negative Controls for Microbiology

Contro! Type	Details
	They are analyzed for each lot of pre-prepared media, ready-to-use media, and for each batch of medium prepared by the laboratory.
	They are run at the beginning and end for each sterilized filtration unit used in a filtration series. For pre-sterilized single use funnels, a sterility check is performed on at least one funnel per lot.
Containers)	They are performed on at least one container per lot of purchased, pre-sterilized containers. If containers are prepared and sterilized by the laboratory, one container per sterilization batch is checked. Container sterility checks are performed using non-selective growth media.
	They are performed on each batch of dilution water prepared by the laboratory and on each batch of pre-prepared dilution water. All checks are performed using non-selective growth media.

Effective Date: 06/20/2014 Page 156 of 179

Negative culture controls demonstrate that a media does not support the growth of non-target organisms and ensures that there is not an atypical positive reaction from the target organisms. Prior to the first use of the media, each lot of pre-prepared selective media or batch of laboratory prepared selective media is analyzed with at least one known negative culture control. as appropriate to the method.

24.4 POSITIVE CONTROLS

Control samples (e.g., QC indicators) are analyzed with each batch of samples to evaluate data based upon (1) Method Performance (LCS or Blank Spike), which entails both the preparation and measurement steps; and (2) Matrix Effects (MS or sample duplicates), which evaluates field sampling accuracy, precision, representativeness, interferences, and the effect of the matrix on the method performed. Each regulatory program and each method within those programs specify the control samples that are prepared and/or analyzed with a specific batch.

Note that frequency of control samples vary with specific regulatory, methodology, and project-specific criteria. Complete details on method control samples are as listed in the laboratory SOPs.

24.4.1 Method Performance Control – LCS

The LCS measures the accuracy of the method in a blank matrix and assesses method performance independent of potential field sample matrix effects in a laboratory batch.

The LCS is prepared from a clean matrix similar to that of the associated samples that is free from target analytes (e.g., reagent water, Ottawa sand, glass beads, etc.) and is processed along with and under the same conditions as the associated samples. The LCS is spiked with verified known amounts of analytes or is made of a material containing known and verified amounts of analytes, taken through all preparation and analysis steps along with the field samples. Where there is no preparation taken for an analysis (such as in aqueous volatiles), or when all samples and standards undergo the same preparation and analysis process (such as Phosphorus), a calibration verification standard is reported as the LCS. In some instances where there is no practical clean solid matrix available, aqueous LCSs may be processed for solid matrices; final results may be calculated as mg/kg or ug/kg, assuming 100% solids and a weight equivalent to the aliquot used for the corresponding field samples, to facilitate comparison with the field samples.

Certified pre-made reference material purchased from a NIST/A2LA-accredited vendor may also be used for the LCS when the material represents the sample matrix or the analyte is not easily spiked (e.g. solid matrix LCS for metals, TDS, etc.).

Effective Date: 06/20/2014 Page 157 of 179

The specific frequency of use for LCS during the analytical sequence is defined in the specific SOP for each analysis. It is generally one for each batch of samples, not to exceed 20 environmental samples.

If the mandated or requested test method or project requirements do not specify the spiking components, the laboratory shall spike all reportable components to be reported in the LCS (and MS), where applicable (e.g. no spike of pH). However, in cases where the components interfere with accurate assessment (such as simultaneously spiking chlordane, toxaphene and PCBs in Method 608), the test method has an extremely long list of components or components are incompatible, at a minimum, a representative number of the listed components (see below) shall be used to control the test method. The selected components of each spiking mix shall represent all chemistries, elution patterns and masses, permit specified analytes, and other client-requested components. However, the laboratory shall ensure that all reported components are used in the spike mixture within a two-year time period.

- For methods that have 1-10 target analytes, spike all components.
- For methods that include 11- 20 target analytes, spike at least 10 or 80%, whichever is greater.
- For methods with more than 20 target analytes, spike at least 16 components.
- Exception: Due to analyte incompatibility in pesticides, Toxaphene and Chlordane are only spiked at client request based on specific project needs.
- Exception: Due to analyte incompatibility between the various PCB aroclors, aroclors 1016 and 1260 are used for spiking as they cover the range of all of the aroclors. Specific aroclors may be used by request on a project specific basis.

24.4.2 <u>Positive Controls for Microbiological Methods</u>

- Each lot of pre-prepared media (including chromofluorogenic reagent)
 and each batch of laboratory prepared media is tested with a pure culture of known positive reaction.
- In addition, every analytical batch also contains a pure culture of known positive reaction.
- A pure culture of known negative reaction is also tested with each analytical batch to ensure specificity of the procedure.

24.5 SAMPLE MATRIX CONTROLS

Table 24-3. Sample Matrix Control

Document No.: IR-QAM Revision No.: 3 Effective Date: 06/20/2014

Page 158 of 179

Control Type		Details
MS	Use	Used to assess the effect that the sample matrix of the spiked sample has on the precision and accuracy of the results generated by the method used.
	Typical Frequency ¹	At a minimum, with each matrix-specific batch of samples processed, an MS is carried through the complete analytical procedure. Unless specified by the client, samples used for spiking are randomly selected and rotated between different client projects. If the mandated or requested test method does not specify the spiking components, the laboratory shall spike all reportable components to be reported in the LCS and MS. Refer to the laboratory SOP for complete details.
	Description	Essentially, a sample fortified with a known amount of the test analyte(s).
Surrogate	Use	Measures method performance to sample matrix (organics only).
	Typical Frequency ¹	Added to all samples, standards, and blanks, for all organic chromatography methods except when the matrix precludes its use or when a surrogate is not available. The recovery of the surrogates is compared to the acceptance limits for the specific method. Poor surrogate recovery may indicate a problem with sample composition and shall be reported, with data qualifiers, to the client whose sample produced poor recovery.
	Description	Similar to MS except the analytes are compounds with properties that mimic the analyte of interest and are unlikely to be found in environmental samples.
Duplicates ²	Use	For a measure of analytical precision, with each matrix-specific batch of samples processed, a sample duplicate or LCSD is carried through the complete analytical procedure.
	Typical Frequency ¹	Duplicate samples are usually analyzed with methods that do not require MS analysis.
	Description	Performed by analyzing two aliquots of the same field sample independently or an additional LCS.
Internal Standard	Use	Corrects for matrix effects and helps troubleshoot variability in analytical response, and is assessed after data acquisition.
	Typical Frequency ¹	Spiked into all environmental and QC samples (including the ICAL). Added to all organic and ICP methods, as required by the analytical method.
	Description	A standard that is not present in environmental samples, elutes near the target analytes of concern, and is completely resolved from all of them. Possible sources of poor internal standard response are sample matrix, poor analytical technique, or instrument performance.

¹ See the specific laboratory SOP for type and frequency of sample matrix control samples.

24.6 ACCEPTANCE CRITERIA (CONTROL LIMITS)

As mandated by the test method and regulation, the individual analyte in the LCS, MS, or Surrogate Spike is evaluated against the control limits published in the test method. Where there are no established acceptance criteria, the laboratory calculates in-house control limits with the use of control charts or, in some cases, utilizes client project-specific control limits. Regulatory or project limits will supersede the laboratory's in-house limits.

Note: For methods, analytes, and matrices with very limited data (e.g., unusual matrices not analyzed often), interim limits are established using available data or by analogy to similar methods or matrices.

Once control limits have been established, they are verified, reviewed, and updated if necessary, on an annual basis unless the method requires more frequent updating. Control limits are established per method, (as opposed to per instrument) regardless of the number of instruments utilized.

² Recoveries for the duplicate samples must meet the same laboratory-established recovery limits for the QC samples. If an LCSD is analyzed, both the LCS and LCSD must meet the same recovery criteria and be included in the final report. The precision measurement is reported as RPD. Poor precision between duplicates (except LCS/LCSD) may indicate non-homogeneous matrix or sampling.

Effective Date: 06/20/2014

Page 159 of 179

Laboratory-generated percent recovery acceptance (control) limits are generally established by taking <u>+</u>3 standard deviations (99% confidence level) from the average recovery of a minimum of 20-30 data points (more points are preferred).

- Regardless of the calculated limit, the control limit should be no tighter than those
 used in the Calibration Verification (ICV/CCV), unless the analytical method specifies
 a tighter limit.
- In-house limits cannot be any wider than those mandated in a regulated analytical method. Client- or contract-required control limits are evaluated against the laboratory's statistically derived control limits to determine if the DQOs can be achieved. If laboratory control limits are not consistent with DQOs, then alternatives must be considered, such as method improvements or use of an alternate analytical method.
- The lowest acceptable recovery limit will be 10% (the analyte must be detectable and identifiable). Exception: The lowest acceptable recovery limit for Benzidine will be 5% and the analyte must be detectable and identifiable.
- The maximum acceptable recovery limit will be 150%.
- The maximum acceptable RPD limit will be 35% for waters and 40% for soils. The minimum RPD limit will be 10%.
- If either the high or low end of the control limit changes by ≤5% from previous, the control chart is visually inspected and, using professional judgment, the control limits may be left unchanged if there is no effect on the laboratory's ability to meet the existing limits.
- 24.6.1 The laboratory must be able to generate a current listing of their control limits and track when the updates are performed. In addition, the laboratory must be able to recreate historical control limits. Refer to laboratory SOP No. IR-QA-CNTRLLIM.
 - The QA Department e-mails the appropriate laboratory staff a table that
 contains the accuracy and precision limits for the spiked analytes for each
 method performed at the laboratory. Unless otherwise noted, the control
 limits within these tables are laboratory-generated. The table includes an
 effective date. The control limits are stored in the LIMS.
 - When control limits are updated, the LIMS maintains in its database the previous control limits, so that historical control limits in effect for a specific time period may be retrieved for reference.
- An LCS that is within the acceptance criteria establishes that the analytical system is in control and is used to validate the process. Samples that are analyzed with an LCS with recoveries outside of the acceptance limits may be determined to be out of control and should be re-analyzed, if possible. If re-analysis is not possible, then the results for all affected analytes for samples within the same batch must be qualified when reported. The internal corrective action process (see Section 12) is also initiated if an LCS exceeds

Effective Date: 06/20/2014

Page 160 of 179

the acceptance limits. Sample results may be qualified and reported without re-analysis if:

- The analyte results are below the RL and the LCS is above the upper control limit.
- The analytical results are above the relevant regulatory limit, if known, and the LCS is below the lower control limit.

Marginal exceedence limits are not currently used in the laboratory. An effective means to determine randomness of failures, as required in TNI Standard, must first be put in place.

- 24.6.3 If the MS/MSDs do not meet acceptance limits, the MS/MSD and the associated spiked sample is reported with a qualifier for those analytes that do not meet acceptance limits. If obvious preparation errors are suspected, or if requested by the client, unacceptable MS/MSDs are reprocessed and reanalyzed to prove matrix interference. A more detailed discussion of acceptance criteria and corrective action can be found in the laboratory SOPs and in Section 12.
- 24.6.4 If a surrogate standard falls outside the acceptance limits, if there is not obvious chromatographic matrix interference, re-analyze the sample to confirm a possible matrix effect. If the recoveries confirm or there was obvious chromatographic interference, results are reported from the original analysis and a qualifier is added. If the re-analysis meets surrogate recovery criteria, the second run is reported (or both are reported if requested by the client). Under certain circumstances, where all of the samples are from the same location and share similar chromatography, the re-analysis may be performed on a single sample rather than all of the samples, and if the surrogate meets the recovery criteria in the re-analysis, all of the affected samples would require re-analysis.

24.7 ADDITIONAL PROCEDURES TO ASSURE QUALITY CONTROL

The laboratory has written and approved SOPs to assure the accuracy of the test method, including calibration (see Section 20), use of certified reference materials (see Section 21), and use of PT samples (see Section 15).

A discussion regarding MDL, LOD, and LOQ can be found in Section 19.

Use of formulae to reduce data is discussed in the laboratory SOPs and in Section 20.

Selection of appropriate reagents and standards is included in Sections 9 and 21.

A discussion on selectivity of the test is included in Section 5.

Constant and consistent test conditions are discussed in Section 18.

The laboratory's sample acceptance policy is included in Section 23.

Effective Date: 06/20/2014

Page 161 of 179

SECTION 25

REPORTING RESULTS

25.1 OVERVIEW

The results of each test are reported accurately, clearly, unambiguously, and objectively in accordance with State and Federal regulations as well as client requirements. Analytical results are issued in a format that is intended to satisfy customer and laboratory accreditation requirements as well as provide the end user with the information needed to properly evaluate the results. Where there is conflict between client requests and laboratory ethics or regulatory requirements, the laboratory's ethical and legal requirements are paramount, and the laboratory will work with the client during project setup to develop an acceptable solution. Refer to Section 7.

A variety of report formats are available to meet specific needs.

In cases where a client asks for simplified reports, there must be a written request from the client (and this documentation must be kept with all other project information). There still must be enough information that would show any analyses that were out of conformance (e.g., QC out of limits) and there should be a reference to a full report that is made available to the client.

Review of reported data is included in Section 19.

25.2 TEST REPORTS

Analytical results are reported in a format that is satisfactory to the client and meets all requirements of applicable accrediting authorities and agencies. A variety of report formats are available to meet specific needs. The report is printed on laboratory letterhead, reviewed, and signed by the appropriate PM. At a minimum, the standard laboratory report shall contain the following information:

- A report title (e.g., Analytical Report) with headers for the different information associated with a sample result (e.g., analyte name, data qualifiers, units, MDL, RL, dilution, date analyzed, instrument, analyst, and QC batch).
- **25.2.2** Each report cover page printed on company letterhead, which includes the laboratory name, address, and telephone number.
- A unique identification of the report (e.g., job number) and on each page an identification to ensure the page is recognized as part of the report and a clear identification of the end.

Note: Page numbers of report are represented as Page # of ##, where the first number is the page number and the second is the total number of pages. Any addendum (that is not included in the report pagination) to the report must be identified in the case narrative (located in the front of the report) as being an integral part of the report, so it is a

Effective Date: 06/20/2014

Page 162 of 179

recognizable part of the report and cannot accidentally get separated from it (e.g., sampling information).

ov of the) COC
	by of the

- Any COC involved with worksharing or subcontracting is included.
- All COCs associated with the report are included in the pagination.
- **25.2.5** The name and address of client and a project name/number, if applicable.
- **25.2.6** Client PM or other contact
- **25.2.7** Description and unambiguous identification of the tested sample(s) including the client identification code
- 25.2.8 Date of receipt of sample, date and time of collection, and date(s) of test preparation and performance, and time of preparation or analysis if the required holding time for either activity is less than or equal to 72 hours.
- **25.2.9** Date reported or date of revision, if applicable.
- **25.2.10** Method of analysis including method code (EPA, ASTM, etc.)
- **25.2.11** RLs
- 25.2.12 MDLs, if requested
- 25.2.13 Definition of data qualifiers and reporting acronyms, e.g., ND
- 25.2.14 Sample results
- **25.2.15** QC data consisting of method blank, surrogate (if applicable), LCS, and MS/MSD recoveries and control limits
- **25.2.16** Condition of samples at receipt, including temperature (if applicable). Any nonconformance observed is reported in an NCM that is included with the final report to the client, as necessary.
- **25.2.17** A statement expressing the validity of the results, that the source methodology was followed, and that all results were reviewed for error.
- **25.2.18** A statement to the effect that the results relate only to the items tested and the sample, as received by the laboratory.
- 25.2.19 A statement that the report shall not be reproduced except in full, without prior express written approval by the laboratory.

Effective Date: 06/20/2014 Page 163 of 179

25.2.20 A signature and title of the person(s) accepting responsibility for the content of the report and date of issue. Signatories are appointed by the Laboratory Director.

- 25.2.21
- 25.2.22 When TNI accreditation is required, the laboratory shall certify that the test results meet all requirements of TNI or provide reasons and/or justification if they do not.
- 25.2.23
- **25.2.24** Where applicable, a narrative to the report that explains issues and concerns not already addressed in the NCM.
- 25.2.25 When soil samples are analyzed, a specific identification as to whether soils are reported on a "wet weight" or "dry weight" basis.
- **25.2.26** Appropriate laboratory certification number for the state of origin of the sample, if applicable
- 25.2.27 If only part of the report is provided to the client (client requests some results before all of it is complete), it must be clearly indicated so in the report (e.g., partial report). A complete report must be sent once all of the work has been completed.
- 25.2.28 Any non-TestAmerica subcontracted analysis results are provided as a separate report on the official letterhead of the subcontractor. All TestAmerica subcontracting is clearly identified on the report as to which laboratory performed a specific analysis.
- 25.2.29 A Certification Summary Report, where required, will document that, unless otherwise noted, all analytes tested and reported by the laboratory were covered by the noted certifications.

Note: Refer to Corporate Information Technology SOP No. CA-I-P-002 for details on internally applying electronic signatures of approval.

25.3 REPORTING LEVEL OR REPORT TYPE

The laboratory offers four levels of report packages. Each level, in addition to its own specific requirements, contains all the information provided in the preceding level. The packages provide the following information in addition to the information described above. Note that raw data presented in Level III and Level IV reports are in CLP-like format:

- Level I is a report with the features described in Section 25.2 above
- Level II is a Level I report plus summary information, including results for the method blank reported to the laboratory MDL (if required or applicable), percent recovery for LCS and MS samples, and the RPD values for all LCS/LCSD, MS/MSD, and sample duplicate analyses.
- Level III contains all the information supplied in Level II, plus all sample raw data but not raw data for tunes, calibrations, etc.

Effective Date: 06/20/2014

Page 164 of 179

Level IV is the same as Level III with the addition of all tune and calibration data

In addition to hardcopy reports, the laboratory also provides reports in CD deliverable form when requested. Initial reports may be provided to clients by facsimile or e-mail or upload to TestAmerica's Total Access database. All faxed or other electronic reports are followed by hardcopy, when requested. Procedures used to ensure client confidentiality are outlined in Section 25.6.

25.3.1 Electronic Data Deliverables

EDDs are routinely offered as part of TestAmerica's services. TestAmerica Irvine offers a variety of EDD formats including, but not limited to, NAS, ADR, COELT EDF, EQuIS, GISKEY, Microsoft Excel, Locus EIM, Standard TestAmerica Format, FoxPro, and Terrabase.

PMs submit EDD specifications to Corporate IT for review. Once the laboratory has committed to providing data in a specific electronic format, the coding of the format may need to be performed. This coding is documented and validated. The validation of the code is retained by the Corporate IT staff coding the EDD.

EDDs shall be subject to a review to ensure their accuracy and completeness. If EDD generation is automated, review may be reduced to periodic screening if the laboratory can demonstrate that it can routinely generate that EDD without errors. Any revisions to the EDD format must be reviewed until it is demonstrated that it can routinely be generated without errors. If the EDD can be reproduced accurately and if all subsequent EDDs can be produced error-free, each EDD does not necessarily require a review.

25.4 SUPPLEMENTAL INFORMATION FOR TEST

The laboratory identifies any unacceptable QC analyses or any other unusual circumstances or observations such as environmental conditions and any non-standard conditions that may have affected the quality of a result. This is typically in the form of a qualifier and/or a narrative or an NCM that will be attached to the final report to the client.

Numeric results with values outside of the calibration range, either high or low are qualified as 'estimated'.

Where quality system requirements are not met, a statement of compliance/non-compliance with requirements and/or specifications is required, including identification of test results derived from any sample that did not meet TNI sample acceptance requirements such as improper container, holding time, or temperature.

Where applicable, a statement on the estimated uncertainty of measurements; information on uncertainty is needed when a client's instructions so require.

Opinions and Interpretations – In general, the test report contains objective

Effective Date: 06/20/2014

Page 165 of 179

information and does not contain subjective information such as opinions and interpretations. If such information is required by the client, the Laboratory Director will determine if a response can be prepared. If so, the Laboratory Director will designate the appropriate member of the management team to prepare a response. The response will be fully documented, and reviewed by the Laboratory Director, before release to the client. There may be additional fees charged to the client at this time, as this is a nonroutine function of the laboratory.

When opinions or interpretations are included in the report, the laboratory provides an explanation as to the basis upon which the opinions and interpretations have been made. Opinions and interpretations are clearly noted as such and where applicable, a comment should be added suggesting that the client verify the opinion or interpretation with their regulator.

ENVIRONMENTAL TESTING OBTAINED FROM SUBCONTRACTORS 25.5

If the laboratory is unable to provide the client the requested analysis, the samples would be subcontracted following the procedures outlined in Corporate Legal Document No. CA-L-S-002.

Data reported from analyses performed by a subcontract laboratory are clearly identified as such on the analytical report provided to the client. Results from a subcontract laboratory outside of TestAmerica are reported to the client on the subcontract laboratory's original report stationery and the report includes any accompanying documentation.

25.6 CLIENT CONFIDENTIALITY

In situations involving the transmission of environmental test results by telephone, facsimile, or other electronic means, client confidentiality must be maintained.

TestAmerica will not intentionally divulge to any person (other than the client or any other person designated by the client in writing) any information regarding the services provided by TestAmerica or any information disclosed to TestAmerica by the client. Furthermore, information known to be potentially endangering to national security or an entity's proprietary rights will not be released.

Note: This shall not apply to the extent that the information is required to be disclosed by TestAmerica under the compulsion of legal process. TestAmerica will, to the extent feasible, provide reasonable notice to the client before disclosing the information.

Note: Authorized representatives of an accreditation body are permitted to make copies of any analyses or records relevant to the accreditation process, and copies may be removed from the laboratory for purposes of assessment.

Report deliverable formats are discussed with each new client. If a client requests that reports be faxed or e-mailed, the reports are faxed with a cover sheet or e-mailed with the following note that includes a confidentiality statement similar to the following:

Effective Date: 06/20/2014

Page 166 of 179

"CONFIDENTIALITY NOTICE: This e-mail communication, including any attachments, may contain privileged or confidential information for specific individuals and is protected by law. If you are not the intended recipient(s), you are hereby notified that any dissemination, distribution or copying of this communication is strictly prohibited and you should delete this message and its attachments from your computer without retaining any copies. If you have received this communication in error, please reply to the sender immediately. We appreciate your cooperation."

25.7 FORMAT OF REPORTS

The format of reports is designed to accommodate each type of environmental test carried out and to minimize the possibility of misunderstanding or misuse.

25.8 AMENDMENTS TO TEST REPORTS

Corrections, additions, or deletions to reports are only made when justification arises through supplemental documentation. Justification is documented using the laboratory's corrective action system (refer to Section 12).

The revised report is retained in LIMS, as is the original report. The revised report is stored in LIMS under the job number along with a sequential revision number.

When the report is re-issued, a notation of "amended report" is placed on the cover/signature page of the report or at the top of the narrative page with a brief explanation of reason for the amendment and a reference back to the last final report generated. For example: This final report, identified as Revision 1, was revised on 11/3/2014 to include toluene in sample NQA1504 per client's request. This final report replaces the final report identified as Revision 0.

25.9 POLICIES ON CLIENT REQUESTS FOR AMENDMENTS

25.9.1 Policy on Data Omissions or RL Increases

Fundamentally, our policy is simply to not omit previously reported results (including data qualifiers) or to not raise RLs and report sample results as ND. This policy has few exceptions. They are as follows:

- Laboratory error
- Sample identification is indeterminate (confusion between COC and sample labels).
- An incorrect analysis (not analyte) was requested (e.g., COC lists 8315 but client wanted 8310). A written request for the change is required.
- Incorrect limits reported based on regulatory requirements
- The requested change has absolutely <u>no possible</u> impact on the interpretation of the analytical results and there is <u>no possibility</u> of the

Effective Date: 06/20/2014

Page 167 of 179

change being interpreted as misrepresentation by anyone inside or outside of our company.

25.9.2 **Multiple Reports**

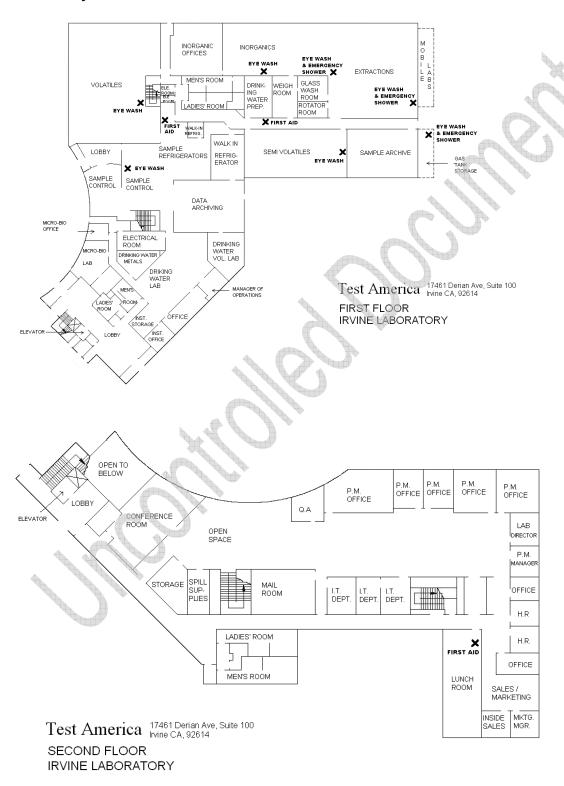
TestAmerica does not issue multiple reports for the same job where there is different information on each report (this does not refer to copies of the same report) unless required to meet regulatory needs and approved by the QA Manager.

Effective Date: 06/20/2014

Page 168 of 179

Appendix 1.

Laboratory Floor Plan



Document No.: IR-QAM

Revision No.: 3 Effective Date: 06/20/2014

Page 169 of 179

Appendix 2. Glossary / Acronyms

Glossary:

Acceptance Criteria:

Specified limits placed on characteristics of an item, process, or service defined in requirement documents. (ASQ)

Accreditation:

The process by which an agency or organization evaluates and recognizes a laboratory as meeting certain predetermined qualifications or standards, thereby accrediting the laboratory.

Accuracy:

The degree of agreement between an observed value and an accepted reference value. Accuracy includes a combination of random error (precision) and systematic error (bias) components which are due to sampling and analytical operations; a data quality indicator.

Analyst:

The designated individual who performs the "hands-on" analytical methods and associated techniques and who is the one responsible for applying required laboratory practices and other pertinent QC to meet the required level of quality.

Analytical Uncertainty:

A subset of Measurement Uncertainty that includes all laboratory activities performed as part of the analysis. (TNI)

Assessment:

The evaluation process used to measure or establish the performance, effectiveness, and conformance of an organization and/or its systems to defined criteria (to the standards and requirements of laboratory accreditation). (TNI)

Audit:

A systematic and independent examination of facilities, equipment, personnel, training, procedures, record-keeping, data validation, data management, and reporting aspects of a system to determine whether QA/QC and technical activities are being conducted as planned and whether these activities will effectively achieve quality objectives. (TNI)

Batch:

A set of environmental samples that are prepared and/or analyzed together with the same process and personnel, using the same lot(s) of reagents and within a defined period of time.

A preparation batch is composed of one to 20 environmental samples of the same quality systems matrix, meeting the above mentioned criteria and with a maximum time between the start of processing of the first and last sample in the batch to be 24 hours.

An analytical batch is composed of prepared environmental samples (extracts, digestates, or concentrates) which are analyzed sequentially (no time gaps greater than 8 hours) as a group using the same calibration curve or factor, and meeting the method calibration check criteria (tune time or bracketing CCVs). An analytical batch can include prepared samples originating from various quality system matrices and can exceed 20 samples. (TNI)

NOTE: For methods that do not require a preparative step, the analytical batch must meet the same criteria as the preparation batch. Rerun of the same environmental sample is counted as part of the 20 in a batch. Field QC samples are included in the batch count.

A set of up to 20 environmental samples (reportable or not) of the same matrix processed using the same procedures and the same lot(s) of reagents within the same time period. A preparation batch is

Effective Date: 06/20/2014

Page 170 of 179

composed of one to 20 environmental samples of the same quality systems matrix, meeting the above mentioned criteria and with a maximum time between the start of processing of the first and last sample in the batch to be 24 hours. An analytical batch is composed of prepared environmental samples (extracts, digestates, or concentrates) and/or those samples not requiring preparation, which are analyzed together as a group using the same calibration curve or calibration factor. The batch must be analyzed sequentially using the same instrument and instrument configuration within the same calibration event (i.e., the same calibration curve, calibration factors, or RFs must be in effect throughout the analysis). QC samples do not count towards the 20 samples in a batch. Rerun of the same environmental sample is counted as part of the 20 in a batch. Field QC samples are included in the batch count.

Bias:

The systematic or persistent distortion of a measurement process, which causes errors in one direction (i.e., the expected sample measurement is different from the sample's true value). (TNI)

Blank:

A sample that has not been exposed to the analyzed sample stream in order to monitor contamination during sampling, transport, storage, or analysis. The blank is subjected to the usual analytical and measurement process to establish a zero baseline or background value and is sometimes used to adjust or correct routine analytical results. (ASQ)

Calibration:

A set of operations that establish, under specified conditions, the relationship between values of quantities indicated by a measuring instrument or measuring system, or values represented by a material measure or a reference material, and the corresponding values realized by standards. (TNI)

- 1) In calibration of support equipment, the values realized by standards are established through the use of reference standards that are traceable to the International System of Units.
- 2) In calibration according to methods, the values realized by standards are typically established through the use of Reference Materials that are either purchased by the laboratory with a certificate of analysis or purity, or prepared by the laboratory using support equipment that has been calibrated or verified to meet specifications.

Calibration Curve:

The mathematical relationship between the known values, such as concentrations, of a series of calibration standards and their instrument response. (TNI)

Calibration Standard:

A substance or reference material used to calibrate an instrument.

Certified Reference Material:

A reference material accompanied by a certificate having a value, measurement uncertainty, and stated metrological traceability chain to a national metrology institute. (TNI)

Chain of Custody:

Record that documents the possession of the samples from the time of collection to receipt at the laboratory. This record generally includes the number and types of containers, the mode of collection, the collector, time of collection, preservation, and requested analyses. (TNI)

Compromised Samples:

Those samples, which are improperly sampled, insufficiently documented (COC and other sample records and/or labels), improperly preserved, collected in improper containers, or exceeding holding times when delivered to a laboratory. Under normal conditions, compromised samples are not analyzed. If emergency situation requires analysis, the results must be appropriately qualified.

Confidential Business Information:

Effective Date: 06/20/2014

Page 171 of 179

Information that an organization designates as having the potential of providing a competitor with inappropriate insight into its management, operation, or products. TNI and its representatives agree to safeguard identified CBI and to maintain all information identified as such in full confidentiality.

Confirmation:

Verification of the identity of a component through the use of an approach with a different scientific principle from the original method. These may include, but are not limited to, second-column confirmation, alternate wavelength, derivatization, mass spectral interpretation, alternative detectors, or additional clean-up procedures. (TNI)

Conformance:

An affirmative indication or judgment that a product or service has met the requirements of the relevant specifications, contract, or regulation; also the state of meeting the requirements. (ANSI/ASQ E1994)

Correction:

Action necessary to correct or repair analysis-specific nonconformances. The acceptance criteria for method-specific QC and protocols as well as the associated corrective actions. The analyst will most frequently be the one to identify the need for this action as a result of calibration checks and QC sample analysis. No significant action is taken to change behavior, process, or procedure.

Corrective Action:

The action taken to eliminate the causes of an existing nonconformity, defect, or other undesirable situation in order to prevent recurrence. (ISO 8402)

Data Audit:

A qualitative and quantitative evaluation of the documentation and procedures associated with environmental measurements to verify that the resulting data are of acceptable quality (i.e., they meet specified acceptance criteria).

Data Reduction:

The process of transforming the number of data by arithmetic or statistical calculations, standard curves, and concentration factors, and collation into a more useable form. (TNI)

Deficiency:

An unauthorized deviation from acceptable procedures or practices, or a defect in an item. (ASQ)

Demonstration of Capability:

A procedure to establish the ability of the analyst to generate analytical results of acceptable accuracy and precision. (TNI)

Document Control:

The act of ensuring that documents (and revisions thereto) are proposed, reviewed for accuracy, approved for release by authorized personnel, distributed properly, and controlled to ensure use of the correct version at the location where the prescribed activity is performed. (ASQ)

Duplicate Analyses:

The analyses or measurements of the variable of interest performed identically on two sub-samples of the same sample. The results from duplicate analyses are used to evaluate analytical or measurement precision but not the precision of sampling, preservation, or storage internal to the laboratory. (EPA-QAD)

Equipment Blank:

Sample of analyte-free media which has been used to rinse common sampling equipment to check effectiveness of decontamination procedures.

External Standard Calibration:

Document No.: IR-QAM

Revision No.: 3 Effective Date: 06/20/2014

Page 172 of 179

Calibrations for methods that do not utilize internal standards to compensate for changes in instrument conditions.

Field Blank:

Blank prepared in the field by filling a clean container with pure deionized water and appropriate preservative, if any, for the specific sampling activity being undertaken. (EPA OSWER)

Field of Accreditation:

Those matrix, technology/method, and analyte combinations for which the accreditation body offers accreditation.

Holding Times:

The maximum times that samples may be held prior to analyses and still be considered valid or not compromised. (40 CFR Part 136)

Internal Standard:

A known amount of standard added to a test portion of a sample as a reference for evaluating and controlling the precision and bias of the applied analytical test method. (TNI)

Internal Standard Calibration:

Calibrations for methods that utilize internal standards to compensate for changes in instrument conditions.

Instrument Blank:

A clean sample (e.g., distilled water) processed through the instrumental steps of the measurement process; used to determine instrument contamination. (EPA-QAD)

Instrument Detection Limit:

The minimum amount of a substance that can be measured with a specified degree of confidence that the amount is greater than zero using a specific instrument. The IDL is associated with the instrumental portion of a specific method only, and sample preparation steps are not considered in its derivation. The IDL is a statistical estimation at a specified confidence interval of the concentration at which the relative uncertainty is \pm 100%. The IDL represents a <u>range</u> where <u>qualitative</u> detection occurs on a specific instrument. Quantitative results are not produced in this range.

<u>Laboratory Control Sample (or however named, such as laboratory fortified blank, spiked blank, or QC check sample)</u>:

A sample matrix, free from the analytes of interest, spiked with verified known amounts of analytes or a material containing known and verified amounts of analytes, taken through all preparation and analysis steps of the procedure, unless otherwise noted in a reference method. It is generally used to establish intra-laboratory or analyst-specific precision and bias or to assess the performance of all or a portion of the measurement system.

An LCS shall be prepared at a minimum of 1 per batch of 20 or less samples per matrix type per sample extraction or preparation method except for analytes for which spiking solutions are not available such as total suspended solids, total dissolved solids, total volatile solids, total solids, pH, color, odor, temperature, dissolved oxygen, or turbidity. The results of these samples shall be used to determine batch acceptance.

Least Squares Regression (1st Order Curve):

The least squares regression is a mathematical calculation of a straight line over two axes. The y-axis represents the instrument response (or Response ratio) of a standard or sample and the x-axis represents the concentration. The regression calculation will generate a correlation coefficient (r) that is a measure of the "goodness of fit" of the regression line to the data. A value of 1.00 indicates a perfect fit. In order to be used for quantitative purposes, r must be greater than or equal to 0.99 for analysis of organic compounds and 0.995 for analysis of inorganic compounds.

Effective Date: 06/20/2014

Page 173 of 179

Limit(s) of Detection (LOD) [a.k.a., Method Detection Limit (MDL)]:

A laboratory's estimate of the minimum amount of an analyte in a given matrix that an analytical process can reliably detect in their facility. (TNI)

LOD Verification [a.k.a., MDL Verification]:

A processed QC sample in the matrix of interest, spiked with the analyte at no more than 3X the calculated MDL for single analyte tests and 4X the calculated MDL for multiple analyte tests and processed through the entire analytical procedure.

Limit(s) of Quantitation (LOQ) [a.k.a., Reporting Limit]:

The minimum levels, concentrations, or quantities of a target variable (e.g., target analyte) that can be reported with a specified degree of confidence. (TNI)

Matrix Spike (spiked sample or fortified sample):

A sample prepared, taken through all sample preparation and analytical steps of the procedure unless otherwise noted in a referenced method, by adding a known amount of target analyte to a specified amount of sample for which an independent test result of target analyte concentration is available. MS is used, for example, to determine the effect of the matrix on a method's recovery efficiency.

Matrix Spike Duplicate (spiked sample or fortified sample duplicate)

MS prepared in the laboratory and analyzed to obtain a measure of the precision of the recovery for each analyte.

Method Blank:

A sample of a matrix similar to the batch of associated samples (when available) that is free from the analytes of interest and is processed simultaneously with and under the same conditions as samples through all steps of the analytical procedures, and in which no target analytes or interferences are present at concentrations that impact the analytical results for sample analyses.

Method Detection Limit:

The minimum concentration of a substance (an analyte) that can be measured and reported with 99% confidence that the analyte concentration is greater than zero and is determined from analysis of a sample in a given matrix containing the analyte. (40 CFR Part 136, Appendix B)

Negative Control:

Measures taken to ensure that a test, its components, or the environment do not cause undesired effects, or produce incorrect test results.

Non-conformance:

An indication, judgment, or state of not having met the requirements of the relevant specifications, contract, or regulation.

Performance Audit:

The routine comparison of independently obtained qualitative and quantitative measurement system data with routinely obtained data in order to evaluate the proficiency of an analyst or laboratory.

Positive Control:

Measures taken to ensure that a test and/or its components are working properly and producing correct or expected results from positive test subjects.

Precision:

The degree to which a set of observations or measurements of the same property, obtained under similar conditions, conform to themselves; a data quality indicator. Precision is usually expressed as standard deviation, variance, or range, in either absolute or relative terms. (TNI)

Document No.: IR-QAM

Revision No.: 3 Effective Date: 06/20/2014

Page 174 of 179

Preservation:

Any condition under which a sample must be kept, in order to maintain chemical and/or biological integrity prior to analysis. (TNI)

Proficiency Testing:

A means of evaluating a laboratory's performance under controlled conditions relative to a given set of criteria through analysis of unknown samples provided by an external source. (TNI)

Proficiency Testing Program:

The aggregate of providing rigorously controlled and standardized environmental samples to a laboratory for analysis, reporting of results, statistical evaluation of the results, and the collective demographics and results summary of all participating laboratories. (TNI)

Proficiency Testing Sample:

A sample, the composition of which is unknown to the laboratory and is provided to test whether the analyst/laboratory can produce analytical results within specified acceptance criteria. (TNI)

Quality Assurance:

An integrated system of management activities involving planning, implementation, assessment, reporting, and quality improvement to ensure that a process, item, or service is of the type of quality needed and expected by the client. (TNI)

Quality Assurance [Project] Plan:

A formal document describing the detailed QC procedures by which the quality requirements defined for the data and decisions pertaining to a specific project are to be achieved. (EAP-QAD)

Quality Control:

The overall system of technical activities that measures the attributes and performance of a process, item, or service against defined standards to verify that they meet the stated requirements established by the customer; operational techniques and activities that are used to fulfill requirements for quality; also the system of activities and checks used to ensure that measurement systems are maintained within prescribed limits, providing protection against "out of control" conditions, and ensuring that the results are of acceptable quality. (TNI)

Quality Control Sample:

A sample used to assess the performance of all or a portion of the measurement system. One of any number of samples, such as Certified Reference Materials, a quality system matrix fortified by spiking, or actual samples fortified by spiking, intended to demonstrate that a measurement system or activity is in control. (TNI)

Quality Manual:

A document stating the management policies, objectives, principles, organizational structure, authority, responsibilities, accountability, and implementation of an agency, organization, or laboratory, to ensure the quality of its product and the utility of its product to its users. (TNI)

Quality System:

A structured and documented management system describing the policies, objectives, principles, organizational authority, responsibilities, accountability, and implementation plan of an organization for ensuring quality in its work processes, products (items), and services. The quality system provides the framework for planning, implementing, and assessing work performed by the organization and for carrying out required QA and QC activities. (TNI)

Quality System Matrix:

The component or substrate that contains the analyte of interest. For purposes of batch and QC requirement determinations, the following matrix distinctions shall be used:

Effective Date: 06/20/2014

Page 175 of 179

Aqueous: Any aqueous sample excluded from the definition of Drinking Water or

Saline/Estuarine. Includes surface water, groundwater, effluents, and TCLP or other

extracts.

Drinking Water: Any aqueous sample that has been designated as a potable or potential potable

water source.

Saline/Estuarine: Any aqueous sample from an ocean or estuary, or other salt water source such

as the Great Salt Lake.

Non-aqueous Liquid: Any organic liquid with <15% settleable solids.

Biological Tissue: Any sample of a biological origin such as fish tissue, shellfish, or plant

material. Such samples shall be grouped according to origin.

Solids: Includes soils, sediments, sludges, and other matrices with >15% settleable solids.

Chemical Waste: A product or by-product of an industrial process that results in a matrix not

previously defined.

Air & Emissions: Whole gas or vapor samples including those contained in flexible or rigid wall

containers and the extracted concentrated analytes of interest from a gas or vapor that are collected with a sorbant tube, impinger solution, filter, or other

device. (TNI)

Range:

The difference between the minimum and the maximum of a set of values. (EPA-QAD)

Raw Data:

The documentation generated during sampling and analysis. This documentation includes, but is not limited to, field notes, electronic data, magnetic tapes, untabulated sample results, QC sample results, printouts of chromatograms, instrument outputs, and handwritten records. (TNI)

Record Retention:

The systematic collection, indexing, and storing of documented information under secure conditions.

Reference Material:

Material or substance, one or more properties of which are, sufficiently homogeneous and well established to be used for the calibration of an apparatus, the assessment of a measurement method, or for assigning values to materials. (TNI)

Reference Standard:

Standard used for the calibration of working measurement standards in a given organization or a given location. (TNI)

Sampling:

Activity related to obtaining a representative sample of the object of conformity assessment, according to a procedure.

Second-Order Polynomial Curve (Quadratic):

The second-order order curves are a mathematical calculation of a slightly curved line over two axes. The y-axis represents the instrument response (or Response ratio) of a standard or sample and the x-axis represents the concentration. The second-order regression will generate a coefficient of determination (r^2) that is a measure of the "goodness of fit" of the quadratic curvature of the data. A value of 1.00

Effective Date: 06/20/2014

Page 176 of 179

indicates a perfect fit. In order to be used for quantitative purposes, r² must be greater than or equal to 0.99.

Selectivity:

The ability to analyze, distinguish, and determine a specific analyte or parameter from another component that may be a potential interferent or that may behave similarly to the target analyte or parameter within the measurement system. (TNI)

Sensitivity:

The capability of a method or instrument to discriminate between measurement responses representing different levels (e.g., concentrations) of a variable of interest. (TNI)

Spike:

A known mass of target analyte added to a blank, sample, or sub-sample; used to determine recovery efficiency or for other QC purposes.

Standard:

The document describing the elements of laboratory accreditation that has been developed and established within the consensus principles of standard setting and meets the approval requirements of standard adoption organizations procedures and policies. (TNI)

Standard Operating Procedures:

A written document which details the method for an operation, analysis, or action with thoroughly prescribed techniques and steps. SOPs are officially approved as the methods for performing certain routine or repetitive tasks. (TNI)

Storage Blank:

A blank matrix stored with field samples of a similar matrix (volatiles only) that measures storage contribution to any source of contamination.

Surrogate:

A substance with properties that mimic the analyte of interest. It is unlikely to be found in environmental samples and is added to them for QC purposes.

Surrogate compounds must be added to all samples, standards, and blanks, for all organic chromatography methods except when the matrix precludes its use or when a surrogate is not available. Poor surrogate recovery may indicate a problem with sample composition and shall be reported to the client whose sample produced poor recovery.

Systems Audit (also Technical Systems Audit):

A thorough, systematic, qualitative on-site assessment of the facilities, equipment, personnel, training, procedures, record keeping, data validation, data management, and reporting aspects of a total measurement system. (EPA-QAD)

Technical Manager (or Technical Director):

A member of the staff of an environmental laboratory who exercises actual day-to-day supervision of laboratory operations for the appropriate fields of accreditation and reporting of results.

Technology:

A specific arrangement of analytical instruments, detection systems, and/or preparation techniques.

Traceability:

The ability to trace the history, application, or location of an entity by means of recorded identifications. In a calibration sense, traceability relates measuring equipment to national or international standards, primary standards, basic physical constants or properties, or reference materials. In a data collection

Effective Date: 06/20/2014

Page 177 of 179

sense, it relates calculations and data generated throughout the project back to the requirements for the quality of the project. (TNI)

Trip Blank:

A blank matrix placed in a sealed container at the laboratory that is shipped, held unopened in the field, and returned to the laboratory in the shipping container with the field samples.

Uncertainty:

A parameter associated with the result of a measurement that characterizes the dispersion of the value that could reasonably be attributed to the measured value.

Acronyms:

A2LA – American Association for Laboratory Accreditation

AE - Account Executive

ANSI - American National Standards Institute

APLAC - Asia-Pacific Laboratory Accreditation Cooperation

ASQ - American Society for Quality

ASTM - American Society for Testing and Materials

CBI - Confidential Business Information

CCV - Continuing Calibration Verification

CEO - Chief Executive Officer

CF - Calibration Factor

CFR - Code of Federal Regulations

COC - Chain of Custody

CQMP - Corporate Quality Management Plan

DOC - Demonstration of Capability

DQO - Data Quality Objectives

DW – Drinking Water

ECO - Ethics and Compliance Officer

EDD - Electronic Data Deliverable

EH&S - Environmental Health and Safety

EPA-OSWER - Environmental Protection Agency-Office of Solid Waste and Emergency Response

EPA-QAD - Environmental Protection Agency-Quality Assurance Division

FID - Flame Ionization Detector

GC – Gas Chromatography

GC/MS - Gas Chromatography/Mass Spectrometry

GFAA - Graphite Furnace Atomic Absorption

HPLC - High Performance Liquid Chromatography

HVAC - Heating, Ventilation, and Air Conditioning

ICAL - Initial Calibration

iCAT - Incident/Complaint Activity Tracker

ICP - Inductively Coupled Plasma Atomic Emission Spectroscopy

ICP/MS - Inductively Coupled Plasma Mass Spectrometry

ICV - Initial Calibration Verification

IDL – Instrument Detection Limit

IDOC - Initial Demonstration of Capability

IEC - International Electrotechnical Commission

ILAC - International Laboratory Accreditation Cooperation

IR - Infrared

ISO - International Standards Organization

IT - Information Technology

LCS - Laboratory Control Sample

LCSD - Laboratory Control Sample Duplicate

LIMS - Laboratory Information Management System

LOD - Limit of Detection

Document No.: IR-QAM

Revision No.: 3

Effective Date: 06/20/2014

Page 178 of 179

LOQ - Limit of Quantitation

MDL - Method Detection Limit

MDLV - Method Detection Limit Verification

MRA - Mutual Recognition Arrangement

MS - Matrix Spike

MSD - Matrix Spike Duplicate

NCM - Nonconformance Memo

ND - Not Detected

NELAC - National Environmental Laboratory Accreditation Conference

NELAP - National Environmental Laboratory Accreditation Program

NIST - National Institute of Standards and Technology

NVLAP - National Voluntary Laboratory Accreditation

OSHA - Occupational Safety and Health Administration

PDF - Portable Document Format

PID - Photo Ionization Detector

PM - Project Manager

PMA - Project Manager Assistant

PT - Proficiency or Performance Testing

QA/QC - Quality Assurance/Quality Control

QAM - Quality Assurance Manual

QAS - Quality Assurance Summaries

QAPP - Quality Assurance Project Plan

QIM - Quality Information Manager

QL - Quantitation Limit

QS - Quality System

RF - Response Factor

RFP - Request for Proposal

RL – Reporting Limit

RPD - Relative Percent Difference

RT - Retention Time

SAP – Sampling and Analysis Plan

SDS - Safety Data Sheet

SOP - Standard Operating Procedure

TAT - Turnaround Time

TCLP - Toxicity Characteristic Leaching Procedure

TDS - Total Dissolved Solids

TIC - Tentatively Identified Compound

TNI - The NELAC Institute

USDA - U.S. Department of Agriculture

VOA – Volatile Organic Analytes

VOC - Volatile Organic Compound

VP – Vice-President

Document No.: IR-QAM Revision No.: 3 Effective Date: 06/20/2014

Page 179 of 179

Appendix 3.

Laboratory Certifications, Accreditations, Validations

TestAmerica Irvine maintains certifications, accreditations, and approvals with numerous state and national entities. Programs vary but may include on-site audits, reciprocal agreements with another entity, performance testing evaluations, review of the QAM, SOPs, MDLs, training records, etc. At the time of this QAM revision, the laboratory has accreditation/certification/licensing with the following organizations:

CERTIFICATION / ACCREDITATION STATUS IRVINE LABORATORY (EPA ID CA01531)

State	Agency	Program	License Number	Latest Update	Expiration Date
CA	CDPH-NELAP	DW, WW, HW	01108CA	2/5/2013	01/31/14
CA	CDPH-ELAP	HW	2706	06/27/12	06/30/13
AK	DEC-DEH	DW	CA01531	11/06/12	6/30/13
AZ	DHS	DW, WW, HW	AZ0671	10/26/12	10/13/13
NV	DEP	DW, WW, RCRA	CA015312009A	10/2/12	07/31/13
НІ	DOH	DW		3/8/13	01/31/14
CNMI	DEQ	DW	MP002	3/28/13	01/31/14
GUAM	EPA	DW	12-002r	6/13/13	01/23/14
NM	DWB	DW		5/1/2013	01/31/14
OR	ORELAP	DW	4005	9/11/12	9/12/13
	CSDLAC	ww	10256	09/11/06	
	USDA	Foreign Soil	P330-09-00080	06/06/12	06/06/15
4	EPA	UCMR3	CA01531	9/5/12	
	EPA	ERLN/Water Laboratory Alliance (WLA)		8/26/11	

The certificates and accredited parameter lists are available for each State/Program at www.testamericainc.com under Analytical Services Search – Certifications.





CALIFORNIA STATE

ENVIRONMENTAL LABORATORY ACCREDITATION PROGRAM BRANCH

CERTIFICATE OF ENVIRONMENTAL LABORATORY ACCREDITATION

Is hereby granted to

Testamerica Irvine

Irvine

17461 Derian Avenue, Suite 100 Irvine, CA 92614-5817

Scope of the certificate is limited to the "Fields of Testing" which accompany this Certificate.

Continued accredited status depends on successful completion of on-site, proficiency testing studies, and payment of applicable fees.

This Certificate is granted in accordance with provisions of Section 100825, et seq. of the Health and Safety Code.

Certificate No.: 2706

Expiration Date: 06/30/2016

Effective Date: 07/01/2014

Richmond, California subject to forfeiture or revocation

David Mazzera, Ph.D., Assistant Division Chief
Division of Drinking Water and Environmental Management



State of California—Health and Human Services Agency California Department of Public Health



June 20, 2014

Kirk Miltimore
Testamerica Irvine
17461 Derian Avenue, Suite 100
Irvine, CA 92614-5817

Dear Kirk Miltimore:

Certificate No. 2706

This is to advise you that the laboratory named above continues to be certified as an environmental testing laboratory pursuant to the provisions of the Health and Safety Code (HSC), Division 101, Part 1, Chapter 4, Section 100825, et seq. Certification for all currently certified Fields of Testing that the laboratory has applied for renewal shall remain in effect until **06/30/2016** unless it is revoked.

Please note that the renewal application for certification is subject to an on-site process, and the continued use of this certificate is contingent upon:

- * successful completion of the on-site process;
- * acceptable performance in the required proficiency testing (PT) studies;
- * timely payment of all fees, including an annual fee due before June 30, 2015;
- * compliance with Environmental Laboratory Accreditation Program Branch (ELAPB); statutes (HSC, Section 100825, et seq.) and Regulations (California Code of Regulations (CCR), Title 22, Division 4, Chapter 19).

An updated certificate of the "Fields of Testing" will be issued to the laboratory upon successful completion of the on-site process.

The application for the renewal of this certificate must be received before the expiration date to remain in force according to the HSC100845(a).

Please note that the laboratory is required to notify ELAPB of any major changes in the laboratory such as the transfer of ownership, change of laboratory director, change in location, or structural alterations which may affect adversely the quality of analyses (HSC, Section 100845(b)(d)). Please include the above certificate number in all your correspondence with ELAPB.

If you have any questions, please contact ELAPB at (510) 620-3155.

Sincerely,

red Choske

David Mazzera, Ph.D., Assistant Division Chief

Division of Drinking Water and Environmental Management



CALIFORNIA DEPARTMENT OF PUBLIC HEALTH ENVIRONMENTAL LABORATORY ACCREDITATION PROGRAM Accredited Fields of Testing



Testamerica Irvine

Irvine

17461 Derian Avenue, Suite 100 **Certificate No.:** 2706 Renew Date: 6/30/2014

Irvine, CA 92614

Phone: (949) 261-1022

Field of	Testing	: 101 - Microbiology of Drinking Water	
101.010	001	Heterotrophic Bacteria	SM9215B
101.011	001	Heterotrophic Bacteria	SimPlate
101.020	001	Total Coliform	SM9221A,B
101.021	001	Fecal Coliform	SM9221E (MTF/EC)
101.022	001	E. coli	CFR 141.21(f)(6)(i) (MTF/EC+MUG)
101.060	002	Total Coliform	SM9223
101.060	003	E. coli	SM9223
101.070	002	Total Coliform	Colisure
101.070	003	E. coli	Colisure
101.115	001	Total Coliform	Colitag
101.115	002	E. coli	Colitag
101.120	001	Total Coliform (Enumeration)	SM9221A,B,C
101.130	001	Fecal Coliform (Enumeration)	SM9221E (MTF/EC)
101.160	001	Total Coliform (Enumeration)	SM9223
101.200	001	E. coli (Enumeration)	SM9223B
101.210	001	E. coli (Enumeration)	SM9221B.1/SM9221F-2006
Field of	Testing	: 102 - Inorganic Chemistry of Drinking Water	
Field of 102.020	Testing		EPA 180.1
		: 102 - Inorganic Chemistry of Drinking Water	
102.020	001	: 102 - Inorganic Chemistry of Drinking Water Turbidity	EPA 180.1
102.020 102.022	001	: 102 - Inorganic Chemistry of Drinking Water Turbidity Turbidity	EPA 180.1 SM2130B
102.020 102.022 102.030	001 001 003	: 102 - Inorganic Chemistry of Drinking Water Turbidity Turbidity Chloride	EPA 180.1 SM2130B EPA 300.0
102.020 102.022 102.030 102.030	001 001 003 005	: 102 - Inorganic Chemistry of Drinking Water Turbidity Turbidity Chloride Fluoride	EPA 180.1 SM2130B EPA 300.0 EPA 300.0
102.020 102.022 102.030 102.030 102.030	001 001 003 005 006	: 102 - Inorganic Chemistry of Drinking Water Turbidity Turbidity Chloride Fluoride Nitrate	EPA 180.1 SM2130B EPA 300.0 EPA 300.0
102.020 102.022 102.030 102.030 102.030 102.030	001 001 003 005 006	: 102 - Inorganic Chemistry of Drinking Water Turbidity Turbidity Chloride Fluoride Nitrate Nitrite	EPA 180.1 SM2130B EPA 300.0 EPA 300.0 EPA 300.0 EPA 300.0
102.020 102.022 102.030 102.030 102.030 102.030	001 001 003 005 006 007	: 102 - Inorganic Chemistry of Drinking Water Turbidity Turbidity Chloride Fluoride Nitrate Nitrite Sulfate	EPA 180.1 SM2130B EPA 300.0 EPA 300.0 EPA 300.0 EPA 300.0 EPA 300.0
102.020 102.022 102.030 102.030 102.030 102.030 102.030 102.040	001 001 003 005 006 007 010	: 102 - Inorganic Chemistry of Drinking Water Turbidity Turbidity Chloride Fluoride Nitrate Nitrite Sulfate Bromide	EPA 180.1 SM2130B EPA 300.0 EPA 300.0 EPA 300.0 EPA 300.0 EPA 300.0 EPA 300.1
102.020 102.022 102.030 102.030 102.030 102.030 102.030 102.040	001 001 003 005 006 007 010 001	: 102 - Inorganic Chemistry of Drinking Water Turbidity Turbidity Chloride Fluoride Nitrate Nitrite Sulfate Bromide Chlorite	EPA 180.1 SM2130B EPA 300.0 EPA 300.0 EPA 300.0 EPA 300.0 EPA 300.1 EPA 300.1
102.020 102.022 102.030 102.030 102.030 102.030 102.040 102.040 102.040	001 001 003 005 006 007 010 001 002 003	: 102 - Inorganic Chemistry of Drinking Water Turbidity Turbidity Chloride Fluoride Nitrate Nitrite Sulfate Bromide Chlorite Chlorate	EPA 180.1 SM2130B EPA 300.0 EPA 300.0 EPA 300.0 EPA 300.0 EPA 300.1 EPA 300.1
102.020 102.022 102.030 102.030 102.030 102.030 102.040 102.040 102.040 102.040	001 001 003 005 006 007 010 001 002 003	: 102 - Inorganic Chemistry of Drinking Water Turbidity Turbidity Chloride Fluoride Nitrate Nitrite Sulfate Bromide Chlorite Chlorate Bromate	EPA 180.1 SM2130B EPA 300.0 EPA 300.0 EPA 300.0 EPA 300.0 EPA 300.1 EPA 300.1 EPA 300.1
102.020 102.022 102.030 102.030 102.030 102.030 102.040 102.040 102.040 102.040 102.045	001 001 003 005 006 007 010 001 002 003 004	: 102 - Inorganic Chemistry of Drinking Water Turbidity Turbidity Chloride Fluoride Nitrate Nitrite Sulfate Bromide Chlorite Chlorate Bromate Perchlorate	EPA 180.1 SM2130B EPA 300.0 EPA 300.0 EPA 300.0 EPA 300.0 EPA 300.1 EPA 300.1 EPA 300.1 EPA 300.1 EPA 300.1
102.020 102.022 102.030 102.030 102.030 102.030 102.040 102.040 102.040 102.040 102.045 102.048	001 001 003 005 006 007 010 001 002 003 004 001	: 102 - Inorganic Chemistry of Drinking Water Turbidity Turbidity Chloride Fluoride Nitrate Nitrite Sulfate Bromide Chlorite Chlorate Bromate Perchlorate Perchlorate	EPA 180.1 SM2130B EPA 300.0 EPA 300.0 EPA 300.0 EPA 300.0 EPA 300.1 EPA 300.1 EPA 300.1 EPA 300.1 EPA 300.1 EPA 300.1
102.020 102.022 102.030 102.030 102.030 102.030 102.040 102.040 102.040 102.045 102.048 102.100	001 001 003 005 006 007 010 001 002 003 004 001 001	: 102 - Inorganic Chemistry of Drinking Water Turbidity Turbidity Chloride Fluoride Nitrate Nitrite Sulfate Bromide Chlorite Chlorate Bromate Perchlorate Perchlorate Alkalinity	EPA 180.1 SM2130B EPA 300.0 EPA 300.0 EPA 300.0 EPA 300.0 EPA 300.1 EPA 300.1

102.121	001	Hardness	SM2340C
102.130	001	Conductivity	SM2510B
102.140	001	Total Dissolved Solids	SM2540C
102.145	001	Total Dissolved Solids	EPA 160.1
102.163	001	Chlorine, Free and Total	SM4500-CI G
102.190	001	Cyanide, Total	SM4500-CN E
102.192	001	Cyanide, amenable	SM4500-CN G
102.200	001	Fluoride	SM4500-F C
102.210	001	рН	SM4500-H+ B
102.212	001	рН	EPA 150.1
102.263	002	TOC/DOC	SM5310C
102.270	001	Surfactants	SM5540C
102.520	001	Calcium	EPA 200.7
102.520	002	Magnesium	EPA 200.7
102.520	003	Potassium	EPA 200.7
102.520	004	Silica	EPA 200.7
102.520	005	Sodium	EPA 200.7
102.520	006	Hardness (calculation)	EPA 200.7
Field of	Testing	: 103 - Toxic Chemical Elements of Drinking Wa	ater
103.130	001	Aluminum	EPA 200.7
103.130	003	Barium	EPA 200.7
103.130	004	Beryllium	EPA 200.7
103.130	005	Cadmium	EPA 200.7
103.130	007	Chromium	EPA 200.7
103.130	800	Copper	EPA 200.7
103.130	009	Iron	EPA 200.7
103.130	011	Manganese	EPA 200.7
103.130	012	Nickel	EPA 200.7
103.130	015	Silver	EPA 200.7
103.130	~ 4 -	Zinc	EDA 000 7
103.140	017	ZIIIC	EPA 200.7
		Aluminum	EPA 200.8
103.140	001		
1 <u>03.140</u> 1 <u>03.140</u>	001 002	Aluminum	EPA 200.8
-	001 002 003	Aluminum Antimony	EPA 200.8 EPA 200.8
103.140	001 002 003 004	Aluminum Antimony Arsenic	EPA 200.8 EPA 200.8
103.140	001 002 003 004 005	Aluminum Antimony Arsenic Barium	EPA 200.8 EPA 200.8 EPA 200.8 EPA 200.8
103.140 103.140 103.140	001 002 003 004 005 006	Aluminum Antimony Arsenic Barium Beryllium	EPA 200.8 EPA 200.8 EPA 200.8 EPA 200.8 EPA 200.8
103.140 103.140 103.140 103.140	001 002 003 004 005 006	Aluminum Antimony Arsenic Barium Beryllium Cadmium	EPA 200.8
103.140 103.140 103.140 103.140 103.140	001 002 003 004 005 006 007	Aluminum Antimony Arsenic Barium Beryllium Cadmium Chromium	EPA 200.8
103.140 103.140 103.140 103.140 103.140 103.140	001 002 003 004 005 006 007 008	Aluminum Antimony Arsenic Barium Beryllium Cadmium Chromium Copper	EPA 200.8 EPA 200.8

103.140	012	Nickel	EPA 200.8
103.140	013	Selenium	EPA 200.8
103.140	014	Silver	EPA 200.8
103.140	015	Thallium	EPA 200.8
103.140	016	Zinc	EPA 200.8
103.160	001	Mercury	EPA 245.1
103.310	001	Chromium (VI)	EPA 218.6
Field of	Testing	: 104 - Volatile Organic Chemistry of Drinking W	/ater
104.030	001	1,2-Dibromoethane	EPA 504.1
104.030	002	1,2-Dibromo-3-chloropropane	EPA 504.1
104.035	001	1,2,3-Trichloropropane	SRL 524M-TCP
104.040	000	Volatile Organic Compounds	EPA 524.2
104.040	001	Benzene	EPA 524.2
104.040	002	Bromobenzene	EPA 524.2
104.040	003	Bromochloromethane	EPA 524.2
104.040	006	Bromomethane	EPA 524.2
104.040	007	n-Butylbenzene	EPA 524.2
104.040	800	sec-Butylbenzene	EPA 524.2
104.040	009	tert-Butylbenzene	EPA 524.2
104.040	010	Carbon Tetrachloride	EPA 524.2
104.040	011	Chlorobenzene	EPA 524.2
104.040	012	Chloroethane	EPA 524.2
104.040	014	Chloromethane	EPA 524.2
104.040	015	2-Chlorotoluene	EPA 524.2
104.040	016	4-Chlorotoluene	EPA 524.2
104.040	018	Dibromomethane	EPA 524.2
104.040	019	1,3-Dichlorobenzene	EPA 524.2
104.040	020	1,2-Dichlorobenzene	EPA 524.2
104.040	021	1,4-Dichlorobenzene	EPA 524.2
104.040	022	Dichlorodifluoromethane	EPA 524.2
104.040	023	1,1-Dichloroethane	EPA 524.2
104.040	024	1,2-Dichloroethane	EPA 524.2
104.040	025	1,1-Dichloroethene	EPA 524.2
104.040	026	cis-1,2-Dichloroethene	EPA 524.2
104.040	027	trans-1,2-Dichloroethene	EPA 524.2
104.040	028	Dichloromethane	EPA 524.2
104.040	029	1,2-Dichloropropane	EPA 524.2
104.040	030	1,3-Dichloropropane	EPA 524.2
104.040	031	2,2-Dichloropropane	EPA 524.2
104.040	032	1,1-Dichloropropene	EPA 524.2
	_		

104.040	033	cis-1,3-Dichloropropene	EPA 524.2
104.040	034	trans-1,3-Dichloropropene	EPA 524.2
104.040	035	Ethylbenzene	EPA 524.2
104.040	036	Hexachlorobutadiene	EPA 524.2
104.040	037	Isopropylbenzene	EPA 524.2
104.040	038	4-Isopropyltoluene	EPA 524.2
104.040	039	Naphthalene	EPA 524.2
104.040	040	Nitrobenzene	EPA 524.2
104.040	041	N-propylbenzene	EPA 524.2
104.040	042	Styrene	EPA 524.2
104.040	043	1,1,1,2-Tetrachloroethane	EPA 524.2
104.040	044	1,1,2,2-Tetrachloroethane	EPA 524.2
104.040	045	Tetrachloroethene	EPA 524.2
104.040	046	Toluene	EPA 524.2
104.040	047	1,2,3-Trichlorobenzene	EPA 524.2
104.040	048	1,2,4-Trichlorobenzene	EPA 524.2
104.040	049	1,1,1-Trichloroethane	EPA 524.2
104.040	050	1,1,2-Trichloroethane	EPA 524.2
104.040	051	Trichloroethene	EPA 524.2
104.040	052	Trichlorofluoromethane	EPA 524.2
104.040	053	1,2,3-Trichloropropane	EPA 524.2
104.040	054	1,2,4-Trimethylbenzene	EPA 524.2
104.040	055	1,3,5-Trimethylbenzene	EPA 524.2
104.040	056	Vinyl Chloride	EPA 524.2
104.040	057	Xylenes, Total	EPA 524.2
104.040	058	Hexachloroethane	EPA 524.2
104.040	059	Federal regulated VOCs, excluding vinyl chloride	EPA 524.2
104.040	060	Federal unregulated VOCs	EPA 524.2
104.045	001	Bromodichloromethane	EPA 524.2
104.045	002	Bromoform	EPA 524.2
104.045	003	Chloroform	EPA 524.2
104.045	004	Dibromochloromethane	EPA 524.2
104.045	005	Trihalomethanes	EPA 524.2
104.050	002	Methyl tert-butyl Ether (MTBE)	EPA 524.2
104.050	004	tert-Amyl Methyl Ether (TAME)	EPA 524.2
104.050	005	Ethyl tert-butyl Ether (ETBE)	EPA 524.2
104.050	006	Trichlorotrifluoroethane	EPA 524.2
104.050	011	Oxygenates	EPA 524.2

Field of Testing: 105 - Semi-volatile Organic Chemistry of Drinking Water				
105.010 002	Alachlor	EPA 505		

Testamerica Irvine Certificate No 2706
Renew Date: 6/30/2014

105.010 004	Chlordane	EPA 505
105.010 005	Dieldrin	EPA 505
105.010 006	Endrin	EPA 505
105.010 007	Heptachlor	EPA 505
105.010 008	Heptachlor Epoxide	EPA 505
105.010 009	Hexachlorobenzene	EPA 505
105.010 010	Hexachlorocyclopentadiene	EPA 505
105.010 011	Lindane	EPA 505
105.010 012	Methoxychlor	EPA 505
105.010 014	Toxaphene	EPA 505
105.010 015	PCBs as Aroclors (screen)	EPA 505
105.010 016	PCB-1016	EPA 505
105.010 017	PCB-1221	EPA 505
105.010 018	PCB-1232	EPA 505
105.010 019	PCB-1242	EPA 505
105.010 020	PCB-1248	EPA 505
105.010 021	PCB-1254	EPA 505
105.010 022	PCB-1260	EPA 505
105.050 001	Alachlor	EPA 508.1
105.050 005	Chlordane (total)	EPA 508.1
105.050 009	Dieldrin	EPA 508.1
105.050 010	Endrin	EPA 508.1
105.050 011	Heptachlor	EPA 508.1
105.050 012	Heptachlor Epoxide	EPA 508.1
105.050 013	Hexachlorobenzene	EPA 508.1
105.050 014	Hexachlorocyclopentadiene	EPA 508.1
105.050 015	Lindane	EPA 508.1
105.050 016	Methoxychlor	EPA 508.1
105.050 021	PCB-1016	EPA 508.1
105.050 022	PCB-1221	EPA 508.1
105.050 023	PCB-1232	EPA 508.1
105.050 024	PCB-1242	EPA 508.1
105.050 025	PCB-1248	EPA 508.1
105.050 026	PCB-1254	EPA 508.1
105.050 027	PCB-1260	EPA 508.1
105.050 028	PCBs as Aroclors	EPA 508.1
105.050 030	Chlorinated Pesticides	EPA 508.1
105.083 001	2,4-D	EPA 515.4
105.083 002	Dinoseb	EPA 515.4
105.083 003	Pentachlorophenol	EPA 515.4
105.083 004	Picloram	EPA 515.4

Testamerica Irvine Certificate No 2706
Renew Date: 6/30/2014

105.083	005	2,4,5-TP	EPA 515.4
105.083	006	Dalapon	EPA 515.4
105.083	007	Bentazon	EPA 515.4
105.083	800	Dicamba	EPA 515.4
105.083	009	Chlorinated Acids	EPA 515.4
105.090	001	Alachlor	EPA 525.2
105.090	002	Aldrin	EPA 525.2
105.090	003	Atrazine	EPA 525.2
105.090	004	Benzo(a)pyrene	EPA 525.2
105.090	005	Butachlor	EPA 525.2
105.090	007	Dieldrin	EPA 525.2
105.090	800	Di(2-ethylhexyl) Adipate	EPA 525.2
105.090	009	Di(2-ethylhexyl) Phthalate	EPA 525.2
105.090	013	Endrin	EPA 525.2
105.090	016	Hexachlorobenzene	EPA 525.2
105.090	017	Hexachlorocyclopentadiene	EPA 525.2
105.090	018	Lindane	EPA 525.2
105.090	019	Methoxychlor	EPA 525.2
105.090	020	Metolachlor	EPA 525.2
105.090	021	Metribuzin	EPA 525.2
105.090	022	Molinate	EPA 525.2
105.090	024	Propachlor	EPA 525.2
105.090	025	Simazine	EPA 525.2
105.090	028	Thiobencarb	EPA 525.2
105.090	029	Polynuclear Aromatic Hydrocarbons	EPA 525.2
105.090	030	Adipates	EPA 525.2
105.090	031	Phthalates	EPA 525.2
105.090	032	Other Extractables	EPA 525.2
105.090	034	Pesticides	EPA 525.2
105.100	000	Carbamates	EPA 531.1
105.100	001	Aldicarb	EPA 531.1
105.100	002	Aldicarb Sulfone	EPA 531.1
105.100	003	Aldicarb Sulfoxide	EPA 531.1
105.100	004	Carbaryl	EPA 531.1
105.100	005	Carbofuran	EPA 531.1
105.100	006	3-Hydroxycarbofuran	EPA 531.1
105.100	007	Methomyl	EPA 531.1
105.100	008	Oxamyl	EPA 531.1
105.100	009	Thiobencarb	EPA 531.1
105.120	001	Glyphosate	EPA 547
105.140		Endothall	EPA 548.1
100.140	001		

105.150			
-		Diquat	EPA 549.2
105.200	001	Bromoacetic Acid	EPA 552.2
105.200	002	Bromochloroacetic Acid	EPA 552.2
105.200	003	Chloroacetic Acid	EPA 552.2
105.200	005	Dibromoacetic Acid	EPA 552.2
105.200	006	Dichloroacetic Acid	EPA 552.2
105.200	007	Trichloroacetic Acid	EPA 552.2
105.200	800	Haloacetic Acids (HAA5)	EPA 552.2
105.200	009	Haloacetic Acids	EPA 552.2
Field of	Testing	: 106 - Radiochemistry of Drinking Water	
106.092	001	Uranium	EPA 200.8
Field of	Testing	: 107 - Microbiology of Wastewater	
107.010	001	Heterotrophic Bacteria	SM9215B
107.020	001	Total Coliform	SM9221B
107.030	001	Total Coliform with Chlorine Present	SM9221B
107.040	001	Fecal Coliform	SM9221C,E (MTF/EC)
107.050	001	Fecal Coliform with Chlorine Present	SM9221E
107.100	001	Fecal Streptococci	SM9230B
107.100	002	Enterococci	SM9230B
107.242	001	Enterococci	Enterolert
107.245	001	E. coli	SM9223
Field of	Testing	: 108 - Inorganic Chemistry of Wastewater	
108.020	001	Conductivity	EPA 120.1
108.090	001	Residue, Volatile	EPA 160.4
108.110			
	001	Turbidity	EPA 180.1
108.112		Turbidity Boron	EPA 180.1 EPA 200.7
1 <u>08.112</u> 108.112	001	•	
-	001 002	Boron	EPA 200.7
108.112	001 002 003	Boron Calcium	EPA 200.7 EPA 200.7
1 <u>08.112</u> 1 <u>08.112</u>	001 002 003 004	Boron Calcium Hardness (calculation)	EPA 200.7 EPA 200.7
108.112 108.112 108.112	001 002 003 004 005	Boron Calcium Hardness (calculation) Magnesium	EPA 200.7 EPA 200.7 EPA 200.7 EPA 200.7
108.112 108.112 108.112 108.112	001 002 003 004 005 006	Boron Calcium Hardness (calculation) Magnesium Potassium	EPA 200.7 EPA 200.7 EPA 200.7 EPA 200.7 EPA 200.7
108.112 108.112 108.112 108.112 108.112	001 002 003 004 005 006	Boron Calcium Hardness (calculation) Magnesium Potassium Silica	EPA 200.7 EPA 200.7 EPA 200.7 EPA 200.7 EPA 200.7 EPA 200.7
108.112 108.112 108.112 108.112 108.112 108.112	001 002 003 004 005 006	Boron Calcium Hardness (calculation) Magnesium Potassium Silica Sodium	EPA 200.7
108.112 108.112 108.112 108.112 108.112 108.112 108.120	001 002 003 004 005 006 007	Boron Calcium Hardness (calculation) Magnesium Potassium Silica Sodium Bromide	EPA 200.7 EPA 300.0
108.112 108.112 108.112 108.112 108.112 108.112 108.120 108.120	001 002 003 004 005 006 007 001	Boron Calcium Hardness (calculation) Magnesium Potassium Silica Sodium Bromide Chloride	EPA 200.7 EPA 200.7 EPA 200.7 EPA 200.7 EPA 200.7 EPA 200.7 EPA 300.0 EPA 300.0
108.112 108.112 108.112 108.112 108.112 108.120 108.120 108.120	001 002 003 004 005 006 007 001 002	Boron Calcium Hardness (calculation) Magnesium Potassium Silica Sodium Bromide Chloride Fluoride	EPA 200.7 EPA 300.0 EPA 300.0 EPA 300.0
108.112 108.112 108.112 108.112 108.112 108.120 108.120 108.120 108.120	001 002 003 004 005 006 007 001 002 003	Boron Calcium Hardness (calculation) Magnesium Potassium Silica Sodium Bromide Chloride Fluoride Nitrate	EPA 200.7 EPA 200.7 EPA 200.7 EPA 200.7 EPA 200.7 EPA 200.7 EPA 300.0 EPA 300.0 EPA 300.0 EPA 300.0
108.112 108.112 108.112 108.112 108.112 108.120 108.120 108.120 108.120 108.120	001 002 003 004 005 006 007 001 002 003 004	Boron Calcium Hardness (calculation) Magnesium Potassium Silica Sodium Bromide Chloride Fluoride Nitrate Nitrite	EPA 200.7 EPA 200.7 EPA 200.7 EPA 200.7 EPA 200.7 EPA 200.7 EPA 300.0 EPA 300.0 EPA 300.0 EPA 300.0 EPA 300.0
108.112 108.112 108.112 108.112 108.112 108.120 108.120 108.120 108.120 108.120 108.120	001 002 003 004 005 006 007 001 002 003 004 005	Boron Calcium Hardness (calculation) Magnesium Potassium Silica Sodium Bromide Chloride Fluoride Nitrate Nitrite Nitrate-nitrite	EPA 200.7 EPA 200.7 EPA 200.7 EPA 200.7 EPA 200.7 EPA 200.7 EPA 300.0 EPA 300.0 EPA 300.0 EPA 300.0 EPA 300.0 EPA 300.0

108.121	005	Nitrite	EPA 300.1
	001	Ammonia	EPA 350.1
	001	Kjeldahl Nitrogen	EPA 351.2
-	001	Phosphorus, Total	EPA 365.3
	001	Chemical Oxygen Demand	EPA 410.4
	001	Total Recoverable Petroleum Hydrocarbons	EPA 418.1
-	001	Phenols, Total	EPA 420.1
-	001	Oil and Grease	EPA 1664A
-	001	Color	SM2120B-2001
-	001	Turbidity	SM2130B
108.400	001	Acidity	SM2310B
108.410	001	Alkalinity	SM2320B
108.420	001	Hardness (calculation)	SM2340B
108.421	001	Hardness	SM2340C
108.430	001	Conductivity	SM2510B
108.440	001	Residue, Total	SM2540B
108.441	001	Residue, Filterable TDS	SM2540C
108.442	001	Residue, Non-filterable TSS	SM2540D
108.443	001	Residue, Settleable	SM2540F
108.465	001	Chlorine, Total	SM4500-CI G
108.470	001	Cyanide, Manual Distillation	SM4500-CN C
108.472	001	Cyanide, Total	SM4500-CN E
108.473	001	Cyanide, amenable	SM4500-CN G
108.490	001	рН	SM4500-H+ B
108.492	001	Ammonia	SM4500-NH3 C (19th/20th)
108.493	001	Ammonia	SM4500-NH3 D or E (19th/20th)
108.497	001	Ammonia	SM4500-NH3 G (19th/20th)
108.531	001	Dissolved Oxygen	SM4500-O G
108.580	001	Sulfide	SM4500-S= D
108.590	001	Biochemical Oxygen Demand	SM5210B
108.591	001	Carbonaceous BOD	SM5210B
108.602	001	Chemical Oxygen Demand	SM5220D
108.610	001	Total Organic Carbon	SM5310B
108.640	001	Surfactants	SM5540C
Field of T	esting	: 109 - Toxic Chemical Elements of Wastewate	
109.010	001	Aluminum	EPA 200.7
109.010	002	Antimony	EPA 200.7
109.010	003	Arsenic	EPA 200.7
109.010	004	Barium	EPA 200.7
109.010	005	Beryllium	EPA 200.7

100.010	007	Codming	EPA 200.7
109.010		Cadmium	
109.010		Chromium	EPA 200.7
109.010		Cobalt	EPA 200.7
109.010		Copper	EPA 200.7
109.010	012	Iron	EPA 200.7
109.010		Lead	EPA 200.7
109.010		Manganese	EPA 200.7
109.010	016	Molybdenum	EPA 200.7
109.010	017	Nickel	EPA 200.7
109.010	019	Selenium	EPA 200.7
109.010	021	Silver	EPA 200.7
109.010	023	Thallium	EPA 200.7
109.010	024	Tin	EPA 200.7
109.010	026	Vanadium	EPA 200.7
109.010	027	Zinc	EPA 200.7
109.020	001	Aluminum	EPA 200.8
109.020	002	Antimony	EPA 200.8
109.020	003	Arsenic	EPA 200.8
109.020	004	Barium	EPA 200.8
109.020	005	Beryllium	EPA 200.8
109.020	006	Cadmium	EPA 200.8
109.020	007	Chromium	EPA 200.8
109.020	800	Cobalt	EPA 200.8
109.020	009	Copper	EPA 200.8
109.020	010	Lead	EPA 200.8
109.020	011	Manganese	EPA 200.8
109.020	012	Molybdenum	EPA 200.8
109.020	013	Nickel	EPA 200.8
109.020	014	Selenium	EPA 200.8
109.020	015	Silver	EPA 200.8
109.020	016	Thallium	EPA 200.8
109.020	017	Vanadium	EPA 200.8
109.020	018	Zinc	EPA 200.8
109.104	001	Chromium (VI)	EPA 218.6
109.190	001	Mercury	EPA 245.1
109.811	001	Chromium (VI)	SM3500-Cr D (18th/19th)
109.824		Iron	SM3500-Fe B (20th)
109.825		Iron	SM3500-Fe D (18th/19th)

Field of Testing: 110 - Volatile Organic Chemistry of Wastewater				
110.040 040	Halogenated Hydrocarbons	EPA 624		

110.040	041	Aromatic Compounds	EPA 624
110.040	042	Oxygenates	EPA 624
110.040	043	Other Volatile Organics	EPA 624
Field of	Testing	: 111 - Semi-volatile Organic Chemistry of Wast	ewater
111.101	032	Polynuclear Aromatic Hydrocarbons	EPA 625
111.101	034	Phthalates	EPA 625
111.120	048	N-nitrosodimethylamine	EPA 1625
111.120	049	N-nitroso-di-n-propylamine	EPA 1625
111.170	030	Organochlorine Pesticides	EPA 608
111.170	031	PCBs	EPA 608
111.273	001	Oil and Grease	EPA 1664A
Field of	Гesting	: 114 - Inorganic Chemistry of Hazardous Waste	
114.010	001	Antimony	EPA 6010B
114.010	002	Arsenic	EPA 6010B
114.010	003	Barium	EPA 6010B
114.010	004	Beryllium	EPA 6010B
114.010	005	Cadmium	EPA 6010B
114.010	006	Chromium	EPA 6010B
114.010	007	Cobalt	EPA 6010B
114.010	800	Copper	EPA 6010B
114.010	009	Lead	EPA 6010B
114.010	010	Molybdenum	EPA 6010B
114.010	011	Nickel	EPA 6010B
114.010	012	Selenium	EPA 6010B
114.010	013	Silver	EPA 6010B
114.010	014	Thallium	EPA 6010B
114.010	015	Vanadium	EPA 6010B
114.010	016	Zinc	EPA 6010B
114.020	001	Antimony	EPA 6020
114.020	002	Arsenic	EPA 6020
114.020	003	Barium	EPA 6020
114.020	004	Beryllium	EPA 6020
114.020	005	Cadmium	EPA 6020
114.020	006	Chromium	EPA 6020
114.020	007	Cobalt	EPA 6020
114.020	800	Copper	EPA 6020
114.020	009	Lead	EPA 6020
114.020	010	Molybdenum	EPA 6020
114.020	011	Nickel	EPA 6020
114.020	012	Selenium	EPA 6020

114.020	013	Silver	EPA 6020
114.020	013	Thallium	EPA 6020
114.020	015	Vanadium	EPA 6020
114.020	016	Zinc	EPA 6020
114.103	001	Chromium (VI)	EPA 7196A
114.106	001	Chromium (VI)	EPA 7199
114.140		Mercury	EPA 7470A
114.141	001	Mercury	EPA 7471A
114.222	001	Cyanide	EPA 9014
114.230	001	Sulfides, Total	EPA 9034
114.240	001	·	EPA 9040B
114.241	001	Corrosivity - pH Determination Corrosivity - pH Determination	EPA 9045C
114.250		Fluoride	EPA 9056
114.270		Fluoride	EPA 9214
-			
114.280		Organic Lead	HML 939-M
		: 115 - Extraction Test of Hazardous Waste	
115.020	001	Toxicity Characteristic Leaching Procedure (TCLP)	EPA 1311
115.030	001	Waste Extraction Test (WET)	CCR Chapter11, Article 5, Appendix II
115.040	001	Synthetic Precipitation Leaching Procedure (SPLP)	EPA 1312
Field of Testing: 116 - Volatile Organic Chemistry of Hazardous Waste			
		i i i o i o i a i i o o i garino o i o i i i a zara o a	
116.020		Ethanol	EPA 8015B
116.020	009	Ethanol	EPA 8015B
116.020 116.020	009 015	Ethanol Methanol	EPA 8015B EPA 8015B
116.020 116.020 116.030	009 015 001	Ethanol Methanol Gasoline-range Organics	EPA 8015B EPA 8015B EPA 8015B
116.020 116.020 116.030 116.040	009 015 001 002	Ethanol Methanol Gasoline-range Organics Benzene	EPA 8015B EPA 8015B EPA 8015B EPA 8021B
116.020 116.020 116.030 116.040 116.040	009 015 001 002 039	Ethanol Methanol Gasoline-range Organics Benzene Ethylbenzene	EPA 8015B EPA 8015B EPA 8015B EPA 8021B EPA 8021B
116.020 116.020 116.030 116.040 116.040	009 015 001 002 039 041	Ethanol Methanol Gasoline-range Organics Benzene Ethylbenzene Methyl tert-butyl Ether (MTBE)	EPA 8015B EPA 8015B EPA 8015B EPA 8021B EPA 8021B EPA 8021B
116.020 116.020 116.030 116.040 116.040 116.040	009 015 001 002 039 041 047	Ethanol Methanol Gasoline-range Organics Benzene Ethylbenzene Methyl tert-butyl Ether (MTBE) Toluene	EPA 8015B EPA 8015B EPA 8015B EPA 8021B EPA 8021B EPA 8021B EPA 8021B
116.020 116.020 116.030 116.040 116.040 116.040 116.040	009 015 001 002 039 041 047 056	Ethanol Methanol Gasoline-range Organics Benzene Ethylbenzene Methyl tert-butyl Ether (MTBE) Toluene Xylenes, Total	EPA 8015B EPA 8015B EPA 8015B EPA 8021B EPA 8021B EPA 8021B EPA 8021B EPA 8021B EPA 8021B
116.020 116.020 116.030 116.040 116.040 116.040 116.040 116.080	009 015 001 002 039 041 047 056 000	Ethanol Methanol Gasoline-range Organics Benzene Ethylbenzene Methyl tert-butyl Ether (MTBE) Toluene Xylenes, Total Volatile Organic Compounds	EPA 8015B EPA 8015B EPA 8015B EPA 8021B
116.020 116.020 116.030 116.040 116.040 116.040 116.040 116.080	009 015 001 002 039 041 047 056 000 120	Ethanol Methanol Gasoline-range Organics Benzene Ethylbenzene Methyl tert-butyl Ether (MTBE) Toluene Xylenes, Total Volatile Organic Compounds Oxygenates	EPA 8015B EPA 8015B EPA 8015B EPA 8021B
116.020 116.020 116.030 116.040 116.040 116.040 116.040 116.080 116.080	009 015 001 002 039 041 047 056 000 120 001	Ethanol Methanol Gasoline-range Organics Benzene Ethylbenzene Methyl tert-butyl Ether (MTBE) Toluene Xylenes, Total Volatile Organic Compounds Oxygenates Total Petroleum Hydrocarbons - Gasoline	EPA 8015B EPA 8015B EPA 8015B EPA 8021B
116.020 116.020 116.030 116.040 116.040 116.040 116.080 116.080 116.100 116.110	009 015 001 002 039 041 047 056 000 120 001 010	Ethanol Methanol Gasoline-range Organics Benzene Ethylbenzene Methyl tert-butyl Ether (MTBE) Toluene Xylenes, Total Volatile Organic Compounds Oxygenates Total Petroleum Hydrocarbons - Gasoline BTEX and MTBE	EPA 8015B EPA 8015B EPA 8015B EPA 8021B EPA 8021B EPA 8021B EPA 8021B EPA 8021B EPA 8021B LUFT GC/MS LUFT GC/MS LUFT
116.020 116.020 116.030 116.040 116.040 116.040 116.080 116.080 116.100 116.110	009 015 001 002 039 041 047 056 000 120 001 010 001 Testing	Ethanol Methanol Gasoline-range Organics Benzene Ethylbenzene Methyl tert-butyl Ether (MTBE) Toluene Xylenes, Total Volatile Organic Compounds Oxygenates Total Petroleum Hydrocarbons - Gasoline BTEX and MTBE Total Petroleum Hydrocarbons - Gasoline	EPA 8015B EPA 8015B EPA 8015B EPA 8021B EPA 8021B EPA 8021B EPA 8021B EPA 8021B EPA 8021B LUFT GC/MS LUFT GC/MS LUFT
116.020 116.020 116.030 116.040 116.040 116.040 116.040 116.080 116.100 116.100 116.110	009 015 001 002 039 041 047 056 000 120 001 010 001 Testing	Ethanol Methanol Gasoline-range Organics Benzene Ethylbenzene Methyl tert-butyl Ether (MTBE) Toluene Xylenes, Total Volatile Organic Compounds Oxygenates Total Petroleum Hydrocarbons - Gasoline BTEX and MTBE Total Petroleum Hydrocarbons - Gasoline	EPA 8015B EPA 8015B EPA 8015B EPA 8021B EPA 8021B EPA 8021B EPA 8021B EPA 8021B EPA 8021B EPA 6021B EPA 6021B EPA 8021B EPA 8021B
116.020 116.020 116.030 116.040 116.040 116.040 116.080 116.100 116.100 116.110 Field of	009 015 001 002 039 041 047 056 000 120 001 Testing 001 001	Ethanol Methanol Gasoline-range Organics Benzene Ethylbenzene Methyl tert-butyl Ether (MTBE) Toluene Xylenes, Total Volatile Organic Compounds Oxygenates Total Petroleum Hydrocarbons - Gasoline BTEX and MTBE Total Petroleum Hydrocarbons - Gasoline 117 - Semi-volatile Organic Chemistry of Hazar Diesel-range Total Petroleum Hydrocarbons	EPA 8015B EPA 8015B EPA 8015B EPA 8021B EPA 8021B EPA 8021B EPA 8021B EPA 8021B EPA 8021B LUFT GC/MS LUFT GC/MS LUFT GC/MS LUFT ardous Waste EPA 8015B
116.020 116.020 116.030 116.040 116.040 116.040 116.040 116.080 116.100 116.100 116.110 Field of 117.016	009 015 001 002 039 041 047 056 000 120 001 010 001 Testing 001 001	Ethanol Methanol Gasoline-range Organics Benzene Ethylbenzene Methyl tert-butyl Ether (MTBE) Toluene Xylenes, Total Volatile Organic Compounds Oxygenates Total Petroleum Hydrocarbons - Gasoline BTEX and MTBE Total Petroleum Hydrocarbons - Gasoline 117 - Semi-volatile Organic Chemistry of Haza Diesel-range Total Petroleum Hydrocarbons Diesel-range Total Petroleum Hydrocarbons	EPA 8015B EPA 8015B EPA 8015B EPA 8021B EPA 8021B EPA 8021B EPA 8021B EPA 8021B EPA 8020B EPA 8020B EPA 8260B LUFT GC/MS LUFT GC/MS LUFT ardous Waste EPA 8015B LUFT
116.020 116.020 116.030 116.040 116.040 116.040 116.080 116.100 116.110 Field of 117.010 117.017	009 015 001 002 039 041 047 056 000 120 001 010 001 Testing 001 001	Ethanol Methanol Gasoline-range Organics Benzene Ethylbenzene Methyl tert-butyl Ether (MTBE) Toluene Xylenes, Total Volatile Organic Compounds Oxygenates Total Petroleum Hydrocarbons - Gasoline BTEX and MTBE Total Petroleum Hydrocarbons - Gasoline 117 - Semi-volatile Organic Chemistry of Haza Diesel-range Total Petroleum Hydrocarbons Diesel-range Total Petroleum Hydrocarbons TRPH Screening	EPA 8015B EPA 8015B EPA 8015B EPA 8021B EPA 8021B EPA 8021B EPA 8021B EPA 8021B EPA 8021B EPA GOUTH GOWNS LUFT GC/MS LUFT GC/MS LUFT GC/MS LUFT GC/MS LUFT GE/MS LUFT GE/MS LUFT GE/MS LUFT GE/MS LUFT GE/MS
116.020 116.020 116.030 116.040 116.040 116.040 116.040 116.080 116.100 116.100 116.110 Field of 117.010 117.016 117.017	009 015 001 002 039 041 047 056 000 120 001 010 001 Testing 001 001 001 001 001 000 073	Ethanol Methanol Gasoline-range Organics Benzene Ethylbenzene Methyl tert-butyl Ether (MTBE) Toluene Xylenes, Total Volatile Organic Compounds Oxygenates Total Petroleum Hydrocarbons - Gasoline BTEX and MTBE Total Petroleum Hydrocarbons - Gasoline 117 - Semi-volatile Organic Chemistry of Haza Diesel-range Total Petroleum Hydrocarbons Diesel-range Total Petroleum Hydrocarbons TRPH Screening Extractable Organics	EPA 8015B EPA 8015B EPA 8015B EPA 8021B EPA 8260B EPA 8260B LUFT GC/MS LUFT GC/MS LUFT EPA 8015B LUFT EPA 8015B LUFT EPA 8270C

117.111	075	Phthalates	EPA 8270C
117.111	076	Other Extractables	EPA 8270C
117.150	001	Acetaldehyde	EPA 8315A
117.150	005	Formaldehyde	EPA 8315A
117.210	000	Organochlorine Pesticides	EPA 8081A
117.220	000	PCBs	EPA 8082
Field of	Testing	g: 120 - Physical Properties of Hazardous Waste	
120.010	001	Ignitability	EPA 1010
120.070	001	Corrosivity - pH Determination	EPA 9040B
120.080	001	Corrosivity - pH Determination	EPA 9045C
Field of	Testing	: 126 - Microbiology of Recreational Water	
126.010	001	Total Coliform (Enumeration)	SM9221A,B,C
126.030	001	Fecal Coliform (Enumeration)	SM9221E
126.050	001	Total Coliform and E. coli	SM9223
126.080	001	Enterococci	IDEXX





CALIFORNIA STATE

ENVIRONMENTAL LABORATORY ACCREDITATION PROGRAM

CERTIFICATE OF ENVIRONMENTAL LABORATORY ACCREDITATION

Is hereby granted to

TestAmerica Denver

4955 Yarrow Street Arvada, CO 80002

Scope of the certificate is limited to the "Fields of Testing" which accompany this Certificate.

Continued accredited status depends on successful completion of on-site, proficiency testing studies, and payment of applicable fees.

This Certificate is granted in accordance with provisions of Section 100825, et seq. of the Health and Safety Code.

Certificate No.: 2513

Expiration Date: 08/31/2016

Effective Date: 09/01/2014

Richmond, California subject to forfeiture or revocation

Christine Sotelo, Chief

California State Environmental Laboratory Accreditation Program

NOTICE

The "List of Approved Fields of Testing and Analytes", as stated on this certificate will be sent to your laboratory upon completion of the entire certification process, which includes an on-site inspection and participation in the appropriate PT studies.



California Environmental Protection Agency

State Water Resources Control Board



Environmental Laboratory Accreditation Program

August 28, 2014

William S. Cicero TestAmerica Denver 4955 Yarrow Street Arvada, CO 80002

Dear William S. Cicero:

Certificate No. 2513

This is to advise you that the laboratory named above continues to be certified as an environmental testing laboratory pursuant to the provisions of the Health and Safety Code (HSC), Division 101, Part 1, Chapter 4, Section 100825, et seq. Certification for all currently certified Fields of Testing that the laboratory has applied for renewal shall remain in effect until **08/31/2016** unless it is revoked.

Please note that the renewal application for certification is subject to an on-site process, and the continued use of this certificate is contingent upon:

- * successful completion of the on-site process;
- * acceptable performance in the required proficiency testing (PT) studies;
- * timely payment of all fees, including an annual fee due before August 31, 2015;
- * compliance with Environmental Laboratory Accreditation Program (ELAP); statutes (HSC, Section 100825, et seq.) and Regulations (California Code of Regulations (CCR), Title 22, Division 4, Chapter 19).

An updated certificate of the "Fields of Testing" will be issued to the laboratory upon successful completion of the on-site process.

The application for the renewal of this certificate must be received before the expiration date to remain in force according to the HSC100845(a).

Please note that the laboratory is required to notify ELAP of any major changes in the laboratory such as the transfer of ownership, change of laboratory director, change in location, or structural alterations which may affect adversely the quality of analyses (HSC, Section 100845(b)(d)). Please include the above certificate number in all your correspondence with ELAP.

If you have any questions, please contact ELAP at (510) 620-3155.

Christine Sotelo, Chief

California State Environmental Laboratory Accreditation Program



CALIFORNIA DEPARTMENT OF PUBLIC HEALTH ENVIRONMENTAL LABORATORY ACCREDITATION PROGRAM Accredited Fields of Testing



TestAmerica Laboratories, Inc. Denver

4955 Yarrow Street Arvada, CO 80002

Phone: (303) 736-0100

Certificate No.:

2513

Renew Date:

8/31/2014

04.030 001	1,2-Dibromoethane	EPA 504.1
04.030 002	1,2-Dibromo-3-chloropropane	EPA 504.1
eld of Test	ng: 108 - Inorganic Chemistry of Wastewa	ater
08.090 001	Residue, Volatile	EPA 160.4
08.110 001	Turbidity	EPA 180.1
08.112 001	Boron	EPA 200.7
08.112 002	Calcium	EPA 200.7
08.112 003	Hardness (calculation)	EPA 200,7
08.112 004	Magnesium	EPA 200.7
08.112 005	Potassium	EPA 200.7
08.112 006	Silica	EPA 200.7
08.112 007	Sodium	EPA 200,7
08.120 001	Bromide	EPA 300.0
08.120 002	Chloride	EPA 300.0
08.120 003	Fluoride	EPA 300.0
08.120 004	Nitrate	EPA 300.0
08.120 005	Nitrite	EPA 300.0
08.120 006	Nitrate-nitrite	EPA 300.0
08.120 007	Phosphate, Ortho	EPA 300.0
08.120 008	Sulfate	EPA 300.0
08.183 001	Cyanide, Total	EPA 335.4
08.200 001	Ammonia	EPA 350.1
08.211 001	Kjeldahl Nitrogen	EPA 351.2
08.232 001	Nitrate-nitrite	EPA 353.2
08.232 002	Nitrite	EPA 353.2
08.260 001	Phosphate, Ortho	EPA 365.1
08.261_001	Phosphorus, Total	EPA 365.1
08.360 001	Phenols, Total	EPA 420.1
08.362 001	Phenols, Total	EPA 420.4
08.381_001	Oil and Grease	EPA 1664A
08.400 001	Acidity	SM2310B
08.410 001	Alkalinity	SM2320B
08.420 001	Hardness (calculation)	SM2340B

Certificate No Renew Date: 8/31/2014

2513

SM2510B 108.430 001 Conductivity SM2540B 108.440 001 Residue, Total 108.441 001 Residue, Filterable SM2540C 108.442 001 Residue, Non-filterable SM2540D 108.443 001 Residue, Settleable SM2540F Cyanide, Manual Distillation SM4500-CN C 108.470 001 108.472 001 Cyanide, Total SM4500-CN E 108.473 001 Cyanide, amenable SM4500-CN G SM4500-H+B 108.490 001 108.510 001 Nitrite SM4500-NO2 B SM4500-SO3 B 108.560 001 Sulfite 108.580 001 Sulfide SM4500-S= D SM4500-S= F (19th/20th) 108.582 001 Sulfide 108.590 001 Biochemical Oxygen Demand SM5210B 108.591 001 Carbonaceous BOD SM5210B 108.610 001 Total Organic Carbon SM5310B-2000 Field of Testing: 109 - Toxic Chemical Elements of Wastewater 109.010 001 EPA 200.7 Aluminum 109.010 002 Antimony EPA 200.7 EPA 200.7 109.010 003 Arsenic 109.010 004 Barium EPA 200.7 109.010 005 Beryllium EPA 200.7 EPA 200.7 109.010 007 Cadmium EPA 200.7 109.010 009 Chromium 109.010 010 Cobalt EPA 200.7 109.010 011 Copper EPA 200.7 109.010 012 Iron EPA 200.7 109.010 013 EPA 200.7 Lead 109.010 015 EPA 200.7 Manganese 109.010 016 Molybdenum EPA 200.7 EPA 200.7 109.010 017 Nickel 109.010 019 EPA 200.7 Selenium 109.010 021 Silver EPA 200.7 109.010 023 Thallium EPA 200.7 109.010 024 Tin EPA 200.7 109,010 026 Vanadium EPA 200.7 109.010 027 Zinc EPA 200.7 EPA 200.8 109.020 002 Antimony 109.020 003 Arsenic EPA 200.8 109.020 004 Barium EPA 200.8

EPA 200.8

109.020 005

Beryllium

Certificate No 2513 Renew Date: 8/31/2014

109.020	006	Cadmium	EPA 200.8
109.020	007	Chromium	EPA 200.8
109.020	008	Cobalt	EPA 200.8
109.020	009	Соррег	EPA 200.8
109.020	010	Lead	EPA 200.8
109.020	011	Manganese	EPA 200.8
109.020	012	Molybdenum	EPA 200.8
109.020	013	Nickel	EPA 200.8
109.020	014	Selenium	EPA 200.8
109.020	015	Silver	EPA 200.8
109.020	016	Thallium	EPA 200.8
109.020	017	Vanadium	EPA 200.8
109.020	018	Zinc	EPA 200.8
109.190	001	Mercury	EPA 245.1
Field of	Testing	: 110 - Volatile Organic Chemistry of Wastewate	91
110.020	000	Aromatic Volatiles	EPA 602
110.040	040	Halogenated Hydrocarbons	EPA 624
110.040	041	Aromatic Compounds	EPA 624
110.040	042	Oxygenates	EPA 624
110.040	043	Other Volatile Organics	EPA 624
Field of	Testing	: 111 - Semi-volatile Organic Chemistry of Wasi	tewater
111.060	000	Polynuclear Aromatics	EPA 610
111.101	032	Polynuclear Aromatic Hydrocarbons	EPA 625
111.101	033	Adipates	EPA 625
111.101	034	Phthalates	EPA 625
111.101	036	Other Extractables	EPA 625
111.120	999	N-nitrosodimethylamine	EPA 1625
111,170	030	Organochlorine Pesticides	EPA 608
111.170	031	PCBs	EPA 608
Field of	Testing	: 114 - Inorganic Chemistry of Hazardous Wast	e
114.010		Antimony	EPA 6010B
114.010	002	Arsenic	EPA 6010B
114.010		Barium	EPA 6010B
114.010	004	Beryllium	EPA 6010B
114.010	005	Cadmium	EPA 6010B
114.010	006	Chromium	EPA 6010B
114.010	007	Cobalt	EPA 6010B
114.010	800	Copper	EPA 6010B
114.010			
	009	Lead	EPA 60108
114.010		Molybdenum	EPA 6010B

Certificate No 2513 Renew Date: 8/31/2014

114.010	011	Nickel	EPA 6010B	·
114.010	012	Selenium	EPA 6010B	
114.010	013	Silver	EPA 6010B	
114.010	014	Thallium	EPA 6010B	· · - · · · · · · · · · · · · · · · · ·
114.010	015	Vanadium	EPA 6010B	
114.010	016	Zinc	EPA 6010B	
114.020	001	Antimony	EPA 6020	
114.020	002	Arsenic	EPA 6020	
114.020	003	Barium	EPA 6020	
114.020	004	Beryllium	EPA 6020	
114.020	005	Cadmium	EPA 6020	
114.020	006	Chromium	EPA 6020	
114.020	007	Cobalt	EPA 6020	
114.020	800	Соррег	EPA 6020	
114.020	009	Lead	EPA 6020	
114.020	010	Molybdenum	EPA 6020	
114.020	011	Nickel	EPA 6020	
114.020	012	Selenium	EPA 6020	
114.020	013	Silver	EPA 6020	
114.020	014	Thallium	EPA 6020	
114.020	015	Vanadium	EPA 6020	
114.020	016	Zinc	EPA 6020	
114.103	001	Chromium (VI)	EPA 7196A	
114.140	001	Mercury	EPA 7470A	
114.141	001	Mercury	EPA 7471A	
114.221	001	Cyanide, Total	EPA 9012A	
114.230	001	Sulfides, Total	EPA 9034	
114.240	001	Corrosivity - pH Determination	EPA 9040B	
114.241	001	Corrosivity - pH Determination	EPA 9045C	
114.250	001	Fluoride	EPA 9056	
114.280	001	Organic Lead	HML 939-M	Interim
Field of	Testing	: 115 - Extraction Test of Hazardous Waste		
115.020		Toxicity Characteristic Leaching Procedure (TCLP)	EPA 1311	
115.030		Waste Extraction Test (WET)	CCR Chapter11, Article 5, Appendix II	
115.040		Synthetic Precipitation Leaching Procedure (SPLP)	EPA 1312	
Field of	Testino	: 116 - Volatile Organic Chemistry of Hazardou	s Waste	
116.010		EDB and DBCP	EPA 8011	
116.020		Nonhalogenated Volatiles	EPA 8015B	
116.020		Ethanol and Methanol	EPA 8015B	
116.030		Gasoline-range Organics	EPA 8015B	
116.040		Methyl tert-butyl Ether (MTBE)	EPA 8021B	

Certificate No

2513

Renew Dat	e: 8/3	1/2014
-----------	--------	--------

061	Aromatic Volatiles	EPA 8021B		
062	BTEX	EPA 8021B		
000	Volatile Organic Compounds	EPA 8260B		
120	Oxygenates	EPA 8260B		
Testino	a: 117 - Semi-volatile Organic Chemistry of Haz	zardous Waste		
001	Diesel-range Total Petroleum Hydrocarbons	EPA 8015B		
000	Extractable Organics	EPA 8270C		
000	Polynuclear Aromatic Hydrocarbons	EPA 8310		
000	Nitroaromatics and Nitramines	EPA 8330		
000	Organochlorine Pesticides	EPA 8081A		
000	PCBs	EPA 8082		
000	Organophosphorus Pesticides	EPA 8141A		
000	Chlorinated Herbicides	EPA 8151A		
000	Carbamates	EPA 8321A		
Field of Testing: 120 - Physical Properties of Hazardous Waste				
001	Ignitability	EPA 1010		
001	Corrosivity - pH Determination	EPA 9040B		
001	Corrosivity - pH Determination	EPA 9045C		
	062 000 120 Testing 001 000 000 000 000 000 000 00	062 BTEX 000 Volatile Organic Compounds 120 Oxygenates Testing: 117 - Semi-volatile Organic Chemistry of Haz 001 Diesel-range Total Petroleum Hydrocarbons 000 Extractable Organics 000 Polynuclear Aromatic Hydrocarbons 000 Nitroaromatics and Nitramines 000 Organochlorine Pesticides 000 PCBs 000 Organophosphorus Pesticides 000 Chlorinated Herbicides 000 Carbamates Testing: 120 - Physical Properties of Hazardous Was 001 Ignitability 001 Corrosivity - pH Determination		



CALIFORNIA STATE ENVIRONMENTAL LABORATORY ACCREDITATION PROGRAM Accredited Fields of Testing



TestAmerica Sacramento

880 Riverside Parkway
West Sacramento, CA 95605

Certificate No.: 2897
Renew Date: 1/31/2016
INTERIM

Phone: (916) 373-5600

Field of	Field of Testing: 102 - Inorganic Chemistry of Drinking Water			
102.045		Perchlorate	EPA 314.0	
102.047	001	Perchlorate	EPA 331.0	
Field of	Testing	: 105 - Semi-volatile Organic Chemistry of Drin	king Water	
105.230	000	Dioxins	EPA 1613	
105.230	001	2,3,7,8-Tetrachlorodibenzo-p-dioxin (TCDD)	EPA 1613	
Field of	Testing	: 108 - Inorganic Chemistry of Wastewater		
108.020	001	Conductivity	EPA 120.1	
108.112	001	Boron	EPA 200.7	
108.113	001	Boron	EPA 200.8	
108.120	001	Bromide	EPA 300.0	
108.120	002	Chloride	EPA 300.0	
108.120	003	Fluoride	EPA 300.0	
108.120	004	Nitrate	EPA 300.0	
108.120	005	Nitrite	EPA 300.0	
108.120	006	Nitrate-nitrite	EPA 300.0	
108.120	007	Phosphate, Ortho	EPA 300.0	
108.120	800	Sulfate	EPA 300.0	
108.232	001	Nitrate-nitrite	EPA 353.2	
108.232	002	Nitrite	EPA 353.2	
108.323	001	Chemical Oxygen Demand	EPA 410.4	
108.381	001	Oil and Grease	EPA 1664A	
108.420	001	Hardness (calculation)	SM2340B	
108.421	001	Hardness	SM2340C	
108.430	001	Conductivity	SM2510B	
108.440	001	Residue, Total	SM2540B	
108.441	001	Residue, Filterable TDS	SM2540C	
108.442	001	Residue, Non-filterable TSS	SM2540D	
108.490	001	Hydrogen Ion (pH)	SM4500-H+ B	
108.522	001	Nitrate-nitrite	SM4500-NO3 F	
108.522	002	Nitrite	SM4500-NO3 F	
Field of	Testing	: 109 - Toxic Chemical Elements of Wastewate	er -	
109.010	001	Aluminum	EPA 200.7	
109.010	002	Antimony	EPA 200.7	
109.010	003	Arsenic	EPA 200.7	
109.010	004	Barium	EPA 200.7	
109.010	005	Beryllium	EPA 200.7	
109.010		Boron	EPA 200.7	
-				

Certificate No 2897 Renew Date: 1/31/2016

109.010		Cadmium	EPA 200.7
109.010		Chromium	EPA 200.7
109.010		Cobalt	EPA 200.7
109.010		Copper	EPA 200.7
109.010		Iron	EPA 200.7
109.010		Lead	EPA 200.7
109.010		Manganese	EPA 200.7
109.010		Molybdenum	EPA 200.7
109.010		Nickel	EPA 200.7
109.010		Selenium	EPA 200.7
109.010		Silver	EPA 200.7
109.010		Thallium	EPA 200.7
109.010		Tin	EPA 200.7
109.010		Titanium	EPA 200.7
109.010	026	Vanadium	EPA 200.7
109.010		Zinc	EPA 200.7
109.020	001	Autinom	EPA 200.8
109.020	002	Antimony Arsenic	EPA 200.8
109.020		Barium	EPA 200.8
109.020	004	Beryllium	EPA 200.8
109.020	006	Cadmium	EPA 200.8
109.020	007	Chromium	EPA 200.8
109.020	007	Cobalt	EPA 200.8
109.020	009	Copper	EPA 200.8
109.020	010	Lead	EPA 200.8
109.020	011	Manganese	EPA 200.8
109.020		Molybdenum	EPA 200.8
109.020		Nickel	EPA 200.8
109.020	014	Selenium	EPA 200.8
109.020	015	Silver	EPA 200.8
109.020	016	Thallium	EPA 200.8
109.020	017	Vanadium	EPA 200.8
109.020	018	Zinc	EPA 200.8
109.020	021	Iron	EPA 200.8
109.020	022	Tin	EPA 200.8
109.020	023	Titanium	EPA 200.8
109.190	001	Mercury	EPA 245.1
Field of	Testing	: 110 - Volatile Organic Chemistry of Wastewat	er ————
110.040	000	Purgeable Organic Compounds	EPA 624
110.040	042	Oxygenates	EPA 624
110.040	043	Other Volatile Organics	EPA 624
Field of	Testing	: 111 - Semi-volatile Organic Chemistry of Was	tewater
111.100	000	Acid/base/neutral Organic Compounds	EPA 625
111.101	032	Polynuclear Aromatic Hydrocarbons	EPA 625
111.111	000	Dioxins	EPA 1613B
	-		

Renew Date: 1/31/2016

2897

			Nonow Buto.	170172010
111.111	022	Total TCDF	EPA 1613B	
111.111	023	Total PeCDF	EPA 1613B	
111.111	024	Total HxCDF	EPA 1613B	
111.111	025	Total HpCDF	EPA 1613B	
111.170	000	Pesticides	EPA 608	
111.273	001	Oil and Grease	EPA 1664A	
Field of	Testina	: 114 - Inorganic Chemistry of Hazardous Wast	0	
114.010			EPA 6010B	
114.010	001	Antimony Arsenic	EPA 6010B	
114.010		Barium	EPA 6010B	
114.010	003		EPA 6010B	
114.010	004	Beryllium Cadmium	EPA 6010B	
114.010	006	Chromium	EPA 6010B	
-			EPA 6010B	
114.010		Cobalt		
114.010 114.010		Copper	EPA 6010B	
-		Lead	EPA 6010B	
114.010	010	Molybdenum	EPA 6010B	
114.010		Nickel	EPA 6010B	
114.010		Selenium	EPA 6010B	
114.010		Silver	EPA 6010B	
114.010		Thallium	EPA 6010B	
114.010		Vanadium	EPA 6010B	
114.010		Zinc	EPA 6010B	
114.010		Silica	EPA 6010B	
-		Sodium	EPA 6010B	
114.020	001	Antimony	EPA 6020	
114.020	002	Arsenic	EPA 6020	
114.020	003	Barium	EPA 6020	
114.020	004	Beryllium	EPA 6020	
	005	Cadmium	EPA 6020	
114.020		Chromium	EPA 6020	
114.020		Cobalt	EPA 6020	
114.020		Copper	EPA 6020	
114.020		Lead	EPA 6020	
114.020		Molybdenum	EPA 6020	
114.020		Nickel	EPA 6020	
114.020		Selenium	EPA 6020	
114.020	013	Silver	EPA 6020	
114.020	014	Thallium	EPA 6020	
114.020	015	Vanadium	EPA 6020	
114.020		Zinc	EPA 6020	
114.103	001	Chromium (VI)	EPA 7196A	
114.140	001	Mercury	EPA 7470A	
114.141	001	Mercury	EPA 7471A	
114.240	001	Corrosivity - pH Determination	EPA 9040B	
114.241	001	Corrosivity - pH Determination	EPA 9045C	
114.250	001	Fluoride	EPA 9056	

Certificate No 2897 Renew Date: 1/31/2016

Field of Testin	ng: 115 - Extraction Test of Hazardous Waste	
115.021 001	TCLP Inorganics	EPA 1311
115.022 001	TCLP Extractables	EPA 1311
115.030 001	Waste Extraction Test (WET)	CCR Chapter11, Article 5, Appendix II
115.040 001	Synthetic Precipitation Leaching Procedure (SPLP)	EPA 1312
Field of Testin	ng: 116 - Volatile Organic Chemistry of Hazardo	us Waste
116.080 000	Volatile Organic Compounds	EPA 8260B
116.080 120	Oxygenates	EPA 8260B
116.100 001	Total Petroleum Hydrocarbons - Gasoline	LUFT GC/MS
116.100 002	Benzene	LUFT GC/MS
116.100 003	Toluene	LUFT GC/MS
116.100 004	Xylenes	LUFT GC/MS
116.100 005	Methyl tert-butyl Ether (MTBE)	LUFT GC/MS
116.100 010	BTEX and MTBE	LUFT GC/MS
Field of Testin	ng: 117 - Semi-volatile Organic Chemistry of Ha	zardous Waste
117.010 001	Diesel-range Total Petroleum Hydrocarbons	EPA 8015B
117.016 001	Diesel-range Total Petroleum Hydrocarbons	LUFT
117.110 000	Extractable Organics	EPA 8270C
117.120 000	Dioxins and Dibenzofurans	EPA 8280A
117.130 000	Dioxins and Dibenzofurans	EPA 8290
117.170 000	Nitroaromatics and Nitramines	EPA 8330
117.210 000	Pesticides	EPA 8081A
117.220 000	PCBs	EPA 8082



State of California—Health and Human Services Agency California Department of Public Health



May 23, 2014

Elaine Wild Testamerica St. Louis 13715 Rider Trail North Earth City, MO 63045

Dear Elaine Wild:

Certificate No. 2886

This is to advise you that the laboratory named above has been granted an interim certificate pursuant to California Health and Safety Code (HSC), Division 101, Part 1, Chapter 4, Section 100850(d).

The Fields of Testing for which this laboratory has been granted interim certification is shown in the enclosed "Fields of Testing". The Interim certificate shall remain in effect until March 31, 2015 or until a certificate pursuant to HSC 100825(a) is issued.

Your laboratory is required to participate in the appropriate performance evaluation studies and to perform acceptably in such studies as stated in HSC 100870 and Title 22 of the California Code of Regulations Section 64809. Continued compliance with the Environmental Laboratory Accreditation Program Branch statutes and regulations is required for maintaining the interim certification status.

Any changes in laboratory location or structural alterations, which may adversely affect the quality of analysis in the fields of testing for which the laboratory has been granted certification, require prior notification. Notification is also required for changes in ownership or laboratory director within 30 days after the change (HSC 100845(b) and (d)).

If you have any questions, please contact Jane Jensen at (510) 620-3174.

Sincerely,

ed Phoshe

David Mazzera, Ph.D., Assistant Division Chief

Division of Drinking Water and Environmental Management

Enclosure



CALIFORNIA DEPARTMENT OF PUBLIC HEALTH **ENVIRONMENTAL LABORATORY ACCREDITATION PROGRAM Accredited Fields of Testing**



Testamerica St. Louis			
13715 Rider Trail North		Certificate No.:	2886
Earth City, MO 63045		Renew Date:	3/31/2015
Phone: (314) 298-8566			INTERIM

106.010 001 Gross Alpha EPA 900.0 Interim 106.010 002 Gross Sets EPA 900.0 Interim 106.030 001 Radicactive Cestum EPA 901.1 Interim 106.030 002 Radium-228 EPA 901.1 Interim 106.060 002 Radium-228 EPA 903.0 Interim 106.060 001 Radium-228 EPA 904.0 Interim 106.060 001 Radium-228 EPA 904.0 Interim 106.070 003 Strontium-90 EPA 905.0 Interim 106.070 003 Strontium-90 EPA 905.0 Interim 106.070 001 Strontium-89, 90 DOE Sr-02 Interim 106.070 001 Strontium-89, 90 DOE Sr-02 Interim 106.070 001 Conductivity EPA 120.1 Interim 108.020 001 Conductivity EPA 200.7 Interim 108.112 001 Boron EPA 200.7 Interim 108.112 002 Calcium EPA 200.7 Interim 108.112 005 Potassium EPA 200.7 Interim 108.112 007 Sodium EPA 200.7 Interim 108.113 001 Boron EPA 200.8 Interim 108.113 004 Potassium EPA 200.8 Interim 108.113 004 Potassium EPA 200.8 Interim 108.113 005 Sodium EPA 200.8 Interim 108.113 006 Sodium EPA 200.8 Interim 108.120 007 Chioride EPA 300.0 Interim 108.120 007 Phosphato, Otho EPA 300.0 Interim 108.120 007 Phosphato, Otho EPA 300.0 Interim 108.120 008 Suffate EPA 300.0 Interim 108.120 00	Field of	Testing	: 106 - Radiochemistry of Drinking Water		· · · · · · · · · · · · · · · · · · ·		
Interim	106.010	001	Gross Alpha	EPA 900.0	Interim		
106.030 003 Gamma Emitters EPA 901.1 Interrim 106.050 002 Radium-226 EPA 903.0 Interrim 106.060 001 Radium-228 EPA 904.0 Interrim 106.070 003 Strontium-80 EPA 905.0 Interrim 106.080 001 Tritium EPA 905.0 Interrim 106.080 001 Tritium EPA 905.0 Interrim 106.080 001 Strontium-89,90 DOE \$1.02 Interrim 108.020 001 Conductivity EPA 200.7 Interrim 108.012 001 Boron EPA 200.7 Interrim 108.112 002 Calcium EPA 200.7 Interrim 108.113 004 Magnesium EPA 200.7 Interrim 108.114 005 Potassium EPA 200.7 Interrim 108.115 005 Potassium EPA 200.7 Interrim 108.116 005 Sodium EPA 200.7 Interrim 108.117 005 Calcium EPA 200.7 Interrim 108.118 004 Magnesium EPA 200.8 Interrim 108.119 005 Calcium EPA 200.8 Interrim 108.110 003 Magnesium EPA 200.8 Interrim 108.113 004 Potassium EPA 200.8 Interrim 108.113 004 Potassium EPA 200.8 Interrim 108.110 005 Sodium EPA 200.8 Interrim 108.110 006 Sodium EPA 200.8 Interrim 108.110 007 Potassium EPA 200.8 Interrim 108.110 008 Sodium EPA 200.8 Interrim 108.110 009 Sodium EPA 200.8 Interrim 108.110 000 Sodium EPA 200.8 Interrim 108.110 001 Bromide EPA 300.0 Interrim 108.120 001 Rivate EPA 300.0 Interrim 108.120 007 Phosphate, Ortho EPA 300.0 Interrim 108.121 007 Kjeldeh Nitrogen, Total (as N) EPA 351.2 Interrim	106.010	002	Gross Beta	EPA 900.0	Interim		
106.050 002 Radium-226 EPA 903.0 Interim 106.060 001 Radium-228 EPA 904.0 Interim 106.070 003 Strontium-80 EPA 905.0 Interim 106.080 001 Tritium EPA 906.0 Interim 106.220 001 Strontium-89.90 DOE Sr-02 Interim 108.020 001 Conductivity EPA 120.1 Interim 108.112 001 Boron EPA 200.7 Interim 108.112 002 Calcium EPA 200.7 Interim 108.112 004 Magnesium EPA 200.7 Interim 108.113 005 Potassium EPA 200.7 Interim 108.114 007 Sodium EPA 200.7 Interim 108.115 007 Sodium EPA 200.7 Interim 108.113 001 Boron EPA 200.7 Interim 108.113 001 Boron EPA 200.7 Interim 108.113 002 Calcium EPA 200.7 Interim 108.113 001 Boron EPA 200.7 Interim 108.113 002 Calcium EPA 200.8 Interim 108.113 001 Boron EPA 200.8 Interim 108.113 002 Calcium EPA 200.8 Interim 108.113 004 Potassium EPA 200.8 Interim 108.110 005 Sodium EPA 200.8 Interim 108.110 006 Sodium EPA 200.8 Interim 108.110 007 Potassium EPA 200.8 Interim 108.120 007 Potassium EPA 200.0 Interim 108.120 007 Phosphate, Ortho EPA 300.0 Interim 108.120 007 Phosphate, Ortho EPA 300.0 Interim 108.120 007 Phosphate, Ortho EPA 300.0 Interim 108.120 008 Sulfate EPA 300.0 Interim 108.120 008 Sulfate EPA 300.0 Interim 108.121 007 Sodium EPA 300.0 Interim 108.122 007 Phosphate, Ortho EPA 300.0 Interim 108.123 007 Phosphate, Ortho EPA 300.0 Interim 108.120 007 Phosphate, Ortho EPA 300.0 Interim 108.121 007 Sodium EPA 300.0 Interim 108.122 007 Phosphate, Ortho EPA 300.0 Interim 108.123 007 Phosphate, Ortho EPA 300.0 Interim 108.124 007 Phosphate, Ortho EPA 300.0 Interim	106.030	001 ,	Radioactive Cesium	EPA 901.1	Interim		
EPA 904.0 Interim	106.030	003	Gamma Emitters	EPA 901.1	Interim		
106.070 003 Strontium-90 EPA 905.0 Interim 106.080 001 Tritium EPA 905.0 Interim 106.220 001 Strontium-89,90 DOE Sr-02 Interim 108.020 001 Conductivity EPA 120.1 Interim 108.112 001 Boron EPA 200.7 Interim 108.112 002 Calcium EPA 200.7 Interim 108.112 004 Magnesium EPA 200.7 Interim 108.113 005 Potassium EPA 200.7 Interim 108.114 007 Sodium EPA 200.7 Interim 108.115 007 Sodium EPA 200.7 Interim 108.113 001 Boron EPA 200.7 Interim 108.113 001 Boron EPA 200.7 Interim 108.113 001 Boron EPA 200.8 Interim 108.113 002 Calcium EPA 200.8 Interim 108.113 003 Magnesium EPA 200.8 Interim 108.113 004 Potassium EPA 200.8 Interim 108.113 004 Potassium EPA 200.8 Interim 108.113 005 Sodium EPA 200.8 Interim 108.113 006 Sodium EPA 200.8 Interim 108.10 001 Bromide EPA 300.0 Interim 108.120 002 Chloride EPA 300.0 Interim 108.120 003 Fluoride EPA 300.0 Interim 108.120 005 Nitrate EPA 300.0 Interim 108.120 007 Phosphate, Ortho EPA 300.0 Interim 108.120 008 Sulfate EPA 300.0 Interim 108.121 002 Kjeldah Nitrogen, Total (as N) EPA 351.2 Interim	106.050	002	Radium-226	EPA 903.0	Interim		
Tritium	106.060	001	Radium-228	EPA 904.0	Interim		
DOE Str-02 Interim	106.070	003	Strontium-90	EPA 905.0	Interim		
Field of Testing: 108 - Inorganic Chemistry of Wastewater	106.080	001	Tritium	EPA 906.0	Interim		
108.020 001 Conductivity EPA 120.1 Interim 108.112 001 Boron EPA 200.7 Interim 108.112 002 Calcium EPA 200.7 Interim 108.112 004 Magnesium EPA 200.7 Interim 108.112 005 Potassium EPA 200.7 Interim 108.113 001 Boron EPA 200.7 Interim 108.113 001 Boron EPA 200.8 Interim 108.113 002 Calcium EPA 200.8 Interim 108.113 003 Magnesium EPA 200.8 Interim 108.113 004 Potassium EPA 200.8 Interim 108.113 004 Potassium EPA 200.8 Interim 108.120 001 Bromide EPA 200.8 Interim 108.120 001 Bromide EPA 300.0 Interim 108.120 002 Chloride EPA 300.0 Interim 108.120	106.220	001	Strontium-89, 90	DOE Sr-02	Interim		
108.112 001 Boron EPA 200.7 Interim 108.112 002 Calcium EPA 200.7 Interim 108.112 004 Magnesium EPA 200.7 Interim 108.112 005 Potassium EPA 200.7 Interim 108.112 007 Sodium EPA 200.7 Interim 108.113 001 Boron EPA 200.8 Interim 108.113 002 Calcium EPA 200.8 Interim 108.113 003 Magnesium EPA 200.8 Interim 108.113 004 Potassium EPA 200.8 Interim 108.113 004 Potassium EPA 200.8 Interim 108.113 006 Sodium EPA 200.8 Interim 108.120 001 Bromide EPA 300.0 Interim 108.120 002 Chloride EPA 300.0 Interim 108.120 003 Fluoride EPA 300.0 Interim 108.120 005<	Field of Testing: 108 - Inorganic Chemistry of Wastewater						
108.112 001 Boron EPA 200.7 Interim 108.112 002 Calcium EPA 200.7 Interim 108.112 004 Magnesium EPA 200.7 Interim 108.112 005 Potassium EPA 200.7 Interim 108.113 001 Boron EPA 200.8 Interim 108.113 001 Boron EPA 200.8 Interim 108.113 002 Calcium EPA 200.8 Interim 108.113 003 Magnesium EPA 200.8 Interim 108.113 004 Potassium EPA 200.8 Interim 108.120 004 Potassium EPA 200.8 Interim 108.120 001 Bromide EPA 200.8 Interim 108.120 001 Bromide EPA 300.0 Interim 108.120 002 Chloride EPA 300.0 Interim 108.120 003 Fluoride EPA 300.0 Interim 108.120 005<	108.020	001	Conductivity	EPA 120.1	Interim		
108.112 004 Magnesium EPA 200.7 Interim 108.112 005 Potassium EPA 200.7 Interim 108.112 007 Sodium EPA 200.7 Interim 108.113 001 Boron EPA 200.8 Interim 108.113 002 Calcium EPA 200.8 Interim 108.113 003 Magnesium EPA 200.8 Interim 108.113 004 Potassium EPA 200.8 Interim 108.113 006 Sodium EPA 200.8 Interim 108.120 001 Bromide EPA 300.0 Interim 108.120 002 Chloride EPA 300.0 Interim 108.120 003 Fluoride EPA 300.0 Interim 108.120 004 Nitrate EPA 300.0 Interim 108.120 007 Phosphate, Ortho EPA 300.0 Interim 108.120 007 Phosphate, Ortho EPA 300.0 Interim 108.120 <td>108.112</td> <td>001</td> <td></td> <td>EPA 200.7</td> <td>Interim</td>	108.112	001		EPA 200.7	Interim		
108.112 005 Potassium EPA 200.7 Interim 108.112 007 Sodium EPA 200.7 Interim 108.113 001 Boron EPA 200.8 Interim 108.113 002 Calcium EPA 200.8 Interim 108.113 003 Magnesium EPA 200.8 Interim 108.113 004 Potassium EPA 200.8 Interim 108.113 006 Sodium EPA 200.8 Interim 108.120 001 Bromide EPA 300.0 Interim 108.120 002 Chloride EPA 300.0 Interim 108.120 003 Fluoride EPA 300.0 Interim 108.120 004 Nitrate EPA 300.0 Interim 108.120 005 Nitrite EPA 300.0 Interim 108.120 007 Phosphate, Ortho EPA 300.0 Interim 108.120 008 Sulfate EPA 300.0 Interim 108.121 <	108.112	002	Calcium	EPA 200.7	Interim		
108.112 O07 Sodium EPA 200.7 Interim 108.113 001 Boron EPA 200.8 Interim 108.113 002 Calcium EPA 200.8 Interim 108.113 003 Magnesium EPA 200.8 Interim 108.113 004 Potassium EPA 200.8 Interim 108.113 006 Sodium EPA 200.8 Interim 108.120 001 Bromide EPA 300.0 Interim 108.120 002 Chloride EPA 300.0 Interim 108.120 003 Fluoride EPA 300.0 Interim 108.120 004 Nitrate EPA 300.0 Interim 108.120 005 Nitrite EPA 300.0 Interim 108.120 007 Phosphate, Ortho EPA 300.0 Interim 108.120 008 Sulfate EPA 300.0 Interim 108.183 001 Cyanide, Total EPA 335.4 Interim 108.211	108.112	004	Magnesium	EPA 200.7	Interim		
108.113 001 Boron EPA 200.8 Interim 108.113 002 Calcium EPA 200.8 Interim 108.113 003 Magnesium EPA 200.8 Interim 108.113 004 Potassium EPA 200.8 Interim 108.113 006 Sodium EPA 200.8 Interim 108.120 001 Bromide EPA 300.0 Interim 108.120 002 Chloride EPA 300.0 Interim 108.120 003 Fluoride EPA 300.0 Interim 108.120 004 Nitrate EPA 300.0 Interim 108.120 005 Nitrite EPA 300.0 Interim 108.120 007 Phosphate, Ortho EPA 300.0 Interim 108.120 008 Sulfate EPA 300.0 Interim 108.183 001 Cyanide, Total EPA 335.4 Interim 108.211 002 Kjeldahl Nitrogen, Total (as N) EPA 351.2 Interim	108.112	005	Potassium	EPA 200.7	Interim		
108.113 002 Calcium EPA 200.8 Interim 108.113 003 Magnesium EPA 200.8 Interim 108.113 004 Potassium EPA 200.8 Interim 108.113 006 Sodium EPA 200.8 Interim 108.120 001 Bromide EPA 200.8 Interim 108.120 002 Chloride EPA 300.0 Interim 108.120 003 Fluoride EPA 300.0 Interim 108.120 004 Nitrate EPA 300.0 Interim 108.120 005 Nitrite EPA 300.0 Interim 108.120 007 Phosphate, Ortho EPA 300.0 Interim 108.120 008 Sulfate EPA 300.0 Interim 108.183 001 Cyanide, Total EPA 335.4 Interim 108.211 002 Kjeldahl Nitrogen, Total (as N) EPA 351.2 Interim	108.112	007	Sodium	EPA 200.7	Interim		
108.113 003 Magnesium EPA 200.8 Interim 108.113 004 Potassium EPA 200.8 Interim 108.113 006 Sodium EPA 200.8 Interim 108.120 001 Bromide EPA 300.0 Interim 108.120 002 Chloride EPA 300.0 Interim 108.120 003 Fluoride EPA 300.0 Interim 108.120 004 Nitrate EPA 300.0 Interim 108.120 005 Nitrite EPA 300.0 Interim 108.120 007 Phosphate, Ortho EPA 300.0 Interim 108.120 008 Sulfate EPA 300.0 Interim 108.183 001 Cyanide, Total EPA 335.4 Interim 108.211 002 Kjeldahl Nitrogen, Total (as N) EPA 351.2 Interim	108.113	001	Boron	EPA 200.8	Interim		
108.113 004 Potassium EPA 200.8 Interim 108.113 006 Sodium EPA 200.8 Interim 108.120 001 Bromide EPA 300.0 Interim 108.120 002 Chloride EPA 300.0 Interim 108.120 003 Fluoride EPA 300.0 Interim 108.120 004 Nitrate EPA 300.0 Interim 108.120 005 Nitrite EPA 300.0 Interim 108.120 007 Phosphate, Ortho EPA 300.0 Interim 108.120 008 Sulfate EPA 300.0 Interim 108.183 001 Cyanide, Total EPA 335.4 Interim 108.211 002 Kjeldahl Nitrogen, Total (as N) EPA 351.2 Interim	108.113	002	Calcium	EPA 200.8	Interim		
108.113 006 Sodium EPA 200.8 Interim 108.120 001 Bromide EPA 300.0 Interim 108.120 002 Chloride EPA 300.0 Interim 108.120 003 Fluoride EPA 300.0 Interim 108.120 004 Nitrite EPA 300.0 Interim 108.120 005 Nitrite EPA 300.0 Interim 108.120 007 Phosphate, Ortho EPA 300.0 Interim 108.120 008 Sulfate EPA 300.0 Interim 108.183 001 Cyanide, Total EPA 335.4 Interim 108.211 002 Kjeldahl Nitrogen, Total (as N) EPA 351.2 Interim	108.113	003	Magnesium	EPA 200.8	Interim		
108.120 001 Bromide EPA 300.0 Interim 108.120 002 Chloride EPA 300.0 Interim 108.120 003 Fluoride EPA 300.0 Interim 108.120 004 Nitrate EPA 300.0 Interim 108.120 005 Nitrite EPA 300.0 Interim 108.120 007 Phosphate, Ortho EPA 300.0 Interim 108.120 008 Sulfate EPA 300.0 Interim 108.183 001 Cyanide, Total EPA 335.4 Interim 108.211 002 Kjeldahl Nitrogen, Total (as N) EPA 351.2 Interim	108.113	004	Potassium	EPA 200.8	Interim		
108.120 002 Chloride EPA 300.0 Interim 108.120 003 Fluoride EPA 300.0 Interim 108.120 004 Nitrate EPA 300.0 Interim 108.120 005 Nitrite EPA 300.0 Interim 108.120 007 Phosphate, Ortho EPA 300.0 Interim 108.120 008 Sulfate EPA 300.0 Interim 108.183 001 Cyanide, Total EPA 335.4 Interim 108.211 002 Kjeldahl Nitrogen, Total (as N) EPA 351.2 Interim	108.113	006	Sodium	EPA 200.8	Interim		
108.120 003 Fluoride EPA 300.0 Interim 108.120 004 Nitrate EPA 300.0 Interim 108.120 005 Nitrite EPA 300.0 Interim 108.120 007 Phosphate, Ortho EPA 300.0 Interim 108.120 008 Sulfate EPA 300.0 Interim 108.183 001 Cyanide, Total EPA 335.4 Interim 108.211 002 Kjeldahl Nitrogen, Total (as N) EPA 351.2 Interim	108.120	001	Bromide	EPA 300.0	Interim		
108.120 004 Nitrate EPA 300.0 Interim 108.120 005 Nitrite EPA 300.0 Interim 108.120 007 Phosphate, Ortho EPA 300.0 Interim 108.120 008 Sulfate EPA 300.0 Interim 108.183 001 Cyanide, Total EPA 335.4 Interim 108.211 002 Kjeldahl Nitrogen, Total (as N) EPA 351.2 Interim	108.120	002	Chloride	EPA 300.0	Interim		
108.120 005 Nitrite EPA 300.0 Interim 108.120 007 Phosphate, Ortho EPA 300.0 Interim 108.120 008 Sulfate EPA 300.0 Interim 108.183 001 Cyanide, Total EPA 335.4 Interim 108.211 002 Kjeldahl Nitrogen, Total (as N) EPA 351.2 Interim	108.120	003	Fluoride	EPA 300.0	Interim		
108.120 007 Phosphate, Ortho EPA 300.0 Interim 108.120 008 Sulfate EPA 300.0 Interim 108.183 001 Cyanide, Total EPA 335.4 Interim 108.211 002 Kjeldahl Nitrogen, Total (as N) EPA 351.2 Interim	108.120	004	Nitrate	EPA 300.0	Interim		
108.120 008 Sulfate EPA 300.0 Interim 108.183 001 Cyanide, Total EPA 335.4 Interim 108.211 002 Kjeldahl Nitrogen, Total (as N) EPA 351.2 Interim	108.120	005	Nitrite	EPA 300.0	Interim		
108.183 001 Cyanide, Total EPA 335.4 Interim 108.211 002 Kjeldahl Nitrogen, Total (as N) EPA 351.2 Interim	108.120	007	Phosphate, Ortho	EPA 300.0 .	Interim		
108.211 002 Kjeldahl Nitrogen, Total (as N) EPA 351.2 Interim	108.120	800	Sulfate	EPA 300.0	Interim		
	108.183	001	Cyanide, Total	EPA 335.4	Interim		
	108.211	002	Kjeldahl Nitrogen, Total (as N)	EPA 351.2	Interim		
108.323 001 Chemical Oxygen Demand EPA 410.4 Interim	108.323	001	Chemical Oxygen Demand	EPA 410.4	Interim		
108.362 001 Phenols, Total EPA 420.4 Interim	108.362	001	Phenols, Total	EPA 420.4	Interim		
108.381 001 Oil and Grease EPA 1664A Interim	108.381	001	Oil and Grease	EPA 1664A	Interim		

Certificate No

2886 Renew Date: 3/31/2015

108.410	001	Alkalinity	SM2320B	Interim
108.440	001	Residue, Total	SM2540B	Interim
108.441	001	Residue, Filterable TDS	SM2540C	Interim
108.442	001	Residue, Non-filterable TSS	SM2540D	Interim
108.490	001	Hydrogen Ion (pH)	SM4500-H+B	Interim
Field of	Testing	: 109 - Toxic Chemical Elements of Wastewater	-	
109.010	001	Aluminum	EPA 200.7	Interim
109.010	002	Antimony	EPA 200.7	Interim
109.010	003	Arsenic	EPA 200.7	Interim
109.010	004	Barium	EPA 200.7	Interim
109.010	005	Beryllium	EPA 200.7	Interim
109.010	006	Boron	EPA 200.7	Interim
109.010	007	Cadmium	EPA 200.7	Interim
109.010	009	Chromium	EPA 200.7	Interim
109.010	010	Cobalt	EPA 200.7	Interim
109.010	011	Copper	EPA 200.7	Interim
109.010	012	Iron	EPA 200.7	Interim
109.010	013	Lead	EPA 200.7	Interim
109.010	015	Manganese	EPA 200.7	Interim
109.010	016	Molybdenum	EPA 200.7	Interim
109.010	017 -	Nickel	EPA 200.7	Interim
109.010	019	Selenium	EPA 200.7	Interim
109.010	021	Silver	EPA 200.7	Interim
109.010	023	Thallium	EPA 200.7	Interim
109.010	024	Tin	EPA 200.7	Interim
109.010	025	Titanium	EPA 200.7	Interim
109.010	026	Vanadium	EPA 200.7	Interim
109.010	027	Zinc	EPA 200.7	Interim
109.020	001	Aluminum	EPA 200.8	Interim
109.020	002	Antimony	EPA 200.8	Interim
109.020	003	Arsenic	EPA 200.8	Interim
109.020	004	Barium	EPA 200.8	Interim
109.020	005	Beryllium	EPA 200.8	Interim
109.020	006	Cadmium	EPA 200.8	Interim
109.020	007	Chromium	EPA 200.8	Interim
109.020	800	Cobalt	EPA 200.8	Interim
109.020	009	Copper	EPA 200.8	Interim
109.020	010	Lead	EPA 200.8	Interim
109.020	011	Manganese	EPA 200.8	Interim
109.020	012	Molybdenum	EPA 200.8	Interim

			•	
Testame	erica	St. Louis		Certificate No 2886
				Renew Date: 3/31/2015
109.020	013	Nickel	EPA 200.8	Interim
109.020	014	Selenium	EPA 200.8	Interim
109.020	015	Silver	EPA 200.8	Interim
109.020	016	Thallium	EPA 200.8	Interim
109.020	017	Vanadium	EPA 200.8	Interim
109.020	018	Zinc	EPA 200.8	Interim
109.020	021	Iron	EPA 200.8	Interim
109.020	022	Tin	EPA 200.8	Interim
109.020	023	Titanium	EPA 200.8	Interim
109.190	001	Mercury	EPA 245.1	Interim
Field of	Testin	g: 110 - Volatile Organic Chemis	try of Wastewater	
110.040	000	Purgeable Organic Compounds	EPA 624	Interim
110.040	029	Trichloroethene	EPA 624	Interim
Field of	Testin	g: 111 - Semi-volatile Organic C	hemistry of Wastewater	
111.100	000	Base/Neutral & Acid Organics	EPA 625	Interim
111.103	000	Nitrosamines	EPA 625	Interim
111.170	000	Organochlorine Pesticides	EPA 608	Interim
				

112.170 001	Strontium	EPA 905.0	Interim
112.180 001	Tritium	EPA 906.0	Interim
112.510 001	Strontium	DOE Sr-02	Interim
Field of Testin	ng: 114 - Inorganic Chemistry of Ha	azardous Waste	
114.010 001	Antimony	EPA 6010B	Interim
14.010 002	Arsenic	EPA 6010B	Interim
14.010 • 003	Barium	EPA 6010B	Interim
14.010 004	Beryllium	EPA 6010B	Interim
14.010 005	Cadmium	EPA 6010B	Interim
14.010 006	Chromium	EPA 6010B	Interim
14.010 007	Cobalt	EPA 6010B	Interim
14.010 008	Copper .	EPA 6010B	Interim
14.010 009	Lead	EPA 6010B	Interim
14.010 010	Molybdenum	EPA 6010B	Interim
14.010 011	Nickel	EPA 6010B	Interim
14.010 012	Selenium	EPA 6010B	Interim

EPA:6010B

EPA 900.0

EPA 900.0

EPA 903.0

EPA 901.1

EPA 904.0

Field of Testing: 112 - Radiochemistry of Wastewater

Total Alpha Radium

Gross Alpha

Gross Beta

Gamma

Radium-228

112.010 001

112.010 002

112.020 001

112.140 002

112.160 001

114.010 013

Silver

Interim

Interim

Interim

Interim

Interim

Interim

Testamerica	St. Louis		Certificate No 2886
			Renew Date: 3/31/2015
114.010 014	Thallium	EPA 6010B	Interim
114.010 015	Vanadium	EPA 6010B	Interim
114.010 016	Zinc	EPA 6010B	Interim
114.020 001	Antimony	EPA 6020	Interim
114.020 002	Arsenic	EPA 6020	Interim
114.020 003	Barium	EPA 6020	Interim
114.020 004	Beryllium	EPA 6020	Interim
114.020 005	Cadmium	EPA 6020	Interim
114.020 006	Chromium	EPA 6020	Interim
114.020 007	Cobalt	EPA 6020	Interim
114.020 008	Copper	EPA 6020	Interim
114.020 009	Lead	EPA 6020	Interim
114.020 010	Molybdenum	EPA 6020	Interim
114.020 011	Nickel	EPA 6020	Interim
114.020 012	Selenium	EPA 6020	Interim
114.020 013	Silver	EPA 6020	Interim
114.020 014	Thallium	EPA 6020	Interim
114.020 015	Vanadium	EPA 6020	Interim
114.020 016	Zinc	EPA 6020	Interim
114.103 001	Chromium (VI)	EPA 7196A	Interim
114.140 001	Mercury	EPA 7470A	Interim
114.141 001	Mercury.	EPA 7471A	Interim
114.221 001	Cyanide, Total	EPA 9012A	Interim
114.240 001	Corrosivity - pH Determination	EPA 9040B	Interim
114.241 001	Corrosivity - pH Determination	EPA 9045C	Interim
114.250 001	Fluoride	EPA 9056	Interim
Field of Testi	ng: 115 - Extraction Test of Hazardous Waste		
115.020 001	Toxicity Characteristic Leaching Procedure (TCLP)	EPA 1311	Interim
115.030 001	Waste Extraction Test (WET)	CCR Chapter11, Article 5, Appendix II	Interim
115.040 001	Synthetic Precipitation Leaching Procedure (SPLP)	EPA 1312	Interim
Field of Testin	ng: 116 - Volatile Organic Chemistry of Hazardou	us Waste	

110.020 001	TOXICITY CHARACTERISTIC LEAGHING T TOCCULIC (TOLI)	EI A IVII	THEO: IIII
115.030 001	Waste Extraction Test (WET)	CCR Chapter11, Article 5, Appendix II	Interim
115.040 001	Synthetic Precipitation Leaching Procedure (SPLP)	EPA 1312	Interim
Field of Testin	g: 116 - Volatile Organic Chemistry of Hazardo	ous Waste	
116.030 001	Gasoline-range Organics	EPA 8015B	Interim
116.080 000	Volatile Organic Compounds	EPA 8260B	Interim
116.080 027	Dibromochloropropane	EPA 8260B	Interim
116.080 095	Xylenes, Total	EPA 8260B	Interim
Field of Testin	g: 117 - Semi-volatile Organic Chemistry of Ha	azardous Waste	
117.010 001	Diesel-range Total Petroleum Hydrocarbons	EPA 8015B	Interim
117.110 000	Extractable Organics	EPA 8270C	Interim
117.110 025	Carbazole	EPA 8270C	Interim

EPA 8270C

p-Dimethylaminoazobenzene

117.110 050

Interim

Certificate No

2886

Renew Date: 3/31/2015

		•		
117.170	000	Nitroaromatics and Nitramines	EPA 8330	Interim
117.210	000	Organochlorine Pesticides	EPA 8081A	Interim
117.220	000	PCBs	EPA 8082	Interim
117.250	000	Chlorinated Herbicides	EPA 8151A	Interim
Field of 7	Testing	: 118 - Radiochemistry of Hazardous Waste		
118.010	001	Gross Alpha	EPA 9310	Interim
118.010	002	Gross Beta	EPA 9310	Interim
118.020	001	Radium, Total	EPA 9315	Interim
118.030	001	Radium-228	EPA 9320	Interim
118.271	001	Strontium	DOE Sr-02	Interim
Field of T	Testing	: 120 - Physical Properties of Hazardous Waste		
120.010	001	Ignitability	EPA 1010	Interim
120.040	001	Reactive Cyanide	Section 7.3 SW-846	Interim
120.050	001	Reactive Sulfide	Section 7.3 SW-846	Interim
120.070	001	Corrosivity - pH Determination	EPA 9040B	Interim
120.080	001	Corrosivity - pH Determination	EPA 9045C	Interim
120.040 120.050 120.070	001 001 001	Reactive Cyanide Reactive Sulfide Corrosivity - pH Determination	Section 7.3 SW-846 Section 7.3 SW-846 EPA 9040B	Interim Interim Interim



California Environmental Protection Agency

Water Resources Control Board



Environmental Laboratory Accreditation Program

July 17, 2014

Joseph A. LeMay Aquatic Testing Laboratories 4350 Transport Street, Unit 107 Ventura, CA 93003

Dear Joseph A. LeMay:

Certificate No. 1775

This is to advise you that the laboratory named above continues to be certified as an environmental testing laboratory pursuant to the provisions of the Health and Safety Code (HSC), Division 101, Part 1, Chapter 4, Section 100825, et seq. Certification for all currently certified Fields of Testing that the laboratory has applied for renewal shall remain in effect until **07/31/2016** unless it is revoked.

Please note that the renewal application for certification is subject to an on-site process, and the continued use of this certificate is contingent upon:

- * successful completion of the on-site process;
- * acceptable performance in the required proficiency testing (PT) studies;
- * timely payment of all fees, including an annual fee due before July 31, 2015;
- * compliance with Environmental Laboratory Accreditation Program (ELAP); statutes (HSC, Section 100825, et seq.) and Regulations (California Code of Regulations (CCR), Title 22, Division 4, Chapter 19).

An updated certificate of the "Fields of Testing" will be issued to the laboratory upon successful completion of the on-site process.

The application for the renewal of this certificate must be received before the expiration date to remain in force according to the HSC100845(a).

Please note that the laboratory is required to notify ELAP of any major changes in the laboratory such as the transfer of ownership, change of laboratory director, change in location, or structural alterations which may affect adversely the quality of analyses (HSC, Section 100845(b)(d)). Please include the above certificate number in all your correspondence with ELAP.

If you have any questions, please contact ELAP at (510) 620-3155.

Sincerely

Christine Sotelo, Chief

California State Environmental Laboratory Accreditation Program





CALIFORNIA STATE

ENVIRONMENTAL LABORATORY ACCREDITATION PROGRAM

CERTIFICATE OF ENVIRONMENTAL LABORATORY ACCREDITATION

Is hereby granted to

Aquatic Testing Laboratories

4350 Transport Street, Unit 107 Ventura, CA 93003

Scope of the certificate is limited to the "Fields of Testing" which accompany this Certificate.

Continued accredited status depends on successful completion of on-site, proficiency testing studies, and payment of applicable fees.

This Certificate is granted in accordance with provisions of Section 100825, et seq. of the Health and Safety Code.

Certificate No.: 1775

Expiration Date: 07/31/2016

Effective Date: 08/01/2014

Richmond, California subject to forfeiture or revocation

Christine Sotelo, Chief

California State Environmental Laboratory Accreditation Program



CALIFORNIA DEPARTMENT OF PUBLIC HEALTH ENVIRONMENTAL LABORATORY ACCREDITATION PROGRAM Accredited Fields of Testing



Aquatic Testing Laboratories

4350 Transport Street, Unit 107

Ventura, CA 93003 Phone: (805) 650-0546 Certificate No.: 1775 Renew Date: 7/31/2014

Field of Testing	: 113 - Whole Effluent Toxicity of Wastewater	
113.010 001A	Fathead Minnow (P. promelas)	EPA 600/4-90/027F, Static
113.010 001B	Fathead Minnow (P. promelas)	EPA 600/4-90/027F, Static Renewal
113.010 003A	Rainbow trout (O. mykiss)	EPA 600/4-90/027F, Static
113.010 003B	Rainbow trout (O. mykiss)	EPA 600/4-90/027F, Státic Renewal
113.010 005A	Daphnid (C. dubia)	EPA 600/4-90/027F, Static
113.010 005B	Daphnid (C. dubia)	EPA 600/4-90/027F, Static Renewal
113.010 006A	Daphnia spp.	EPA 600/4-90/027F, Static
113.010 006B	Daphnia spp.	EPA 600/4-90/027F, Static Renewal
113.010 008A	Topsmelt (A. affinis)	EPA 600/4-90/027F, Static
113.010 008B	Topsmett (A. affinis)	EPA 600/4-90/027F, Static Renewal
113.010 009A	Silverside (Menidia spp.)	EPA 600/4-90/027F, Static
113.010 009B	Silverside (Menidia spp.)	EPA 600/4-90/027F, Static Renewal
113.010 012A	Mysid (M. bahia)	EPA 600/4-90/027F, Static
113.010 012B	Mysid (M. bahia)	EPA 600/4-90/027F, Static Renewal
113.021 001A	Fathead Minnow (P. promelas)	EPA 2000 (EPA-821-R-02-012), Static
113.021 001B	Fathead Minnow (P. promelas)	EPA 2000 (EPA-821-R-02-012), Static Renewal
113.022 003A	Rainbow trout (O. mykiss)	EPA 2019 (EPA-821-R-02-012), Static
113.022 003B	Rainbow trout (O. mykiss)	EPA 2019 (EPA-821-R-02-012), Static Renewal
113.023 005A	Daphnid (C. dubia)	EPA 2002 (EPA-821-R-02-012), Static
113.023 005B	Daphnid (C. dubia)	EPA 2002 (EPA-821-R-02-012), Static Renewal
113.024 006A	Daphnia spp.	EPA 2021 (EPA-821-R-02-012), Static
113.024 006B	Daphnia spp.	EPA 2021 (EPA-821-R-02-012), Static Renewal
113.025 009A	Silverside (Menidia spp.)	EPA 2006 (EPA-821-R-02-012), Static
113.025 009B	Silverside (Menidia spp.)	EPA 2006 (EPA-821-R-02-012), Static Renewal
113.027 012A	Mysid (M. bahía)	EPA 2007 (EPA-821-R-02-012), Static
113.027 012B	Mysid (M. bahia)	EPA 2007 (EPA-821-R-02-012), Static Renewal
113.028 008A	Topsmelt (A. affinis)	EPA-821-R-02-012, Static
113.028 008B	Topsmelt (A. affinis)	EPA-821-R-02-012, Static Renewal
113.040 001	Fathead Minnow (P. promelas)	EPA 1000 (EPA/600/4-91/002)
113.041 001	Fathead Minnow (P. promelas)	EPA 1000 (EPA-821-R-02-013)
113.050 005	Daphnid (C. dubia)	EPA 1002 (EPA/600/4-91/002)
113.051 005	Daphnid (C. dubia)	EPA 1002 (EPA-821-R-02-013)
113.060 020	Green algae (S. capricomutum)	EPA 1003 (EPA/600/4-91/002)
113.061 020	Green algae (S. capricornutum)	EPA 1003 (EPA-821-R-02-013)
113.080 009	Silverside (Menidia spp.)	EPA 1006 (EPA/600/4-91/003)
113.081 009	Silverside (Menidia spp.)	EPA 1006 (EPA-821-R-02-014)

Aquatic Testing Laboratories

Certificate No

1775

Renew Date: 7/31/2014

113.120	008	Topsmelt (A. affinis)	EPA 600/R-95/136
113.120	017D	Purple sea urchin (S. purpuratus)	EPA 600/R-95/136, Fertilization Test
113.120	022	Giant kelp (M. pyrifera)	EPA 600/R-95/136
113.120	023	Red abalone (H. rufescens)	EPA 600/R-95/136
Field of	Testing	g: 119 - Toxicity Bioassay of Hazardous Waste	
119.010	001	Fathead Minnow (P. promelas)	Polisini & Miller (CDFG 1988)
119.010	003	Rainbow trout (O. mykiss)	Polisini & Miller (CDFG 1988)





CALIFORNIA STATE

ENVIRONMENTAL LABORATORY ACCREDITATION PROGRAM BRANCH

CERTIFICATE OF ENVIRONMENTAL LABORATORY ACCREDITATION

Is hereby granted to

EMS Laboratories, Inc.

117 West Bellevue Drive, Suite 3 Pasadena, CA 91105

Scope of the certificate is limited to the "Fields of Testing" which accompany this Certificate.

Continued accredited status depends on successful completion of on-site, proficiency testing studies, and payment of applicable fees.

This Certificate is granted in accordance with provisions of Section 100825, et seg. of the Health and Safety Code.

Certificate No.: 1119

Expiration Date: 02/28/2016

Effective Date: 03/01/2014

Richmond, California subject to forfeiture or revocation David Mazzera, Ph.D., Assistant Division Chief

Division of Drinking Water and Environmental Management



CALIFORNIA DEPARTMENT OF PUBLIC HEALTH ENVIRONMENTAL LABORATORY ACCREDITATION PROGRAM Accredited Fields of Testing



EMS Laboratories, Inc.

117 West Bellevue Drive, Suite 3

Pasadena, CA 91105 Phone: (626) 568-4065 Certificate No.: 1119
Renew Date: 2/28/2016

103.300	0	009		
Field of Testing: 108 - Inorganic Chemistry of Wastewater			Lead	EPA 200.9
Field of Testing: 108 - Inorganic Chemistry of Wastewater	103.300	001	Asbestos	EPA 100.1
108.020 001 Conductivity EPA 120.1 108.090 001 Residue, Volatile EPA 160.4 108.141 001 Alkalinity EPA 310.2 108.323 001 Chemical Cxygen Demand EPA 410.4 108.381 001 Oil and Grease EPA 1664A 108.440 001 Residue, Total SM2540B 108.441 001 Residue, Non-filterable TDS SM2540C 108.442 001 Residue, Non-filterable TSS SM2540D 108.443 001 Residue, Settleable SM2540F 108.445 001 Calcium SM3111B 108.445 001 Calcium SM3111B 108.451 001 Chioride SM4500-CL-C 108.490 001 Hydrogen lon (pH) SM4500-CL-C 108.581 001 Sulfide SM4500-S= E (18th) Field of Testing: 109 - Toxic Chemical Elements of Vvastewater 109.370 001 Andrimony SM3111B 109.370 004	103.301	001	Asbestos	EPA 100.2
108.090 001 Residue, Volatile EPA 160.4 108.141 001 Alkatinity EPA 310.2 108.323 001 Chemical Oxygen Demand EPA 410.4 108.381 001 Oil and Grease EPA 1664A 108.440 001 Residue, Total SM2540B 108.441 001 Residue, Filterable TDS SM2540C 108.442 001 Residue, Non-filterable TSS SM2540F 108.443 001 Residue, Settleable SM2540F 108.445 001 Caloium SM3111B 108.445 003 Magnesium SM3111B 108.451 001 Chioride SM4500-Ci- C 108.490 001 Hydrogen Ion (pH) SM4500-Ci- C 108.581 001 Sulfide SM4500-B E (18th) Field of Testing: 109 - Toxic Chemical Elements of Wastewater 109.370 001 Antimory SM3111B 109.370 004 Chromium SM3111B 109.370 005 Cobalt <td>Field of</td> <td>Testing</td> <td>: 108 - Inorganic Chemistry of Wastewater</td> <td></td>	Field of	Testing	: 108 - Inorganic Chemistry of Wastewater	
108.141 001 Alkalinity EPA 310.2 108.323 001 Chemical Oxygen Demand EPA 410.4 108.381 001 Oil and Grease EPA 1664A 108.440 001 Residue, Total SM2540B 108.441 001 Residue, Non-filterable TDS SM2540C 108.442 001 Residue, Non-filterable TSS SM2540D 108.445 001 Residue, Settleable SM2540F 108.445 001 Calcium SM3111B 108.445 003 Magnesium SM3111B 108.451 005 Sodium SM4500-CI- C 108.490 001 Hydrogen Ion (pH) SM4500-H+ B 108.581 001 Sulfide SM4500-S= E (18th) Field of Testing: 109 - Toxic Chemical Elements of Wastewater 109.370 001 Antimony SM3111B 109.370 004 Chromium SM3111B 109.370 004 Chromium SM3111B 109.370 006 Copper	108.020	001	Conductivity	EPA 120.1
108.323 001 Chemical Oxygen Demand EPA 410.4 108.381 001 Oil and Grease EPA 1664A 108.440 001 Residue, Total SM2540B 108.441 001 Residue, Filterable TDS SM2540C 108.442 001 Residue, Non-filterable TSS SM2540F 108.443 001 Residue, Settleable SM2540F 108.445 001 Calcium SM3111B 108.445 003 Magnesium SM3111B 108.445 005 Sodium SM3111B 108.490 001 Hydrogen lon (pH) SM4500-Ci- C 108.490 O01 Hydrogen lon (pH) SM4500-S= E (18th) Field of Testing: 109 - Toxic Chemical Elements of Wastewater 109.370 001 Antimony SM3111B 109.370 004 Chromium SM3111B 109.370 005 Cobalt SM3111B 109.370 006 Copper SM3111B 109.370 010 Lead SM	108.090	001	Residue, Volatile	EPA 160.4
108.381 001 Oil and Grease EPA 1664A 108.440 001 Residue, Total SM2540B 108.441 001 Residue, Filterable TDS SM2540C 108.442 001 Residue, Non-filterable TSS SM2540F 108.443 001 Residue, Settleable SM2540F 108.445 001 Calcium SM3111B 108.445 003 Magnesium SM3111B 108.445 005 Sodium SM3111B 108.451 001 Chloride SM4500-Ci- C 108.490 001 Hydrogen lon (pH) SM4500-H+ B 108.581 001 Sulfide SM4500-S= E (18th) Field of Testing: 109 - Toxic Chemical Elements of Wastewater 109.370 001 Antimony SM3111B 109.370 004 Chromium SM3111B 109.370 005 Cobalt SM3111B 109.370 006 Copper SM3111B 109.370 010 Lead SM3111B	108.141	001	Alkalinity	EPA 310.2
108.440 001 Residue, Total SM2540B 108.441 001 Residue, Filterable TDS SM2540C 108.442 001 Residue, Non-filterable TSS SM2540D 108.443 001 Residue, Settleable SM2540F 108.445 001 Calcium SM3111B 108.445 003 Magnesium SM3111B 108.445 005 Sodium SM3111B 108.451 001 Chloride SM4500-Cl- C 108.490 001 Hydrogen lon (pH) SM4500-H+ B 108.581 001 Sulfide SM4500-S= E (18th) Field of Testing: 109.370 001 Antimony SM3111B 109.370 002 Cadmium SM3111B 109.370 004 Chromium SM3111B 109.370 005 Cobalt SM3111B 109.370 009 Iron SM3111B 109.370 010 Lead SM3111B 109.370 012	108.323	001	Chemical Oxygen Demand	EPA 410.4
108.441 001 Residue, Filterable TDS SM2540C 108.442 001 Residue, Non-filterable TSS SM2540D 108.443 001 Residue, Settleable SM2540F 108.445 001 Calcium SM3111B 108.445 003 Magnesium SM3111B 108.445 005 Sodium SM3111B 108.491 001 Chloride SM4500-Cl- C 108.492 001 Hydrogen Ion (pH) SM4500-H+ B 108.581 001 Sulfide SM4500-S=E (18th) Field of Testing: 109 - Toxic Chemical Elements of Wastewater 109.370 001 Antimony SM3111B 109.370 002 Cadmium SM3111B 109.370 004 Chromium SM3111B 109.370 005 Cobalt SM3111B 109.370 006 Copper SM3111B 109.370 010 Lead SM3111B 109.370 012 Manganese SM3111B	108.381	001	Oil and Grease	EPA 1664A
108.442 001 Residue, Non-filterable TSS SM2540D 108.443 001 Residue, Settleable SM2540F 108.445 001 Calcium SM3111B 108.445 003 Magnesium SM3111B 108.445 005 Sodium SM3111B 108.451 001 Chloride SM4500-CI- C 108.490 001 Hydrogen lon (pH) SM4500-H+ B 108.581 001 Sulfide SM4500-S= E (18th) Field of Testing: 109 - Toxic Chemical Elements of Wastewater 109.370 001 Antimony SM3111B 109.370 002 Cadmium SM3111B 109.370 004 Chromium SM3111B 109.370 005 Cobalt SM3111B 109.370 009 Iron SM3111B 109.370 010 Lead SM3111B 109.370 012 Manganese SM3111B 109.370 013 Nickel SM3111B 109.370 019 Silver SM3111B	108.440	001	Residue, Total	SM2540B
108.443 001 Residue, Settleable SM2540F 108.445 001 Calcium SM3111B 108.445 003 Magnesium SM3111B 108.445 005 Sodium SM3111B 108.491 001 Chloride SM4500-CI- C 108.490 001 Hydrogen lon (pH) SM4500-H+ B 108.581 001 Sulfide SM4500-S= E (18th) Field of Testing: 109 - Toxic Chemical Elements of Wastewater 109.370 001 Antimony SM3111B 109.370 002 Cadmium SM3111B 109.370 004 Chromium SM3111B 109.370 005 Cobalt SM3111B 109.370 010 Lead SM3111B 109.370 012 Manganese SM3111B 109.370 013 Nickel SM3111B 109.370 013 Nickel SM3111B 109.370 019 Silver SM3111B	108.441	001	Residue, Filterable TDS	SM2540C
108.445 001 Calcium SM3111B 108.445 003 Magnesium SM3111B 108.445 005 Sodium SM3111B 108.451 001 Chloride SM4500-CF C 108.490 001 Hydrogen lon (pH) SM4500-H+ B 108.581 001 Sulfide SM4500-S= E (18th) Field of Testing: 109 - Toxic Chemical Elements of Wastewater 109.370 001 Antimony SM3111B 109.370 002 Cadmium SM3111B 109.370 004 Chromium SM3111B 109.370 005 Cobalt SM3111B 109.370 006 Copper SM3111B 109.370 010 Lead SM3111B 109.370 012 Manganese SM3111B 109.370 013 Nickel SM3111B 109.370 019 Silver SM3111B	108.442	001	Residue, Non-filterable TSS	SM2540D
108.445 003 Magnesium SM3111B 108.445 005 Sodium SM3111B 108.451 001 Chloride SM4500-Cl- C 108.490 001 Hydrogen lon (pH) SM4500-H+ B 108.581 001 Sulfide SM4500-S= E (18th) Field of Testing: 109 - Toxic Chemical Elements of Wastewater 109.370 001 Antimony SM3111B 109.370 002 Cadmium SM3111B 109.370 004 Chromium SM3111B 109.370 005 Cobalt SM3111B 109.370 009 Iron SM3111B 109.370 010 Lead SM3111B 109.370 012 Manganese SM3111B 109.370 013 Nickel SM3111B 109.370 019 Silver SM3111B	108.443	001	Residue, Settleable	SM2540F
108.445 005 Sodium SM3111B 108.451 001 Chloride SM4500-Cl- C 108.490 001 Hydrogen lon (pH) SM4500-H+ B 108.581 001 Sulfide SM4500-S= E (18th) Field of Testing: 109 - Toxic Chemical Elements of Wastewater 109.370 001 Antimony SM3111B 109.370 002 Cadmium SM3111B 109.370 004 Chromium SM3111B 109.370 005 Cobalt SM3111B 109.370 009 Iron SM3111B 109.370 010 Lead SM3111B 109.370 012 Manganese SM3111B 109.370 013 Nickel SM3111B 109.370 019 Silver SM3111B	108.445	001	Calcium	SM3111B
108.451 001 Chloride SM4500-Cl- C 108.490 001 Hydrogen lon (pH) SM4500-H+ B 108.581 001 Sulfide SM4500-S= E (18th) Field of Testing: 109 - Toxic Chemical Elements of Wastewater 109.370 001 Antimony SM3111B 109.370 002 Cadmium SM3111B 109.370 004 Chromium SM3111B 109.370 005 Cobalt SM3111B 109.370 006 Copper SM3111B 109.370 010 Lead SM3111B 109.370 012 Manganese SM3111B 109.370 013 Nickel SM3111B 109.370 019 Silver SM3111B	108.445	003	Magnesium	SM3111B
108.490 001 Hydrogen lon (pH) SM4500-H+ B 108.581 001 Sulfide SM4500-S= E (18th) Field of Testing: 109 - Toxic Chemical Elements of Wastewater 109.370 001 Antimony SM3111B 109.370 002 Cadmium SM3111B 109.370 004 Chromium SM3111B 109.370 005 Cobalt SM3111B 109.370 006 Copper SM3111B 109.370 010 Lead SM3111B 109.370 012 Manganese SM3111B 109.370 013 Nickel SM3111B 109.370 019 Silver SM3111B	108.445	005	Sodium	SM3111B
Tole Sulfide SM4500-S= E (18th) Field of Testing: 109 - Toxic Chemical Elements of Wastewater 109.370 001 Antimony SM3111B 109.370 002 Cadmium SM3111B 109.370 004 Chromium SM3111B 109.370 005 Cobalt SM3111B 109.370 006 Copper SM3111B 109.370 010 Lead SM3111B 109.370 012 Manganese SM3111B 109.370 013 Nickel SM3111B 109.370 019 Silver SM3111B	108.451	001	Chloride	SM4500-CI- C
Field of Testing: 109 - Toxic Chemical Elements of Wastewater 109.370 001 Antimony SM3111B 109.370 002 Cadmium SM3111B 109.370 004 Chromium SM3111B 109.370 005 Cobalt SM3111B 109.370 006 Copper SM3111B 109.370 009 Iron SM3111B 109.370 010 Lead SM3111B 109.370 012 Manganese SM3111B 109.370 013 Nickel SM3111B 109.370 019 Silver SM3111B	108.490	001	Hydrogen Ion (pH)	SM4500-H+ B
109.370 001 Antimony SM3111B 109.370 002 Cadmium SM3111B 109.370 004 Chromium SM3111B 109.370 005 Cobalt SM3111B 109.370 006 Copper SM3111B 109.370 009 Iron SM3111B 109.370 010 Lead SM3111B 109.370 012 Manganese SM3111B 109.370 013 Nickel SM3111B 109.370 019 Silver SM3111B	108.581	001	Sulfide	SM4500-S= E (18th)
109.370 002 Cadmium SM3111B 109.370 004 Chromium SM3111B 109.370 005 Cobalt SM3111B 109.370 006 Copper SM3111B 109.370 009 Iron SM3111B 109.370 010 Lead SM3111B 109.370 012 Manganese SM3111B 109.370 013 Nickel SM3111B 109.370 019 Silver SM3111B	Field of	Testing	: 109 - Toxic Chemical Elements of Wastewate	
109.370 004 Chromium SM3111B 109.370 005 Cobalt SM3111B 109.370 006 Copper SM3111B 109.370 009 Iron SM3111B 109.370 010 Lead SM3111B 109.370 012 Manganese SM3111B 109.370 013 Nickel SM3111B 109.370 019 Silver SM3111B	109.370	001	Antimony	SM3111B
109.370 005 Cobalt SM3111B 109.370 006 Copper SM3111B 109.370 009 Iron SM3111B 109.370 010 Lead SM3111B 109.370 012 Manganese SM3111B 109.370 013 Nickel SM3111B 109.370 019 Silver SM3111B	109.370	002	Cadmium	SM3111B
109.370 006 Copper SM3111B 109.370 009 Iron SM3111B 109.370 010 Lead SM3111B 109.370 012 Manganese SM3111B 109.370 013 Nickel SM3111B 109.370 019 Silver SM3111B	109.370	004	Chromium	SM3111B
109.370 009 Iron SM3111B 109.370 010 Lead SM3111B 109.370 012 Manganese SM3111B 109.370 013 Nickel SM3111B 109.370 019 Silver SM3111B	109.370	005	Cobalt	SM3111B
109.370 010 Lead SM3111B 109.370 012 Manganese SM3111B 109.370 013 Nickel SM3111B 109.370 019 Silver SM3111B	109.370	006	Copper	SM3111B
109.370 012 Manganese SM3111B 109.370 013 Nickel SM3111B 109.370 019 Silver SM3111B	109.370	009	Iron	SM3111B
109.370 013 Nickel SM3111B 109.370 019 Silver SM3111B	109.370	010	Lead	SM3111B
109.370 019 Silver SM3111B	109.370	012	Manganese	SM3111B
	109.370	013	Nickel	SM3111B
109.370 021 Thallium SM3111B	109.370	019	Silver	SM3111B
			Thallium	SM3111B
109.370 022 Tin SM3111B			Tin	
109.370 023 Zinc SM3111B	******			SM3111B
109.390 001 Aluminum SM3111D				The state of the s
109.390 002 Barium SM3111D	109.390	002	Barium	SM3111D

EMS Laboratories, Inc.

109.390	003	Beryllium	SM3111D	
109.390	005	Molybdenum	SM3111D	
109.390	007	Titanium	SM3111D	
109.390	800	Vanadium	SM3111D	
109.410	003	Arsenic	SM3113B	
109.410	015	Selenium	SM3113B	
109.811	001	Chromium (VI)	SM3500-Cr D (18th/19th)	

Field of Testing	: 114 - Inorganic Chemistry of Hazardous Wast	e
114.010 001	Antimony	EPA 6010B
114.010 002	Arsenic	EPA 6010B
114.010 003	Barium	EPA 6010B
114.010 004	Beryllium	EPA 6010B
114.010 005	Cadmium	EPA 6010B
114.010 006	Chromium	EPA 6010B
114.010 007	Cobalt	EPA 6010B
114.010 008	Copper	EPA 6010B
114.010 009	Lead	EPA 6010B
114.010 010	Molybdenum	EPA 6010B
114.010 011	Nickel	EPA 6010B
114.010 012	Selenium	EPA 6010B
114.010 013	Silver	EPA 6010B
114.010 014	Thallium	EPA 6010B
114.010 015	Vanadium	EPA 6010B
114.010 016	Zinc	EPA 6010B
114.030 001	Antimony	EPA 7040
114.040 001	Arsenic	EPA 7060A
114.060 001	Barium	EPA 7080A
114.070 001	Beryllium	EPA 7090
114.080 001	Cadmium	EPA 7130
114.090 001	Chromium	EPA 7190
114.103 001	Chromium (VI)	EPA 7196A
114.110 001	Cobalt	EPA 7200
114.120 001	Copper	EPA 7210
114.130 001	Lead	EPA 7420
114.150 001	Molybdenum	EPA 7480
114.160 001	Nickel	EPA 7520
114.170 001	Selenium	EPA 7740
114.181 001	Silver	EPA 7761
114.190 001	Thallium	EPA 7840
114.200 001	Vanadium	EPA 7910
114.210 001	Zinc	EPA 7950
114.222 001	Cyanide	EPA 9014

EMS Laboratories, Inc.

Certificate No 1119

Renew Date: 2/28/2016

Field of Testir	g: 115 - Extraction Test of Hazardous	Waste	
115.021 001	TCLP Inorganics	EPA 1311	
115.030 001	Waste Extraction Test (WET)	CCR Chapter11, Article 5, Appendix II	
Field of Testir	ng: 121 - Bulk Asbestos Analysis of Ha	azardous Waste	
121.010 001	Bulk Asbestos	EPA 600/M4-82-020	

APPENDIX K

2014 Validation Reports

APPENDIX K

TABLE OF CONTENTS

Section No.

- Outfall 002 December 12 & 13, 2014 MEC^x Data Validation Report

 Outfall 002 December 17 & 18, 2014 MECX Data Validation Report

 Outfall 008 December 12, 2014 MEC^x Data Validation Report

 Outfall 009 February 28 & March 1, 2014 MEC^x Data Validation Report
- 5 Outfall 009 December 3, 2014 MEC^x Data Validation Report
- 6 Outfall 009 December 13, 2014 MEC^x Data Validation Report
- 7 Outfall 009 December 17, 2014 MEC^x Data Validation Report
- 8 Outfall 010 February 28, 2014 MEC^x Data Validation Report
- 9 Arroyo Simi-Frontier Park February 28, 2014 MEC^x Data Validation Report

Minor revisions were made to the validation reports to include the dioxin/furan non-detects at the EDL for the samples collected during the first and fourth quarters; revised validation reports are included in Appendix K.



DATA VALIDATION REPORT

Haley & Aldrich Boeing SSFL Stormwater

SAMPLE DELIVERY GROUP: 440-96448-1

Prepared by

MEC^X 12269 East Vassar Drive Aurora, CO 80014

I. INTRODUCTION

Task Order Title: Haley & Aldrich Boeing SSFL Stormwater

Contract Task Order: 1272.003H.01 001 Sample Delivery Group: 440-96448-1

Project Manager: K. Miller

Matrix: Water QC Level: IV

No. of Samples: 2 No. of Reanalyses/Dilutions: 0

Laboratory: TestAmerica Irvine

Table 1. Sample Identification

Sample Name	Lab Sample Name	Sub-Lab Sample Name	Matrix	Collection	Method
Outfall002_20141212_ Grab	440-96448-1, 440-96482-1	N/A	Water	12/12/2014 11:15:00 AM	E120.1, SM9221E, SM9221F, 8015B GRO, 8015B DRO
Outfall002_20141213_ Comp	440-96594-1	N/A	Water	12/13/2014 12:44:00 PM	E1613B, E180.1, E200.7, E200.8, E300, E300-28Day, E900, E901.1, E903.0, E904.0, E905.0, E906.0, HASL-300 U Mod, SM2540C/D, SM4500F-C, SM4500- NH3G, SM5210B, SM5310B, SM5540

II. Sample Management

No anomalies were observed regarding sample management. The receipt temperature for one cooler was noted to be 0.5° C. As the samples were not noted to be frozen or damaged, no qualification was required. The remaining samples were received within the temperature limits of 4° C $\pm 2^{\circ}$ C. According to the case narrative for this SDG, the sample containers were received on ice, intact and properly preserved. No COC transferring the samples to TestAmerica-St. Louis was provided. The COCs were appropriately signed and dated by field and laboratory personnel. The samples were transferred to TestAmerica-Irvine via courier. Custody seals were intact at the remaining laboratories.

Upon receipt at TestAmerica-Irvine, the laboratory prepared the radionuclide samples and a blank that accompanied the samples to TestAmerica-St. Louis.

Data Qualifier Reference Table

Qualifier	Organics	Inorganics
U	The analyte was analyzed for, but was not detected above the reported sample quantitation limit. The associated value is the quantitation limit or the estimated detection limit for dioxins or PCB congeners.	The material was analyzed for, but was not detected above the level of the associated value. The associated value is either the sample quantitation limit or the sample detection limit. The associated value is the sample detection limit for perchlorate only.
J	The analyte was positively identified; the associated numerical value is the approximate concentration of the analyte in the sample.	The analyte was positively identified; the associated numerical value is the approximate concentration of the analyte in the sample.
J+	Not applicable	The analyte was positively identified; the associated numerical value is the approximate concentration of the analyte in the sample, and may have a potential positive bias.
J-	Not applicable	The analyte was positively identified; the associated numerical value is the approximate concentration of the analyte in the sample, and may have a potential negative bias.
UJ	The analyte was not deemed above the reported sample quantitation limit. However, the reported quantitation limit is approximate and may or may not represent the actual limit of quantitation necessary to accurately and precisely measure the analyte in the sample.	The material was analyzed for, but was not detected. The associated value is an estimate and may be inaccurate or imprecise.
N	The analysis indicates the presence of an analyte for which there is presumptive evidence to make a "tentative identification."	Not applicable.

Qualifier	Organics	Inorganics
NJ	The analysis indicates the presence of an analyte that has been "tentatively identified" and the associated numerical value represents its approximate concentration.	Not applicable.
R	The data are unusable. The sample results are rejected due to serious deficiencies in the ability to analyze the sample and to meet quality control criteria. The presence or absence of the analyte cannot be verified.	The data are unusable. The sample results are rejected due to serious deficiencies in the ability to analyze the sample and to meet quality control criteria. The presence or absence of the analyte cannot be verified.

Project:

Qualification Code Reference Table

Qualifier	Organics	Inorganics
Н	Holding times were exceeded.	Holding times were exceeded.
S	Surrogate recovery was outside QC limits.	The sequence or number of standards used for the calibration was incorrect
С	Calibration %RSD or %D was noncompliant.	Correlation coefficient is <0.995.
R	Calibration RRF was <0.05.	%R for calibration is not within control limits.
В	Presumed contamination as indicated by the preparation (method) blank results.	Presumed contamination as indicated by the preparation (method) or calibration blank results.
L	Laboratory Blank Spike/Blank Spike Duplicate %R was not within control limits.	Laboratory Control Sample %R was not within control limits.
L1	LCS/LCSD RPD was outside control limits.	LSC/LSCD RPD was outside control limits.
Q	MS/MSD recovery was poor.	MS recovery was poor.
Q1	MS/MSD RPD was outside control limits.	MS/MSD RPD was outside control limits.
Е	Not applicable.	Duplicates showed poor agreement.
I	Internal standard performance was unsatisfactory.	ICP ICS results were unsatisfactory.
Α	Not applicable.	ICP Serial Dilution %D were not within control limits.
М	Tuning (BFB or DFTPP) was noncompliant.	ICPMS tune was not compliant.
Т	Presumed contamination as indicated by the trip blank results.	Not applicable.
+	False positive – reported compound was not present.	Not applicable.
-	False negative – compound was present but not reported.	Not applicable.
F	Presumed contamination as indicated by the FB or ER results.	Presumed contamination as indicated by the FB or ER results.
\$	Reported result or other information was incorrect.	Reported result or other information was incorrect.
?	TIC identity or reported retention time has been changed.	Not applicable.

Qualifier	Organics	Inorganics
D	The analysis with this flag should not be used because another more technically sound analysis is available.	The analysis with this flag should not be used because another more technically sound analysis is available.
Р	Instrument performance for pesticides was poor.	Post Digestion Spike recovery was not within control limits.
DNQ	The reported result is above the method detection limit but is less than the reporting limit.	The reported result is above the method detection limit but is less than the reporting limit.
*11, *111	Unusual problems found with the data that have been described in Section II, "Sample Management," or Section III, "Method Analyses." The number following the asterisk (*) will indicate the report section where a description of the problem can be found.	Unusual problems found with the data that have been described in Section II, "Sample Management," or Section III, "Method Analyses." The number following the asterisk (*) will indicate the report section where a description of the problem can be found.

Project:

III. Method Analyses

A. EPA METHOD 1613B—Dioxin/Furans

Reviewed By: L. Calvin

Date Reviewed: January 16, 2015

The sample listed in Table 1 for this analysis was validated based on the guidelines outlined in the MEC^{x} Data Validation Procedure for Dioxins and Furans (DVP-19, Rev. 0), USEPA Method 1613B, and the National Functional Guidelines Chlorinated Dioxin/Furan Data Review (2011).

- Holding Times: Extraction and analytical holding times were met. The water sample was extracted and analyzed within one year of collection.
- Instrument Performance: Instrument performance criteria were met. Following are findings associated with instrument performance.
 - o GC Column Performance: A Windows Defining Mix (WDM) containing the first and last eluting congeners of each descriptor and isomer specificity compounds was analyzed prior to the initial calibration sequence and at the beginning of each analytical sequence. The GC column performance in the calibrations was acceptable, with the height of the valley between the closely eluting isomers and 2,3,7,8-TCDD reported as less than 25%.
 - Mass Spectrometer Performance: The mass spectrometer performance was acceptable with the static resolving power greater than 10,000.
- Calibration: Calibration criteria were met.
 - o Initial Calibration: Initial calibration criteria were met. The initial calibration was acceptable with %RSDs ≤20% for the 15 native compounds (calibration by isotope dilution) and ≤35% for the two native and all labeled compounds (calibration by internal standard). The relative retention times and ion abundance ratios were within the Method 1613B control limits for all standards.
 - Continuing Calibration: Calibration verification (VER) consisted of a mid-level standard (CS3) analyzed at the beginning of the analytical sequence. The VER was acceptable with the concentrations within the acceptance criteria listed in Table 6 of EPA Method 1613B. The ion abundance ratios and relative retention times were within the method control limits.
- Blanks: The method blank had a detect below the reporting limit for OCDD at 0.0000276 µg/L. The sample result for OCDD was qualified as nondetected, "U," at the level of contamination. The method blank had no other detects above the estimated detection limit (EDL).

- Blank Spikes and Laboratory Control Samples: Recoveries were within the acceptance criteria listed in Table 6 of Method 1613B.
- Field QC Samples: Field QC samples were evaluated, and if necessary, qualified based on method blanks and other laboratory QC results affecting the usability of the field QC data. Any remaining detects were used to evaluate the associated site samples.
 Following are findings associated with field QC samples:
 - Field Blanks and Equipment Rinsates: This SDG had no identified field blank or equipment rinsate samples.
 - Field Duplicates: This SDG had no identified field duplicate samples.
- Internal Standards Performance: The labeled standard recoveries were within the acceptance criteria listed in Table 7 of Method 1613B.
- Compound Identification: Compound identification was verified. The laboratory analyzed for polychlorinated dioxins/furans by EPA Method 1613B. Isomer 2,3,7,8-TCDF was not detected in the initial analysis of the sample; therefore, confirmation analysis was not necessary.
- Compound Quantification and Reported Detection Limits: Compound quantitation was verified by recalculating any sample detects and a representative number of blank spike concentrations. The laboratory calculated and reported compound-specific detection limits. Any detects below the laboratory lower calibration level were qualified as estimated, "J." Any detects between the EDL and the reporting limit (RL) were qualified as estimated, "J," and coded with "DNQ," in order to comply with the NPDES permit. Nondetects are valid to the EDL.

The result for OCDF reported as an EMPC was qualified as an estimated nondetect, "UJ," at the level of the EMPC. The sample had no other reportable detects.

B. EPA METHODS 200.8, 200.7 and SM2340B—Metals and Hardness

Reviewed By: M. Cherny & P. Meeks Date Reviewed: January 19 and 21, 2015

The sample listed in Table 1 for these analyses was validated based on the guidelines outlined in the MEC^X Data Validation Procedure for Metals (DVP-5, Rev. 0 and DVP-21, Rev. 0), EPA Method 200.7, Standard Method for the Examination of Water and Wastewater Method 2340B, and the National Functional Guidelines for Inorganic Data Review (2014).

Holding Times: The analytical holding time, six months, was met.

- Tuning: Mass calibrations were within 0.1 atomic mass units of the true value and the %RSDs were ≤5%.
- Calibration: The ICV and CCV recoveries were within the control limits of 90-110%. The CRI recoveries were within the control limits of 70-130%.
- Blanks: The method blank and CCBs had no detects affecting sample results.
- Interference Check Samples: Recoveries were within 80-120%. Although there were detects for boron in the ICSAs, no qualifications were deemed necessary as the site sample concentrations of the interferents was <50% of the ICSA concentrations. Selenium was reported in the ICSA at -1.06 and -1.04 µg/L; therefore, nondetected total and dissolved selenium in the sample was qualified as estimated, "UJ." There were no other ICSA results affecting sample results.</p>
- Blank Spikes and Laboratory Control Samples: The recoveries were within the method control limits of 85-115% and the RPDs for the total 200.8 analytes were within the laboratory control limit of ≤20%.
- Laboratory Duplicates: No laboratory duplicate analyses were performed on the sample in this SDG.
- Matrix Spike/Matrix Spike Duplicate: MS/MSD analyses were performed on the sample in this SDG for the dissolved analytes. The recoveries were within control limits of 70-130% and the RPDs were within the laboratory control limit of ≤20%.
- Serial Dilution: No serial dilution analyses were performed on the sample in this SDG.
- Internal Standards: Sample internal standard recoveries were within 60-125% of the calibration blank.
- Sample Result Verification: Calculations were verified and the sample results reported on the sample result summary were verified against the raw data. No transcription errors or calculation errors were noted. When the sample results were qualified and the reviewer was able to clearly determine bias, detected results were qualified as either "J+" or "J-," otherwise, bias was not indicated in the qualification. Any detects between the method detection limit and the reporting limit were qualified as estimated, "J," and coded with "DNQ," in order to comply with the NPDES permit. Reported nondetects are valid to the MDL.

The laboratory reported lead as detected at the MDL of 0.5 μ g/L. During the review of the raw data, the reviewer noted the actual result was below the MDL, at 0.495 μ g/L. The reviewer changed the result to a nondetect, "U," at the MDL.

 Field QC Samples: Field QC samples were evaluated, and if necessary, qualified based on method blanks and other laboratory QC results affecting the usability of the field QC data. Any remaining detects were used to evaluate the associated site samples. Following are findings associated with field QC samples:

- Field Blanks and Equipment Rinsates: This SDG had no identified field blank or equipment rinsate samples.
- Field Duplicates: There were no field duplicate samples identified for this SDG.

C. VARIOUS EPA METHODS — Radionuclides

Reviewed By: P. Meeks

Date Reviewed: January 16, 2015

The sample listed in Table 1 for these analyses was validated based on the guidelines outlined in the *EPA Methods 900.0, 901.1, 903.0, 904.0, 905.0, and 906.0, HASL-300,* and the *National Functional Guidelines for Inorganic Data Review* (2014).

- Holding Times: The tritium sample was analyzed within 180 days of collection. Aliquots for the remaining analytes were preserved within the five-day holding time.
- Calibration: The laboratory calibration information included the standard certificates and applicable preparation/dilutions logs for NIST-traceability.

The gross alpha and radium-226 detector efficiencies were less than 20%; therefore, gross alpha and radium-226 in the sample, both nondetects, were qualified as estimated, , "UJ." The remaining detector efficiencies were greater than 20%.

All initial and annual calibration verifications were acceptable with mean recoveries within 90-110%. All carrier recoveries were within 40-110%. The gamma spectroscopy analytes were determined at the maximum photopeak energy.

- Blanks: There were no analytes detected in the method blanks. Total uranium was
 detected in the blank prepared by TestAmerica-Irvine, but was not detected in the site
 sample. There were no other detects in the blank prepared by TestAmerica-Irvine.
- Blank Spikes and Laboratory Control Samples: The recoveries and the radium-228 relative error ration (RER) were within laboratory-established control limits.
- Laboratory Duplicates: Laboratory duplicate analyses were performed on Outfall002_20141213_Comp for cesium-137, potassium-40, gross alpha, and gross beta. The RERs were within the laboratory control limit of ≤1.
- Matrix Spike/Matrix Spike Duplicate: Matrix spike analyses were performed on Outfall002_20141213_Comp for gross alpha and gross beta. The recoveries were within

the laboratory control limits. For the remaining methods, accuracy was evaluated based on LCS results.

- Sample Result Verification: An EPA Level IV review was performed for the sample in this
 data package. The sample results and MDCs reported on the sample result form were
 verified against the raw data and no calculation or transcription errors were noted. Any
 detects between the MDC and the reporting limit (RL) were qualified as estimated, "J,"
 and coded with "DNQ," in order to comply with the NPDES permit. Reported nondetects
 are valid to the MDC.
- Field QC Samples: Field QC samples were evaluated, and if necessary, qualified based on method blanks and other laboratory QC results affecting the usability of the field QC data. Any remaining detects were used to evaluate the associated site samples.
 Following are findings associated with field QC samples:
 - Field Blanks and Equipment Rinsates: This SDG had no identified field blank or equipment rinsate samples.
 - Field Duplicates: There were no field duplicate samples identified for this SDG.

D. EPA METHOD 8015B—Purgeable and Extractable Total Fuel Hydrocarbons (TFHs)

Reviewed By: L. Calvin

Date Reviewed: January 19, 2015

The sample listed in Table 1 for these analyses was validated based on the guidelines outlined in the MEC^{\times} Data Validation Procedure for Total Fuel Hydrocarbons (DVP-8, Rev. 0), EPA Method 8015B, and the National Functional Guidelines for Organic Methods Data Review (2014).

- Holding Times: Extraction and analytical holding times were met. The sample for GRO
 was analyzed within 14 days of collection. The sample was extracted for DRO within 14
 days of collection and analyzed within 40 days of extraction.
- Calibration: Calibration criteria were met. Initial calibration %RSDs were ≤20% and continuing calibration %Ds ≤15%.
- Blanks: The method blanks had no target range detects above the MDL.
- Blank Spikes and Laboratory Control Samples: Recoveries for both GRO and DRO and DRO RPDs were within laboratory-established QC limits.
- Surrogate Recovery: Recoveries were within laboratory-established QC limits.

10 Revision 1

- Matrix Spike/Matrix Spike Duplicate: Batch MS/MSD analyses were performed for GRO; however, none were performed on the sample from this SDG. Evaluation of method accuracy for GRO and accuracy and precision for DRO was based on the respective LCS and LCS/LCSD results.
- Field QC Samples: Field QC samples were evaluated, and if necessary, qualified based on method blanks and other laboratory QC results affecting the usability of the field QC data. Any remaining detects were used to evaluate the associated site samples. Following are findings associated with field QC samples:
 - Trip Blanks: This SDG had no identified trip blank for the GRO analysis.
 - Field Blanks and Equipment Rinsates: This SDG had no identified field blank or equipment rinsate samples.
 - Field Duplicates: This SDG had no identified field duplicate samples.
- Compound Identification: Compound identification was verified. The laboratory reported two hydrocarbon ranges by Method 8015B: C4-C12 (GRO) and C13-C28 (DRO). The hydrocarbon ranges were reported on the electronic data deliverable (EDD) as follows: PHC as Unknown/Waste Product, Light Range C4-C12, and Total Petroleum Hydrocarbons (C13-C28) (DRO). Review of the sample chromatograms and retention times indicated no problems with target compound identification.
- Compound Quantification and Reported Detection Limits: Compound quantification was verified. The reporting limits were supported by the low point of the initial calibrations and the laboratory MDLs. Any result reported between the MDL and the reporting limit was qualified as estimated, "J," and coded with "DNQ," in order to comply with the NPDES permit. Reported nondetects are valid to the reporting limit.

E. Various Methods—General Chemistry

Reviewed By: P. Meeks

Date Reviewed: January 16 and 21, 2015

The sample listed in Table 1 for this analysis was validated based on the guidelines outlined in the MEC^X Data Validation Procedure for Metals (DVP-5, Rev. 0 and DVP-21, Rev. 0), EPA Methods 120.1 and 180.1, 300.0, Standard Method for the Examination of Water and Wastewater Methods, 2540C, 2540D, 4500F-C, 4500-NH3 G, 5210B, 5310B, 5540, 9221E, and 9221F, and the National Functional Guidelines for Inorganic Data Review (2014).

- Holding Times: The analytical holding times, as listed below, were met.
 - o MBAS, turbidity, nitrate, nitrite 48 hours
 - BOD 48 hours to prepare the sample

- o TDS, TSS 7 days
- Chloride, sulfate, conductivity, TOC, ammonia, fluoride 28 days

The e. coli and fecal coliform analytical holding times are listed as immediate. As the sample was prepared on the day they were collected, no qualifications were required.

- Calibration: The closing ammonia CCV was recovered at 111%; therefore, ammonia
 detected in the sample was qualified as estimated, "J." The remaining Initial and
 continuing calibration recoveries were within the control limits of 90-110%. Calibration is
 not applicable to the e. coli and fecal coliform methods.
- Blanks: The method blanks and CCBs had no detects.
- Blank Spikes and Laboratory Control Samples: The recoveries were within the laboratory control limits. The LCS is not applicable to the e. coli and fecal coliform methods.
- Laboratory Duplicates: Laboratory duplicate analysis was performed on the sample in this SDG for conductivity and turbidity. The RPDs were within the laboratory control limits.
- Matrix Spike/Matrix Spike Duplicate: MS/MSD analyses were performed on the sample in this SDG for chloride and sulfate. The recoveries and RPD were within the laboratory control limits of 80-120% and ≤20%, respectively. Accuracy for the remaining methods was evaluated based on the LCS results
- Sample Result Verification: Calculations were verified and the sample results reported on the sample result summary were verified against the raw data. No transcription errors or calculation errors were noted. When the sample results were qualified and the reviewer was able to clearly determine bias, detected results were qualified as either "J+" or "J-," otherwise, bias was not indicated in the qualification. Any detects between the method detection limit and the reporting limit were qualified as estimated, "J," and coded with "DNQ," in order to comply with the NPDES permit. Reported nondetects are valid to the MDL.

Due to automation of the laboratory systems, there was no raw data for BOD, conductivity or turbidity. These methods were reviewed at Level III.

- Field QC Samples: Field QC samples were evaluated, and if necessary, qualified based on method blanks and other laboratory QC results affecting the usability of the field QC data. Any remaining detects were used to evaluate the associated site samples. Following are findings associated with field QC samples:
 - Field Blanks and Equipment Rinsates: This SDG had no identified field blank or equipment rinsate samples.
 - o Field Duplicates: There were no field duplicate samples identified for this SDG.

12 Revision 1

Validated Sample Result Forms: 440964481

Analysis Method E120.1

Sample Name Matrix Type: WM Result Type: TRG

Sample Date: 12/12/2014 11:15:00 AM Validation Level: 3

Lab Sample Name: 440-96482-1

Analyte Fraction CAS No Result RL **MDL** Result Lab Validation Validation Value Units Qualifier Qualifier Notes Specific Conductance CONDSPEC 1.0 umhos/c

Analysis Method E1613B

Sample Name Matrix Type: WM Result Type: TRG

Sample Date: 12/13/2014 12:44:00 PM Validation Level: 3

Lab Sample Name: 440-96594-1

Analyte I	Fraction	CAS No	Result Value	RL	MDL	Result Units	Lab Qualifier	Validation Qualifier	Validation Notes
1,2,3,4,6,7,8,9- Octachlorodibenzofuran (OCDF)	N	39001-02-0	0.000000900	0.0000944	0.00000118	ug/L	QJ	UJ	*III
1,2,3,4,6,7,8,9-Octachlorodibenzo-p dioxin (OCDD)	o- N	3268-87-9	0.0000202	0.0000944	0.00000132	ug/L	ВЈ	U	В
1,2,3,4,6,7,8- Heptachlorodibenzofuran (HpCDF)	N	67562-39-4		0.0000472	0.000000960	ug/L	U	U	
1,2,3,4,6,7,8-Heptachlorodibenzo-p dioxin (HpCDD)	- N	35822-46-9		0.0000472	0.00000144	ug/L	U	U	
1,2,3,4,7,8,9- Heptachlorodibenzofuran (HpCDF)	N	55673-89-7		0.0000472	0.00000115	ug/L	U	U	
1,2,3,4,7,8-Hexachlorodibenzofurar (HxCDF)	ı N	70648-26-9		0.0000472	0.000000600	ug/L	U	U	
1,2,3,4,7,8-Hexachlorodibenzo-p- dioxin (HxCDD)	N	39227-28-6		0.0000472	0.000000800	ug/L	U	U	
1,2,3,6,7,8-Hexachlorodibenzofurar (HxCDF)	ı N	57117-44-9		0.0000472	0.000000590	ug/L	U	U	
1,2,3,6,7,8-Hexachlorodibenzo-p- dioxin (HxCDD)	N	57653-85-7		0.0000472	0.000000860	ug/L	U	U	
1,2,3,7,8,9-Hexachlorodibenzofurar (HxCDF)	ı N	72918-21-9		0.0000472	0.000000700	ug/L	U	U	
1,2,3,7,8,9-Hexachlorodibenzo-p- dioxin (HxCDD)	N	19408-74-3		0.0000472	0.000000770	ug/L	U	U	
1,2,3,7,8-Pentachlorodibenzofuran (PeCDF)	N	57117-41-6		0.0000472	0.000000850	ug/L	U	U	
1,2,3,7,8-Pentachlorodibenzo-p- dioxin (PeCDD)	N	40321-76-4		0.0000472	0.00000117	ug/L	U	U	
2,3,4,6,7,8-Hexachlorodibenzofurar (HxCDF)	n N	60851-34-5		0.0000472	0.000000560	ug/L	U	U	
2,3,4,7,8-Pentachlorodibenzofuran (PeCDF)	N	57117-31-4		0.0000472	0.000000780	ug/L	U	U	
2,3,7,8-Tetrachlorodibenzofuran (TCDF)	N	51207-31-9		0.0000094	0.00000164	ug/L	U	U	

Thursday, February 05, 2015 Page 1 of 7

Analysis Method	E161	'3B						
2,3,7,8-Tetrachlorodibenzo-p-dioxin (TCDD)	N	1746-01-6	0.0000094	0.00000274	ug/L	U	U	
Total Heptachlorodibenzofuran (HpCDF)	N	38998-75-3	0.0000472	0.00000104	ug/L	U	U	
Total Heptachlorodibenzo-p-dioxin (HpCDD)	N	37871-00-4	0.0000472	0.00000144	ug/L	U	U	
Total Hexachlorodibenzofuran (HxCDF)	N	55684-94-1	0.0000472	0.000000610	ug/L	U	U	
Total Hexachlorodibenzo-p-dioxin (HxCDD)	N	34465-46-8	0.0000472	0.0000000800	ug/L	U	U	
Total Pentachlorodibenzofuran (PeCDF)	N	30402-15-4	0.0000472	0.000000810	ug/L	U	U	
Total Pentachlorodibenzo-p-dioxin (PeCDD)	N	36088-22-9	0.0000472	0.00000117	ug/L	U	U	
Total Tetrachlorodibenzofuran (TCDF)	N	55722-27-5	0.0000094	0.00000164	ug/L	U	U	
Total Tetrachlorodibenzo-p-dioxin (TCDD)	N	41903-57-5	0.0000094	0.00000274	ug/L	U	U	

Analysis Method E180.1

Sample Name Matrix Type: WM Result Type: TRG

Sample Date: 12/13/2014 12:44:00 PM Validation Level: 3

Lab Sample Name: 440-96594-1

Analyte	Fraction	CAS No	Result Value	RL	MDL	Result Units	Lab Qualifier	Validation Qualifier	Validation Notes
Turbidity	N	TURBIDITY	8.7	0.10	0.040	NTU			
A 1 1 1	E200	7							

Analysis Method E200.7

Sample Name Matrix Type: WM Result Type: TRG

Sample Date: 12/13/2014 12:44:00 PM Validation Level: 3

Lab Sample Name: 440-96594-1

Analyte	Fraction	CAS No	Result Value	RL	MDL	Result Units	Lab Qualifier	Validation Qualifier	Validation Notes
Arsenic	N	7440-38-2	5.7	10	5.0	ug/L	J,DX	J	DNQ
Arsenic	D	7440-38-2		10	5.0	ug/L	UQP	U	
Barium	N	7440-39-3	13	10	5.0	ug/L			
Barium	D	7440-39-3	12	10	5.0	ug/L	QP		
Beryllium	N	7440-41-7		2.0	1.0	ug/L	U	U	
Beryllium	D	7440-41-7		2.0	1.0	ug/L	UQP	U	
Boron	N	7440-42-8	0.059	0.050	0.010	mg/L			
Boron	D	7440-42-8	0.061	0.050	0.010	mg/L	QP		
Chromium	N	7440-47-3		5.0	2.5	ug/L	U	U	
Chromium	D	7440-47-3		5.0	2.5	ug/L	UQP	U	
Cobalt	D	7440-48-4		10	2.5	ug/L	UQP	U	
Cobalt	N	7440-48-4		10	2.5	ug/L	U	U	

Thursday, February 05, 2015 Page 2 of 7

Analysis Method	E20	E200.7								
Hardness as CaCO3	D	HARDNESSCA50 CO3	0.33	0.17	mg/L	QP				
Hardness as CaCO3	N	HARDNESSCA52 CO3	0.33	0.17	mg/L					
Iron	D	7439-89-6 0.050	0.040	0.010	mg/L	QP				
Iron	N	7439-89-6 0.30	0.040	0.010	mg/L	MB				
Manganese	D	7439-96-5	20	10	ug/L	UQP	U			
Manganese	N	7439-96-5	20	10	ug/L	U	U			
Nickel	D	7440-02-0	10	5.0	ug/L	UQP	U			
Nickel	N	7440-02-0	10	5.0	ug/L	U	U			
Silver	D	7440-22-4	10	5.0	ug/L	UQP	U			
Silver	N	7440-22-4	10	5.0	ug/L	U	U			
Vanadium	N	7440-62-2	10	5.0	ug/L	U	U			
Vanadium	D	7440-62-2	10	5.0	ug/L	UQP	U			
Zinc	N	7440-66-6	20	10	ug/L	U	U			
Zinc	D	7440-66-6	20	10	ug/L	UQP	U			
A 1 : 34 .1 1	E20	0.0								

Analysis Method E200.8

Sample Name Matrix Type: WM Result Type: TRG

Sample Date: 12/13/2014 12:44:00 PM **Validation Level:** 3

Lab Sample Name: 440-96594-1

Analyte	Fraction	CAS No	Result Value	RL	MDL	Result Units	Lab Qualifier	Validation Qualifier	Validation Notes
Antimony	D	7440-36-0		2.0	0.50	ug/L	UQP	U	
Antimony	N	7440-36-0		2.0	0.50	ug/L	U	U	
Cadmium	N	7440-43-9		1.0	0.25	ug/L	U	U	
Cadmium	D	7440-43-9		1.0	0.25	ug/L	UQP	U	
Copper	D	7440-50-8	2.6	2.0	0.50	ug/L	QP		
Copper	N	7440-50-8	3.2	2.0	0.50	ug/L			
Lead	N	7439-92-1	0.50	1.0	0.50	ug/L	J,DX	U	\$
Lead	D	7439-92-1		1.0	0.50	ug/L	UQP	U	
Selenium	N	7782-49-2		2.0	0.50	ug/L	U	UJ	I
Selenium	D	7782-49-2		2.0	0.50	ug/L	UQP	UJ	I
Thallium	N	7440-28-0		1.0	0.50	ug/L	U	U	
Thallium	D	7440-28-0		1.0	0.50	ug/L	UQP	U	

Analysis Method E300

Sample Name Matrix Type: WM Result Type: TRG

Sample Date: 12/13/2014 12:44:00 PM **Validation Level:** 3

Lab Sample Name: 440-96594-1

Analyte	Fraction	CAS No	Result Value	RL	MDL	Result Units	Lab Qualifier	Validation Notes
Nitrate (as N)	N	14797-55-8	3.5	0.11	0.055	mg/L		

Thursday, February 05, 2015 Page 3 of 7

Analysis Method E300

Nitrite/Nitrate N NO2NO3 3.5 0.15 0.070 mg/L

Analysis Method E300-28DAY

Sample Name Matrix Type: WM Result Type: TRG

Sample Date: 12/13/2014 12:44:00 PM Validation Level: 3

Lab Sample Name: 440-96594-1

Fraction CAS No Analyte Result RL**MDL** Result Lab Validation Validation Value Units Qualifier Qualifier Notes Chloride N 16887-00-6 5.3 0.50 0.25 mg/L Sulfate N 14808-79-8 9.8 0.50 0.25 mg/L

Analysis Method E900

Sample Name Matrix Type: WM Result Type: TRG

Sample Date: 12/13/2014 12:44:00 PM Validation Level: 3

Lab Sample Name: 440-96594-1

Analyte Fraction CAS No Result RL**MDL** Result Lab Validation Validation Value Units Qualifier Qualifier Notes Gross Alpha Analytes pCi/L N GROSSALPHA-0.942 3.00 2.05 U UJ Gross Beta Analytes N GROSSBETA 3.86 4.00 0.980 pCi/L DNQ J

Analysis Method E901.1

Sample Name Matrix Type: WM Result Type: TRG

Sample Date: 12/13/2014 12:44:00 PM Validation Level: 3

Lab Sample Name: 440-96594-1

Analyte Fraction CAS No Result RL**MDL** Result Lab Validation Validation Value Units Qualifier Qualifier Notes Cesium-137 U N 10045-97-3 -2.27 20.0 13.5 pCi/L U Potassium-40 Ν 13966-00-2 -81.3 242 pCi/L U U

Analysis Method E903.0

Sample Name Matrix Type: WM Result Type: TRG

Sample Date: 12/13/2014 12:44:00 PM Validation Level: 3

Lab Sample Name: 440-96594-1

Fraction CAS No Result RL**MDL** Result Lab Analyte Validation Validation Value Units **Qualifier** Qualifier Notes Radium-226 N 13982-63-3 0.0573 1.00 0.239 UJ pCi/L

Thursday, February 05, 2015 Page 4 of 7

Analysis Method E904.0

Sample Name Matrix Type: WM Result Type: TRG

Sample Date: 12/13/2014 12:44:00 PM Validation Level: 3

Lab Sample Name: 440-96594-1

Analyte Fraction CAS No Result RL**MDL** Result Lab Validation Validation Value Units Qualifier **Qualifier** Notes Radium-228 15262-20-1 0.337 1.00 0.699 pCi/L

Analysis Method E905.0

Sample Name Matrix Type: WM Result Type: TRG

Sample Date: 12/13/2014 12:44:00 PM Validation Level: 3

Lab Sample Name: 440-96594-1

Analyte Fraction CAS No Result RL**MDL** Result Lab Validation Validation Value Units **Qualifier** Qualifier Notes Strontium-90 10098-97-2 -0.0191 3.00 0.775 pCi/L U

Analysis Method E906.0

Sample Name Matrix Type: WM Result Type: TRG

Sample Date: 12/13/2014 12:44:00 PM Validation Level: 3

Lab Sample Name: 440-96594-1

Analyte Fraction CAS No Result RL**MDL** Result Lab Validation Validation Value Units **Qualifier** Qualifier Notes Tritium 10028-17-8 500 322 pCi/L U

Analysis Method HASL-300 U Mod

Sample Name Matrix Type: WM Result Type: TRG

Sample Date: 12/13/2014 12:44:00 PM Validation Level: 3

Lab Sample Name: 440-96594-1

Fraction CAS No Analyte Result RL**MDL** Result Lab Validation Validation Value Units **Oualifier** Qualifier **Notes** Total Uranium 7440-61-1 0.198 1.00 0.902 pCi/L U

Analysis Method SM2540C

Sample Name Matrix Type: WM Result Type: TRG

Sample Date: 12/13/2014 12:44:00 PM Validation Level: 3

Lab Sample Name: 440-96594-1

Fraction CAS No RLResult Analyte Result **MDL** Lab Validation Validation Value Units Qualifier Qualifier Notes Total Dissolved Solids (TDS) Ν TDS 120 10 5.0 mg/L

Thursday, February 05, 2015 Page 5 of 7

Analysis Method SM2540D

Sample Name Matrix Type: WM Result Type: TRG

Sample Date: 12/13/2014 12:44:00 PM Validation Level: 3

Lab Sample Name: 440-96594-1

Analyte Fraction CAS No Result RL**MDL** Result Lab Validation Validation Value Units Qualifier **Qualifier** Notes Total Suspended Solids (TSS) TSS 4.3 1.3 0.63 mg/L

Analysis Method SM4500F-C

Sample Name Matrix Type: WM Result Type: TRG

Sample Date: 12/13/2014 12:44:00 PM Validation Level: 3

Lab Sample Name: 440-96594-1

Analyte Fraction CAS No Result RL**MDL** Result Lab Validation Validation Value Units **Qualifier Oualifier** Notes Fluoride 16984-48-8 0.18 0.10 0.050 mg/L

Analysis Method SM4500-NH3G

Sample Name Matrix Type: WM Result Type: TRG

Sample Date: 12/13/2014 12:44:00 PM Validation Level: 3

Lab Sample Name: 440-96594-1

Fraction CAS No Result RL**MDL** Result Analyte Lab Validation Validation Value Units **Oualifier** Qualifier Notes 7664-41-7 0.200 0.206 0.100 R Ammonia mg/L

Analysis Method SM5210B

Sample Name Matrix Type: WM Result Type: TRG

Sample Date: 12/13/2014 12:44:00 PM Validation Level: 3

Lab Sample Name: 440-96594-1

Analyte Fraction CAS No Result RL**MDL** Result Lab Validation Validation Value Units **Oualifier** Qualifier **Notes** BOD Biochemical Oxygen Demand (BOD) N 3.7 2.0 0.50 mg/L

Analysis Method SM5310B

Sample Name Matrix Type: WM Result Type: TRG

Sample Date: 12/13/2014 12:44:00 PM Validation Level: 3

Lab Sample Name: 440-96594-1

Fraction CAS No Result Analyte Result RL**MDL** Lab Validation Validation Value Units Qualifier Qualifier Notes Total Organic Carbon (TOC) Ν TOC 23 1.0 0.65 mg/L

Thursday, February 05, 2015 Page 6 of 7

Analysis Method SM5540

Sample Name Matrix Type: WM Result Type: TRG

Sample Date: 12/13/2014 12:44:00 PM Validation Level: 3

Lab Sample Name: 440-96594-1

Analyte Fraction CAS No Result RL**MDL** Result Lab Validation Validation Value Units Qualifier **Qualifier** Notes Surfactants as MBAS SURFASMBAS0.063 0.10 0.050 mg/L J,DX DNQ

Analysis Method SM9221E

Sample Name Matrix Type: WM Result Type: TRO

Sample Date: 12/12/2014 11:15:00 AM Validation Level: 3

Lab Sample Name: 440-96448-1

Analyte Fraction CAS No Result RL**MDL** Result Lab Validation Validation Value Units **Qualifier Qualifier Notes** Fecal Coliform Bacteria COLIFORMFE**6**40 0 mpn/100 1.8

Analysis Method SM9221F

Sample Name Matrix Type: WM Result Type: TRG

Sample Date: 12/12/2014 11:15:00 AM **Validation Level:** 3

Lab Sample Name: 440-96448-1

Result Fraction CAS No RL**MDL** Analyte Result Lab Validation Validation Value Units Qualifier Qualifier **Notes ECOLI** Escherichia coli 540 1.8 0 mpn/100

Analysis Method SW8015D

Sample Name Matrix Type: WM Result Type: TRG

Sample Date: 12/12/2014 11:15:00 AM Validation Level: 3

Lab Sample Name: 440-96482-1

Analyte Fraction CAS No Result RL**MDL** Result Lab Validation Validation Value Units Qualifier **Qualifier Notes** Total Petroleum Hydrocarbons (C13- N PHC1328 0.47 0.095 mg/L C28)(DRO)

Analysis Method SW8015V

Sample Name Matrix Type: WM Result Type: TRG

Sample Date: 12/12/2014 11:15:00 AM Validation Level: 3

Lab Sample Name: 440-96482-1

Fraction CAS No RL**MDL** Result Result Analyte Lab Validation Validation Value Units **Qualifier** Qualifier **Notes** U PHC as Unknown/Waste Product, **PHCML** 0.050 0.025 U Ν mg/LLight Range C4-C12

Thursday, February 05, 2015 Page 7 of 7



DATA VALIDATION REPORT

Haley & Aldrich Boeing SSFL Stormwater

SAMPLE DELIVERY GROUP: 440-97209-1

Prepared by

MEC^X 12269 East Vassar Drive Aurora, CO 80014

I. INTRODUCTION

Task Order Title: Haley & Aldrich Boeing SSFL Stormwater

Contract Task Order: 1272.003H.01 001 Sample Delivery Group: 440-97209-1

Project Manager: K. Miller

Matrix: Water QC Level: IV

No. of Samples: 2 No. of Reanalyses/Dilutions: 0

Laboratory: TestAmerica Irvine

Table 1. Sample Identification

Sample Name	Lab Sample Name	Sub-Lab Sample Name	Matrix	Collection	Method
Outfall002_20141217_ Grab	440-97227-1	N/A	Water	12/17/2014 8:02:00 AM	E120.1, SM2540F, SM9221E, SM9221F
Outfall002_20141218_ Comp	440-97209-1	N/A	Water	12/18/2014 1:16:00 PM	E1613B, E180.1, E200.8, E300, E300- 28Day, E900, E901.1, E903.0, E904.0, E905.0, E906, HASL- 300 U Mod, SM2540C/D, SM4500- NH3G, SM5210B, SM5540

II. Sample Management

No anomalies were observed regarding sample management. A portion of the samples were received below the temperature limits; however, as the case narrative did not note the samples were frozen or damaged, no qualifications were applied. The remaining samples were received within the temperature limits of 4°C ±2°C. The samples in this SDG were received at the laboratory on ice. According to the case narrative for this SDG, the sample containers were received intact and properly preserved, as applicable. No COC transferring the samples to TestAmerica-St. Louis was provided. The COCs were appropriately signed and dated by field and laboratory personnel. The samples were transferred to TestAmerica-Irvine via courier. The laboratory receipt information indicated a custody seal was not present on the cooler received at TestAmerica Knoxville. Custody seals were intact at the remaining laboratories.

Upon receipt at TestAmerica-Irvine, the laboratory prepared the radionuclide samples and a blank that accompanied the samples to TestAmerica-St. Louis.

Data Qualifier Reference Table

Qualifier	Organics	Inorganics
U	The analyte was analyzed for, but was not detected above the reported sample quantitation limit. The associated value is the quantitation limit or the estimated detection limit for dioxins or PCB congeners.	The material was analyzed for, but was not detected above the level of the associated value. The associated value is either the sample quantitation limit or the sample detection limit. The associated value is the sample detection limit or the quantitation limit for perchlorate only.
J	The analyte was positively identified; the associated numerical value is the approximate concentration of the analyte in the sample.	The analyte was positively identified; the associated numerical value is the approximate concentration of the analyte in the sample.
J+	Not applicable	The analyte was positively identified; the associated numerical value is the approximate concentration of the analyte in the sample, and may have a potential positive bias.
J-	Not applicable	The analyte was positively identified; the associated numerical value is the approximate concentration of the analyte in the sample, and may have a potential negative bias.
UJ	The analyte was not deemed above the reported sample quantitation limit. However, the reported quantitation limit is approximate and may or may not represent the actual limit of quantitation necessary to accurately and precisely measure the analyte in the sample.	The material was analyzed for, but was not detected. The associated value is an estimate and may be inaccurate or imprecise.
N	The analysis indicates the presence of an analyte for which there is presumptive evidence to make a "tentative identification."	Not applicable.

Qualifier	Organics	Inorganics
NJ	The analysis indicates the presence of an analyte that has been "tentatively identified" and the associated numerical value represents its approximate concentration.	Not applicable.
R	The data are unusable. The sample results are rejected due to serious deficiencies in the ability to analyze the sample and to meet quality control criteria. The presence or absence of the analyte cannot be verified.	The data are unusable. The sample results are rejected due to serious deficiencies in the ability to analyze the sample and to meet quality control criteria. The presence or absence of the analyte cannot be verified.

Project:

Qualification Code Reference Table

Qualifier	Organics	Inorganics
Н	Holding times were exceeded.	Holding times were exceeded.
S	Surrogate recovery was outside QC limits.	The sequence or number of standards used for the calibration was incorrect
С	Calibration %RSD or %D was noncompliant.	Correlation coefficient is <0.995.
R	Calibration RRF was <0.05.	%R for calibration is not within control limits.
В	Presumed contamination as indicated by the preparation (method) blank results.	Presumed contamination as indicated by the preparation (method) or calibration blank results.
L	Laboratory Blank Spike/Blank Spike Duplicate %R was not within control limits.	Laboratory Control Sample %R was not within control limits.
L1	LCS/LCSD RPD was outside control limits.	LSC/LSCD RPD was outside control limits.
Q	MS/MSD recovery was poor.	MS recovery was poor.
Q1	MS/MSD RPD was outside control limits.	MS/MSD RPD was outside control limits.
Е	Not applicable.	Duplicates showed poor agreement.
I	Internal standard performance was unsatisfactory.	ICP ICS results were unsatisfactory.
Α	Not applicable.	ICP Serial Dilution %D were not within control limits.
М	Tuning (BFB or DFTPP) was noncompliant.	ICPMS tune was not compliant.
Т	Presumed contamination as indicated by the trip blank results.	Not applicable.
+	False positive – reported compound was not present.	Not applicable.
-	False negative – compound was present but not reported.	Not applicable.
F	Presumed contamination as indicated by the FB or ER results.	Presumed contamination as indicated by the FB or ER results.
\$	Reported result or other information was incorrect.	Reported result or other information was incorrect.
?	TIC identity or reported retention time has been changed.	Not applicable.

Qualifier	Organics	Inorganics
D	The analysis with this flag should not be used because another more technically sound analysis is available.	The analysis with this flag should not be used because another more technically sound analysis is available.
Р	Instrument performance for pesticides was poor.	Post Digestion Spike recovery was not within control limits.
DNQ	The reported result is above the method detection limit but is less than the reporting limit.	The reported result is above the method detection limit but is less than the reporting limit.
*11, *111	Unusual problems found with the data that have been described in Section II, "Sample Management," or Section III, "Method Analyses." The number following the asterisk (*) will indicate the report section where a description of the problem can be found.	Unusual problems found with the data that have been described in Section II, "Sample Management," or Section III, "Method Analyses." The number following the asterisk (*) will indicate the report section where a description of the problem can be found.

Project:

III. Method Analyses

A. EPA METHOD 1613B—Dioxin/Furans

Reviewed By: L. Calvin

Date Reviewed: January 23, 2015

The sample listed in Table 1 for this analysis was validated based on the guidelines outlined in the MEC^{x} Data Validation Procedure for Dioxins and Furans (DVP-19, Rev. 0), USEPA Method 1613B, and the National Functional Guidelines Chlorinated Dioxin/Furan Data Review (2011).

- Holding Times: Extraction and analytical holding times were met. The water sample was extracted and analyzed within one year of collection.
- Instrument Performance: Instrument performance criteria were met. Following are findings associated with instrument performance.
 - o GC Column Performance: A Windows Defining Mix (WDM) containing the first and last eluting congeners of each descriptor and isomer specificity compounds was analyzed prior to the initial calibration sequence and at the beginning of each analytical sequence. The GC column performance in the calibrations was acceptable, with the height of the valley between the closely eluting isomers and 2,3,7,8-TCDD reported as less than 25%.
 - Mass Spectrometer Performance: The mass spectrometer performance was acceptable with the static resolving power greater than 10,000.
- Calibration: Calibration criteria were met.
 - o Initial Calibration: Initial calibration criteria were met. The initial calibration was acceptable with %RSDs ≤20% for the 15 native compounds (calibration by isotope dilution) and ≤35% for the two native and all labeled compounds (calibration by internal standard). The relative retention times and ion abundance ratios were within the Method 1613B control limits for all standards.
 - Continuing Calibration: Calibration verification (VER) consisted of a mid-level standard (CS3) analyzed at the beginning of the analytical sequence. The VER was acceptable with the concentrations within the acceptance criteria listed in Table 6 of EPA Method 1613B. The ion abundance ratios and relative retention times were within the method control limits.
- Blanks: The method blank had a detect below the reporting limit for OCDD at 0.00000202 µg/L. The sample result for OCDD was qualified as nondetected, "U," at the level of contamination. The method blank had no other detects above the estimated detection limit (EDL).

- Blank Spikes and Laboratory Control Samples: Recoveries were within the acceptance criteria listed in Table 6 of Method 1613B.
- Field QC Samples: Field QC samples were evaluated, and if necessary, qualified based on method blanks and other laboratory QC results affecting the usability of the field QC data. Any remaining detects were used to evaluate the associated site samples.
 Following are findings associated with field QC samples:
 - Field Blanks and Equipment Rinsates: This SDG had no identified field blank or equipment rinsate samples.
 - Field Duplicates: This SDG had no identified field duplicate samples.
- Internal Standards Performance: The labeled standard recoveries were within the acceptance criteria listed in Table 7 of Method 1613B.
- Compound Identification: Compound identification was verified. The laboratory analyzed for polychlorinated dioxins/furans by EPA Method 1613B. Isomer 2,3,7,8-TCDF was not detected in the initial analysis of the sample; therefore, confirmation analysis was not necessary.
- Compound Quantification and Reported Detection Limits: Compound quantitation was verified by recalculating any sample detects and a representative number of blank spike concentrations. The laboratory calculated and reported compound-specific detection limits. Any detects below the laboratory lower calibration level were qualified as estimated, "J." Any detects between the EDL and the reporting limit (RL) were qualified as estimated, "J," and coded with "DNQ," in order to comply with the NPDES permit. Nondetects are valid to the EDL.

B. EPA METHOD 200.8—Metals

Reviewed By: M. Cherny

Date Reviewed: January 19, 2015

The sample listed in Table 1 for this analysis was validated based on the guidelines outlined in the MEC^{\times} Data Validation Procedure for Metals (DVP-5, Rev. 0 and DVP-21, Rev. 0), EPA Method 200.8 and the National Functional Guidelines for Inorganic Data Review (2014).

- Holding Times: The analytical holding time, six months, was met.
- Calibration: The initial and continuing calibration recoveries were within 90-110% and the CRI recoveries were within the control limits of 70-130%.
- Blanks: Dissolved iron was detected in a bracketing CCB at 8.22 μg/L; therefore, dissolved iron detected in the sample was qualified as nondetected, "U," at the level of

contamination. Total recoverable copper was detected in the method blank at 1.27 μ g/L; therefore, total recoverable copper detected in the sample was qualified as nondetected, "U," at the level of contamination. Method blanks and CCBs had no other detects.

• Interference Check Samples: Recoveries were within 80-120%. Analytes in the table below were qualified as estimated, "UJ", for nondetects. There were no other detects in the ICSA above the certified impurity levels.

Analyte	Detect amount (µg/L)
Dissolved selenium	-0.848
Total recoverable selenium	-0.779

- Blank Spikes and Laboratory Control Samples: Recoveries were within the method control limits of 85-115% and the RPDs were ≤20%.
- Laboratory Duplicates: No laboratory duplicate analyses were performed on the sample in this SDG.
- Matrix Spike/Matrix Spike Duplicate: MS/MSD analyses were performed on the sample in this SDG for the total analytes. The recoveries were within method control limits of 70-130% and the RPDs were within the laboratory control limit of ≤20%.
- Serial Dilution: No serial dilution analyses were performed on the sample in this SDG.
- Sample Result Verification: Calculations were verified and the sample results reported on the sample result summary were verified against the raw data. No transcription errors or calculation errors were noted. When the sample results were qualified and the reviewer was able to clearly determine bias, detected results were qualified as either "J+" or "J-"; otherwise, bias was not indicated in the qualification. Any detects between the method detection limit and the reporting limit were qualified as estimated, "J," and coded with "DNQ," in order to comply with the NPDES permit. Reported nondetects are valid to the MDL.
- Field QC Samples: Field QC samples were evaluated, and if necessary, qualified based on method blanks and other laboratory QC results affecting the usability of the field QC data. Any remaining detects were used to evaluate the associated site samples. Following are findings associated with field QC samples:
 - Field Blanks and Equipment Rinsates: This SDG had no identified field blank or equipment rinsate samples.
 - Field Duplicates: There were no field duplicate samples identified for this SDG.

C. VARIOUS EPA METHODS —Radionuclides

Reviewed By: P. Meeks

Date Reviewed: January 19, 2015

The sample listed in Table 1 for these analyses was validated based on the guidelines outlined in the *EPA Methods 900.0, 901.1, 903.0, 904.0, 905.0, and 906.0, HASL-300,* and the *National Functional Guidelines for Inorganic Data Review* (2014).

- Holding Times: The tritium sample was analyzed within 180 days of collection. Aliquots for the remaining analytes were preserved within the five-day holding time.
- Calibration: The laboratory calibration information included the standard certificates and applicable preparation/dilutions logs for NIST-traceability.

The gross alpha and radium-226 detector efficiencies were less than 20%; therefore, gross alpha and radium-226 in the sample, both nondetects, were qualified as estimated, , "UJ." The remaining detector efficiencies were greater than 20%.

All initial and annual calibration verifications were acceptable with mean recoveries within 90-110%. All carrier recoveries were within 40-110%. The gamma spectroscopy analytes were determined at the maximum photopeak energy.

- Blanks: There were no analytes detected in the method blanks or the blank prepared by TestAmerica-Irvine.
- Blank Spikes and Laboratory Control Samples: The recoveries were within laboratoryestablished control limits.
- Laboratory Duplicates: Laboratory duplicate analyses were performed on the sample in this SDG for cesium-137, potassium-40, gross alpha and gross beta. The relative error ratios (RERs) were within the laboratory control limit of ≤1.
- Matrix Spike/Matrix Spike Duplicate: Matrix spike analyses were performed on the sample
 in this SDG for gross alpha and gross beta. The recoveries were within the laboratory
 control limits. For the remaining methods, accuracy was evaluated based on LCS results.
- Sample Result Verification: An EPA Level IV review was performed for the sample in this
 data package. The sample results and MDCs reported on the sample result form were
 verified against the raw data and no calculation or transcription errors were noted. Any
 detects between the MDC and the reporting limit (RL) were qualified as estimated, "J,"
 and coded with "DNQ," in order to comply with the NPDES permit. Reported nondetects
 are valid to the MDC.
- Field QC Samples: Field QC samples were evaluated, and if necessary, qualified based on method blanks and other laboratory QC results affecting the usability of the field QC

data. Any remaining detects were used to evaluate the associated site samples. Following are findings associated with field QC samples:

- Field Blanks and Equipment Rinsates: This SDG had no identified field blank or equipment rinsate samples.
- Field Duplicates: There were no field duplicate samples identified for this SDG.

D. Standard Method SM9221E, SM9221F - Fecal Coliform and e-Coli

Reviewed By: P. Meeks

Date Reviewed: January 19, 2015

The sample listed in Table 1 for these analyses was validated based on the guidelines outlined in the MEC^X Data Validation Procedure for Metals (DVP-5, Rev. 0 and DVP-21, Rev. 0), Standard Method for the Examination of Water and Wastewater Method SM9221E and SM9221F, and the National Functional Guidelines for Inorganic Data Review (2014).

- Holding Times: The e. coli and fecal coliform analytical holding times are listed as immediate. As the sample was prepared on the day they were collected, no qualifications were required.
- Calibration: Calibration is not applicable to these methods.
- Blanks: Blanks are not applicable to these methods.
- Blank Spikes and Laboratory Control Samples: The LCS is not applicable to these methods.
- Laboratory Duplicates: The sample in this SDG was analyzed in duplicate. The laboratory reported the average of the two sets of results.
- Matrix Spike/Matrix Spike Duplicate: MS/MSD analyses are not applicable to these methods.
- Sample Result Verification: Calculations were verified and the sample results reported on the sample result summary were verified against the raw data. No transcription errors or calculation errors were noted. When the sample results were qualified and the reviewer was able to clearly determine bias, detected results were qualified as either "J+" or "J-," otherwise, bias was not indicated in the qualification. Any detects between the method detection limit and the reporting limit were qualified as estimated, "J," and coded with "DNQ," in order to comply with the NPDES permit. Reported nondetects are valid to the MDL.

10 Revision 1

- Field QC Samples: Field QC samples were evaluated, and if necessary, qualified based on method blanks and other laboratory QC results affecting the usability of the field QC data. Any remaining detects were used to evaluate the associated site samples. Following are findings associated with field QC samples:
 - Field Blanks and Equipment Rinsates: This SDG had no identified field blank or equipment rinsate samples.
 - Field Duplicates: There were no field duplicate samples identified for this SDG.

E. VARIOUS EPA METHODS—General Chemistry

Reviewed By: M. Cherny and P. Meeks Date Reviewed: January 19 & 21, 2015

The sample listed in Table 1 for this analysis was validated based on the guidelines outlined in *EPA Methods 120.1, 180.1* and *300.0, Standard Methods for the Examination of Water and Wastewater Methods 2540C, 2540D, 2540F, 4500 NH3 G, 5210B, and 5540, and the National Functional Guidelines for Inorganic Data Review (2014).*

- Holding Times: The BOD analysis was started within 48 hours of collection. The remaining analyses were performed within the holding times, as listed below.
 - Turbidity, settleable solids, MBAS, nitrate, nitrite 48 hours
 - Conductivity, ammonia

 28 days
 - o TDS, TSS 7 days
- Calibration: Linear regression r values were within the control limit of ≥0.995. The closing ammonia CCV was recovered at 111%; therefore, ammonia detected in the sample was qualified as estimated, "J." The remaining ICV and CCV recoveries were within the control limits of 90-110%. The daily mass calibration log was acceptable.
- Blanks: The method blanks and CCBs had no detects.
- Blank Spikes and Laboratory Control Samples: The recoveries were within the method or laboratory control limits for all analytes. The RPD for BOD was ≤20%.
- Laboratory Duplicates: A laboratory duplicate analysis was performed on the sample for turbidity. The RPD was ≤20%.
- Matrix Spike/Matrix Spike Duplicate: MS/MSD analyses were performed on the sample in this SDG for MBAS. Recoveries and the RPD were within the control limits of 50-125% and ≤20%, respectively.

Sample Result Verification: Calculations were verified and the sample results reported on the sample result summary were verified against the raw data. No transcription errors or calculation errors were noted. When the sample results were qualified and the reviewer was able to clearly determine bias, detected results were qualified as either "J+" or "J-," otherwise, bias was not indicated in the qualification. Any detects between the method detection limit and the reporting limit were qualified as estimated, "J," and coded with "DNQ," in order to comply with the NPDES permit. Reported nondetects are valid to the MDL.

Due to automation of the laboratory system, there was no raw data for conductivity or BOD. These methods were validated at Level III.

- Field QC Samples: Field QC samples were evaluated, and if necessary, qualified based on method blanks and other laboratory QC results affecting the usability of the field QC data. Any remaining detects were used to evaluate the associated site samples. Following are findings associated with field QC samples:
 - Field Blanks and Equipment Rinsates: This SDG had no identified field blank or equipment rinsate samples.
 - Field Duplicates: There were no field duplicate samples identified for this SDG.

Validated Sample Result Forms: 440972091

Analysis Method E120.1

Sample Name Outfall002_20141217_Grab Matrix Type: WM Result Type: TRG

Sample Date: 12/17/2014 8:02:00 AM Validation Level: 3

Lab Sample Name: 440-97227-1

Fraction CAS No Result RL **MDL** Result Analyte Lab Validation Validation Value Units Qualifier Qualifier Notes Specific Conductance CONDSPEC umhos/c

Analysis Method E1613B

Sample Name Outfall002_20141218_Comp Matrix Type: WM Result Type: TRG

Sample Date: 12/18/2014 1:16:00 PM Validation Level: 3

Lab Sample Name: 440-97209-1

Analyte I	Fraction	CAS No	Result Value	RL	MDL	Result Units	Lab Qualifier	Validation Qualifier	Validation Notes
1,2,3,4,6,7,8,9- Octachlorodibenzofuran (OCDF)	N	39001-02-0		0.000104	0.00000186	ug/L	U	U	
1,2,3,4,6,7,8,9-Octachlorodibenzo-p dioxin (OCDD))- N	3268-87-9	0.00000438	0.000104	0.00000223	ug/L	QBJ	U	В
1,2,3,4,6,7,8- Heptachlorodibenzofuran (HpCDF)	N	67562-39-4		0.0000519	0.00000121	ug/L	U	U	
1,2,3,4,6,7,8-Heptachlorodibenzo-p dioxin (HpCDD)	- N	35822-46-9		0.0000519	0.00000198	ug/L	U	U	
1,2,3,4,7,8,9- Heptachlorodibenzofuran (HpCDF)	N	55673-89-7		0.0000519	0.00000185	ug/L	U	U	
1,2,3,4,7,8-Hexachlorodibenzofurar (HxCDF)	n N	70648-26-9		0.0000519	0.000000900	ug/L	U	U	
1,2,3,4,7,8-Hexachlorodibenzo-p- dioxin (HxCDD)	N	39227-28-6		0.0000519	0.00000143	ug/L	U	U	
1,2,3,6,7,8-Hexachlorodibenzofurar (HxCDF)	n N	57117-44-9		0.0000519	0.000000850	ug/L	U	U	
1,2,3,6,7,8-Hexachlorodibenzo-p- dioxin (HxCDD)	N	57653-85-7		0.0000519	0.00000145	ug/L	U	U	
1,2,3,7,8,9-Hexachlorodibenzofurar (HxCDF)	n N	72918-21-9		0.0000519	0.00000106	ug/L	U	U	
1,2,3,7,8,9-Hexachlorodibenzo-p- dioxin (HxCDD)	N	19408-74-3		0.0000519	0.00000134	ug/L	U	U	
1,2,3,7,8-Pentachlorodibenzofuran (PeCDF)	N	57117-41-6		0.0000519	0.00000128	ug/L	U	U	
1,2,3,7,8-Pentachlorodibenzo-p- dioxin (PeCDD)	N	40321-76-4		0.0000519	0.00000169	ug/L	U	U	
2,3,4,6,7,8-Hexachlorodibenzofurar (HxCDF)	n N	60851-34-5		0.0000519	0.000000850	ug/L	U	U	
2,3,4,7,8-Pentachlorodibenzofuran (PeCDF)	N	57117-31-4		0.0000519	0.00000128	ug/L	U	U	
2,3,7,8-Tetrachlorodibenzofuran (TCDF)	N	51207-31-9		0.0000104	0.00000250	ug/L	U	U	

Thursday, February 05, 2015 Page 1 of 6

Analysis Method	E161.	3B						
2,3,7,8-Tetrachlorodibenzo-p-dioxin (TCDD)	N	1746-01-6	0.0000104	0.00000362	ug/L	U	U	
Total Heptachlorodibenzofuran (HpCDF)	N	38998-75-3	0.0000519	0.00000121	ug/L	U	U	
Total Heptachlorodibenzo-p-dioxin (HpCDD)	N	37871-00-4	0.0000519	0.00000198	ug/L	U	U	
Total Hexachlorodibenzofuran (HxCDF)	N	55684-94-1	0.0000519	0.000000850	ug/L	U	U	
Total Hexachlorodibenzo-p-dioxin (HxCDD)	N	34465-46-8	0.0000519	0.00000134	ug/L	U	U	
Total Pentachlorodibenzofuran (PeCDF)	N	30402-15-4	0.0000519	0.00000128	ug/L	U	U	
Total Pentachlorodibenzo-p-dioxin (PeCDD)	N	36088-22-9	0.0000519	0.00000169	ug/L	U	Ŭ	
Total Tetrachlorodibenzofuran (TCDF)	N	55722-27-5	0.0000104	0.00000250	ug/L	U	U	
Total Tetrachlorodibenzo-p-dioxin (TCDD)	N	41903-57-5	0.0000104	0.00000362	ug/L	U	U	

Analysis Method E180.1

Sample Name Outfall002_20141218_Comp Matrix Type: WM Result Type: TRG

Sample Date: 12/18/2014 1:16:00 PM Validation Level: 3

Lab Sample Name: 440-97209-1

Analyte	Fraction	CAS No	Result Value	RL	MDL	Result Units	Lab Qualifier	Validation Qualifier	Validation Notes
Turbidity	N	TURBIDITY	8.7	0.10	0.040	NTU			_

Analysis Method E200.8

Sample Name Outfall002_20141218_Comp Matrix Type: WM Result Type: TRG

Sample Date: 12/18/2014 1:16:00 PM Validation Level: 3

Lab Sample Name: 440-97209-1

Analyte	Fraction	CAS No	Result Value	RL	MDL	Result Units	Lab Qualifier	Validation Qualifier	Validation Notes
Cadmium	N	7440-43-9		1.0	0.25	ug/L	U	U	
Cadmium	D	7440-43-9		1.0	0.25	ug/L	UQP	U	
Copper	D	7440-50-8	2.9	2.0	0.50	ug/L	QP		
Copper	N	7440-50-8	3.4	2.0	0.50	ug/L	MB	U	В
Iron	N	7439-89-6	270	20	8.0	ug/L	MB		
Iron	D	7439-89-6	26	20	8.0	ug/L	QP	U	В
Lead	D	7439-92-1		1.0	0.50	ug/L	UQP	U	
Lead	N	7439-92-1		1.0	0.50	ug/L	U	U	
Selenium	D	7782-49-2		2.0	0.50	ug/L	UQP	UJ	I
Selenium	N	7782-49-2		2.0	0.50	ug/L	U	UJ	I
Zinc	D	7440-66-6	3.7	20	2.5	ug/L	J,DXQP	J	DNQ
Zinc	N	7440-66-6	5.8	20	2.5	ug/L	J,DX	J	DNQ

Thursday, February 05, 2015 Page 2 of 6

Analysis Method E300

Sample Name Outfall002_20141218_Comp Matrix Type: WM Result Type: TRG

Sample Date: 12/18/2014 1:16:00 PM Validation Level: 3

Lab Sample Name: 440-97209-1

Analyte Fraction CAS No Result RL**MDL** Result Lab Validation Validation Value Units Qualifier **Qualifier** Notes 0.055 Nitrate (as N) 14797-55-8 1.8 0.11 mg/L N Nitrite/Nitrate NO2NO3 1.8 0.15 0.070 mg/L

Analysis Method E300-28DAY

Sample Name Outfall002_20141218_Comp Matrix Type: WM Result Type: TRG

Sample Date: 12/18/2014 1:16:00 PM Validation Level: 3

Lab Sample Name: 440-97209-1

Analyte Fraction CAS No Result RL**MDL** Result Lab Validation Validation Value Units Qualifier Qualifier Notes Chloride N 16887-00-6 5.5 0.50 0.25 mg/L Sulfate N 0.50 14808-79-8 10 0.25 mg/L

Analysis Method E900

Sample Name Outfall002_20141218_Comp Matrix Type: WM Result Type: TRG

Sample Date: 12/18/2014 1:16:00 PM Validation Level: 3

Lab Sample Name: 440-97209-1

Fraction CAS No **Analyte** Result RL**MDL** Result Lab Validation Validation Value Units Qualifier Qualifier Notes Gross Alpha Analytes GROSSALPHA1.23 3.00 1.74 U N pCi/L UJ C Gross Alpha Analytes 1.74 UJ N GROSSALPHA1.23 3.00 pCi/L U \mathbf{C} Gross Beta Analytes GROSSBETA 2.69 N 4.00 0.933 pCi/L Gross Beta Analytes GROSSBETA 2.69 pCi/L N 4.00 0.933 **DNQ**

Analysis Method E901.1

Sample Name Outfall002_20141218_Comp Matrix Type: WM Result Type: TRG

Sample Date: 12/18/2014 1:16:00 PM Validation Level: 3

Lab Sample Name: 440-97209-1

Fraction CAS No Result RL**MDL** Result Lab Analyte Validation Validation Value Units Qualifier **Oualifier** Notes Cesium-137 10045-97-3 U Ν -2.12 20.0 13.4 pCi/L U Cesium-137 U U N 10045-97-3 -2.12 20.0 13.4 pCi/L Potassium-40 N 13966-00-2 -79.6 202 U U pCi/L Potassium-40 13966-00-2 -79.6 202 pCi/L U U

Thursday, February 05, 2015 Page 3 of 6

Analysis Method E903.0

Sample Name Outfall002_20141218_Comp Matrix Type: WM Result Type: TRG

Sample Date: 12/18/2014 1:16:00 PM Validation Level: 3

Lab Sample Name: 440-97209-1

Analyte Fraction CAS No Result RL**MDL** Result Lab Validation Validation Value Units Qualifier **Qualifier** Notes Radium-226 13982-63-3 0.00721 1.00 0.126 pCi/L UJ

Analysis Method E904.0

Sample Name Outfall002_20141218_Comp Matrix Type: WM Result Type: TRO

Sample Date: 12/18/2014 1:16:00 PM Validation Level: 3

Lab Sample Name: 440-97209-1

Analyte Fraction CAS No Result RL**MDL** Result Lab Validation Validation Value Units **Qualifier** Qualifier Notes Radium-228 15262-20-1 0.420 1.00 0.422 pCi/L IJ

Analysis Method E905.0

Sample Name Outfall002_20141218_Comp Matrix Type: WM Result Type: TRG

Sample Date: 12/18/2014 1:16:00 PM Validation Level: 3

Lab Sample Name: 440-97209-1

Fraction CAS No Result RL**MDL** Result Analyte Lab Validation Validation Value Units **Qualifier** Qualifier Notes Strontium-90 10098-97-2 pCi/L U Ν -0.0343 3.00 0.657 U Strontium-90 N 10098-97-2 -0.0343 3.00 0.657 U pCi/L

Analysis Method E906.0

Sample Name Outfall002 20141218 Comp Matrix Type: WM Result Type: TRG

Sample Date: 12/18/2014 1:16:00 PM Validation Level: 3

Lab Sample Name: 440-97209-1

Fraction CAS No Result RL**MDL** Result Lab **Analyte** Validation Validation Value Units **Qualifier** Qualifier Notes Tritium 10028-17-8 69.4 500 321 U U N pCi/L Tritium 10028-17-8 Ν 500 321 pCi/L U U

Analysis Method HASL-300 U Mod

Sample Name Outfall002_20141218_Comp Matrix Type: WM Result Type: TRG

Sample Date: 12/18/2014 1:16:00 PM Validation Level: 3

Lab Sample Name: 440-97209-1

Fraction CAS No Analyte Result RL MDL Result Lab Validation Validation Value Units Qualifier Qualifier Notes Total Uranium Ν URANIUM 0.110 1.00 0.800 pCi/L

Thursday, February 05, 2015 Page 4 of 6

Analysis Method SM2540C

Sample Name Outfall002_20141218_Comp Matrix Type: WM Result Type: TRG

Sample Date: 12/18/2014 1:16:00 PM Validation Level: 3

Lab Sample Name: 440-97209-1

Analyte Fraction CAS No Result RL**MDL** Result Lab Validation Validation Value Units Qualifier **Qualifier** Notes Total Dissolved Solids (TDS) TDS 170 10 5.0 mg/L

Analysis Method SM2540D

Sample Name Outfall002_20141218_Comp Matrix Type: WM Result Type: TRG

Sample Date: 12/18/2014 1:16:00 PM Validation Level: 3

Lab Sample Name: 440-97209-1

Analyte Fraction CAS No Result RL**MDL** Result Lab Validation Validation Value Units **Qualifier Oualifier Notes** Total Suspended Solids (TSS) TSS 2.1 1.0 0.50 mg/L

Analysis Method SM2540F

Sample Name Outfall002_20141217_Grab Matrix Type: WM Result Type: TRG

Sample Date: 12/17/2014 8:02:00 AM Validation Level: 3

Lab Sample Name: 440-97227-1

Fraction CAS No RL**MDL** Analyte Result Result Lab Validation Validation Value Units Qualifier Qualifier Notes 0.10 Settleable solids **SETTLEABLSO** 0 ml/l/hr U LIDS

Analysis Method SM4500-NH3G

Sample Name Outfall002_20141218_Comp Matrix Type: WM Result Type: TRG

Sample Date: 12/18/2014 1:16:00 PM Validation Level: 3

Lab Sample Name: 440-97209-1

Analyte Fraction CAS No Result RL**MDL** Result Lab Validation Validation Value Units Qualifier **Qualifier Notes** Ammonia 7664-41-7 0.239 0.200 0.100 mg/L

Analysis Method SM5210B

Sample Name Outfall002_20141218_Comp Matrix Type: WM Result Type: TRG

Sample Date: 12/18/2014 1:16:00 PM Validation Level: 3

Lab Sample Name: 440-97209-1

Analyte Fraction CAS No Result RL**MDL** Result Lab Validation Validation Value Units Qualifier Qualifier **Notes** Biochemical Oxygen Demand (BOD) N BOD 1.4 2.0 0.50 J.DX DNQ mg/L

Thursday, February 05, 2015 Page 5 of 6

Analysis Method SM5540

Sample Name Outfall002_20141218_Comp Matrix Type: WM Result Type: TRG

Sample Date: 12/18/2014 1:16:00 PM Validation Level: 3

Lab Sample Name: 440-97209-1

Analyte Fraction CAS No Result RL **MDL** Result Lab Validation Validation Value Units Qualifier **Qualifier** Notes Surfactants as MBAS SURFASMBAS0.053 0.10 0.050 mg/L J,DX DNO

Analysis Method SM9221E

Sample Name Outfall002_20141217_Grab Matrix Type: WM Result Type: TRG

Sample Date: 12/17/2014 8:02:00 AM Validation Level: 3

Lab Sample Name: 440-97227-1

Analyte Fraction CAS No Result RL**MDL** Result Lab Validation Validation Value Units **Qualifier Qualifier Notes** Fecal Coliform Bacteria COLIFORMFE@1 1.8 0 mpn/100

Analysis Method SM9221F

Sample Name Outfall002_20141217_Grab Matrix Type: WM Result Type: TRG

Sample Date: 12/17/2014 8:02:00 AM Validation Level: 3

Lab Sample Name: 440-97227-1

Analyte Fraction CAS No Result RL **MDL** Result Lab Validation Validation Value Units Qualifier Qualifier Notes N Escherichia coli **ECOLI** 71 1.8 0 mpn/100

Thursday, February 05, 2015 Page 6 of 6



DATA VALIDATION REPORT

Haley & Aldrich Boeing SSFL Stormwater

SAMPLE DELIVERY GROUP: 440-96457-1

Prepared by

MEC^X 12269 East Vassar Drive Aurora, CO 80014

I. INTRODUCTION

Task Order Title: Haley & Aldrich Boeing SSFL Stormwater

Project:

Contract Task Order: 1272.003H.01 001 Sample Delivery Group: 440-96457-1

Project Manager: K. Miller

Matrix: Water QC Level: IV

No. of Samples: 3 No. of Reanalyses/Dilutions: 0

Laboratory: TestAmerica Irvine

Table 1. Sample Identification

Sample Name	Lab Sample Name	Sub-Lab Sample Name	Matrix	Collection	Method
Outfall008_2014 1212	440-96606-1	N/A	Water	12/12/2014 3:17:00 PM	600/R-93/116, E1613B, E200.7, E200.8, E245.1, E300, E300-28DAY, E314.0, E525.2, E608, E625, E900, E901.1, E905.0, E906, SM2540C/D, SM4500-CN-E, SM4500F-C, SM4500-NH3G
Outfall008_2014 1212_Grab	440-96479-1, 440-96457-1	N/A	Water	12/12/2014 8:55:00 AM	E1664, E218.6, E624, SM9221E, SM9221F
TRIP BLANK_201412 12-01	440-96479-2	N/A	Water	12/12/2014 8:55:00 AM	E624

1

II. Sample Management

Sample receipt temperatures were within the control limits of 4°C ±2°C. The samples in this SDG were received at the laboratories on ice. Although the COC indicated the sample for the 525.2 analysis was preserved, the laboratory's receipt information and preparation benchsheet indicated the sample was not properly preserved. The pH was adjusted from 7 to <2 at the laboratory prior to extraction. Unpreserved aliquots were provided for the Method 624 analysis of target compounds 2-chloroethyl vinyl ether, acrolein, and acrylonitrile, as the preservative causes degradation of those compounds. According to the case narrative for this SDG, the sample containers were received intact and remaining samples were properly preserved. No documentation was provided for the ID change. No COC transferring the samples to TestAmerica-St. Louis was provided. The COCs were appropriately signed and dated by field and laboratory personnel. The samples were transferred to TestAmerica-Irvine by courier. Custody seals were intact at the remaining laboratories.

The VOC trip blank sample was listed on the COC as TB-2014. According to D. Wilson of TestAmerica-Irvine, Haley & Aldrich gave the laboratory instructions to include the year, month, and date of sample collection in the trip blank ID. No revised COC or formal request to change this particular ID was received by the laboratory.

Upon receipt at TestAmerica-Irvine, the laboratory prepared the radionuclide samples and a blank that accompanied the samples to TestAmerica-St. Louis.

Data Qualifier Reference Table

Qualifier	Organics	Inorganics
U	The analyte was analyzed for, but was not detected above the reported sample quantitation limit. The associated value is the quantitation limit or the estimated detection limit for dioxins or PCB congeners.	The material was analyzed for, but was not detected above the level of the associated value. The associated value is either the sample quantitation limit or the sample detection limit. The associated value is the sample detection limit or the quantitation limit for perchlorate only.
J	The analyte was positively identified; the associated numerical value is the approximate concentration of the analyte in the sample.	The analyte was positively identified; the associated numerical value is the approximate concentration of the analyte in the sample.
J+	Not applicable	The analyte was positively identified; the associated numerical value is the approximate concentration of the analyte in the sample, and may have a potential positive bias.
J-	Not applicable	The analyte was positively identified; the associated numerical value is the approximate concentration of the analyte in the sample, and may have a potential negative bias.
UJ	The analyte was not deemed above the reported sample quantitation limit. However, the reported quantitation limit is approximate and may or may not represent the actual limit of quantitation necessary to accurately and precisely measure the analyte in the sample.	The material was analyzed for, but was not detected. The associated value is an estimate and may be inaccurate or imprecise.
N	The analysis indicates the presence of an analyte for which there is presumptive evidence to make a "tentative identification."	Not applicable.

Qualifier	Organics	Inorganics
NJ	The analysis indicates the presence of an analyte that has been "tentatively identified" and the associated numerical value represents its approximate concentration.	Not applicable.
R	The data are unusable. The sample results are rejected due to serious deficiencies in the ability to analyze the sample and to meet quality control criteria. The presence or absence of the analyte cannot be verified.	The data are unusable. The sample results are rejected due to serious deficiencies in the ability to analyze the sample and to meet quality control criteria. The presence or absence of the analyte cannot be verified.

Project:

Qualification Code Reference Table

Qualifier	Organics	Inorganics
Н	Holding times were exceeded.	Holding times were exceeded.
S	Surrogate recovery was outside QC limits.	The sequence or number of standards used for the calibration was incorrect
С	Calibration %RSD or %D was noncompliant.	Correlation coefficient is <0.995.
R	Calibration RRF was <0.05.	%R for calibration is not within control limits.
В	Presumed contamination as indicated by the preparation (method) blank results.	Presumed contamination as indicated by the preparation (method) or calibration blank results.
L	Laboratory Blank Spike/Blank Spike Duplicate %R was not within control limits.	Laboratory Control Sample %R was not within control limits.
L1	LCS/LCSD RPD was outside control limits.	LSC/LSCD RPD was outside control limits.
Q	MS/MSD recovery was poor.	MS recovery was poor.
Q1	MS/MSD RPD was outside control limits.	MS/MSD RPD was outside control limits.
Е	Not applicable.	Duplicates showed poor agreement.
I	Internal standard performance was unsatisfactory.	ICP ICS results were unsatisfactory.
Α	Not applicable.	ICP Serial Dilution %D were not within control limits.
М	Tuning (BFB or DFTPP) was noncompliant.	ICPMS tune was not compliant.
Т	Presumed contamination as indicated by the trip blank results.	Not applicable.
+	False positive – reported compound was not present.	Not applicable.
-	False negative – compound was present but not reported.	Not applicable.
F	Presumed contamination as indicated by the FB or ER results.	Presumed contamination as indicated by the FB or ER results.
\$	Reported result or other information was incorrect.	Reported result or other information was incorrect.
?	TIC identity or reported retention time has been changed.	Not applicable.

Qualifier	Organics	Inorganics
D	The analysis with this flag should not be used because another more technically sound analysis is available.	The analysis with this flag should not be used because another more technically sound analysis is available.
Р	Instrument performance for pesticides was poor.	Post Digestion Spike recovery was not within control limits.
DNQ	The reported result is above the method detection limit but is less than the reporting limit.	The reported result is above the method detection limit but is less than the reporting limit.
*11, *111	Unusual problems found with the data that have been described in Section II, "Sample Management," or Section III, "Method Analyses." The number following the asterisk (*) will indicate the report section where a description of the problem can be found.	Unusual problems found with the data that have been described in Section II, "Sample Management," or Section III, "Method Analyses." The number following the asterisk (*) will indicate the report section where a description of the problem can be found.

Project:

III. Method Analyses

A. EPA METHOD 600/R-93/116—Asbestos

Reviewed By: P. Meeks

Date Reviewed: January 23, 2015

The sample listed in Table 1 for this analysis were validated based on the guidelines outlined in the MEC^X Data Validation Procedure for General Minerals (DVP-6, Rev. 0), EPA Method 600/R-93/116, and the National Functional Guidelines for Inorganic Data Review (2014).

- Holding Times: The sample was received and filtered by the laboratory within 48-hours of collection.
- Calibration: Not applicable to this analysis.
- Blanks: Method blanks are not applicable to this analysis.
- Blank Spikes and Laboratory Control Samples: Not applicable to this analysis.
- Laboratory Duplicates: No laboratory duplicate analysis were performed.
- Matrix Spike/Matrix Spike Duplicate: Not applicable to this analysis.
- Sample Result Verification: An EPA Level IV review was performed for the samples in this
 data package. The sample results reported on the sample result forms were verified
 against the raw data and no transcription errors were noted.
- Field QC Samples: Field QC samples were evaluated, and if necessary, qualified based on method blanks and other laboratory QC results affecting the usability of the field QC data. Any remaining detects were used to evaluate the associated site samples. Following are findings associated with field QC samples:
 - Field Blanks and Equipment Rinsates: The field blank and equipment rinsate associated with the samples in this SDG were not analyzed for asbestos.
 - Field Duplicates: There were no field duplicate samples identified in this SDG.

B. EPA METHOD 1613B—Dioxin/Furans

Reviewed By: L. Calvin

Date Reviewed: January 16, 2015

The sample listed in Table 1 for this analysis was validated based on the guidelines outlined in the MEC^{\times} Data Validation Procedure for Dioxins and Furans (DVP-19, Rev. 0), USEPA Method 1613B, and the National Functional Guidelines Chlorinated Dioxin/Furan Data Review (2011).

- Holding Times: Extraction and analytical holding times were met. The water sample was extracted and analyzed within one year of collection.
- Instrument Performance: Instrument performance criteria were met. Following are findings associated with instrument performance.
 - O GC Column Performance: A Windows Defining Mix (WDM) containing the first and last eluting congeners of each descriptor and isomer specificity compounds was analyzed prior to the initial calibration sequence and at the beginning of each analytical sequence. The GC column performance in the calibrations was acceptable, with the height of the valley between the closely eluting isomers and 2,3,7,8-TCDD reported as less than 25%.
 - Mass Spectrometer Performance: The mass spectrometer performance was acceptable with the static resolving power greater than 10,000.
- Calibration: Calibration criteria were met.
 - o Initial Calibration: Initial calibration criteria were met. The initial calibration was acceptable with %RSDs ≤20% for the 15 native compounds (calibration by isotope dilution) and ≤35% for the two native and all labeled compounds (calibration by internal standard). The relative retention times and ion abundance ratios were within the Method 1613B control limits for all standards.
 - Continuing Calibration: Calibration verification (VER) consisted of a mid-level standard (CS3) analyzed at the beginning of the analytical sequence. The VER was acceptable with the concentrations within the acceptance criteria listed in Table 6 of EPA Method 1613B. The ion abundance ratios and relative retention times were within the method control limits.
- Blanks: The method blank had a detect below the reporting limit for OCDD at 0.0000276 µg/L. The sample result for OCDD was qualified as nondetected, "U," at the level of contamination. The method blank had no other detects above the estimated detection limit (EDL).
- Blank Spikes and Laboratory Control Samples: Recoveries were within the acceptance criteria listed in Table 6 of Method 1613B.

- Field QC Samples: Field QC samples were evaluated, and if necessary, qualified based on method blanks and other laboratory QC results affecting the usability of the field QC data. Any remaining detects were used to evaluate the associated site samples. Following are findings associated with field QC samples:
 - Field Blanks and Equipment Rinsates: This SDG had no identified field blank or equipment rinsate samples.
 - Field Duplicates: This SDG had no identified field duplicate samples.
- Internal Standards Performance: The labeled standard recoveries were within the acceptance criteria listed in Table 7 of Method 1613B.
- Compound Identification: Compound identification was verified. The laboratory analyzed for polychlorinated dioxins/furans by EPA Method 1613B. Isomer 2,3,7,8-TCDF was not detected in the initial analysis of the sample; therefore, confirmation analysis was not necessary.
- Compound Quantification and Reported Detection Limits: Compound quantitation was verified by recalculating any sample detects and a representative number of blank spike concentrations. The laboratory calculated and reported compound-specific detection limits. Any detects below the laboratory lower calibration level were qualified as estimated, "J." Any detects between the EDL and the reporting limit (RL) were qualified as estimated, "J," and coded with "DNQ," in order to comply with the NPDES permit. Nondetects are valid to the EDL.

The results for 1,2,3,4,6,7,8-HpCDD and OCDF reported as EMPCs were qualified as estimated nondetects, "UJ," at the level of the EMPC. Totals HpCDD and HxCDF containing one or more EMPC peaks were qualified as estimated, "J."

C. EPA METHOD 200.7, 200.8 and 245.1—Metals

Reviewed By: M. Cherny

Date Reviewed: January 19, 2015

The sample listed in Table 1 for these analyses was validated based on the guidelines outlined in the MEC^X Data Validation Procedure for Metals (DVP-5, Rev. 0 and DVP-21, Rev. 0), EPA Method 200.7, 200.8, 245.1, and the National Functional Guidelines for Inorganic Data Review (2014).

- Holding Times: The analytical holding time, six months, was met.
- Calibration: The initial and continuing calibration recoveries were within 90-110% and the CRI recoveries were within the control limits of 70-130%.

9 Revision 1

- Blanks: Method blanks and CCBs had no detects.
- Interference Check Samples: Recoveries were within 80-120%. Total recoverable and dissolved selenium were detected in the ICSA at -1.04 μg/L and -.848 μg/L; therefore, nondetected selenium in the site sample was qualified as estimated, "UJ". There were no other detects in the ICSA above the certified impurity levels.
- Blank Spikes and Laboratory Control Samples: Recoveries were within the method control limits of 85-115% and the ICP MS RPDs were ≤20%.
- Laboratory Duplicates: No laboratory duplicate analyses were performed on the sample in this SDG.
- Matrix Spike/Matrix Spike Duplicate: MS/MSD analyses were performed on the sample in this SDG for the dissolved analytes. The recoveries were within method control limits of 70-130% and the RPDs were within the laboratory control limit of ≤20%.
- Serial Dilution: No serial dilution analyses were performed.
- Sample Result Verification: Calculations were verified and the sample results reported on the sample result summary were verified against the raw data. No transcription errors or calculation errors were noted. When the sample results were qualified and the reviewer was able to clearly determine bias, detected results were qualified as either "J+" or "J-"; otherwise, bias was not indicated in the qualification. Any detects between the method detection limit and the reporting limit were qualified as estimated, "J," and coded with "DNQ," in order to comply with the NPDES permit. Reported nondetects are valid to the MDL.
- Field QC Samples: Field QC samples were evaluated, and if necessary, qualified based on method blanks and other laboratory QC results affecting the usability of the field QC data. Any remaining detects were used to evaluate the associated site samples. Following are findings associated with field QC samples:
 - Field Blanks and Equipment Rinsates: This SDG had no identified field blank or equipment rinsate samples.
 - Field Duplicates: There were no field duplicate samples identified for this SDG.

D. EPA METHOD 314.0—Perchlorate

Reviewed By: M. Cherny

Date Reviewed: January 19, 2015

The sample listed in Table 1 for this analysis was validated based on the guidelines outlined in the MEC^{\times} Data Validation Procedure for Metals (DVP-5, Rev. 0 and DVP-21, Rev. 0), EPA Method 314.0 and the National Functional Guidelines for Inorganic Data Review (2014).

- Holding Times: The analytical holding time, 28 days, was met.
- Calibration: The ICV and CCV recoveries were within the control limits of 90-110%. The MRL recoveries were within the control limits of 75-125%.
- Blanks: The method blank and CCBs had no detects affecting sample results.
- Interference Check Samples: Recoveries were within 80-120%.
- Blank Spikes and Laboratory Control Samples: The recovery was within the method control limits of 85-115%.
- Laboratory Duplicates: No laboratory duplicate analyses were performed on the sample in this SDG.
- Matrix Spike/Matrix Spike Duplicate: MS/MSD analyses were not performed on the sample in this SDG. Method accuracy was evaluated based upon laboratory spike results.
- Serial Dilution: No serial dilution analyses were performed on the sample in this SDG.
- Sample Result Verification: Calculations were verified and the sample results reported on the sample result summary were verified against the raw data. No transcription errors or calculation errors were noted. When the sample results were qualified and the reviewer was able to clearly determine bias, detected results were qualified as either "J+" or "J-," otherwise, bias was not indicated in the qualification. Any detects between the method detection limit and the reporting limit were qualified as estimated, "J," and coded with "DNQ," in order to comply with the NPDES permit. Reported nondetects are valid to the MDL.
- Field QC Samples: Field QC samples were evaluated, and if necessary, qualified based on method blanks and other laboratory QC results affecting the usability of the field QC data. Any remaining detects were used to evaluate the associated site samples. Following are findings associated with field QC samples:
 - Field Blanks and Equipment Rinsates: This SDG had no identified field blank or equipment rinsate samples.

Field Duplicates: There were no field duplicate samples identified for this SDG.

E. EPA METHOD 608 (Low Level)—Pesticides and PCBs

Reviewed By: L. Calvin

Date Reviewed: January 16, 2015

The sample listed in Table 1 for this analysis was validated based on the guidelines outlined in the MEC^{x} Data Validation Procedure for Organochlorine Pesticides/PCBs by GC (DVP-4, Rev. 0), EPA Method 608, and the National Functional Guidelines for Organic Methods Data Review (2014).

- Holding Times: Extraction and analytical holding times were met. The sample was extracted within seven days of collection and analyzed within 40 days of extraction.
- Calibration: The initial calibrations had %RSDs of ≤10% or r² of ≥0.990 on both analytical columns. The ICVs and CCVs bracketing the sample analyses had %Ds within the QC limit of ≤15%. As there were no primary column detects to confirm, secondary column CCVs were not assessed. The breakdown totals for endrin and 4,4'-DDT were ≤15%.
- Blanks: The method blanks had no confirmed target compounds detected.
- Blank Spikes and Laboratory Control Samples: Recoveries and RPDs were within the laboratory-established QC limits. Chlordane and toxaphene were not spiked in the pesticide LCS/LCSD.
- Surrogate Recovery: Recoveries were within the laboratory-established QC limits.
- Matrix Spike/Matrix Spike Duplicate: MS/MSD analyses were not performed on the sample from this SDG. Evaluation of method accuracy and precision was based on the LCS/LCSD results.
- Field QC Samples: Field QC samples were evaluated, and if necessary, qualified based on method blanks and other laboratory QC results affecting the usability of the field QC data. Any remaining detects were used to evaluate the associated site samples. Following are findings associated with field QC samples:
 - Field Blanks and Equipment Rinsates: This SDG had no identified field blank or equipment rinsate samples.
 - Field Duplicates: This SDG had no identified field duplicate samples.

12 Revision 1

- Compound Identification: Compound identification was verified. Review of the sample chromatograms and retention times indicated no problems with target compound identification. The laboratory analyzed for select pesticides and PCB Aroclors by Method 608.
- Compound Quantification and Reported Detection Limits: Compound quantification was verified. The reporting limits were supported by the low point of the initial calibration and the laboratory MDLs. Any result reported between the MDL and the reporting limit was qualified as estimated, "J," and coded with "DNQ" in order to comply with the NPDES permit. Any reported nondetect is valid to the reporting limit.

F. VARIOUS EPA METHODS — Radionuclides

Reviewed By: P. Meeks

Date Reviewed: January 16, 2015

The sample listed in Table 1 for these analyses was validated based on the guidelines outlined in the *EPA Methods 900.0, 901.1, 903.0, 904.0, 905.0, and 906.0, HASL-300,* and the *National Functional Guidelines for Inorganic Data Review* (2014).

- Holding Times: The tritium sample was analyzed within 180 days of collection. Aliquots for the remaining analytes were preserved within the five-day holding time.
- Calibration: The laboratory calibration information included the standard certificates and applicable preparation/dilutions logs for NIST-traceability.

The gross alpha and radium-226 detector efficiencies were less than 20%; therefore, gross alpha and radium-226 in the sample was qualified as estimated, "J," for detects and, "UJ," for nondetects. The remaining detector efficiencies were greater than 20%.

All initial and annual calibration verifications were acceptable with mean recoveries within 90-110%. All carrier recoveries were within 40-110%. The gamma spectroscopy analytes were determined at the maximum photopeak energy.

- Blanks: There were no analytes detected in the method blanks. Radium-228 was
 detected in the blank prepared by TestAmerica-Irvine, but was not detected in the site
 sample. There were no other detects in the blank prepared by TestAmerica-Irvine.
- Blank Spikes and Laboratory Control Samples: The recoveries and radium-228 relative error ratio (RER) were within laboratory-established control limits.
- Laboratory Duplicates: No laboratory duplicate analyses were performed on a sample in this SDG.

- Matrix Spike/Matrix Spike Duplicate: No matrix spike analyses were performed on a sample in this SDG. Method accuracy was evaluated based on LCS results.
- Sample Result Verification: An EPA Level IV review was performed for the sample in this
 data package. The sample results and MDCs reported on the sample result form were
 verified against the raw data and no calculation or transcription errors were noted.
 Reported nondetects are valid to the MDC.
- Field QC Samples: Field QC samples were evaluated, and if necessary, qualified based on method blanks and other laboratory QC results affecting the usability of the field QC data. Any remaining detects were used to evaluate the associated site samples. Following are findings associated with field QC samples:
 - Field Blanks and Equipment Rinsates: This SDG had no identified field blank or equipment rinsate samples.
 - Field Duplicates: There were no field duplicate samples identified for this SDG.

G. EPA METHOD 525.2—Semivolatile Organic Compounds (SVOCs)

Reviewed By: L. Calvin

Date Reviewed: January 16, 2015

The sample listed in Table 1 for this analysis was validated based on the guidelines outlined in the MEC^{\times} Data Validation Procedure for Semivolatile Organics (DVP-3, Rev. 0), EPA Method 525.2, and the National Functional Guidelines for Organic Methods Data Review (2014).

- Holding Times: The sample was extracted 24.2 hours after collection; therefore, the nondetected result for diazinon was qualified as estimated, "UJ." As the sample was extracted within 14 days of collection, chlorpyrifos required no qualification. The sample was analyzed within 30 days of extraction.
- GC/MS Tuning: The DFTPP tunes met the method abundance criteria. The sample was analyzed within 12 hours of the DFTPP injection time.
- Calibration: Calibration criteria were met. The initial calibration average RRFs were ≥0.05 and %RSDs ≤30%. The continuing calibration RRFs were ≥0.05 and recoveries were within the method QC limits of 70-130%.
- Blanks: The method blank had no target compound detects.
- Blank Spikes and Laboratory Control Samples: The recoveries and RPDs were within laboratory-established control limits.

14 Revision 1

- Surrogate Recovery: The surrogate triphenylphosphate was recovered above the control limits of 70-130% at 136%; however, as the sample had no target compound detects, no qualification was necessary. Remaining recoveries were within the control limits.
- Matrix Spike/Matrix Spike Duplicate: MS/MSD analyses were not performed on the sample in this SDG. Method accuracy and precision were evaluated based on the LCS/LCSD results.
- Field QC Samples: Field QC samples were evaluated, and if necessary, qualified based on method blanks and other laboratory QC results affecting the usability of the field QC data. Any remaining detects were used to evaluate the associated site samples. Following are findings associated with field QC samples:
 - Field Blanks and Equipment Rinsates: This SDG had no identified field blank or equipment rinsate samples.
 - Field Duplicates: This SDG had no identified field duplicate samples.
- Internal Standards Performance: The internal standard area counts were within the method control limits established by the continuing calibration standards of ±30%. The retention times were within ±30 seconds.
- Compound Identification: Compound identification was verified. The laboratory analyzed for chlorpyrifos and diazinon by Method 525.2. Review of the sample chromatogram, retention times, and spectra indicated no problems with target compound identification.
- Compound Quantification and Reported Detection Limits: Compound quantification was verified. The reporting limits were supported by the low point of the initial calibration and the laboratory MDLs. Reported nondetects are valid to the reporting limit.
- Tentatively Identified Compounds: TICs were not reported by the laboratory for this analysis.
- System Performance: Review of the raw data indicated no problems with system performance.

H. EPA METHOD 625—Semivolatile Organic Compounds (SVOCs)

Reviewed By: L. Calvin

Date Reviewed: January 16, 2015

The sample listed in Table 1 for this analysis was validated based on the guidelines outlined in the MEC^{\times} Data Validation Procedure for Semivolatile Organics (DVP-3, Rev. 0), EPA Method 625, and the National Functional Guidelines for Organic Methods Data Review (2014).

- Holding Times: Extraction and analytical holding times were met. The unpreserved water sample was extracted within seven days of collection and analyzed within 40 days of extraction.
- GC/MS Tuning: The DFTPP met the method ion abundance criteria. The sample was analyzed within 12 hours of the DFTPP injection time.
- Calibration: Initial calibration average RRFs were ≥0.05. The initial calibration %RSDs were ≤35% or r² values ≥0.990. ICV and CCV RRFs were ≥0.05. The following ICV %Ds exceeded 20%: 4,6-dinitro-2-methylphenol (26.1%), benzidine (33.8%), and benzo(g,h,i)perylene (21.9%). Sample results for the %D outliers, all nondetects, were qualified as estimated, "UJ." Remaining ICV and all CCV %Ds were within the control limit of ≤20%.
- Blanks: The method blank had no target compound detects above the MDL.
- Blank Spikes and Laboratory Control Samples: Dimethyl phthalate was recovered above the control limits of 10-85% in both the LCS and LCSD, at 88% and 87%, respectively. Dimethyl phthalate was not detected in the associated sample; therefore, no qualification was necessary. Remaining recoveries and all RPDs were within laboratory-established control limits.
- Surrogate Recovery: Surrogate recoveries were within laboratory-established control limits.
- Matrix Spike/Matrix Spike Duplicate: MS/MSD analyses were not performed on the sample from this SDG. Evaluation of method accuracy and precision was based on LCS/LCSD results.
- Field QC Samples: Field QC samples were evaluated, and if necessary, qualified based on method blanks and other laboratory QC results affecting the usability of the field QC data. Any remaining detects were used to evaluate the associated site samples. Following are findings associated with field QC samples:
 - Field Blanks and Equipment Rinsates: This SDG had no identified field blank or equipment rinsate samples.
 - Field Duplicates: This SDG had no identified field duplicate samples.
- Internal Standards Performance: The internal standard area counts and retention times were within the control limits of -50%/+100% for internal standard areas and ±30 seconds for retention times established by the continuing calibration standards.
- Compound Identification: Compound identification was verified. The laboratory analyzed semivolatile target compounds by Method 625. Review of the sample chromatogram, retention times, and spectra indicated no problems with target compound identification.

- Compound Quantification and Reported Detection Limits: Compound quantification was verified. The sample required no dilution. The reporting limits were supported by the low point of the initial calibration and the laboratory MDLs. Any result reported between the MDL and the reporting limit was qualified as estimated, "J," and coded with "DNQ," in order to comply with the NPDES permit. Reported nondetects are valid to the reporting limit.
- Tentatively Identified Compounds: TICs were not reported by the laboratory for this SDG.
- System Performance: Review of the raw data indicated no problems with system performance.

I. EPA METHODS 624—Volatile Organic Compounds (VOCs)

Reviewed By: L. Calvin

Date Reviewed: January 16, 2015

The samples listed in Table 1 for this analysis were validated based on the guidelines outlined in the MEC^X Data Validation Procedure for Volatile Organics (DVP-2, Rev. 0), EPA Method 624, and the National Functional Guidelines for Organic Methods Data Review (2014).

- Holding Times: Analytical holding times were met. The unpreserved aliquots of the water samples were analyzed within seven days of collection and the preserved aliquots were analyzed within 14 days of collection.
- GC/MS Tuning: The BFB tunes met the method abundance criteria. The samples were analyzed within 12 hours of the BFB injection time.
- Calibration: Calibration criteria were met. The initial calibration average RRFs and the ICV and continuing calibration RRFs were ≥0.05 for all applicable target compounds. The initial calibration %RSDs were ≤35%, or r² values ≥0.990. The second source ICV and all applicable CCV recoveries were within the method control limits.
- Blanks: The method blanks had no target compound detects.
- Blank Spikes and Laboratory Control Samples: Recoveries were within laboratoryestablished QC limits.
- Surrogate Recovery: Recoveries were within laboratory-established QC limits.
- Matrix Spike/Matrix Spike Duplicate: MS/MSD analyses were not performed on the site sample of this SDG. Method accuracy and precision were evaluated based on LCS/LCSD results.
- Field QC Samples: Field QC samples were evaluated, and if necessary, qualified based on method blanks and other laboratory QC results affecting the usability of the field QC

17 Revision 1

data. Any remaining detects were used to evaluate the associated site samples. Following are findings associated with field QC samples:

- Trip Blanks: Sample TB-20141212 was the trip blank associated with the site sample in this SDG. The trip blank had no target compounds detected above the MDL.
- Field Blanks and Equipment Rinsates: This SDG had no identified field blank or equipment rinsate samples.
- Field Duplicates: This SDG had no identified field duplicate samples.
- Internal Standards Performance: The internal standard retention times and area counts were within the control limits established by the continuing calibration standards: ±30 seconds for retention times and -50%/+100% for internal standard areas.
- Compound Identification: Compound identification was verified. Review of the sample chromatograms, retention times, and spectra indicated no problems with target compound identification.
- Compound Quantification and Reported Detection Limits: Compound quantification was verified. The reporting limits were supported by the low point of the initial calibration and the laboratory MDLs. Any result reported between the MDL and the reporting limit was qualified as estimated, "J," and coded with "DNQ" in order to comply with the NPDES permit. Reported nondetects are valid to the reporting limit.
- Tentatively Identified Compounds: TICs were not reported by the laboratory for this SDG.
- System Performance: Review of the raw data indicated no problems with system performance.

J. Various Methods—General Chemistry

Reviewed By: P. Meeks

Date Reviewed: January 16, 2015

The sample listed in Table 1 for this analysis was validated based on the guidelines outlined in the MEC^{\times} Data Validation Procedure for Metals (DVP-5, Rev. 0 and DVP-21, Rev. 0), EPA Methods 218.6, 300.0, and 1664A, Standard Method for the Examination of Water and Wastewater Methods, 2540C, 2540D, 4500CN E, 4500F C, 4500 NH3 G, 9221E, and 9221F, and the National Functional Guidelines for Inorganic Data Review (2014).

- Holding Times: The analytical holding times, as listed below were met.
 - Hexane extractable material (HEM) Oil and Grease –

18 Revision 1

- Hexavalent chromium 24 hours
- Nitrate and nitrite 48 hours
- Chloride, sulfate, fluoride, ammonia 28 days
- o TDS/TSS 7 days
- o Cyanide 14 days

The e. coli and fecal coliform analytical holding times are listed as immediate. As the sample was prepared on the day they were collected, no qualifications were required.

- Calibration: Initial and continuing calibration recoveries were within the control limits of 90-110% for the applicable methods. The hexavalent chromium method reporting limit standard recovery was within the reasonable control limits of 70-130%.
- Blanks: The method blanks and CCBs had no detects.
- Blank Spikes and Laboratory Control Samples: The recoveries were within the laboratory control limits. The cyanide and HEM RPDs were within the laboratory control limits.
- Laboratory Duplicates: Laboratory duplicate analysis was performed on the sample in this SDG for TDS. The RPD was within the laboratory control limit.
- Matrix Spike/Matrix Spike Duplicate: MS/MSD analyses were performed on the sample in this SDG for hexavalent chromium. The recoveries and RPD were within the control limits of 90-110% and ≤10%, respectively. Accuracy for the remaining methods was evaluated based on the LCS results
- Sample Result Verification: Calculations were verified and the sample results reported on the sample result summary were verified against the raw data. No transcription errors or calculation errors were noted. When the sample results were qualified and the reviewer was able to clearly determine bias, detected results were qualified as either "J+" or "J-," otherwise, bias was not indicated in the qualification. Nitrate was reported from a 5× dilution in order to report the analytes within the linear range of the calibration. Any detects between the method detection limit and the reporting limit were qualified as estimated, "J," and coded with "DNQ," in order to comply with the NPDES permit. Reported nondetects are valid to the MDL.
- Field QC Samples: Field QC samples were evaluated, and if necessary, qualified based on method blanks and other laboratory QC results affecting the usability of the field QC data. Any remaining detects were used to evaluate the associated site samples.
 Following are findings associated with field QC samples:
 - Field Blanks and Equipment Rinsates: This SDG had no identified field blank or equipment rinsate samples.
 - Field Duplicates: There were no field duplicate samples identified for this SDG.

19 Revision 1

Validated Sample Result Forms: 440964571

Analysis Method E1613B

Sample Name Outfall_008_20141212 Matrix Type: WM Result Type: TRG

Sample Date: 12/12/2014 3:17:00 PM Validation Level: 3

Lab Sample Name: 440-96606-1

Analyte	Fraction	CAS No	Result Value	RL	MDL	Result Units	Lab Qualifier	Validation Qualifier	Validation Notes
1,2,3,4,6,7,8,9- Octachlorodibenzofuran (OCDF)	N	39001-02-0	0.00000296	0.0000950	0.00000109	ug/L	QJ	UJ	*III
1,2,3,4,6,7,8,9-Octachlorodibenzo- dioxin (OCDD)	p- N	3268-87-9	0.0000678	0.0000950	0.00000145	ug/L	ВЈ	U	В
1,2,3,4,6,7,8- Heptachlorodibenzofuran (HpCDF)	N)	67562-39-4	0.00000244	0.0000475	0.000000960	ug/L	J	J	DNQ
1,2,3,4,6,7,8-Heptachlorodibenzo-p dioxin (HpCDD)	- N	35822-46-9	0.00000609	0.0000475	0.00000136	ug/L	QJ	UJ	*III
1,2,3,4,7,8,9- Heptachlorodibenzofuran (HpCDF)	N	55673-89-7		0.0000475	0.00000119	ug/L	U	U	
1,2,3,4,7,8-Hexachlorodibenzofura (HxCDF)	n N	70648-26-9		0.0000475	0.000000660	ug/L	U	U	
1,2,3,4,7,8-Hexachlorodibenzo-p- dioxin (HxCDD)	N	39227-28-6		0.0000475	0.00000114	ug/L	U	U	
1,2,3,6,7,8-Hexachlorodibenzofura (HxCDF)	n N	57117-44-9		0.0000475	0.000000620	ug/L	U	U	
1,2,3,6,7,8-Hexachlorodibenzo-p- dioxin (HxCDD)	N	57653-85-7		0.0000475	0.00000121	ug/L	U	U	
1,2,3,7,8,9-Hexachlorodibenzofura (HxCDF)	n N	72918-21-9		0.0000475	0.000000780	ug/L	U	U	
1,2,3,7,8,9-Hexachlorodibenzo-p- dioxin (HxCDD)	N	19408-74-3		0.0000475	0.00000109	ug/L	U	U	
1,2,3,7,8-Pentachlorodibenzofuran (PeCDF)	N	57117-41-6		0.0000475	0.000000870	ug/L	U	U	
1,2,3,7,8-Pentachlorodibenzo-p- dioxin (PeCDD)	N	40321-76-4		0.0000475	0.00000128	ug/L	U	U	
2,3,4,6,7,8-Hexachlorodibenzofura (HxCDF)	n N	60851-34-5		0.0000475	0.000000570	ug/L	U	U	
2,3,4,7,8-Pentachlorodibenzofuran (PeCDF)	N	57117-31-4		0.0000475	0.000000780	ug/L	U	U	
2,3,7,8-Tetrachlorodibenzofuran (TCDF)	N	51207-31-9		0.0000094	0.00000163	ug/L	U	U	
2,3,7,8-Tetrachlorodibenzo-p-dioxi (TCDD)	n N	1746-01-6		0.0000094	0.00000220	ug/L	U	U	
37Cl4-2,3,7,8-Tetrachlorodibenzo- dioxin (TCDD)	p- N	85508-50-5		0	0.00000120	ug/L			
Total Heptachlorodibenzofuran (HpCDF)	N	38998-75-3	0.00000244	0.0000475	0.00000106	ug/L	J	J	DNQ
Total Heptachlorodibenzo-p-dioxin (HpCDD)	N	37871-00-4	0.0000139	0.0000475	0.00000136	ug/L	QJ	J	DNQ, *III
Total Hexachlorodibenzofuran (HxCDF)	N	55684-94-1	0.00000173	0.0000475	0.000000650	ug/L	QJ	J	DNQ, *III

Thursday, February 05, 2015 Page 1 of 11

Analysis Method	E161	!3B						
Total Hexachlorodibenzo-p-dioxin (HxCDD)	N	34465-46-8	0.0000475	0.00000115	ug/L	U	U	
Total Pentachlorodibenzofuran (PeCDF)	N	30402-15-4	0.0000475	0.000000820	ug/L	U	U	
Total Pentachlorodibenzo-p-dioxin (PeCDD)	N	36088-22-9	0.0000475	0.00000128	ug/L	U	U	
Total Tetrachlorodibenzofuran (TCDF)	N	55722-27-5	0.0000094	0.00000163	ug/L	U	U	
Total Tetrachlorodibenzo-p-dioxin (TCDD)	N	41903-57-5	0.0000094	0.00000220	ug/L	U	U	

Sample Name Outfall008_20141212_Grab Matrix Type: WM Result Type: TRG

Sample Date: 12/12/2014 8:55:00 AM Validation Level: 3

Lab Sample Name: 440-96479-1

Analyte Fraction CAS No Result RLMDL Result Lab Validation Validation Value Units Qualifier Qualifier Notes Oil and Grease OILGREASE 4.9 1.4 mg/L

Analysis Method E200.7

Sample Name Outfall_008_20141212 Matrix Type: WM Result Type: TRG

Sample Date: 12/12/2014 3:17:00 PM **Validation Level:** 3

Lab Sample Name: 440-96606-1

Analyte	Fraction	CAS No	Result Value	RL	MDL	Result Units	Lab Qualifier	Validation Qualifier	Validation Notes
Aluminum	D	7429-90-5	190	50	25	ug/L	QP		
Aluminum	N	7429-90-5	3100	50	25	ug/L			
Arsenic	N	7440-38-2		10	5.0	ug/L	U	U	
Arsenic	D	7440-38-2		10	5.0	ug/L	UQP	U	
Beryllium	N	7440-41-7		2.0	1.0	ug/L	U	U	
Beryllium	D	7440-41-7		2.0	1.0	ug/L	UQP	U	
Boron	D	7440-42-8	0.095	0.050	0.010	mg/L	QP		
Boron	N	7440-42-8	0.095	0.050	0.010	mg/L			
Chromium	D	7440-47-3		5.0	2.5	ug/L	UQP	U	
Chromium	N	7440-47-3	3.8	5.0	2.5	ug/L	J,DX	J	DNQ
Hardness as CaCO3	D	HARDNESS CO3	CA48	0.33	0.17	mg/L	QP		
Hardness as CaCO3	N	HARDNESS CO3	CA55	0.33	0.17	mg/L			
Iron	D	7439-89-6	0.16	0.040	0.010	mg/L	QP		
Iron	N	7439-89-6	3.0	0.040	0.010	mg/L	MB		
Nickel	D	7440-02-0		10	5.0	ug/L	UQP	U	
Nickel	N	7440-02-0		10	5.0	ug/L	U	U	
Silver	N	7440-22-4		10	5.0	ug/L	U	U	
Silver	D	7440-22-4		10	5.0	ug/L	UQP	U	

Thursday, February 05, 2015 Page 2 of 11

Analysis Method	E20	E200.7											
Vanadium	N	7440-62-2	6.6	10	5.0	ug/L	J,DX	J	DNQ				
Vanadium	D	7440-62-2		10	5.0	ug/L	UQP	U					
Zinc	N	7440-66-6	31	20	10	ug/L							
Zinc	D	7440-66-6	12	20	10	ug/L	QP						
Analysis Method	E20	0.8											

Sample Name Outfall_008_20141212 Matrix Type: WM Result Type: TRG

Sample Date: 12/12/2014 3:17:00 PM Validation Level: 3

Lab Sample Name: 440-96606-1

Analyte	Fraction	CAS No	Result Value	RL	MDL	Result Units	Lab Qualifier	Validation Qualifier	Validation Notes
Antimony	N	7440-36-0		2.0	0.50	ug/L	U	U	
Antimony	D	7440-36-0		2.0	0.50	ug/L	UQP	U	
Cadmium	D	7440-43-9		1.0	0.25	ug/L	UQP	U	
Cadmium	N	7440-43-9		1.0	0.25	ug/L	U	U	
Copper	D	7440-50-8	3.2	2.0	0.50	ug/L	QP		
Copper	N	7440-50-8	5.2	2.0	0.50	ug/L			
Lead	N	7439-92-1	2.0	1.0	0.50	ug/L			
Lead	D	7439-92-1		1.0	0.50	ug/L	UQP	U	
Selenium	N	7782-49-2		2.0	0.50	ug/L	U	UJ	I
Selenium	D	7782-49-2		2.0	0.50	ug/L	UQP	UJ	I
Thallium	D	7440-28-0		1.0	0.50	ug/L	UQP	U	
Thallium	N	7440-28-0		1.0	0.50	ug/L	U	U	

Analysis Method E218.6

Sample Name Outfall008_20141212_Grab Matrix Type: WM Result Type: TRG

Sample Date: 12/12/2014 8:55:00 AM Validation Level: 3

Lab Sample Name: 440-96479-1

Analyte	Fraction	CAS No	Result Value	RL	MDL	Result Units	Lab Qualifier	Validation Qualifier	Validation Notes
Chromium VI (Hexavalent)	N	18540-29-9		1.0	0.25	ug/L	U	U	

Analysis Method E245.1

Sample Name Outfall_008_20141212 Matrix Type: WM Result Type: TRG

Sample Date: 12/12/2014 3:17:00 PM **Validation Level:** 3

Lab Sample Name: 440-96606-1

Analyte	Fraction	CAS No	Result Value	RL	MDL	Result Units	Lab Qualifier	Validation Qualifier	Validation Notes
Mercury	N	7439-97-6		0.20	0.10	ug/L	U	U	
Mercury	D	7439-97-6		0.20	0.10	ug/L	ULQIB	U	

Thursday, February 05, 2015 Page 3 of 11

Sample Name Outfall_008_20141212 Matrix Type: WM Result Type: TRG

Sample Date: 12/12/2014 3:17:00 PM Validation Level: 3

Lab Sample Name: 440-96606-1

Analyte Fraction CAS No Result RL**MDL** Result Lab Validation Validation Value Units Qualifier **Qualifier** Notes Nitrate (as N) N 14797-55-8 4.3 0.55 0.28 mg/L Nitrite (as N) N 14797-65-0 0.15 0.070 mg/L U U Nitrite/Nitrate N NO2NO3 4.3 0.55 0.28 mg/L

Analysis Method E300-28DAY

Sample Name Outfall_008_20141212 Matrix Type: WM Result Type: TRG

Sample Date: 12/12/2014 3:17:00 PM Validation Level: 3

Lab Sample Name: 440-96606-1

Fraction CAS No Result RL**MDL** Result Analyte Lab Validation Validation Value Units Qualifier Qualifier Notes Chloride 0.50 16887-00-6 0.25 mg/L Ν Sulfate N 14808-79-8 4.3 0.50 0.25 mg/L

Analysis Method E314.0

Sample Name Outfall_008_20141212 Matrix Type: WM Result Type: TRG

Sample Date: 12/12/2014 3:17:00 PM Validation Level: 3

Lab Sample Name: 440-96606-1

Fraction CAS No Result RL**MDL** Analyte Result Lab Validation Validation Value Units Qualifier Qualifier **Notes** Perchlorate 14797-73-0 2.5 4.0 0.95 ug/L J,DX DNQ

Analysis Method E525.2

Sample Name Outfall_008_20141212 Matrix Type: WM Result Type: TRG

Sample Date: 12/12/2014 3:17:00 PM Validation Level: 3

Lab Sample Name: 440-96606-1

Analyte Fraction CAS No Result RL**MDL** Result Lab Validation Validation Value Units Qualifier Qualifier **Notes** Chlorpyrifos U U Ν 2921-88-2 0.96 0.48 ug/L N 0.24 0.12 U UJ Н Diazinon 333-41-5 ug/L

Thursday, February 05, 2015 Page 4 of 11

Sample Name Outfall_008_20141212 Matrix Type: WM Result Type: TRG

Sample Date: 12/12/2014 3:17:00 PM Validation Level: 3

Lab Sample Name: 440-96606-1

Analyte	Fraction	CAS No	Result Value	RL	MDL	Result Units	Lab Qualifier	Validation Qualifier	Validation Notes
4,4'-DDD	N	72-54-8		0.0048	0.0038	ug/L	U	U	
4,4'-DDE	N	72-55-9		0.0048	0.0029	ug/L	U	U	
4,4'-DDT	N	50-29-3		0.0095	0.0038	ug/L	U	U	
Aldrin	N	309-00-2		0.0048	0.0014	ug/L	U	U	
alpha-BHC	N	319-84-6		0.0048	0.0024	ug/L	U	U	
Aroclor-1016 (PCB-1016)	N	12674-11-2		0.48	0.24	ug/L	U	U	
Aroclor-1221 (PCB-1221)	N	11104-28-2		0.48	0.24	ug/L	U	U	
Aroclor-1232 (PCB-1232)	N	11141-16-5		0.48	0.24	ug/L	U	U	
Aroclor-1242 (PCB-1242)	N	53469-21-9		0.48	0.24	ug/L	U	U	
Aroclor-1248 (PCB-1248)	N	12672-29-6		0.48	0.24	ug/L	U	U	
Aroclor-1254 (PCB-1254)	N	11097-69-1		0.48	0.24	ug/L	U	U	
Aroclor-1260 (PCB-1260)	N	11096-82-5		0.48	0.24	ug/L	U	U	
beta-BHC	N	319-85-7		0.0095	0.0038	ug/L	U	U	
Chlordane	N	57-74-9		0.095	0.076	ug/L	U	U	
delta-BHC	N	319-86-8		0.0048	0.0033	ug/L	U	U	
Dieldrin	N	60-57-1		0.0048	0.0019	ug/L	U	U	
Endosulfan I	N	959-98-8		0.0048	0.0029	ug/L	U	U	
Endosulfan II	N	33213-65-9		0.0048	0.0019	ug/L	U	U	
Endosulfan sulfate	N	1031-07-8		0.0095	0.0029	ug/L	U	U	
Endrin	N	72-20-8		0.0048	0.0019	ug/L	U	U	
Endrin aldehyde	N	7421-93-4		0.0095	0.0019	ug/L	U	U	
gamma-BHC (Lindane)	N	58-89-9		0.0095	0.0029	ug/L	U	U	
Heptachlor	N	76-44-8		0.0095	0.0029	ug/L	U	U	
Heptachlor epoxide	N	1024-57-3		0.0048	0.0024	ug/L	U	U	
Toxaphene	N	8001-35-2		0.48	0.24	ug/L	U	U	

Analysis Method E624

Sample Name Outfall008_20141212_Grab Matrix Type: WM Result Type: TRG

Sample Date: 12/12/2014 8:55:00 AM Validation Level: 3

Lab Sample Name: 440-96479-1

Analyte	Fraction	CAS No	Result Value	RL	MDL	Result Units	Lab Qualifier	Validation Qualifier	Validation Notes
1,1,1-Trichloroethane	N	71-55-6		0.50	0.25	ug/L	U	U	_
1,1,2,2-Tetrachloroethane	N	79-34-5		0.50	0.25	ug/L	U	U	
1,1,2-Trichloroethane	N	79-00-5		0.50	0.25	ug/L	U	U	
1,1-Dichloroethane	N	75-34-3		0.50	0.25	ug/L	U	U	

Thursday, February 05, 2015 Page 5 of 11

Analysis Method	E624	4						
1,1-Dichloroethene	N	75-35-4	0.50	0.25	ug/L	U	U	
1,2-Dichloroethane	N	107-06-2	0.50	0.25	ug/L	U	U	
1,2-Dichloropropane	N	78-87-5	0.50	0.25	ug/L	U	U	
2-Chloroethyl vinyl ether	N	110-75-8	2.0	1.0	ug/L	U	U	
Acrolein	N	107-02-8	5.0	2.5	ug/L	U	U	
Acrylonitrile	N	107-13-1	2.0	1.0	ug/L	U	U	
Benzene	N	71-43-2	0.50	0.25	ug/L	U	U	
Bromodichloromethane	N	75-27-4	0.50	0.25	ug/L	U	U	
Bromoform	N	75-25-2	1.0	0.40	ug/L	U	U	
Bromomethane (Methyl Bromide)	N	74-83-9	0.50	0.25	ug/L	U	U	
Carbon tetrachloride	N	56-23-5	0.50	0.25	ug/L	U	U	
Chlorobenzene	N	108-90-7	0.50	0.25	ug/L	U	U	
Chloroethane	N	75-00-3	1.0	0.40	ug/L	U	U	
Chloroform (Trichloromethane)	N	67-66-3	0.50	0.25	ug/L	U	U	
Chloromethane (Methyl Chloride)	N	74-87-3	0.50	0.25	ug/L	U	U	
cis-1,2-Dichloroethene	N	156-59-2	0.50	0.25	ug/L	U	U	
cis-1,3-Dichloropropene	N	10061-01-5	0.50	0.25	ug/L	U	U	
Dibromochloromethane	N	124-48-1	0.50	0.25	ug/L	U	U	
Ethylbenzene	N	100-41-4	0.50	0.25	ug/L	U	U	
Methylene chloride	N	75-09-2	2.0	0.88	ug/L	U	U	
Tetrachloroethene	N	127-18-4	0.50	0.25	ug/L	U	U	
Toluene	N	108-88-3	0.50	0.25	ug/L	U	U	
trans-1,2-Dichloroethene	N	156-60-5	0.50	0.25	ug/L	U	U	
trans-1,3-Dichloropropene	N	10061-02-6	0.50	0.25	ug/L	U	U	
Trichloroethene	N	79-01-6	0.50	0.25	ug/L	U	U	
Vinyl chloride	N	75-01-4	0.50	0.25	ug/L	U	U	
Xylene (total)	N	1330-20-7	1.0	0.50	ug/L	U	U	

Sample Name TB-20141212 Matrix Type: WM Result Type: TRG

Sample Date: 12/12/2014 8:55:00 AM Validation Level: 3

Lab Sample Name: 440-96479-2

Analyte	Fraction	CAS No	Result Value	RL	MDL	Result Units	Lab Qualifier	Validation Qualifier	Validation Notes
1,1,1-Trichloroethane	N	71-55-6		0.50	0.25	ug/L	U	U	
1,1,2,2-Tetrachloroethane	N	79-34-5		0.50	0.25	ug/L	U	U	
1,1,2-Trichloroethane	N	79-00-5		0.50	0.25	ug/L	U	U	
1,1-Dichloroethane	N	75-34-3		0.50	0.25	ug/L	U	U	
1,1-Dichloroethene	N	75-35-4		0.50	0.25	ug/L	U	U	
1,2-Dichloroethane	N	107-06-2		0.50	0.25	ug/L	U	U	
1,2-Dichloropropane	N	78-87-5		0.50	0.25	ug/L	U	U	
2-Chloroethyl vinyl ether	N	110-75-8		2.0	1.0	ug/L	U	U	
Acrolein	N	107-02-8		5.0	2.5	ug/L	U	U	
Acrylonitrile	N	107-13-1		2.0	1.0	ug/L	U	U	

Thursday, February 05, 2015 Page 6 of 11

Analysis Method	E624							
Benzene	N	71-43-2	0.50	0.25	ug/L	U	U	
Bromodichloromethane	N	75-27-4	0.50	0.25	ug/L	U	U	
Bromoform	N	75-25-2	1.0	0.40	ug/L	U	U	
Bromomethane (Methyl Bromide)	N	74-83-9	0.50	0.25	ug/L	U	U	
Carbon tetrachloride	N	56-23-5	0.50	0.25	ug/L	U	U	
Chlorobenzene	N	108-90-7	0.50	0.25	ug/L	U	U	
Chloroethane	N	75-00-3	1.0	0.40	ug/L	U	U	
Chloroform (Trichloromethane)	N	67-66-3	0.50	0.25	ug/L	U	U	
Chloromethane (Methyl Chloride)	N	74-87-3	0.50	0.25	ug/L	U	U	
cis-1,2-Dichloroethene	N	156-59-2	0.50	0.25	ug/L	U	U	
cis-1,3-Dichloropropene	N	10061-01-5	0.50	0.25	ug/L	U	U	
Dibromochloromethane	N	124-48-1	0.50	0.25	ug/L	U	U	
Ethylbenzene	N	100-41-4	0.50	0.25	ug/L	U	U	
Methylene chloride	N	75-09-2	2.0	0.88	ug/L	U	U	
Tetrachloroethene	N	127-18-4	0.50	0.25	ug/L	U	U	
Toluene	N	108-88-3	0.50	0.25	ug/L	U	U	
trans-1,2-Dichloroethene	N	156-60-5	0.50	0.25	ug/L	U	U	
trans-1,3-Dichloropropene	N	10061-02-6	0.50	0.25	ug/L	U	U	
Trichloroethene	N	79-01-6	0.50	0.25	ug/L	U	U	
Vinyl chloride	N	75-01-4	0.50	0.25	ug/L	U	U	
Xylene (total)	N	1330-20-7	1.0	0.50	ug/L	U	U	

Sample Name Outfall_008_20141212 Matrix Type: WM

Sample Date: 12/12/2014 3:17:00 PM Validation Level: 3

Lab Sample Name: 440-96606-1

Analyte	Fraction	CAS No	Result Value	RL	MDL	Result Units	Lab Qualifier	Validation Qualifier	Validation Notes
1,2,4-Trichlorobenzene	N	120-82-1		0.957	0.478	ug/L	U	U	
1,2-Dichlorobenzene	N	95-50-1		0.478	0.191	ug/L	U	U	
1,2-Diphenylhydrazine	N	122-66-7		0.957	0.478	ug/L	U	U	
1,3-Dichlorobenzene	N	541-73-1		0.478	0.191	ug/L	U	U	
1,4-Dichlorobenzene	N	106-46-7		0.478	0.191	ug/L	U	U	
2,2'-oxybis(1-Chloropropane)	N	108-60-1		0.478	0.191	ug/L	U	U	
2,4,6-Trichlorophenol	N	88-06-2		0.957	0.478	ug/L	U	U	
2,4-Dichlorophenol	N	120-83-2		1.91	0.957	ug/L	U	U	
2,4-Dimethylphenol	N	105-67-9		1.91	0.957	ug/L	U	U	
2,4-Dinitrophenol	N	51-28-5		4.78	1.91	ug/L	U	U	
2,4-Dinitrotoluene	N	121-14-2		4.78	1.91	ug/L	U	U	
2,6-Dinitrotoluene	N	606-20-2		4.78	1.91	ug/L	U	U	
2-Chloronaphthalene	N	91-58-7		0.478	0.191	ug/L	U	U	
2-Chlorophenol	N	95-57-8		0.957	0.478	ug/L	U	U	

Result Type: TRG

Thursday, February 05, 2015 Page 7 of 11

Analysis Method	E62	5						
2-Nitrophenol	N	88-75-5	1.91	0.957	ug/L	U	U	
3,3'-Dichlorobenzidine	N	91-94-1	4.78	1.91	ug/L	U	U	
4,6-Dinitro-2-methylphenol	N	534-52-1	4.78	1.91	ug/L	U	UJ	С
4-Bromophenyl phenyl ether	N	101-55-3	0.957	0.478	ug/L	U	U	
4-Chloro-3-methylphenol	N	59-50-7	1.91	0.191	ug/L	U	U	
4-Chlorophenyl phenyl ether	N	7005-72-3	0.478	0.191	ug/L	U	U	
4-Nitrophenol	N	100-02-7	4.78	1.91	ug/L	U	U	
Acenaphthene	N	83-32-9	0.478	0.191	ug/L	U	U	
Acenaphthylene	N	208-96-8	0.478	0.191	ug/L	U	U	
Anthracene	N	120-12-7	0.478	0.191	ug/L	U	U	
Benzidine	N	92-87-5	9.57	4.78	ug/L	U	UJ	С
Benzo(a)anthracene	N	56-55-3	4.78	1.91	ug/L	U	U	
Benzo(b)fluoranthene	N	205-99-2	1.91	0.957	ug/L	U	U	
Benzo(g,h,i)perylene	N	191-24-2	4.78	1.91	ug/L	U	UJ	С
Benzo(k)fluoranthene	N	207-08-9	0.478	0.239	ug/L	U	U	
bis(2-Chloroethoxy)methane	N	111-91-1	0.478	0.191	ug/L	U	U	
bis(2-Chloroethyl)ether	N	111-44-4	0.478	0.191	ug/L	U	U	
bis(2-Ethylhexyl)phthalate	N	117-81-7	4.78	1.91	ug/L	U	U	
Butyl benzylphthalate	N	85-68-7	4.78	1.91	ug/L	U	U	
Chrysene	N	218-01-9	0.478	0.191	ug/L	U	U	
Dibenz(a,h)anthracene	N	53-70-3	0.478	0.239	ug/L	U	U	
Diethyl phthalate	N	84-66-2	0.957	0.478	ug/L	U	U	
Dimethyl phthalate	N	131-11-3	0.478	0.239	ug/L	ULQ	U	
Di-n-butylphthalate	N	84-74-2	1.91	0.957	ug/L	U	U	
Di-n-octyl phthalate	N	117-84-0	4.78	1.91	ug/L	U	U	
Fluoranthene	N	206-44-0	0.478	0.191	ug/L	U	U	
Fluorene	N	86-73-7	0.478	0.191	ug/L	U	U	
Hexachlorobenzene	N	118-74-1	0.957	0.478	ug/L	U	U	
Hexachlorobutadiene	N	87-68-3	1.91	0.478	ug/L	U	U	
Hexachlorocyclopentadiene	N	77-47-4	4.78	1.91	ug/L	U	U	
Hexachloroethane	N	67-72-1	2.87	0.478	ug/L	U	U	
Indeno(1,2,3-cd)pyrene	N	193-39-5	1.91	0.957	ug/L	U	U	
Isophorone	N	78-59-1	0.957	0.478	ug/L	U	U	
Naphthalene	N	91-20-3	0.957	0.478	ug/L	U	U	
Nitrobenzene	N	98-95-3	0.957	0.478	ug/L	U	U	
N-Nitrosodimethylamine	N	62-75-9	1.91	0.957	ug/L	U	U	
N-Nitrosodi-n-propylamine	N	621-64-7	1.91	0.957	ug/L	U	U	
N-Nitrosodiphenylamine	N	86-30-6	0.957	0.478	ug/L	U	Ŭ	
Pentachlorophenol	N	87-86-5	1.91	0.957	ug/L	U	Ŭ	
Phenanthrene	N	85-01-8	0.478	0.191	ug/L	U	U	
Phenol	N	108-95-2	0.957	0.478	ug/L	U	U	
Pyrene	N	129-00-0	0.478	0.191	ug/L	U	U	

Thursday, February 05, 2015 Page 8 of 11

Sample Name Outfall_008_20141212 Matrix Type: WM Result Type: TRG

Sample Date: 12/12/2014 3:17:00 PM Validation Level: 3

Lab Sample Name: 440-96606-1

Analyte Fraction CAS No. Result RL**MDL** Result Lab Validation Validation Value Units Qualifier **Qualifier** Notes Gross Alpha Analytes GROSSALPHA3.04 3.00 1.59 pCi/L C N Gross Beta Analytes GROSSBETA 6.61 4.00 1.06 pCi/L

Analysis Method E901.1

Sample Name Outfall 008 20141212 Matrix Type: WM Result Type: TRG

Sample Date: 12/12/2014 3:17:00 PM Validation Level: 3

Lab Sample Name: 440-96606-1

Analyte Fraction CAS No Result RL**MDL** Result Lab Validation Validation Value Units Qualifier Qualifier Notes Cesium-137 10045-97-3 0.000 20.0 12.4 pCi/L Potassium-40 N 171 U U 13966-00-2 -38.0 pCi/L

Analysis Method E903.0

Sample Name Outfall_008_20141212 Matrix Type: WM Result Type: TRG

Sample Date: 12/12/2014 3:17:00 PM **Validation Level:** 3

Lab Sample Name: 440-96606-1

Fraction CAS No Analyte Result RL**MDL** Result Lab Validation Validation Value Units **Oualifier Qualifier** Notes Radium-226 N 13982-63-3 0.0806 1.00 0.218 pCi/L UJ C

Analysis Method E904.0

Sample Name Outfall_008_20141212 Matrix Type: WM Result Type: TRG

Sample Date: 12/12/2014 3:17:00 PM **Validation Level:** 3

Lab Sample Name: 440-96606-1

Analyte Fraction CAS No Result RL**MDL** Result Lab Validation Validation Value Units Qualifier Qualifier **Notes** Radium-228 15262-20-1 0.316 1.00 0.636 pCi/L

Analysis Method E905.0

Sample Name Outfall_008_20141212 Matrix Type: WM Result Type: TRG

Sample Date: 12/12/2014 3:17:00 PM Validation Level: 3

Lab Sample Name: 440-96606-1

Analyte Fraction CAS No Result RL MDL Result Lab Validation Validation Value Units Qualifier Qualifier Notes pCi/L Strontium-90 N 10098-97-2 -0.264 3.00 0.725

Thursday, February 05, 2015 Page 9 of 11

Analysis Method E906.0

Sample Name Outfall_008_20141212 Matrix Type: WM Result Type: TRG

Sample Date: 12/12/2014 3:17:00 PM Validation Level: 3

Lab Sample Name: 440-96606-1

Analyte Fraction CAS No Result RL**MDL** Result Lab Validation Validation Value Units Qualifier **Qualifier** Notes Tritium 10028-17-8 500 313 pCi/L

Analysis Method HASL-300 U Mod

Sample Name Outfall_008_20141212 Matrix Type: WM Result Type: TRO

Sample Date: 12/12/2014 3:17:00 PM Validation Level: 3

Lab Sample Name: 440-96606-1

Analyte Fraction CAS No Result RL**MDL** Result Lab Validation Validation Value Units **Qualifier** Qualifier Notes Total Uranium URANIUM 0.556 1.00 0.841 pCi/L U

Analysis Method SM2540C

Sample Name Outfall_008_20141212 Matrix Type: WM Result Type: TRG

Sample Date: 12/12/2014 3:17:00 PM Validation Level: 3

Lab Sample Name: 440-96606-1

Analyte Fraction CAS No Result RL**MDL** Result Lab Validation Validation Value Units **Qualifier** Qualifier Notes Total Dissolved Solids (TDS) TDS 120 10 5.0 mg/L

Analysis Method SM2540D

Sample Name Outfall 008 20141212 Matrix Type: WM Result Type: TRG

Sample Date: 12/12/2014 3:17:00 PM **Validation Level:** 3

Lab Sample Name: 440-96606-1

MDL Analyte Fraction CAS No Result RLResult Lab Validation Validation Value Units **Oualifier** Qualifier **Notes** Total Suspended Solids (TSS) TSS 2.5 1.3 mg/L

Analysis Method SM4500-CN-E

Sample Name Outfall_008_20141212 Matrix Type: WM Result Type: TRG

Sample Date: 12/12/2014 3:17:00 PM Validation Level: 3

Lab Sample Name: 440-96606-1

Result Analyte Fraction CAS No Result RL**MDL** Lab Validation Validation Value Units Qualifier Qualifier Notes 2.5 Cyanide Ν 57-12-5 5.0 ug/L U

Thursday, February 05, 2015 Page 10 of 11

Analysis Method SM4500F-C

Outfall_008_20141212 Result Type: TRG Sample Name Matrix Type: WM

Sample Date: 12/12/2014 3:17:00 PM **Validation Level:** 3

Lab Sample Name: 440-96606-1

Lab Analyte Fraction CAS No Result RL**MDL** Result Validation Validation Value Units Qualifier **Qualifier** Notes Fluoride 16984-48-8 0.15 0.10 0.050 mg/L

Analysis Method SM4500-NH3G

Outfall_008_20141212 **Result Type:** Sample Name **Matrix Type:**

Sample Date: 12/12/2014 3:17:00 PM **Validation Level:** 3

440-96606-1 **Lab Sample Name:**

Analyte Fraction CAS No Result RL**MDL** Result Lab Validation Validation Value Units Qualifier **Oualifier** Notes Ammonia 7664-41-7 0.140 0.200 0.100 J,DX DNQ mg/L

SM9221E Analysis Method

Result Type: TRG Sample Name Outfall008_20141212_Grab Matrix Type:

Sample Date: 12/12/2014 8:55:00 AM **Validation Level:** 3

440-96457-1 Lab Sample Name:

Fraction CAS No Result RL**MDL** Result Analyte Lab Validation Validation Value Units Qualifier Qualifier **Notes**

Fecal Coliform Bacteria COLIFORMFEC600 1.8 0 mpn/100

SM9221F Analysis Method

Outfall008_20141212_Grab Matrix Type: WM Result Type: TRG Sample Name

Sample Date: 12/12/2014 8:55:00 AM **Validation Level:** 3

Lab Sample Name: 440-96457-1

Analyte Fraction CAS No Result RL**MDL** Result Lab Validation Validation Value Units Qualifier **Qualifier Notes** Escherichia coli ECOLI 1600 1.8 mpn/100

Thursday, February 05, 2015 Page 11 of 11



DATA VALIDATION REPORT

Haley & Aldrich Boeing SSFL Stormwater

SAMPLE DELIVERY GROUP: 440-71418-1

Prepared by

MEC^X 12269 East Vassar Drive Aurora, CO 80014

I. INTRODUCTION

Task Order Title: Haley & Aldrich Boeing SSFL Stormwater

Contract Task Order: 1272.003H.01 001 Sample Delivery Group: 440-71418-1

Project Manager: K. Miller

Matrix: Water QC Level: IV
No. of Samples: 1

No. of Reanalyses/Dilutions: 0

Laboratory: TestAmerica Irvine

Table 1. Sample Identification

Sample Name	Lab Sample Name	Sub-Lab Sample Name	Matrix	Collection	Method
Outfall009_2014 0228_Comp	440-71648-1	N/A	Water	3/1/2014 2:13:00 PM	E1613B, E200.7, E200.8, E245.1, E625, E900, E901.1, E903.0, E904.0, E905.0, E906.0, EPA-600, 100.2 (R 94 134), HASL-300 U Mod, SM2540D, SW8141A
Outfall009_2014 0228_Grab	440-71418-1	N/A	Water	2/28/2014 9:00:00 AM	E218.6, SM9221E, SM9221F

II. Sample Management

No anomalies were observed regarding sample management. The sample in this SDG was received at the laboratories on ice. The sample was transported directly from the field via courier and was received at TestAmerica-Irvine within the temperature limits of 4°C ±2°C. According to the laboratory sample receipt log for this SDG, the sample containers were received intact and properly preserved, if applicable. The COC was appropriately signed and dated by field and laboratory personnel. Custody seals were intact upon receipt at TestAmerica-Denver but were not utilized for the samples shipped to TestAmerica-St. Louis.

A revised COC was provided in the data package. This COC noted several requested analyses were not to be performed as they were not required by the permit. The case narrative for this SDG noted that as a preserved container was not received for the 525.2 analysis, an unpreserved sample was analyzed instead by Method 8141A for chlorpyrifos and diazinon. The client approved the alternate analysis.

Data Qualifier Reference Table

Qualifie	r Organics	Inorganics
U	The analyte was analyzed for, but was not detected above the reported sample quantitation limit. The associated value is the quantitation limit or the estimated detection limit for dioxins or PCB congeners.	The material was analyzed for, but was not detected above the level of the associated value. The associated value is either the sample quantitation limit or the sample detection limit. The associated value is the sample detection limit or the quantitation limit for perchlorate only.
J	The analyte was positively identified; the associated numerical value is the approximate concentration of the analyte in the sample.	The associated value is an estimated quantity.
N	The analysis indicates the presence of an analyte for which there is presumptive evidence to make a "tentative identification."	Not applicable.
NJ	The analysis indicates the presence of an analyte that has been "tentatively identified" and the associated numerical value represents its approximate concentration.	Not applicable.
UJ	The analyte was not deemed above the reported sample quantitation limit. However, the reported quantitation limit is approximate and may or may not represent the actual limit of quantitation necessary to accurately and precisely measure the analyte in the sample.	The material was analyzed for, but was not detected. The associated value is an estimate and may be inaccurate or imprecise.
R	The data are unusable. The sample results are rejected due to serious deficiencies in the ability to analyze the sample and to meet quality control criteria. The presence or absence of the analyte cannot be verified.	The data are unusable. The sample results are rejected due to serious deficiencies in the ability to analyze the sample and to meet quality control criteria. The presence or absence of the analyte cannot be verified.

Qualification Code Reference Table

Qualifier	Organics	Inorganics
Н	Holding times were exceeded.	Holding times were exceeded.
S	Surrogate recovery was outside QC limits.	The sequence or number of standards used for the calibration was incorrect
С	Calibration %RSD or %D was noncompliant.	Correlation coefficient is <0.995.
R	Calibration RRF was <0.05.	%R for calibration is not within control limits.
В	Presumed contamination as indicated by the preparation (method) blank results.	Presumed contamination as indicated by the preparation (method) or calibration blank results.
L	Laboratory Blank Spike/Blank Spike Duplicate %R was not within control limits.	Laboratory Control Sample %R was not within control limits.
Q	MS/MSD recovery was poor or RPD high.	MS recovery was poor.
E	Not applicable.	Duplicates showed poor agreement.
I	Internal standard performance was unsatisfactory.	ICP ICS results were unsatisfactory.
Α	Not applicable.	ICP Serial Dilution %D were not within control limits.
M	Tuning (BFB or DFTPP) was noncompliant.	Not applicable.
Т	Presumed contamination as indicated by the trip blank results.	Not applicable.
+	False positive – reported compound was not present.	Not applicable.
-	False negative – compound was present but not reported.	Not applicable.
F	Presumed contamination as indicated by the FB or ER results.	Presumed contamination as indicated by the FB or ER results.
\$	Reported result or other information was incorrect.	Reported result or other information was incorrect.
?	TIC identity or reported retention time has been changed.	Not applicable.

Qualification Code Reference Table Cont.

The analysis with this flag should not be used because another more technically sound analysis is available.	The analysis with this flag should not be used because another more technically sound analysis is available.
Instrument performance for pesticides was poor.	Post Digestion Spike recovery was not within control limits.
The reported result is above the method detection limit but is less than the reporting limit.	The reported result is above the method detection limit but is less than the reporting limit.
Unusual problems found with the data that have been described in Section II, "Sample Management," or Section III, "Method Analyses." The number following the asterisk (*) will indicate the report section where a description of the problem can be found.	Unusual problems found with the data that have been described in Section II, "Sample Management," or Section III, "Method Analyses." The number following the asterisk (*) will indicate the report section where a description of the problem can be found.
	be used because another more technically sound analysis is available. Instrument performance for pesticides was poor. The reported result is above the method detection limit but is less than the reporting limit. Unusual problems found with the data that have been described in Section II, "Sample Management," or Section III, "Method Analyses." The number following the asterisk (*) will indicate the report section where a description of the problem can be

III. Method Analyses

A. EPA METHOD 1613—Dioxin/Furans

Reviewed By: L. Calvin Date Reviewed: April 3, 2014

The sample listed in Table 1 for this analysis was validated based on the guidelines outlined in the MEC^{\times} Data Validation Procedure for Dioxins and Furans (DVP-19, Rev. 0), USEPA Method 1613B, and the National Functional Guidelines Chlorinated Dioxin/Furan Data Review (2011).

- Holding Times: Extraction and analytical holding times were met. The water sample was extracted and analyzed within one year of collection.
- Instrument Performance: Instrument performance criteria were met. Following are findings associated with instrument performance.
 - o GC Column Performance: A Windows Defining Mix (WDM) containing the first and last eluting congeners of each descriptor and isomer specificity compounds was analyzed prior to the initial calibration sequence and at the beginning of each analytical sequence. The GC column performance in the calibrations was acceptable, with the height of the valley between the closely eluting isomers and 2,3,7,8-TCDD reported as less than 25%.
 - Mass Spectrometer Performance: The mass spectrometer performance was acceptable with the static resolving power greater than 10,000.
- Calibration: Calibration criteria were met.
 - o Initial Calibration: Initial calibration criteria were met. The initial calibration was acceptable with %RSDs ≤20% for the 15 native compounds (calibration by isotope dilution) and ≤35% for the two native and all labeled compounds (calibration by internal standard). The relative retention times and ion abundance ratios were within the Method 1613B control limits for all standards.
 - Continuing Calibration: Calibration verification (VER) consisted of a mid-level standard (CS3) analyzed at the beginning of the analytical sequence. The VER was acceptable with the concentrations within the acceptance criteria listed in Table 6 of EPA Method 1613B. The ion abundance ratios and relative retention times were within the method control limits.
- Blanks: The method blank had a detect below the reporting limit for OCDD at 0.0000072 µg/L; however, the concentration of OCDD in the associated sample significantly exceeded the method blank concentration and required no qualification. The method blank had no other detects above the estimated detection limit (EDL).

5 Revision 1

- Blank Spikes and Laboratory Control Samples: Recoveries were within the acceptance criteria listed in Table 6 of Method 1613B.
- Field QC Samples: Field QC samples were evaluated, and if necessary, qualified based on method blanks and other laboratory QC results affecting the usability of the field QC data. Any remaining detects were used to evaluate the associated site samples.
 Following are findings associated with field QC samples:
 - Field Blanks and Equipment Rinsates: This SDG had no identified field blank or equipment rinsate samples.
 - Field Duplicates: This SDG had no identified field duplicate samples.
- Internal Standards Performance: The labeled standard recoveries were within the acceptance criteria listed in Table 7 of Method 1613B. As 2,3,7,8-TCDF was not detected in the sample, confirmation analysis was unnecessary.
- Compound Identification: Compound identification was verified. The laboratory analyzed for polychlorinated dioxins/furans by EPA Method 1613B.
- Compound Quantification and Reported Detection Limits: Compound quantitation was verified by recalculating any sample detects and a representative number of blank spike concentrations. The laboratory calculated and reported compound-specific detection limits. Any detects below the laboratory lower calibration level were qualified as estimated, "J." Any detects between the EDL and the reporting limit (RL) were qualified as estimated, "J," and coded with "DNQ," in order to comply with the NPDES permit. Nondetects are valid to the EDL.

Several isomer target compounds were reported as EMPCs in the sample. The EMPC results were qualified as estimated nondetects, "UJ," at the level of the EMPC. Totals HpCDF, HxCDD, HxCDF, PeCDF, and TCDF were also flagged by the laboratory as containing one or more EMPC peaks. The results for the totals were qualified as estimated, "J."

B. EPA METHODS 200.7, 200.8, and 245.1—Metals and Mercury

Reviewed By: P. Meeks Date Reviewed: April 3, 2014

The sample listed in Table 1 for these analyses was validated based on the guidelines outlined in the MEC^x Data Validation Procedure for Metals (DVP-5, Rev. 0 and DVP-21, Rev. 0), EPA Methods 200.7, 200.8, 245.1, Standard Methods for the Examination of Water and Wastewater Method (2012) 2340B, and the National Functional Guidelines for Inorganic Data Review (2010).

- Holding Times: Analytical holding times, six months for ICP and ICP-MS metals and 28 days for mercury, were met.
- Tuning: The mass calibration and resolution checks criteria were met. All tuning solution %RSDs were ≤5%, and all masses of interest were calibrated to ≤ 0.1 amu and ≤0.9 amu at 10% peak height.
- Calibration: Calibration criteria were met. Mercury initial calibration r² values were ≥0.995 and all initial and continuing calibration recoveries were within 90-110% for the ICP and ICP-MS metals and 85-115% for mercury. The total magnesium and aluminum CRI recoveries were above the control limit; however, as the samples were detected at concentrations more similar to the CCV, no qualifications were applied. The remaining CRDL/CRI recoveries were within the control limits of 70-130%.
- Blanks: Dissolved zinc was detected in the method blank at 16.4 µg/L; therefore, dissolved zinc in the sample was qualified as nondetected, "U," at the level of contamination. Dissolved calcium, total calcium, total zinc, and hardness were also detected in the method blank, but not at sufficient concentrations to qualify the site sample. Method blanks and CCBs had no other detects.
- Interference Check Samples: Recoveries were within 80-120%. There were negative results and detects for some unspiked analytes in the ICSAs; however, as the sample concentrations of the interferents were significantly lower than the interferent ICSA concentrations, the sample was not assessed for matrix interference.
- Blank Spikes and Laboratory Control Samples: Recoveries were within laboratoryestablished QC limits.
- Laboratory Duplicates: No laboratory duplicate analyses were performed on the sample in this SDG.
- Matrix Spike/Matrix Spike Duplicate: MS/MSD analyses were performed on the sample in this SDG for all total analytes and dissolved mercury. Results were not assessed when the native concentration was more than 4× the spike amount. Recoveries and RPDs were within laboratory-established QC limits.
- Serial Dilution: No serial dilution analyses were performed on the sample in this SDG.
- Internal Standards Performance: All sample internal standard intensities were within 30-120% of the internal standard intensities measured in the initial calibration.
- Sample Result Verification: Calculations were verified and the sample results reported on
 the sample result summary were verified against the raw data. No transcription errors or
 calculation errors were noted. When the sample results were qualified and the reviewer
 was able to clearly determine bias, detected results were qualified as either "J+" or "J-";
 otherwise, bias was not indicated in the qualification. Any detects between the method

detection limit and the reporting limit were qualified as estimated, "J," and coded with "DNQ," in order to comply with the NPDES permit. Reported nondetects are valid to the MDL.

- Field QC Samples: Field QC samples were evaluated, and if necessary, qualified based on method blanks and other laboratory QC results affecting the usability of the field QC data. Any remaining detects were used to evaluate the associated site samples.
 Following are findings associated with field QC samples:
 - Field Blanks and Equipment Rinsates: This SDG had no identified field blank or equipment rinsate samples.
 - Field Duplicates: There were no field duplicate samples identified for this SDG.

C. VARIOUS EPA METHODS — Radionuclides

Reviewed By: P. Meeks Date Reviewed: April 8, 2014

The samples listed in Table 1 for these analyses were validated based on the guidelines outlined in the *EPA Methods 900.0, 901.1, 903.1, 904.0, 905.0, and 906.0, HASL-300 modified,* and the *National Functional Guidelines for Inorganic Data Review* (2010).

- Holding Times: The tritium sample was analyzed within 180 days of collection. All remaining aliquots were preserved within the five-day holding time.
- Calibration: The laboratory calibration information included the standard certificates and applicable preparation/dilutions logs for NIST-traceability.

The radium-226 and gross alpha detector efficiencies were less than 20%; therefore, detects for these analytes were qualified as estimated, "J," in the sample. The remaining detector efficiencies were greater than 20%.

The tritium aliquot was spiked for efficiency determination; therefore, no calibration was necessary. All chemical yields were within the laboratory control limits. The uranium initial and continuing calibration efficiency checks were within the laboratory established control limits. The gamma spectroscopy analytes were determined at the maximum photopeak energy and all daily and annual checks were within the laboratory control limits.

- Blanks: There were no analytes detected in the method blanks or CCBs.
- Blank Spikes and Laboratory Control Samples: The recoveries were within laboratoryestablished control limits.

- Laboratory Duplicates: A laboratory duplicate analysis was performed on the sample in this SDG for tritium. Tritium was not detected in either sample.
- Matrix Spike/Matrix Spike Duplicate: No MS/MSD analyses were performed for the sample in this SDG. Method accuracy was evaluated based on the LCS results.
- Sample Result Verification: An EPA Level IV review was performed for the sample in this
 data package. The sample results and MDCs reported on the sample result form were
 verified against the raw data and no calculation or transcription errors were noted. Any
 detects between the MDC and the reporting limit were qualified as estimated, "J," and
 coded with "DNQ," in order to comply with the NPDES permit. Reported nondetects are
 valid to the MDC.
- Field QC Samples: Field QC samples were evaluated, and if necessary, qualified based on method blanks and other laboratory QC results affecting the usability of the field QC data. Any remaining detects were used to evaluate the associated site samples. Following are findings associated with field QC samples:
 - Field Blanks and Equipment Rinsates: This SDG had no identified field blank or equipment rinsate samples.
 - o Field Duplicates: There were no field duplicate samples identified for this SDG.

D. EPA METHOD 8141A—Diazinon and Chlorpyrifos

Reviewed By: L. Calvin Date Reviewed: April 3, 2014

The sample listed in Table 1 for this analysis was validated based on the guidelines outlined in *EPA Method 8141A*, and the *National Functional Guidelines for Organic Data Review* (2008).

- Holding Times: The unpreserved water sample was extracted within seven days of collection and analyzed within 40 days of extraction.
- Calibration: Calibration criteria were met. The initial calibration average RRFs were ≥0.05 and %RSDs ≤20%. The ICV and continuing calibration RRFs were ≥0.05 and %Ds were within ≤15%.
- Blanks: The method blank had no target compound detects.
- Blank Spikes and Laboratory Control Samples: The recoveries and RPDs were within laboratory-established control limits.
- Surrogate Recovery: Recoveries were within the laboratory-established control limits.

9 Revision 1

- Matrix Spike/Matrix Spike Duplicate: MS/MSD analyses were not performed on the sample in this SDG. Method accuracy and precision were evaluated based on the LCS/LCSD results.
- Field QC Samples: Field QC samples were evaluated, and if necessary, qualified based on method blanks and other laboratory QC results affecting the usability of the field QC data. Any remaining detects were used to evaluate the associated site samples.
 Following are findings associated with field QC samples:
 - Field Blanks and Equipment Rinsates: This SDG had no identified field blank or equipment rinsate samples.
 - Field Duplicates: This SDG had no identified field duplicate samples.
- Internal Standards Performance: The internal standard area counts were within the method control limits established by the continuing calibration standards of ±50%, and retention times were within ±30 seconds.
- Compound Identification: Compound identification was verified. The laboratory analyzed for chlorpyrifos and diazinon by Method 8141A. The sample was analyzed on two analytical columns for compound confirmation; however, neither target compound was detected. Review of the sample chromatograms, retention times, and spectra indicated no problems with target compound identification.
- Compound Quantification and Reported Detection Limits: Compound quantification was verified. The reporting limits were supported by the low point of the initial calibration and the laboratory MDLs. Reported nondetects are valid to the reporting limit.
- System Performance: Review of the raw data indicated no problems with system performance.

E. EPA METHOD 625 (Low Level)—Semivolatile Organic Compounds (SVOCs)

Reviewed By: L. Calvin Date Reviewed: April 3, 2014

The sample listed in Table 1 for this analysis was validated based on the guidelines outlined in the MEC^{\times} Data Validation Procedure for Semivolatile Organics (DVP-3, Rev. 0), EPA Method 8270C, and the National Functional Guidelines for Organic Data Review (2008).

 Holding Times: Extraction and analytical holding times were met. The unpreserved water sample was extracted within seven days of collection and analyzed within 40 days of extraction.

10 Revision 1

- GC/MS Tuning: The DFTPP met the method ion abundance criteria. The sample was analyzed within 12 hours of the DFTPP injection time.
- Calibration: Initial calibration average RRFs were ≥0.05. The initial calibration %RSDs were ≤35% or r² values ≥0.990. ICV and CCV RRFs were ≥0.05, and %Ds were ≤20%.
- Blanks: The method blank had a detect below the reporting limit for benzoic acid at 2.36(J) μg/L. Benzoic acid detected in the sample was qualified as nondetected, "U," at the reporting limit. The method blank had no other target compound detects above the MDL.
- Blank Spikes and Laboratory Control Samples: Recoveries were within laboratoryestablished control limits. The RPD for 3,3'-dichlorobenzidine exceeded the control limit of ≤25%, at 32%; however, as recoveries were acceptable and 3,3'-dichlorobenzidine was not detected in the associated sample, no qualification was necessary. Remaining RPDs were within the laboratory-established control limit.
- Surrogate Recovery: Surrogate recoveries were within laboratory-established control limits.
- Matrix Spike/Matrix Spike Duplicate: MS/MSD analyses were not performed on the sample from this SDG. Evaluation of method accuracy and precision was based on LCS/LCSD results.
- Field QC Samples: Field QC samples were evaluated, and if necessary, qualified based on method blanks and other laboratory QC results affecting the usability of the field QC data. Any remaining detects were used to evaluate the associated site samples. Following are findings associated with field QC samples:
 - Field Blanks and Equipment Rinsates: This SDG had no identified field blank or equipment rinsate samples.
 - Field Duplicates: This SDG had no identified field duplicate samples.
- Internal Standards Performance: The internal standard area counts and retention times were within the control limits of -50%/+100% for internal standard areas and ±30 seconds for retention times established by the continuing calibration standards.
- Compound Identification: Compound identification was verified. The laboratory analyzed semivolatile target compounds by Method 625. Review of the sample chromatogram, retention times, and spectra indicated no problems with target compound identification.
- Compound Quantification and Reported Detection Limits: Compound quantification was verified. The reporting limits were supported by the low point of the initial calibration and the laboratory MDLs. Any result reported between the MDL and the reporting limit was

qualified as estimated, "J," and coded with "DNQ," in order to comply with the NPDES permit. Reported nondetects are valid to the reporting limit.

- Tentatively Identified Compounds: TICs were not reported by the laboratory for this SDG.
- System Performance: Review of the raw data indicated no problems with system performance.

F. VARIOUS EPA METHODS—General Minerals

Reviewed By: P. Meeks Date Reviewed: April 3, 2014

The samples listed in Table 1 for this analysis were validated based on the guidelines outlined in the MEC^X Data Validation Procedure for General Minerals (DVP-6, Rev. 0), EPA Method 100.2 (600 R 94 134), Standard Methods for the Examination of Water and Wastewater (2006) Methods 2540D, 9221E, and 9221F, and the National Functional Guidelines for Inorganic Data Review (2010).

- Holding Times: The e. coli and fecal coliform analytical holding times are listed as immediate. As the sample was prepared within eight hours of collection, no qualifications were required. TSS was analyzed within seven days of collection. The asbestos sample was filtered within 48 hours of collection.
- Calibration: Calibration criteria were met. The balance calibration logs and biological controls were acceptable.
- Blanks: TSS was not detected in the method blank. The method blank is not applicable to the biological methods. No asbestos blank was analyzed.
- Blank Spikes and Laboratory Control Samples: The TSS recovery was within laboratoryestablished QC limits. The LCS is not applicable to the biological or asbestos methods.
- Laboratory Duplicates: A laboratory duplicate analysis was performed on the sample in this SDG for TSS the RPD was within the laboratory control limit.
- Matrix Spike/Matrix Spike Duplicate: MS/MSD samples are not applicable to these methods.
- Sample Result Verification: Calculations were verified and the sample results reported on the sample result summary were verified against the raw data. No transcription errors or calculation errors were noted. When the sample results were qualified and the reviewer was able to clearly determine bias, detected results were qualified as either "J+" or "J-"; otherwise, bias was not indicated in the qualification. Any detects between the method detection limit and the reporting limit were qualified as estimated, "J," and coded with

"DNQ," in order to comply with the NPDES permit. Reported nondetects are valid to the MDL.

- Field QC Samples: Field QC samples were evaluated, and if necessary, qualified based on method blanks and other laboratory QC results affecting the usability of the field QC data. Any remaining detects were used to evaluate the associated site samples. Following are findings associated with field QC samples:
 - Field Blanks and Equipment Rinsates: This SDG had no identified field blank or equipment rinsate samples.
 - o Field Duplicates: There were no field duplicate samples identified for this SDG.

Validated Sample Result Forms: 440714181

Analysis Method E1613B

Sample Name Outfall009_20140228_Comp Matrix Type: WM Result Type: TRG

Sample Date: 3/1/2014 2:13:00 PM Validation Level: 3

Lab Sample Name: 440-71648-1

Analyte	Fraction	CAS No	Result Value	RL	MDL	Result Units	Lab Qualifier	Validation Qualifier	Validation Notes
1,2,3,4,6,7,8,9- Octachlorodibenzofuran (OCDF)	N	39001-02-0	0.000147	0.0000948	0.00000228	ug/L			
1,2,3,4,6,7,8,9-Octachlorodibenzo- dioxin (OCDD)	p- N	3268-87-9	0.00253	0.0000948	0.00000393	ug/L	В		
1,2,3,4,6,7,8- Heptachlorodibenzofuran (HpCDF)	N)	67562-39-4	0.0000421	0.0000474	0.00000230	ug/L	J	J	DNQ
1,2,3,4,6,7,8-Heptachlorodibenzo-pdioxin (HpCDD))- N	35822-46-9	0.000259	0.0000474	0.00000436	ug/L			
1,2,3,4,7,8,9- Heptachlorodibenzofuran (HpCDF)	N)	55673-89-7	0.00000457	0.0000474	0.00000292	ug/L	QΊ	UJ	*Ш
1,2,3,4,7,8-Hexachlorodibenzofura (HxCDF)	n N	70648-26-9	0.00000261	0.0000474	0.00000171	ug/L	QΊ	UJ	*Ш
1,2,3,4,7,8-Hexachlorodibenzo-p- dioxin (HxCDD)	N	39227-28-6		0.0000474	0.00000263	ug/L	U	U	
1,2,3,6,7,8-Hexachlorodibenzofura (HxCDF)	n N	57117-44-9	0.00000193	0.0000474	0.00000174	ug/L	QΊ	UJ	*Ⅲ
1,2,3,6,7,8-Hexachlorodibenzo-p- dioxin (HxCDD)	N	57653-85-7	0.00000982	0.0000474	0.00000301	ug/L	QΊ	UJ	*Ⅲ
1,2,3,7,8,9-Hexachlorodibenzofura (HxCDF)	n N	72918-21-9		0.0000474	0.00000176	ug/L	U	U	
1,2,3,7,8,9-Hexachlorodibenzo-p- dioxin (HxCDD)	N	19408-74-3	0.0000104	0.0000474	0.00000261	ug/L	QΊ	UJ	*Ⅲ
1,2,3,7,8-Pentachlorodibenzofuran (PeCDF)	N	57117-41-6		0.0000474	0.00000186	ug/L	U	U	
1,2,3,7,8-Pentachlorodibenzo-p- dioxin (PeCDD)	N	40321-76-4		0.0000474	0.00000253	ug/L	U	U	
2,3,4,6,7,8-Hexachlorodibenzofura (HxCDF)	n N	60851-34-5		0.0000474	0.00000146	ug/L	U	U	
2,3,4,7,8-Pentachlorodibenzofuran (PeCDF)	N	57117-31-4		0.0000474	0.00000179	ug/L	U	U	
2,3,7,8-Tetrachlorodibenzofuran (TCDF)	N	51207-31-9		0.0000094	0.00000297	ug/L	U	U	
2,3,7,8-Tetrachlorodibenzo-p-dioxi (TCDD)	n N	1746-01-6		0.0000094	0.00000375	ug/L	U	U	
Total Heptachlorodibenzofuran (HpCDF)	N	38998-75-3	0.000113	0.0000474	0.00000230	ug/L	Q	J	*Ⅲ
Total Heptachlorodibenzo-p-dioxin (HpCDD)	N	37871-00-4	0.000613	0.0000474	0.00000436	ug/L			
Total Hexachlorodibenzofuran (HxCDF)	N	55684-94-1	0.0000699	0.0000474	0.00000146	ug/L	JQ	J	*III
Total Hexachlorodibenzo-p-dioxin (HxCDD)	N	34465-46-8	0.0000618	0.0000474	0.00000261	ug/L	JQ	J	*Ⅲ

Analysis Method	E161.	3B							
Total Pentachlorodibenzofuran (PeCDF)	N	30402-15-4	0.0000107	0.0000474	0.00000179	ug/L	QΊ	J	DNQ, *III
Total Pentachlorodibenzo-p-dioxin (PeCDD)	N	36088-22-9		0.0000474	0.00000253	ug/L	U	U	
Total Tetrachlorodibenzofuran (TCDF)	N	55722-27-5	0.00000136	0.0000094	0.00000297	ug/L	QΊ	J	DNQ, *III
Total Tetrachlorodibenzo-p-dioxin (TCDD)	N	41903-57-5		0.0000094	0.00000375	ug/L	U	U	

Analysis Method E200.7

Sample Name Outfall009_20140228_Comp Matrix Type: WM Result Type: TRG

Sample Date: 3/1/2014 2:13:00 PM Validation Level: 3

Lab Sample Name: 440-71648-1

Analyte	Fraction	CAS No	Result Value	RL	MDL	Result Units	Lab Qualifier	Validation Qualifier	Validation Notes
Aluminum	D	7429-90-5	190	50	25	ug/L	QP		
Aluminum	T	7429-90-5	4400	50	25	ug/L			
Arsenic	T	7440-38-2		10	7.0	ug/L	U	U	
Arsenic	D	7440-38-2		10	7.0	ug/L	UQP	U	
Beryllium	D	7440-41-7		2.0	0.90	ug/L	UQP	U	
Beryllium	T	7440-41-7		2.0	0.90	ug/L	U	U	
Boron	D	7440-42-8	0.039	0.050	0.025	mg/L	J,DXQP	J	DNQ
Boron	T	7440-42-8	0.044	0.050	0.025	mg/L	J,DX	J	DNQ
Calcium	D	7440-70-2	5.3	0.10	0.050	mg/L	MBQP		
Calcium	T	7440-70-2	6.4	0.10	0.050	mg/L	MB		
Chromium	D	7440-47-3		5.0	2.0	ug/L	UQP	U	
Chromium	T	7440-47-3	7.9	5.0	2.0	ug/L			
Hardness as CaCO3	D	HARDNESS CO3	CA19	0.33	0.17	mg/L	MBQP		
Hardness as CaCO3	T	HARDNESS CO3	CÆ8	0.33	0.17	mg/L			
Iron	T	7439-89-6	6.2	0.040	0.020	mg/L			
Iron	D	7439-89-6	0.19	0.040	0.020	mg/L	QP		
Nickel	T	7440-02-0	7.3	10	2.0	ug/L	J,DX	J	DNQ
Nickel	D	7440-02-0	2.0	10	2.0	ug/L	J,DXQP	J	DNQ
Vanadium	T	7440-62-2	13	10	3.0	ug/L			
Vanadium	D	7440-62-2		10	3.0	ug/L	UQP	U	
Zinc	T	7440-66-6	50	20	9.0	ug/L	MB		
Zinc	D	7440-66-6	14	20	9.0	ug/L	J,DXMBQ	U	В

Wednesday, February 18, 2015 Page 2 of 7

Analysis Method E200.8

Sample Name Outfall009_20140228_Comp Matrix Type: WM Result Type: TRG

Sample Date: 3/1/2014 2:13:00 PM Validation Level: 3

Lab Sample Name: 440-71648-1

Analyte	Fraction	CAS No	Result Value	RL	MDL	Result Units	Lab Qualifier	Validation Qualifier	Validation Notes
Antimony	D	7440-36-0		2.0	0.50	ug/L	UQP	U	
Antimony	T	7440-36-0	0.70	2.0	0.50	ug/L	J,DX	J	DNQ
Cadmium	D	7440-43-9		1.0	0.25	ug/L	UQP	U	
Cadmium	T	7440-43-9		1.0	0.25	ug/L	U	U	
Copper	T	7440-50-8	8.2	2.0	0.50	ug/L			
Copper	D	7440-50-8	3.7	2.0	0.50	ug/L	QP		
Lead	D	7439-92-1	0.51	1.0	0.50	ug/L	J,DXQP	J	DNQ
Lead	T	7439-92-1	9.6	1.0	0.50	ug/L			
Selenium	T	7782-49-2		2.0	0.50	ug/L	U	U	
Selenium	D	7782-49-2		2.0	0.50	ug/L	UQP	U	
Thallium	D	7440-28-0		1.0	0.50	ug/L	UQP	U	
Thallium	T	7440-28-0		1.0	0.50	ug/L	U	U	

Analysis Method E218.6

Sample Name Outfall009_20140228_Grab Matrix Type: WM Result Type: TRG

Sample Date: 2/28/2014 9:00:00 AM **Validation Level:** 3

Lab Sample Name: 440-71418-1

Analyte Fraction CAS No Result RL**MDL** Result Lab Validation Validation Value Units Qualifier Qualifier Notes Chromium VI (Hexavalent) 18540-29-9 0.41 1.0 0.25 ug/L J,DX DNQ

Analysis Method E245.1

Sample Name Outfall009_20140228_Comp Matrix Type: WM Result Type: TRG

Sample Date: 3/1/2014 2:13:00 PM Validation Level: 3

Lab Sample Name: 440-71648-1

Analyte Fraction CAS No Result RL **MDL** Result Lab Validation Validation Value Units Qualifier Qualifier Notes Mercury T 7439-97-6 0.20 0.10 ug/L U UQP U D 0.20 0.10 Mercury 7439-97-6 ug/L

Wednesday, February 18, 2015 Page 3 of 7

Sample Name Outfall009_20140228_Comp Matrix Type: WM Result Type: TRG

Sample Date: 3/1/2014 2:13:00 PM Validation Level: 3

Lab Sample Name: 440-71648-1

Analyte	Fraction	CAS No	Result Value	RL	MDL	Result Units	Lab Qualifier	Validation Qualifier	Validation Notes
1,2,4-Trichlorobenzene	N	120-82-1		0.948	0.474	ug/L	U	U	
1,2-Dichlorobenzene	N	95-50-1		0.474	0.190	ug/L	U	U	
1,2-Diphenylhydrazine	N	122-66-7		0.948	0.474	ug/L	U	U	
1,3-Dichlorobenzene	N	541-73-1		0.474	0.190	ug/L	U	U	
1,4-Dichlorobenzene	N	106-46-7		0.474	0.190	ug/L	U	U	
2,2'-oxybis(1-Chloropropane)	N	108-60-1		0.474	0.190	ug/L	U	U	
2,4,6-Trichlorophenol	N	88-06-2		0.948	0.474	ug/L	U	U	
2,4-Dichlorophenol	N	120-83-2		1.90	0.948	ug/L	U	U	
2,4-Dimethylphenol	N	105-67-9		1.90	0.948	ug/L	U	U	
2,4-Dinitrophenol	N	51-28-5		4.74	1.90	ug/L	U	U	
2,4-Dinitrotoluene	N	121-14-2		4.74	1.90	ug/L	U	U	
2,6-Dinitrotoluene	N	606-20-2		4.74	1.90	ug/L	U	U	
2-Chloronaphthalene	N	91-58-7		0.474	0.190	ug/L	U	U	
2-Chlorophenol	N	95-57-8		0.948	0.474	ug/L	U	U	
2-Nitrophenol	N	88-75-5		1.90	0.948	ug/L	U	U	
3,3'-Dichlorobenzidine	N	91-94-1		4.74	1.90	ug/L	UBA	U	
4,6-Dinitro-2-methylphenol	N	534-52-1		4.74	1.90	ug/L	U	U	
4-Bromophenyl phenyl ether	N	101-55-3		0.948	0.474	ug/L	U	U	
4-Chloro-3-methylphenol	N	59-50-7		1.90	0.190	ug/L	U	U	
4-Chlorophenyl phenyl ether	N	7005-72-3		0.474	0.190	ug/L	U	U	
4-Nitrophenol	N	100-02-7		4.74	1.90	ug/L	U	U	
Acenaphthene	N	83-32-9		0.474	0.190	ug/L	U	U	
Acenaphthylene	N	208-96-8		0.474	0.190	ug/L	U	U	
Anthracene	N	120-12-7		0.474	0.190	ug/L	U	U	
Benzidine	N	92-87-5		9.48	4.74	ug/L	U	U	
Benzo(a)anthracene	N	56-55-3		4.74	1.90	ug/L	U	U	
Benzo(a)pyrene	N	50-32-8		1.90	0.474	ug/L	U	U	
Benzo(b)fluoranthene	N	205-99-2		1.90	0.948	ug/L	U	U	
Benzo(g,h,i)perylene	N	191-24-2		4.74	1.90	ug/L	U	U	
Benzo(k)fluoranthene	N	207-08-9		0.474	0.237	ug/L	U	U	
bis(2-Chloroethoxy)methane	N	111-91-1		0.474	0.190	ug/L	U	U	
bis(2-Chloroethyl)ether	N	111-44-4		0.474	0.190	ug/L	U	U	
bis(2-Ethylhexyl)phthalate	N	117-81-7		4.74	1.90	ug/L	U	U	
Butyl benzylphthalate	N	85-68-7		4.74	1.90	ug/L	U	U	
Chrysene	N	218-01-9		0.474	0.190	ug/L	U	U	
Dibenz(a,h)anthracene	N	53-70-3		0.474	0.237	ug/L	U	U	
Diethyl phthalate	N	84-66-2		0.948	0.474	ug/L	U	U	

Wednesday, February 18, 2015

Analysis Method	E62	5							
Dimethyl phthalate	N	131-11-3		0.474	0.237	ug/L	U	U	
Di-n-butylphthalate	N	84-74-2		1.90	0.948	ug/L	U	U	
Di-n-octyl phthalate	N	117-84-0		4.74	1.90	ug/L	U	U	
Fluoranthene	N	206-44-0		0.474	0.190	ug/L	U	U	
Fluorene	N	86-73-7		0.474	0.190	ug/L	U	U	
Hexachlorobenzene	N	118-74-1		0.948	0.474	ug/L	U	U	
Hexachlorobutadiene	N	87-68-3		1.90	0.474	ug/L	U	U	
Hexachlorocyclopentadiene	N	77-47-4		4.74	1.90	ug/L	U	U	
Hexachloroethane	N	67-72-1		2.84	0.474	ug/L	U	U	
Indeno(1,2,3-cd)pyrene	N	193-39-5		1.90	0.948	ug/L	U	U	
Isophorone	N	78-59-1		0.948	0.474	ug/L	U	U	
Naphthalene	N	91-20-3		0.948	0.474	ug/L	U	U	
Nitrobenzene	N	98-95-3		0.948	0.474	ug/L	U	U	
N-Nitrosodimethylamine	N	62-75-9		1.90	0.948	ug/L	U	U	
N-Nitrosodi-n-propylamine	N	621-64-7		1.90	0.948	ug/L	U	U	
N-Nitrosodiphenylamine	N	86-30-6		0.948	0.474	ug/L	U	U	
Pentachlorophenol	N	87-86-5	1.46	1.90	0.948	ug/L	J,DX	J	DNQ
Phenanthrene	N	85-01-8		0.474	0.190	ug/L	U	U	
Phenol	N	108-95-2		0.948	0.474	ug/L	U	U	
Pyrene	N	129-00-0		0.474	0.190	ug/L	U	U	

Sample Name Outfall009_20140228_Comp Matrix Type: WM Result Type: TRG

Sample Date: 3/1/2014 2:13:00 PM **Validation Level:** 3

Lab Sample Name: 440-71648-1

Analyte	Fraction	CAS No	Result Value	RL	MDL	Result Units	Lab Qualifier	Validation Qualifier	Validation Notes
Gross Alpha Analytes	N	GROSSALPH	IA4.53	1.63	0	pCi/L		J	С
Gross Beta Analytes	N	GROSSBETA	7.88	1.17	0	pCi/L			

Analysis Method E901.1

Sample Name Outfall009_20140228_Comp Matrix Type: WM Result Type: TRG

Sample Date: 3/1/2014 2:13:00 PM Validation Level: 3

Lab Sample Name: 440-71648-1

Analyte	Fraction	CAS No	Result Value	RL	MDL	Result Units	Lab Qualifier	Validation Qualifier	Validation Notes
Cesium-137	N	10045-97-3	-1.30	11.5	0	pCi/L	U	U	
Potassium-40	N	13966-00-2	-27.8	169	0	pCi/L	U	U	

Wednesday, February 18, 2015 Page 5 of 7

Analysis Method E903.0

Sample Name Outfall009_20140228_Comp Matrix Type: WM Result Type: TRG

Sample Date: 3/1/2014 2:13:00 PM Validation Level: 3

-

Lab Sample Name: 440-71648-1

Analyte Fraction CAS No Result RL**MDL** Result Lab Validation Validation Value Units Qualifier **Qualifier** Notes Radium-226 13982-63-3 0.180 0.0510 pCi/L C

Analysis Method E904.0

Sample Name Outfall009_20140228_Comp Matrix Type: WM Result Type: TRG

Sample Date: 3/1/2014 2:13:00 PM Validation Level: 3

Lab Sample Name: 440-71648-1

Analyte Fraction CAS No Result RL**MDL** Result Lab Validation Validation Value Units **Qualifier Oualifier** Notes Radium-228 15262-20-1 0.600 0.418 pCi/L

Analysis Method E905.0

Sample Name Outfall009_20140228_Comp Matrix Type: WM Result Type: TRG

Sample Date: 3/1/2014 2:13:00 PM Validation Level: 3

Lab Sample Name: 440-71648-1

Analyte Fraction CAS No Result RL**MDL** Result Lab Validation Validation Value Units **Qualifier** Qualifier Notes Strontium-90 10098-97-2 0.355 0.287 pCi/L 0

Analysis Method E906.0

Sample Name Outfall009 20140228 Comp Matrix Type: WM Result Type: TRG

Sample Date: 3/1/2014 2:13:00 PM Validation Level: 3

Lab Sample Name: 440-71648-1

Fraction CAS No Analyte Result RL**MDL** Result Lab Validation Validation Value Units **Oualifier** Qualifier **Notes** 10028-17-8 U Tritium 11.7 277 0 pCi/L

Analysis Method HASL-300 U Mod

Sample Name Outfall009_20140228_Comp Matrix Type: WM Result Type: TRG

Sample Date: 3/1/2014 2:13:00 PM Validation Level: 3

Lab Sample Name: 440-71648-1

Fraction CAS No Result Analyte Result RL**MDL** Lab Validation Validation Value Units Qualifier Qualifier Notes Uranium, Total pCi/L Ν URANIUM 0.139 0.218 U

Wednesday, February 18, 2015 Page 6 of 7

Analysis Method **RADIUM**

Sample Name Result Type: TRG Outfall009_20140228_Comp Matrix Type: WM

Sample Date: 3/1/2014 2:13:00 PM **Validation Level:** 3

Lab Sample Name: 440-71648-1

Analyte Fraction CAS No Result RL**MDL** Result Lab Validation Validation Value Units Qualifier **Qualifier** Notes pCi/L

Radium-226 & 228 RADIUM226228780 0.051 0

Analysis Method SM2540D

Outfall009_20140228_Comp **Result Type:** Sample Name **Matrix Type:**

Sample Date: 3/1/2014 2:13:00 PM **Validation Level:** 3

440-71648-1 **Lab Sample Name:**

Analyte Fraction CAS No Result RL**MDL** Result Lab Validation Validation Value Units **Qualifier Oualifier Notes**

Total Suspended Solids (TSS) TSS 120 5.0 2.5 mg/L

SM9221E Analysis Method

Result Type: TRG Sample Name Outfall009_20140228_Grab **Matrix Type:**

Sample Date: 2/28/2014 9:00:00 AM **Validation Level:** 3

440-71418-1 Lab Sample Name:

Fraction CAS No RL**MDL** Result Analyte Result Lab Validation Validation Value Units Qualifier Qualifier **Notes**

Fecal Coliform Bacteria COLIFORMFEC600 1.8 0 mpn/100

SM9221F Analysis Method

Outfall009_20140228_Grab Matrix Type: WM Result Type: TRG Sample Name

Sample Date: 2/28/2014 9:00:00 AM **Validation Level:** 3

Lab Sample Name: 440-71418-1

Analyte Fraction CAS No Result RL**MDL** Result Lab Validation Validation Value Units Qualifier **Qualifier Notes** Escherichia coli ECOLI 1600 1.8 0 mpn/100

Analysis Method SW8141

Sample Name Outfall009_20140228_Comp Matrix Type: WM Result Type: TRG

Sample Date: 3/1/2014 2:13:00 PM Validation Level: 3

Lab Sample Name: 440-71648-1

Analyte Fraction CAS No Result RL**MDL** Result Lab Validation Validation Value Units Qualifier Qualifier Notes Chlorpyrifos 1.4 0.34 U U N 2921-88-2 ug/L U Diazinon N 333-41-5 0.47 0.14 ug/L U

Wednesday, February 18, 2015 Page 7 of 7



DATA VALIDATION REPORT

Haley & Aldrich Boeing SSFL Stormwater

SAMPLE DELIVERY GROUP: 440-94732-1

Prepared by

MEC^X 12269 East Vassar Drive Aurora, CO 80014

I. INTRODUCTION

Task Order Title: Haley & Aldrich Boeing SSFL Stormwater

Contract Task Order: 1272.003H.01 001 Sample Delivery Group: 440-94732-1

Project Manager: K. Miller
Matrix: Water

Matrix: Wat QC Level: IV

No. of Samples: 1
No. of Reanalyses/Dilutions: 0

Laboratory: TestAmerica Irvine

Table 1. Sample Identification

Sample Name	Lab Sample Name	Sub-Lab Sample Name	Matrix	Collection	Method
Outfall009_20141203 _Comp	440-94934-1	H4L110416- 001	Water	12/3/2014 10:44:00 AM	E1613B, E200.8, E900, E901.1, E903.0, E904.0, E905.0, E906.0, HASL-300 U MOD, RADUIM, SM2540D

II. Sample Management

No anomalies were observed regarding sample management. The samples in this SDG were received at TestAmerica-Irvine on ice and within the temperature limits of 4°C ±2°C. The coolers for the 1613B analysis were received below the temperature limits at TestAmerica-Knoxville; however, as the sample containers were not noted to be frozen or damaged, no qualification was necessary. According to the case narrative for this SDG, the sample containers were received intact and properly preserved, as applicable. No COC transferring the samples to TestAmerica-St. Louis was provided. The COCs were appropriately signed and dated by field and laboratory personnel. Custody seals were intact upon receipt at Test-America-Knoxville. The samples were delivered to TestAmerica Irvine by courier.

A corrected COC provided in the data package requested the sample ID be changed to Outfall009_20141202_Comp. The sample was reported as Outfall009_20141203_Comp in the data package and the electronic data deliverable.

Upon receipt at TestAmerica-Irvine, the laboratory prepared the radionuclide samples and a blank that accompanied the samples to TestAmerica-St. Louis.

Data Qualifier Reference Table

Qualifie	r Organics	Inorganics
U	The analyte was analyzed for, but was not detected above the reported sample quantitation limit. The associated value is the quantitation limit or the estimated detection limit for dioxins or PCB congeners.	The material was analyzed for, but was not detected above the level of the associated value. The associated value is either the sample quantitation limit or the sample detection limit. The associated value is the sample detection limit or the quantitation limit for perchlorate only.
J	The analyte was positively identified; the associated numerical value is the approximate concentration of the analyte in the sample.	The associated value is an estimated quantity.
N	The analysis indicates the presence of an analyte for which there is presumptive evidence to make a "tentative identification."	Not applicable.
NJ	The analysis indicates the presence of an analyte that has been "tentatively identified" and the associated numerical value represents its approximate concentration.	Not applicable.
UJ	The analyte was not deemed above the reported sample quantitation limit. However, the reported quantitation limit is approximate and may or may not represent the actual limit of quantitation necessary to accurately and precisely measure the analyte in the sample.	The material was analyzed for, but was not detected. The associated value is an estimate and may be inaccurate or imprecise.
R	The data are unusable. The sample results are rejected due to serious deficiencies in the ability to analyze the sample and to meet quality control criteria. The presence or absence of the analyte cannot be verified.	The data are unusable. The sample results are rejected due to serious deficiencies in the ability to analyze the sample and to meet quality control criteria. The presence or absence of the analyte cannot be verified.

Qualification Code Reference Table

Qualifier	Organics	Inorganics
Н	Holding times were exceeded.	Holding times were exceeded.
S	Surrogate recovery was outside QC limits.	The sequence or number of standards used for the calibration was incorrect
С	Calibration %RSD or %D was noncompliant.	Correlation coefficient is <0.995.
R	Calibration RRF was <0.05.	%R for calibration is not within control limits.
В	Presumed contamination as indicated by the preparation (method) blank results.	Presumed contamination as indicated by the preparation (method) or calibration blank results.
L	Laboratory Blank Spike/Blank Spike Duplicate %R was not within control limits.	Laboratory Control Sample %R was not within control limits.
L1	LCS/LCSD RPD was outside control limits.	LSC/LSCD RPD was outside control limits.
Q	MS/MSD recovery was poor.	MS recovery was poor.
Q1	MS/MSD RPD was outside control limits.	MS/MSD RPD was outside control limits.
Е	Not applicable.	Duplicates showed poor agreement.
I	Internal standard performance was unsatisfactory.	ICP ICS results were unsatisfactory.
Α	Not applicable.	ICP Serial Dilution %D were not within control limits.
М	Tuning (BFB or DFTPP) was noncompliant.	ICPMS tune was not compliant.
Т	Presumed contamination as indicated by the trip blank results.	Not applicable.
+	False positive – reported compound was not present.	Not applicable.
-	False negative – compound was present but not reported.	Not applicable.
F	Presumed contamination as indicated by the FB or ER results.	Presumed contamination as indicated by the FB or ER results.
\$	Reported result or other information was incorrect.	Reported result or other information was incorrect.
?	TIC identity or reported retention time has been changed.	Not applicable.

Qualifier	Organics	Inorganics
D	The analysis with this flag should not be used because another more technically sound analysis is available.	The analysis with this flag should not be used because another more technically sound analysis is available.
Р	Instrument performance for pesticides was poor.	Post Digestion Spike recovery was not within control limits.
DNQ	The reported result is above the method detection limit but is less than the reporting limit.	The reported result is above the method detection limit but is less than the reporting limit.
* , *	Unusual problems found with the data that have been described in Section II, "Sample Management," or Section III, "Method Analyses." The number following the asterisk (*) will indicate the report section where a description of the problem can be found.	Unusual problems found with the data that have been described in Section II, "Sample Management," or Section III, "Method Analyses." The number following the asterisk (*) will indicate the report section where a description of the problem can be found.
D	The analysis with this flag should not be used because another more technically sound analysis is available.	The analysis with this flag should not be used because another more technically sound analysis is available.
Р	Instrument performance for pesticides was poor.	Post Digestion Spike recovery was not within control limits.
DNQ	The reported result is above the method detection limit but is less than the reporting limit.	The reported result is above the method detection limit but is less than the reporting limit.
* , *	Unusual problems found with the data that have been described in Section II, "Sample Management," or Section III, "Method Analyses." The number following the asterisk (*) will indicate the report section where a description of the problem can be found.	Unusual problems found with the data that have been described in Section II, "Sample Management," or Section III, "Method Analyses." The number following the asterisk (*) will indicate the report section where a description of the problem can be found.

III. Method Analyses

A. EPA METHOD 1613B—Dioxin/Furans

Reviewed By: L. Calvin

Date Reviewed: January 13, 2015

The sample listed in Table 1 for this analysis was validated based on the guidelines outlined in the MEC^{\times} Data Validation Procedure for Dioxins and Furans (DVP-19, Rev. 0), USEPA Method 1613B, and the National Functional Guidelines Chlorinated Dioxin/Furan Data Review (2011).

- Holding Times: Extraction and analytical holding times were met. The water sample was extracted and analyzed within one year of collection.
- Instrument Performance: Instrument performance criteria were met. Following are findings associated with instrument performance.
 - o GC Column Performance: A Windows Defining Mix (WDM) containing the first and last eluting congeners of each descriptor and isomer specificity compounds was analyzed prior to the initial calibration sequence and at the beginning of each analytical sequence. The GC column performance in the calibrations was acceptable, with the height of the valley between the closely eluting isomers and 2,3,7,8-TCDD reported as less than 25%.
 - Mass Spectrometer Performance: The mass spectrometer performance was acceptable with the static resolving power greater than 10,000.
- Calibration: Calibration criteria were met.
 - o Initial Calibration: Initial calibration criteria were met. The initial calibration was acceptable with %RSDs ≤20% for the 15 native compounds (calibration by isotope dilution) and ≤35% for the two native and all labeled compounds (calibration by internal standard). The relative retention times and ion abundance ratios were within the Method 1613B control limits for all standards.
 - Continuing Calibration: Calibration verification (VER) consisted of a mid-level standard (CS3) analyzed at the beginning of the analytical sequence. The VER was acceptable with the concentrations within the acceptance criteria listed in Table 6 of EPA Method 1613B. The ion abundance ratios and relative retention times were within the method control limits.
- Blanks: The method blank had detects below the reporting limit for OCDD and OCDF at 0.00000656 μg/L and 0.00000630 μg/L, respectively. The sample concentration of OCDD exceeded 10× the method blank concentration and required no qualification. The sample result for OCDF was qualified as nondetected, "U," at the level of contamination. The method blank had no other detects above the estimated detection limit (EDL).

- Blank Spikes and Laboratory Control Samples: Recoveries were within the acceptance criteria listed in Table 6 of Method 1613B.
- Field QC Samples: Field QC samples were evaluated, and if necessary, qualified based on method blanks and other laboratory QC results affecting the usability of the field QC data. Any remaining detects were used to evaluate the associated site samples. Following are findings associated with field QC samples:
 - Field Blanks and Equipment Rinsates: This SDG had no identified field blank or equipment rinsate samples.
 - Field Duplicates: This SDG had no identified field duplicate samples.
- Internal Standards Performance: The labeled standard recoveries were within the acceptance criteria listed in Table 7 of Method 1613B.
- Compound Identification: Compound identification was verified. The laboratory analyzed for polychlorinated dioxins/furans by EPA Method 1613B. Isomer 2,3,7,8-TCDF was not detected in the initial analysis of the sample; therefore, confirmation analysis was not necessary.
- Compound Quantification and Reported Detection Limits: Compound quantitation was verified by recalculating any sample detects and a representative number of blank spike concentrations. The laboratory calculated and reported compound-specific detection limits. Any detects below the laboratory lower calibration level were qualified as estimated, "J." Any detects between the EDL and the reporting limit (RL) were qualified as estimated, "J," and coded with "DNQ," in order to comply with the NPDES permit. Nondetects are valid to the EDL.

The result for 1,2,3,4,6,7,8-HpCDF reported as an EMPC was qualified as an estimated nondetect, "UJ," at the level of the EMPC. Totals HpCDF and HxCDF containing one or more EMPC peaks were qualified as estimated, "J."

B. EPA METHOD 200.8—Metals

Reviewed By: P. Meeks

Date Reviewed: January 13, 2015

The sample listed in Table 1 for this analysis was validated based on the guidelines outlined in the MEC^{\times} Data Validation Procedure for Metals (DVP-5, Rev. 0 and DVP-21, Rev. 0), EPA Method 200.8, and the National Functional Guidelines for Inorganic Data Review (2014).

Holding Times: The analytical holding time, six months, was met.

- Tuning: Mass calibrations were within 0.1 atomic mass units of the true value and the %RSDs were ≤5%.
- Calibration: The initial and continuing calibration recoveries were within 90-110% and the CRI recoveries were within the control limits of 70-130%.
- Blanks: Method blanks and CCBs had no detects.
- Interference Check Samples: Recoveries were within 80-120%. If detected in the ICSA, the interferents were less than the certified trace contaminant concentration.
- Blank Spikes and Laboratory Control Samples: Recoveries and the dissolved RPDs were within the method control limits of 85-115% and ≤20%, respectively.
- Laboratory Duplicates: No laboratory duplicate analyses were performed.
- Matrix Spike/Matrix Spike Duplicate: No MS/MSD analyses were performed on the sample in this SDG. Method accuracy was evaluated based on the LCS results.
- Serial Dilution: No serial dilution analyses were performed.
- Internal Standards: Sample internal standard recoveries were within 60-125% of the calibration blank.
- Sample Result Verification: Calculations were verified and the sample results reported on the sample result summary were verified against the raw data. No transcription errors or calculation errors were noted. When the sample results were qualified and the reviewer was able to clearly determine bias, detected results were qualified as either "J+" or "J-"; otherwise, bias was not indicated in the qualification. Any detects between the method detection limit and the reporting limit were qualified as estimated, "J," and coded with "DNQ," in order to comply with the NPDES permit. Reported nondetects are valid to the MDL.
- Field QC Samples: Field QC samples were evaluated, and if necessary, qualified based on method blanks and other laboratory QC results affecting the usability of the field QC data. Any remaining detects were used to evaluate the associated site samples.
 Following are findings associated with field QC samples:
 - Field Blanks and Equipment Rinsates: This SDG had no identified field blank or equipment rinsate samples.
 - Field Duplicates: There were no field duplicate samples identified for this SDG.

C. VARIOUS EPA METHODS — Radionuclides

Reviewed By: P. Meeks

Date Reviewed: January 13, 2015

The sample listed in Table 1 for these analyses was validated based on the guidelines outlined in the *EPA Methods 900.0, 901.1, 903.1, 904.0, 905.0, and 906.0, HASL-300,* and the *National Functional Guidelines for Inorganic Data Review* (2014).

- Holding Times: The tritium sample was analyzed within 180 days of collection. Aliquots for the remaining analytes were preserved within the five-day holding time.
- Calibration: The laboratory calibration information included the standard certificates and applicable preparation/dilutions logs for NIST-traceability.

The gross alpha and radium-226 detector efficiencies were less than 20%; therefore, gross alpha and radium-226 in the sample was qualified as estimated, "J," for detects and, "UJ," for nondetects. The remaining detector efficiencies were greater than 20%.

All initial and annual calibration verifications were acceptable with mean recoveries within 90-110%. All carrier recoveries were within 40-110%. The gamma spectroscopy analytes were determined at the maximum photopeak energy.

- Blanks: There were no analytes detected in the method blanks or the blank prepared by TestAmerica-Irvine.
- Blank Spikes and Laboratory Control Samples: The recoveries and the tritium relative error ration (RER) were within laboratory-established control limits.
- Laboratory Duplicates: A laboratory duplicate analysis was performed on the sample in this SDG for cesium-137 and potassium-40. The duplicate RERs were within the laboratory control limit of ≤1.
- Matrix Spike/Matrix Spike Duplicate: Matrix spike analyses were performed on the sample in this SDG for cesium-137 and potassium-40. The recoveries were within the laboratory control limits. Accuracy for the remaining methods was evaluated based on the LCS results.
- Sample Result Verification: An EPA Level IV review was performed for the sample in this
 data package. The sample results and MDCs reported on the sample result form were
 verified against the raw data and no calculation or transcription errors were noted. Any
 detects between the MDC and the reporting limit (RL) were qualified as estimated, "J,"
 and coded with "DNQ," in order to comply with the NPDES permit. Reported nondetects
 are valid to the MDC.

- Field QC Samples: Field QC samples were evaluated, and if necessary, qualified based on method blanks and other laboratory QC results affecting the usability of the field QC data. Any remaining detects were used to evaluate the associated site samples. Following are findings associated with field QC samples:
 - Field Blanks and Equipment Rinsates: This SDG had no identified field blank or equipment rinsate samples.
 - Field Duplicates: There were no field duplicate samples identified for this SDG.

D. Standard Method 2540D—Total Suspended Solids (TSS)

Reviewed By: P. Meeks

Date Reviewed: January 13, 2015

The sample listed in Table 1 for this analysis was validated based on the guidelines outlined in the MEC^{\times} Data Validation Procedure for Metals (DVP-5, Rev. 0 and DVP-21, Rev. 0), Standard Method for the Examination of Water and Wastewater Method 2540D, and the National Functional Guidelines for Inorganic Data Review (2014).

- Holding Times: The analytical holding time, seven days, was met.
- Calibration: The balance calibration logs were acceptable.
- Blanks: The method blank no detects for TSS.
- Blank Spikes and Laboratory Control Samples: The recovery was within the control limits of 85-115%.
- Laboratory Duplicates: A laboratory duplicate analysis was performed on the sample in this SDG. The RPD was within the control limit of ≤10%.
- Matrix Spike/Matrix Spike Duplicate: MS/MSD analyses are not applicable to the TSS analysis.
- Sample Result Verification: Calculations were verified and the sample results reported on the sample result summary were verified against the raw data. No transcription errors or calculation errors were noted. When the sample results were qualified and the reviewer was able to clearly determine bias, detected results were qualified as either "J+" or "J-," otherwise, bias was not indicated in the qualification. Any detects between the method detection limit and the reporting limit were qualified as estimated, "J," and coded with "DNQ," in order to comply with the NPDES permit. Reported nondetects are valid to the MDL.

- Field QC Samples: Field QC samples were evaluated, and if necessary, qualified based on method blanks and other laboratory QC results affecting the usability of the field QC data. Any remaining detects were used to evaluate the associated site samples. Following are findings associated with field QC samples:
 - Field Blanks and Equipment Rinsates: This SDG had no identified field blank or equipment rinsate samples.
 - Field Duplicates: There were no field duplicate samples identified for this SDG.

Validated Sample Result Forms: 440947321

Analysis Method E1613B

Sample Name Outfall009_20141203_Comp Matrix Type: WG Result Type: TRG

Sample Date: 12/3/2014 10:44:00 AM Validation Level: 3

Lab Sample Name: 440-94934-1

Analyte	Fraction	CAS No	Result Value	RL	MDL	Result Units	Lab Qualifier	Validation Qualifier	Validation Notes
1,2,3,4,6,7,8,9- Octachlorodibenzofuran (OCDF)	N	39001-02-0	0.0000135	0.0000954	0.00000431	ug/L	ВЈ	U	В
1,2,3,4,6,7,8,9-Octachlorodibenzo- dioxin (OCDD)	p- N	3268-87-9	0.000133	0.0000954	0.00000359	ug/L	В		
1,2,3,4,6,7,8- Heptachlorodibenzofuran (HpCDF)	N)	67562-39-4	0.00000513	0.0000477	0.00000218	ug/L	QΊ	UJ	*III
1,2,3,4,6,7,8-Heptachlorodibenzo-p dioxin (HpCDD))- N	35822-46-9	0.0000174	0.0000477	0.00000306	ug/L	J	J	DNQ
1,2,3,4,7,8,9- Heptachlorodibenzofuran (HpCDF)	N)	55673-89-7		0.0000477	0.00000311	ug/L	U	U	
1,2,3,4,7,8-Hexachlorodibenzofura (HxCDF)	n N	70648-26-9		0.0000477	0.00000114	ug/L	U	U	
1,2,3,4,7,8-Hexachlorodibenzo-p- dioxin (HxCDD)	N	39227-28-6		0.0000477	0.00000188	ug/L	U	U	
1,2,3,6,7,8-Hexachlorodibenzofura (HxCDF)	n N	57117-44-9		0.0000477	0.00000110	ug/L	U	U	
1,2,3,6,7,8-Hexachlorodibenzo-p- dioxin (HxCDD)	N	57653-85-7		0.0000477	0.00000209	ug/L	U	U	
1,2,3,7,8,9-Hexachlorodibenzofura (HxCDF)	n N	72918-21-9		0.0000477	0.00000151	ug/L	U	U	
1,2,3,7,8,9-Hexachlorodibenzo-p- dioxin (HxCDD)	N	19408-74-3		0.0000477	0.00000184	ug/L	U	U	
1,2,3,7,8-Pentachlorodibenzofuran (PeCDF)	N	57117-41-6		0.0000477	0.00000150	ug/L	U	U	
1,2,3,7,8-Pentachlorodibenzo-p- dioxin (PeCDD)	N	40321-76-4		0.0000477	0.00000213	ug/L	U	U	
2,3,4,6,7,8-Hexachlorodibenzofura (HxCDF)	n N	60851-34-5		0.0000477	0.00000112	ug/L	U	U	
2,3,4,7,8-Pentachlorodibenzofuran (PeCDF)	N	57117-31-4		0.0000477	0.00000138	ug/L	U	U	
2,3,7,8-Tetrachlorodibenzofuran (TCDF)	N	51207-31-9		0.0000095	0.00000312	ug/L	U	U	
2,3,7,8-Tetrachlorodibenzo-p-dioxi (TCDD)	n N	1746-01-6		0.0000095	0.00000450	ug/L	U	U	
Total Heptachlorodibenzofuran (HpCDF)	N	38998-75-3	0.00000838	0.0000477	0.00000257	ug/L	QJ	J	DNQ, *III
Total Heptachlorodibenzo-p-dioxin (HpCDD)	ı N	37871-00-4	0.0000391	0.0000477	0.00000306	ug/L	J	J	DNQ
Total Hexachlorodibenzofuran (HxCDF)	N	55684-94-1	0.00000185	0.0000477	0.00000120	ug/L	QJ	J	DNQ, *III
Total Hexachlorodibenzo-p-dioxin (HxCDD)	N	34465-46-8		0.0000477	0.00000193	ug/L	U	U	

Thursday, February 05, 2015 Page 1 of 4

Analysis Method	E161	'3B						
Total Pentachlorodibenzofuran (PeCDF)	N	30402-15-4	0.0000477	0.00000144	ug/L	U	Ü	
Total Pentachlorodibenzo-p-dioxin (PeCDD)	N	36088-22-9	0.0000477	0.00000213	ug/L	U	U	
Total Tetrachlorodibenzofuran (TCDF)	N	55722-27-5	0.0000095	0.00000312	ug/L	U	U	
Total Tetrachlorodibenzo-p-dioxin (TCDD)	N	41903-57-5	0.0000095	0.00000450	ug/L	U	U	

Analysis Method E200.8

Sample Name Outfall009_20141203_Comp Matrix Type: WG Result Type: TRG

Sample Date: 12/3/2014 10:44:00 AM Validation Level: 3

Lab Sample Name: 440-94934-1

Analyte	Fraction	CAS No	Result Value	RL	MDL	Result Units	Lab Qualifier	Validation Qualifier	Validation Notes
Antimony	N	7440-36-0	0.59	2.0	0.50	ug/L	J,DX	J	DNQ
Antimony	D	7440-36-0	0.53	2.0	0.50	ug/L	J,DXQP	J	DNQ
Cadmium	N	7440-43-9		1.0	0.25	ug/L	U	U	
Cadmium	D	7440-43-9		1.0	0.25	ug/L	UQP	U	
Copper	N	7440-50-8	8.2	2.0	0.50	ug/L			
Copper	D	7440-50-8	5.9	2.0	0.50	ug/L	QP		
Lead	D	7439-92-1	0.85	1.0	0.50	ug/L	J,DXQP	J	DNQ
Lead	N	7439-92-1	3.5	1.0	0.50	ug/L			
Thallium	D	7440-28-0		1.0	0.50	ug/L	UQP	U	
Thallium	N	7440-28-0		1.0	0.50	ug/L	U	U	

Analysis Method E900

Sample Name Outfall009_20141203_Comp Matrix Type: WG Result Type: TRG

Sample Date: 12/3/2014 10:44:00 AM Validation Level: 3

Lab Sample Name: 440-94934-1

				Units	Qualifier	Qualifier	Notes
Gross Alpha Analytes N GROS	SSALPHA2.73	3.00	1.86	pCi/L		J	С
Gross Beta Analytes N GROS	SSBETA 3.15	4.00	0.883	pCi/L		J	DNQ

Analysis Method E901.1

Sample Name Outfall009_20141203_Comp Matrix Type: WG Result Type: TRG

Sample Date: 12/3/2014 10:44:00 AM Validation Level: 3

Lab Sample Name: 440-94934-1

Analyte	Fraction	CAS No	Result Value	RL	MDL	Result Units	Lab Qualifier	Validation Qualifier	Validation Notes
Cesium-137	N	10045-97-3	0.0266	20.0	12.5	pCi/L	U	U	
Potassium-40	N	13966-00-2	-92.7		224	pCi/L	U	U	

Thursday, February 05, 2015 Page 2 of 4

Analysis Method E903.0

Sample Name Outfall009_20141203_Comp Matrix Type: WG Result Type: TRG

Sample Date: 12/3/2014 10:44:00 AM Validation Level: 3

Lab Sample Name: 440-94934-1

Analyte Fraction CAS No Result RL**MDL** Result Lab Validation Validation Value Units Qualifier **Qualifier** Notes Radium-226 13982-63-3 0.0808 1.00 0.263 pCi/L UJ

Analysis Method E904.0

Sample Name Outfall009_20141203_Comp Matrix Type: WG Result Type: TRO

Sample Date: 12/3/2014 10:44:00 AM Validation Level: 3

Lab Sample Name: 440-94934-1

Analyte Fraction CAS No Result RL**MDL** Result Lab Validation Validation Value Units **Qualifier** Qualifier Notes Radium-228 15262-20-1 0.0752 1.00 0.509 pCi/L U

Analysis Method E905.0

Sample Name Outfall009_20141203_Comp Matrix Type: WG Result Type: TRG

Sample Date: 12/3/2014 10:44:00 AM Validation Level: 3

Lab Sample Name: 440-94934-1

Analyte Fraction CAS No Result RL**MDL** Result Lab Validation Validation Value Units **Oualifier** Qualifier Notes Strontium-90 10098-97-2 0.251 3.00 0.443 pCi/L U

Analysis Method E906.0

Sample Name Outfall009 20141203 Comp Matrix Type: WG Result Type: TRG

Sample Date: 12/3/2014 10:44:00 AM Validation Level: 3

Lab Sample Name: 440-94934-1

Fraction CAS No Analyte Result RL**MDL** Result Lab Validation Validation Value Units **Oualifier** Qualifier **Notes** 10028-17-8 Tritium 91.9 500 329 pCi/L U U

Analysis Method HASL-300 U Mod

Sample Name Outfall009_20141203_Comp Matrix Type: WG Result Type: TRG

Sample Date: 12/3/2014 10:44:00 AM Validation Level: 3

Lab Sample Name: 440-94934-1

MDL Result Analyte Fraction CAS No Result RLLab Validation Validation Value Units Qualifier Qualifier Notes Total Uranium Ν 7440-61-1 0.347 1.00 1.01 pCi/L UG U

Thursday, February 05, 2015 Page 3 of 4

Analysis Method SM2540D

Sample Name Outfall009_20141203_Comp Matrix Type: WG Result Type: TRG

Sample Date: 12/3/2014 10:44:00 AM Validation Level: 3

Lab Sample Name: 440-94934-1

Analyte	Fraction	CAS No	Result Value	RL	MDL	Result Units	Lab Qualifier	 Validation Notes
Total Suspended Solids (TSS)	N	TSS	21	2.5	1.3	mg/L		

Thursday, February 05, 2015 Page 4 of 4



DATA VALIDATION REPORT

Haley & Aldrich Boeing SSFL Stormwater

SAMPLE DELIVERY GROUP: 440-96486-1

Prepared by

MEC^X 12269 East Vassar Drive Aurora, CO 80014

I. INTRODUCTION

Task Order Title: Haley & Aldrich Boeing SSFL Stormwater

Contract Task Order: 1272.003H.01 001 Sample Delivery Group: 440-96486-1

Project Manager: K. Miller

Matrix: Water QC Level: IV Samples: 1

No. of Samples: 1
No. of Reanalyses/Dilutions: 0

Laboratory: TestAmerica Irvine

Table 1. Sample Identification

Sample Name	Lab Sample Name	Sub-Lab Sample Name	Matrix	Collection	Method
Outfall_009_20141213 _Comp	440-96605-1	N/A	Water	12/13/2014 3:06:00 PM	E1613B, E200.8, E900, E901.1, E903.0, E904.0, E905.0, E906.0, HASL-300 U MOD, RADUIM, SM2540D

II. Sample Management

The coolers for the 1613B analysis and a portion of the samples received at TestAmerica-Irvine were below the temperature limits of 4°C ±2°C; however, as the sample containers were not noted to be damaged or frozen, no qualifications were required. The remaining samples were received within the temperature limits of 4°C ±2°C. According to the case narrative for this SDG, the sample containers were received intact and properly preserved, as applicable. No COC transferring the samples to TestAmerica-St. Louis was provided. A correction to the sample ID on the COC to TestAmerica-Irvine was not initialed or dated. The COCs were appropriately signed and dated by field and laboratory personnel. Custody seals were intact upon receipt at Test-America-Knoxville and St. Louis. The samples were delivered to TestAmerica-Irvine by courier.

Upon receipt at TestAmerica-Irvine, the laboratory prepared the radionuclide samples and a blank that accompanied the samples to TestAmerica-St. Louis.

Data Qualifier Reference Table

Qualifier	Organics	Inorganics
U	The analyte was analyzed for, but was not detected above the reported sample quantitation limit. The associated value is the quantitation limit or the estimated detection limit for dioxins or PCB congeners.	The material was analyzed for, but was not detected above the level of the associated value. The associated value is either the sample quantitation limit or the sample detection limit. The associated value is the sample detection limit or the quantitation limit for perchlorate only.
J	The analyte was positively identified; the associated numerical value is the approximate concentration of the analyte in the sample.	The analyte was positively identified; the associated numerical value is the approximate concentration of the analyte in the sample.
J+	Not applicable	The analyte was positively identified; the associated numerical value is the approximate concentration of the analyte in the sample, and may have a potential positive bias.
J-	Not applicable	The analyte was positively identified; the associated numerical value is the approximate concentration of the analyte in the sample, and may have a potential negative bias.
UJ	The analyte was not deemed above the reported sample quantitation limit. However, the reported quantitation limit is approximate and may or may not represent the actual limit of quantitation necessary to accurately and precisely measure the analyte in the sample.	The material was analyzed for, but was not detected. The associated value is an estimate and may be inaccurate or imprecise.
N	The analysis indicates the presence of an analyte for which there is presumptive evidence to make a "tentative identification."	Not applicable.

Qualifier	Organics	Inorganics
NJ	The analysis indicates the presence of an analyte that has been "tentatively identified" and the associated numerical value represents its approximate concentration.	Not applicable.
R	The data are unusable. The sample results are rejected due to serious deficiencies in the ability to analyze the sample and to meet quality control criteria. The presence or absence of the analyte cannot be verified.	The data are unusable. The sample results are rejected due to serious deficiencies in the ability to analyze the sample and to meet quality control criteria. The presence or absence of the analyte cannot be verified.

Project:

Qualification Code Reference Table

Qualifier	Organics	Inorganics
Н	Holding times were exceeded.	Holding times were exceeded.
S	Surrogate recovery was outside QC limits.	The sequence or number of standards used for the calibration was incorrect
С	Calibration %RSD or %D was noncompliant.	Correlation coefficient is <0.995.
R	Calibration RRF was <0.05.	%R for calibration is not within control limits.
В	Presumed contamination as indicated by the preparation (method) blank results.	Presumed contamination as indicated by the preparation (method) or calibration blank results.
L	Laboratory Blank Spike/Blank Spike Duplicate %R was not within control limits.	Laboratory Control Sample %R was not within control limits.
L1	LCS/LCSD RPD was outside control limits.	LSC/LSCD RPD was outside control limits.
Q	MS/MSD recovery was poor.	MS recovery was poor.
Q1	MS/MSD RPD was outside control limits.	MS/MSD RPD was outside control limits.
Е	Not applicable.	Duplicates showed poor agreement.
I	Internal standard performance was unsatisfactory.	ICP ICS results were unsatisfactory.
Α	Not applicable.	ICP Serial Dilution %D were not within control limits.
М	Tuning (BFB or DFTPP) was noncompliant.	ICPMS tune was not compliant.
Т	Presumed contamination as indicated by the trip blank results.	Not applicable.
+	False positive – reported compound was not present.	Not applicable.
-	False negative – compound was present but not reported.	Not applicable.
F	Presumed contamination as indicated by the FB or ER results.	Presumed contamination as indicated by the FB or ER results.
\$	Reported result or other information was incorrect.	Reported result or other information was incorrect.
?	TIC identity or reported retention time has been changed.	Not applicable.

Qualifier	Organics	Inorganics
D	The analysis with this flag should not be used because another more technically sound analysis is available.	The analysis with this flag should not be used because another more technically sound analysis is available.
Р	Instrument performance for pesticides was poor.	Post Digestion Spike recovery was not within control limits.
DNQ	The reported result is above the method detection limit but is less than the reporting limit.	The reported result is above the method detection limit but is less than the reporting limit.
*11, *111	Unusual problems found with the data that have been described in Section II, "Sample Management," or Section III, "Method Analyses." The number following the asterisk (*) will indicate the report section where a description of the problem can be found.	Unusual problems found with the data that have been described in Section II, "Sample Management," or Section III, "Method Analyses." The number following the asterisk (*) will indicate the report section where a description of the problem can be found.

Project:

III. Method Analyses

A. EPA METHOD 1613B—Dioxin/Furans

Reviewed By: L. Calvin

Date Reviewed: January 16, 2015

The sample listed in Table 1 for this analysis was validated based on the guidelines outlined in the MEC^{x} Data Validation Procedure for Dioxins and Furans (DVP-19, Rev. 0), USEPA Method 1613B, and the National Functional Guidelines Chlorinated Dioxin/Furan Data Review (2011).

- Holding Times: Extraction and analytical holding times were met. The water sample was extracted and analyzed within one year of collection.
- Instrument Performance: Instrument performance criteria were met. Following are findings associated with instrument performance.
 - o GC Column Performance: A Windows Defining Mix (WDM) containing the first and last eluting congeners of each descriptor and isomer specificity compounds was analyzed prior to the initial calibration sequence and at the beginning of each analytical sequence. The GC column performance in the calibrations was acceptable, with the height of the valley between the closely eluting isomers and 2,3,7,8-TCDD reported as less than 25%.
 - Mass Spectrometer Performance: The mass spectrometer performance was acceptable with the static resolving power greater than 10,000.
- Calibration: Calibration criteria were met.
 - o Initial Calibration: Initial calibration criteria were met. The initial calibration was acceptable with %RSDs ≤20% for the 15 native compounds (calibration by isotope dilution) and ≤35% for the two native and all labeled compounds (calibration by internal standard). The relative retention times and ion abundance ratios were within the Method 1613B control limits for all standards.
 - Continuing Calibration: Calibration verification (VER) consisted of a mid-level standard (CS3) analyzed at the beginning of the analytical sequence. The VER was acceptable with the concentrations within the acceptance criteria listed in Table 6 of EPA Method 1613B. The ion abundance ratios and relative retention times were within the method control limits.
- Blanks: The method blank had a detect below the reporting limit for OCDD at 0.0000276 µg/L. The sample concentration of OCDD exceeded 10× the method blank concentration and required no qualification. The method blank had no other detects above the estimated detection limit (EDL).

- Blank Spikes and Laboratory Control Samples: Recoveries were within the acceptance criteria listed in Table 6 of Method 1613B.
- Field QC Samples: Field QC samples were evaluated, and if necessary, qualified based on method blanks and other laboratory QC results affecting the usability of the field QC data. Any remaining detects were used to evaluate the associated site samples. Following are findings associated with field QC samples:
 - Field Blanks and Equipment Rinsates: This SDG had no identified field blank or equipment rinsate samples.
 - Field Duplicates: This SDG had no identified field duplicate samples.
- Internal Standards Performance: The labeled standard recoveries were within the acceptance criteria listed in Table 7 of Method 1613B.
- Compound Identification: Compound identification was verified. The laboratory analyzed for polychlorinated dioxins/furans by EPA Method 1613B. Isomer 2,3,7,8-TCDF was not detected in the initial analysis of the sample; therefore, confirmation analysis was not necessary.
- Compound Quantification and Reported Detection Limits: Compound quantitation was verified by recalculating any sample detects and a representative number of blank spike concentrations. The laboratory calculated and reported compound-specific detection limits. Any detects below the laboratory lower calibration level were qualified as estimated, "J." Any detects between the EDL and the reporting limit (RL) were qualified as estimated, "J," and coded with "DNQ," in order to comply with the NPDES permit. Nondetects are valid to the EDL.

The results for 1,2,3,4,6,7,8-HpCDF and 1,2,3,6,7,8-HxCDF reported as EMPCs were qualified as estimated nondetects, "UJ," at the level of the EMPC. Totals HpCDF, HxCDF, PeCDF, and TCDF containing one or more EMPC peaks were qualified as estimated, "J."

B. EPA METHOD 200.8—Metals

Reviewed By: P. Meeks

Date Reviewed: January 16, 2015

The sample listed in Table 1 for this analysis was validated based on the guidelines outlined in the MEC^{\times} Data Validation Procedure for Metals (DVP-5, Rev. 0 and DVP-21, Rev. 0), EPA Method 200.8, and the National Functional Guidelines for Inorganic Data Review (2014).

Holding Times: The analytical holding time, six months, was met.

- Tuning: Mass calibrations were within 0.1 atomic mass units of the true value and the %RSDs were ≤5%.
- Calibration: The initial and continuing calibration recoveries were within 90-110% and the CRI recoveries were within the control limits of 70-130%.
- Blanks: Method blanks and CCBs had no detects.
- Interference Check Samples: Recoveries were within 80-120%. If detected in the ICSA, the interferents were less than the certified trace contaminant concentration.
- Blank Spikes and Laboratory Control Samples: Recoveries and the RPDs were within the method control limits of 85-115% and ≤20%, respectively.
- Laboratory Duplicates: No laboratory duplicate analyses were performed on the sample in this SDG.
- Matrix Spike/Matrix Spike Duplicate: MS/MSD analyses were performed on the sample in this SDG for the total analytes. The recoveries were within the method control limits of 70-130% and the RPDs were within the laboratory control limit of ≤20%.
- Serial Dilution: No serial dilution analyses were performed on the sample in this SDG.
- Internal Standards: Sample internal standard recoveries were within 60-125% of the calibration blank.
- Sample Result Verification: Calculations were verified and the sample results reported on the sample result summary were verified against the raw data. No transcription errors or calculation errors were noted. When the sample results were qualified and the reviewer was able to clearly determine bias, detected results were qualified as either "J+" or "J-"; otherwise, bias was not indicated in the qualification. Any detects between the method detection limit and the reporting limit were qualified as estimated, "J," and coded with "DNQ," in order to comply with the NPDES permit. Reported nondetects are valid to the MDL.
- Field QC Samples: Field QC samples were evaluated, and if necessary, qualified based on method blanks and other laboratory QC results affecting the usability of the field QC data. Any remaining detects were used to evaluate the associated site samples. Following are findings associated with field QC samples:
 - Field Blanks and Equipment Rinsates: This SDG had no identified field blank or equipment rinsate samples.
 - Field Duplicates: There were no field duplicate samples identified for this SDG.

C. VARIOUS EPA METHODS — Radionuclides

Reviewed By: P. Meeks

Date Reviewed: January 16, 2015

The sample listed in Table 1 for these analyses was validated based on the guidelines outlined in the *EPA Methods 900.0, 901.1, 903.0, 904.0, 905.0, and 906.0, HASL-300,* and the *National Functional Guidelines for Inorganic Data Review* (2014).

- Holding Times: The tritium sample was analyzed within 180 days of collection. Aliquots for the remaining analytes were preserved within the five-day holding time.
- Calibration: The laboratory calibration information included the standard certificates and applicable preparation/dilutions logs for NIST-traceability.

The gross alpha and radium-226 detector efficiencies were less than 20%; therefore, gross alpha and radium-226 in the sample was qualified as estimated, "J," for detects and, "UJ," for nondetects. The remaining detector efficiencies were greater than 20%.

All initial and annual calibration verifications were acceptable with mean recoveries within 90-110%. All carrier recoveries were within 40-110%. The gamma spectroscopy analytes were determined at the maximum photopeak energy.

- Blanks: There were no analytes detected in the method blanks or the blank prepared by TestAmerica-Irvine.
- Blank Spikes and Laboratory Control Samples: The recoveries and the radium-228 and tritium relative error ratios (RERs) were within laboratory-established control limits.
- Laboratory Duplicates: No laboratory duplicate analyses were performed on a sample in this SDG.
- Matrix Spike/Matrix Spike Duplicate: No matrix spike analyses were performed on a sample in this SDG. Method accuracy was evaluated based on LCS results.
- Sample Result Verification: An EPA Level IV review was performed for the sample in this
 data package. The sample results and MDCs reported on the sample result form were
 verified against the raw data and no calculation or transcription errors were noted.
 Reported nondetects are valid to the MDC.
- Field QC Samples: Field QC samples were evaluated, and if necessary, qualified based on method blanks and other laboratory QC results affecting the usability of the field QC data. Any remaining detects were used to evaluate the associated site samples. Following are findings associated with field QC samples:

- Field Blanks and Equipment Rinsates: This SDG had no identified field blank or equipment rinsate samples.
- Field Duplicates: There were no field duplicate samples identified for this SDG.

D. Standard Method 2540D—Total Suspended Solids (TSS)

Reviewed By: P. Meeks

Date Reviewed: January 16, 2015

The sample listed in Table 1 for this analysis was validated based on the guidelines outlined in the MEC^{\times} Data Validation Procedure for Metals (DVP-5, Rev. 0 and DVP-21, Rev. 0), Standard Method for the Examination of Water and Wastewater Method 2540D, and the National Functional Guidelines for Inorganic Data Review (2014).

- Holding Times: The analytical holding time, seven days, was met.
- Calibration: The balance calibration logs were acceptable.
- Blanks: The method blank had no detect for TSS.
- Blank Spikes and Laboratory Control Samples: The recovery was within the control limits of 85-115%.
- Laboratory Duplicates: A laboratory duplicate analysis was performed on the sample in this SDG. The RPD was within the control limit of ≤10%.
- Matrix Spike/Matrix Spike Duplicate: MS/MSD analyses are not applicable to the TSS analysis.
- Sample Result Verification: Calculations were verified and the sample results reported on the sample result summary were verified against the raw data. No transcription errors or calculation errors were noted. When the sample results were qualified and the reviewer was able to clearly determine bias, detected results were qualified as either "J+" or "J-," otherwise, bias was not indicated in the qualification. Any detects between the method detection limit and the reporting limit were qualified as estimated, "J," and coded with "DNQ," in order to comply with the NPDES permit. Reported nondetects are valid to the MDL.
- Field QC Samples: Field QC samples were evaluated, and if necessary, qualified based on method blanks and other laboratory QC results affecting the usability of the field QC data. Any remaining detects were used to evaluate the associated site samples. Following are findings associated with field QC samples:

10 Revision 1

 Field Blanks and Equipment Rinsates: This SDG had no identified field blank or equipment rinsate samples.

o Field Duplicates: There were no field duplicate samples identified for this SDG.

11 Revision 1

Validated Sample Result Forms: 440964861

Analysis Method E1613B

Sample Name Outfall_009_20141213_Comp Matrix Type: WM Result Type: TRG

Sample Date: 12/13/2014 3:06:00 PM Validation Level: 3

Lab Sample Name: 440-96605-1

Analyte	Fraction	CAS No	Result Value	RL	MDL	Result Units	Lab Qualifier	Validation Qualifier	Validation Notes
1,2,3,4,6,7,8,9- Octachlorodibenzofuran (OCDF)	N	39001-02-0	0.0000978	0.000101	0.00000237	ug/L	J	J	DNQ
1,2,3,4,6,7,8,9-Octachlorodibenzo- dioxin (OCDD)	p- N	3268-87-9	0.00180	0.000101	0.00000340	ug/L	В		
1,2,3,4,6,7,8- Heptachlorodibenzofuran (HpCDF	N)	67562-39-4	0.0000330	0.0000505	0.00000233	ug/L	QΊ	UJ	*III
1,2,3,4,6,7,8-Heptachlorodibenzo-I dioxin (HpCDD)	o- N	35822-46-9	0.000175	0.0000505	0.00000411	ug/L			
1,2,3,4,7,8,9- Heptachlorodibenzofuran (HpCDF	N)	55673-89-7		0.0000505	0.00000305	ug/L	U	U	
1,2,3,4,7,8-Hexachlorodibenzofura (HxCDF)	n N	70648-26-9		0.0000505	0.00000181	ug/L	U	U	
1,2,3,4,7,8-Hexachlorodibenzo-p-dioxin (HxCDD)	N	39227-28-6		0.0000505	0.00000251	ug/L	U	U	
1,2,3,6,7,8-Hexachlorodibenzofura (HxCDF)	n N	57117-44-9	0.00000340	0.0000505	0.00000176	ug/L	QJ	UJ	*III
1,2,3,6,7,8-Hexachlorodibenzo-p-dioxin (HxCDD)	N	57653-85-7	0.00000957	0.0000505	0.00000268	ug/L	J	J	DNQ
1,2,3,7,8,9-Hexachlorodibenzofura (HxCDF)	n N	72918-21-9		0.0000505	0.00000216	ug/L	U	U	
1,2,3,7,8,9-Hexachlorodibenzo-p- dioxin (HxCDD)	N	19408-74-3	0.00000801	0.0000505	0.00000241	ug/L	J	J	DNQ
1,2,3,7,8-Pentachlorodibenzofuran (PeCDF)	N	57117-41-6		0.0000505	0.00000212	ug/L	U	U	
1,2,3,7,8-Pentachlorodibenzo-p- dioxin (PeCDD)	N	40321-76-4		0.0000505	0.00000314	ug/L	U	U	
2,3,4,6,7,8-Hexachlorodibenzofura (HxCDF)	n N	60851-34-5		0.0000505	0.00000156	ug/L	U	U	
2,3,4,7,8-Pentachlorodibenzofuran (PeCDF)	N	57117-31-4		0.0000505	0.00000199	ug/L	U	U	
2,3,7,8-Tetrachlorodibenzofuran (TCDF)	N	51207-31-9		0.0000101	0.00000352	ug/L	U	U	
2,3,7,8-Tetrachlorodibenzo-p-dioxi (TCDD)	n N	1746-01-6		0.0000101	0.00000505	ug/L	U	U	
Total Heptachlorodibenzofuran (HpCDF)	N	38998-75-3	0.0000881	0.0000505	0.00000265	ug/L	Q	J	*III
Total Heptachlorodibenzo-p-dioxir (HpCDD)	n N	37871-00-4	0.000438	0.0000505	0.00000411	ug/L			
Total Hexachlorodibenzofuran (HxCDF)	N	55684-94-1	0.0000570	0.0000505	0.00000180	ug/L	JQ	J	DNQ, *III
Total Hexachlorodibenzo-p-dioxin (HxCDD)	N	34465-46-8	0.0000490	0.0000505	0.00000253	ug/L	J	J	DNQ

Thursday, February 05, 2015 Page 1 of 4

Analysis Method	E161	13B							
Total Pentachlorodibenzofuran (PeCDF)	N	30402-15-4	0.0000145	0.0000505	0.00000205	ug/L	QΊ	J	DNQ, *III
Total Pentachlorodibenzo-p-dioxin (PeCDD)	N	36088-22-9		0.0000505	0.00000314	ug/L	U	Ŭ	
Total Tetrachlorodibenzofuran (TCDF)	N	55722-27-5	0.0000115	0.0000101	0.00000352	ug/L	QΊ	J	DNQ, *III
Total Tetrachlorodibenzo-p-dioxin (TCDD)	N	41903-57-5		0.0000101	0.00000505	ug/L	U	U	

Analysis Method E200.8

Sample Name Outfall_009_20141213_Comp Matrix Type: WM Result Type: TRG

Sample Date: 12/13/2014 3:06:00 PM **Validation Level:** 3

Lab Sample Name: 440-96605-1

Analyte	Fraction	CAS No	Result Value	RL	MDL	Result Units	Lab Qualifier	Validation Qualifier	Validation Notes
Antimony	T	7440-36-0	0.74	2.0	0.50	ug/L	J,DX	J	DNQ
Antimony	D	7440-36-0		2.0	0.50	ug/L	UQP	U	
Cadmium	D	7440-43-9		1.0	0.25	ug/L	UQP	U	
Cadmium	T	7440-43-9	0.31	1.0	0.25	ug/L	J,DX	J	DNQ
Copper	T	7440-50-8	9.0	2.0	0.50	ug/L			
Copper	D	7440-50-8	4.6	2.0	0.50	ug/L	QP		
Lead	T	7439-92-1	8.8	1.0	0.50	ug/L			
Lead	D	7439-92-1	1.1	1.0	0.50	ug/L	QP		
Thallium	D	7440-28-0		1.0	0.50	ug/L	UQP	U	
Thallium	T	7440-28-0		1.0	0.50	ug/L	U	U	

Analysis Method E900

Sample Name Outfall_009_20141213_Comp Matrix Type: WM Result Type: TRG

Sample Date: 12/13/2014 3:06:00 PM Validation Level: 3

Lab Sample Name: 440-96605-1

Analyte	Fraction	CAS No	Result Value	RL	MDL	Result Units	Lab Qualifier	Validation Qualifier	Validation Notes
Gross Alpha Analytes	N	GROSSALPH	A2.53	3.00	1.75	pCi/L		J	С
Gross Beta Analytes	N	GROSSBETA	9.90	4.00	1.05	pCi/L			

Analysis Method E901.1

Sample Name Outfall_009_20141213_Comp Matrix Type: WM Result Type: TRG

Sample Date: 12/13/2014 3:06:00 PM Validation Level: 3

Lab Sample Name: 440-96605-1

Analyte	Fraction	CAS No	Result Value	RL	MDL	Result Units	Lab Qualifier	Validation Qualifier	Validation Notes
Cesium-137	N	10045-97-3	1.06	20.0	9.94	pCi/L	U	U	
Potassium-40	N	13966-00-2	-73.0		244	pCi/L	U	U	

Thursday, February 05, 2015 Page 2 of 4

Analysis Method E903.0

Sample Name Outfall_009_20141213_Comp Matrix Type: WM Result Type: TRG

Sample Date: 12/13/2014 3:06:00 PM Validation Level: 3

Lab Sample Name: 440-96605-1

Analyte Fraction CAS No Result RL**MDL** Result Lab Validation Validation Value Units Qualifier **Qualifier** Notes Radium-226 13982-63-3 0.284 1.00 0.281 pCi/L C

Analysis Method E904.0

Sample Name Outfall_009_20141213_Comp Matrix Type: WM Result Type: TRO

Sample Date: 12/13/2014 3:06:00 PM Validation Level: 3

Lab Sample Name: 440-96605-1

Analyte Fraction CAS No Result RL**MDL** Result Lab Validation Validation Value Units **Qualifier** Qualifier Notes Radium-228 15262-20-1 0.564 1.00 0.686 pCi/L U

Analysis Method E905.0

Sample Name Outfall_009_20141213_Comp Matrix Type: WM Result Type: TRG

Sample Date: 12/13/2014 3:06:00 PM Validation Level: 3

Lab Sample Name: 440-96605-1

Analyte Fraction CAS No Result RL**MDL** Result Lab Validation Validation Value Units **Qualifier** Qualifier Notes Strontium-90 10098-97-2 -0.175 3.00 1.14 pCi/L U

Analysis Method E906.0

Sample Name Outfall 009 20141213 Comp Matrix Type: WM Result Type: TRG

Sample Date: 12/13/2014 3:06:00 PM Validation Level: 3

Lab Sample Name: 440-96605-1

Fraction CAS No Analyte Result RL**MDL** Result Lab Validation Validation Value Units **Oualifier** Qualifier **Notes** 10028-17-8 Tritium 91.0 500 310 pCi/L U U

Analysis Method HASL-300 U Mod

Sample Name Outfall_009_20141213_Comp Matrix Type: WM Result Type: TRG

Sample Date: 12/13/2014 3:06:00 PM Validation Level: 3

Lab Sample Name: 440-96605-1

Result Analyte Fraction CAS No Result RL**MDL** Lab Validation Validation Value Units Qualifier Qualifier Notes Total Uranium Ν URANIUM 0.529 1.00 1.00 pCi/L UG U

Thursday, February 05, 2015 Page 3 of 4

Analysis Method SM2540D

Sample Name Outfall_009_20141213_Comp Matrix Type: WM Result Type: TRG

Sample Date: 12/13/2014 3:06:00 PM Validation Level: 3

Lab Sample Name: 440-96605-1

Analyte	Fraction	CAS No	Result Value	RL	MDL	Result Units	Lab Qualifier	Validation Qualifier	Validation Notes	
Total Suspended Solids (TSS)	N	TSS	78	5.0	2.5	mg/L		•	•	

Thursday, February 05, 2015 Page 4 of 4



DATA VALIDATION REPORT

Haley & Aldrich Boeing SSFL Stormwater

SAMPLE DELIVERY GROUP: 440-97027-1

Prepared by

MEC^X 12269 East Vassar Drive Aurora, CO 80014

I. INTRODUCTION

Task Order Title: Haley & Aldrich Boeing SSFL Stormwater

Contract Task Order: 1272.003H.01 001 Sample Delivery Group: 440-97027-1

Project Manager: K. Miller

Matrix: Water QC Level: IV

No. of Samples: 1
No. of Reanalyses/Dilutions: 0

Laboratory: TestAmerica Irvine

Table 1. Sample Identification

Sample Name	Lab Sample Name	Sub-Lab Sample Name	Matrix	Collection	Method
Outfall009_20141217_ Comp	440-97211-1	N/A	Water	12/17/2014 8:21:00 AM	E1613B, E200.8, E900, E901.1, E905.0, SM2540D

II. Sample Management

No anomalies were observed regarding sample management. A portion of the sample containers were received at TestAmerica-Irvine below the temperature limits of 4°C ±2°C, at 0.5 °C. As the sample was not noted to be frozen or damaged, no qualification was required. According to the case narrative for this SDG, the sample container was received on ice, intact and properly preserved. No COC transferring the samples to TestAmerica-St. Louis. The COC was appropriately signed and dated by field and laboratory personnel. The samples were transferred to TestAmerica-Irvine via courier. Custody seals were intact at the remaining laboratories.

Upon receipt at TestAmerica-Irvine, the laboratory prepared the radionuclide samples and a blank that accompanied the samples to TestAmerica-St. Louis.

Data Qualifier Reference Table

Qualifier	Organics	Inorganics
U	The analyte was analyzed for, but was not detected above the reported sample quantitation limit. The associated value is the quantitation limit or the estimated detection limit for dioxins or PCB congeners.	The material was analyzed for, but was not detected above the level of the associated value. The associated value is either the sample quantitation limit or the sample detection limit. The associated value is the sample detection limit or the quantitation limit for perchlorate only.
J	The analyte was positively identified; the associated numerical value is the approximate concentration of the analyte in the sample.	The analyte was positively identified; the associated numerical value is the approximate concentration of the analyte in the sample.
J+	Not applicable	The analyte was positively identified; the associated numerical value is the approximate concentration of the analyte in the sample, and may have a potential positive bias.
J-	Not applicable	The analyte was positively identified; the associated numerical value is the approximate concentration of the analyte in the sample, and may have a potential negative bias.
UJ	The analyte was not deemed above the reported sample quantitation limit. However, the reported quantitation limit is approximate and may or may not represent the actual limit of quantitation necessary to accurately and precisely measure the analyte in the sample.	The material was analyzed for, but was not detected. The associated value is an estimate and may be inaccurate or imprecise.
N	The analysis indicates the presence of an analyte for which there is presumptive evidence to make a "tentative identification."	Not applicable.

Qualifier	Organics	Inorganics
NJ	The analysis indicates the presence of an analyte that has been "tentatively identified" and the associated numerical value represents its approximate concentration.	Not applicable.
R	The data are unusable. The sample results are rejected due to serious deficiencies in the ability to analyze the sample and to meet quality control criteria. The presence or absence of the analyte cannot be verified.	The data are unusable. The sample results are rejected due to serious deficiencies in the ability to analyze the sample and to meet quality control criteria. The presence or absence of the analyte cannot be verified.

Project:

Qualification Code Reference Table

Qualifier	Organics	Inorganics
Н	Holding times were exceeded.	Holding times were exceeded.
S	Surrogate recovery was outside QC limits.	The sequence or number of standards used for the calibration was incorrect
С	Calibration %RSD or %D was noncompliant.	Correlation coefficient is <0.995.
R	Calibration RRF was <0.05.	%R for calibration is not within control limits.
В	Presumed contamination as indicated by the preparation (method) blank results.	Presumed contamination as indicated by the preparation (method) or calibration blank results.
L	Laboratory Blank Spike/Blank Spike Duplicate %R was not within control limits.	Laboratory Control Sample %R was not within control limits.
L1	LCS/LCSD RPD was outside control limits.	LSC/LSCD RPD was outside control limits.
Q	MS/MSD recovery was poor.	MS recovery was poor.
Q1	MS/MSD RPD was outside control limits.	MS/MSD RPD was outside control limits.
Е	Not applicable.	Duplicates showed poor agreement.
I	Internal standard performance was unsatisfactory.	ICP ICS results were unsatisfactory.
Α	Not applicable.	ICP Serial Dilution %D were not within control limits.
М	Tuning (BFB or DFTPP) was noncompliant.	ICPMS tune was not compliant.
Т	Presumed contamination as indicated by the trip blank results.	Not applicable.
+	False positive – reported compound was not present.	Not applicable.
-	False negative – compound was present but not reported.	Not applicable.
F	Presumed contamination as indicated by the FB or ER results.	Presumed contamination as indicated by the FB or ER results.
\$	Reported result or other information was incorrect.	Reported result or other information was incorrect.
?	TIC identity or reported retention time has been changed.	Not applicable.

Qualifier	Organics	Inorganics
D	The analysis with this flag should not be used because another more technically sound analysis is available.	The analysis with this flag should not be used because another more technically sound analysis is available.
Р	Instrument performance for pesticides was poor.	Post Digestion Spike recovery was not within control limits.
DNQ	The reported result is above the method detection limit but is less than the reporting limit.	The reported result is above the method detection limit but is less than the reporting limit.
* , *	Unusual problems found with the data that have been described in Section II, "Sample Management," or Section III, "Method Analyses." The number following the asterisk (*) will indicate the report section where a description of the problem can be found.	Unusual problems found with the data that have been described in Section II, "Sample Management," or Section III, "Method Analyses." The number following the asterisk (*) will indicate the report section where a description of the problem can be found.

Project:

III. Method Analyses

A. EPA METHOD 1613B—Dioxin/Furans

Reviewed By: L. Calvin

Date Reviewed: January 20, 2015

The sample listed in Table 1 for this analysis was validated based on the guidelines outlined in the MEC^{x} Data Validation Procedure for Dioxins and Furans (DVP-19, Rev. 0), USEPA Method 1613B, and the National Functional Guidelines Chlorinated Dioxin/Furan Data Review (2011).

- Holding Times: Extraction and analytical holding times were met. The water sample was extracted and analyzed within one year of collection.
- Instrument Performance: Instrument performance criteria were met. Following are findings associated with instrument performance.
 - o GC Column Performance: A Windows Defining Mix (WDM) containing the first and last eluting congeners of each descriptor and isomer specificity compounds was analyzed prior to the initial calibration sequence and at the beginning of each analytical sequence. The GC column performance in the calibrations was acceptable, with the height of the valley between the closely eluting isomers and 2,3,7,8-TCDD reported as less than 25%.
 - Mass Spectrometer Performance: The mass spectrometer performance was acceptable with the static resolving power greater than 10,000.
- Calibration: Calibration criteria were met.
 - o Initial Calibration: Initial calibration criteria were met. The initial calibration was acceptable with %RSDs ≤20% for the 15 native compounds (calibration by isotope dilution) and ≤35% for the two native and all labeled compounds (calibration by internal standard). The relative retention times and ion abundance ratios were within the Method 1613B control limits for all standards.
 - Continuing Calibration: Calibration verification (VER) consisted of a mid-level standard (CS3) analyzed at the beginning of the analytical sequence. The VER was acceptable with the concentrations within the acceptance criteria listed in Table 6 of EPA Method 1613B. The ion abundance ratios and relative retention times were within the method control limits.
- Blanks: The method blank had a detect below the reporting limit for OCDD at 0.00000202 µg/L. The sample concentration of OCDD exceeded 10× the method blank concentration and required no qualification. The method blank had no other detects above the estimated detection limit (EDL).

- Blank Spikes and Laboratory Control Samples: Recoveries were within the acceptance criteria listed in Table 6 of Method 1613B.
- Field QC Samples: Field QC samples were evaluated, and if necessary, qualified based on method blanks and other laboratory QC results affecting the usability of the field QC data. Any remaining detects were used to evaluate the associated site samples.
 Following are findings associated with field QC samples:
 - Field Blanks and Equipment Rinsates: This SDG had no identified field blank or equipment rinsate samples.
 - Field Duplicates: This SDG had no identified field duplicate samples.
- Internal Standards Performance: The labeled standard recoveries were within the acceptance criteria listed in Table 7 of Method 1613B.
- Compound Identification: Compound identification was verified. The laboratory analyzed for polychlorinated dioxins/furans by EPA Method 1613B. Isomer 2,3,7,8-TCDF was not detected in the initial analysis of the sample; therefore, confirmation analysis was not necessary.
- Compound Quantification and Reported Detection Limits: Compound quantitation was verified by recalculating any sample detects and a representative number of blank spike concentrations. The laboratory calculated and reported compound-specific detection limits. Any detects below the laboratory lower calibration level were qualified as estimated, "J." Any detects between the EDL and the reporting limit (RL) were qualified as estimated, "J," and coded with "DNQ," in order to comply with the NPDES permit. Nondetects are valid to the EDL.

The results for 1,2,3,4,7,8-HxCDF, 1,2,3,6,7,8-HxCDF, and 1,2,3,7,8-PeCDF reported as EMPCs were qualified as estimated nondetects, "UJ," at the level of the EMPC. Totals HpCDF, HxCDF, PeCDD, PeCDF, and TCDF containing one or more EMPC peaks were qualified as estimated, "J."

B. EPA METHOD 200.8—Metals

Reviewed By: M. Cherny

Date Reviewed: January 19, 2015

The sample listed in Table 1 for this analysis was validated based on the guidelines outlined in the MEC^{\times} Data Validation Procedure for Metals (DVP-5, Rev. 0 and DVP-21, Rev. 0), EPA Method 200.8 and the National Functional Guidelines for Inorganic Data Review (2014).

Holding Times: The analytical holding time, six months, was met.

- Calibration: The initial and continuing calibration recoveries were within 90-110% and the CRI recoveries were within the control limits of 70-130%.
- Blanks: Total recoverable copper was detected in the method blank but not at sufficient concentration to qualify the site sample. Method blanks and CCBs had no other detects.
- Interference Check Samples: Recoveries were within 80-120%. Total recoverable and dissolved copper were reported in the ICSA at 1.68 μg/L and 1.64 μg/L; therefore copper detected in the site sample was qualified as estimated with high bias, "J+". There were no other detects in the ICSA above the certified impurity levels.
- Blank Spikes and Laboratory Control Samples: Recoveries were within the method control limits of 85-115% and the ICP MS RPDs were ≤20%.
- Laboratory Duplicates: No laboratory duplicate analyses were performed on the sample in this SDG.
- Matrix Spike/Matrix Spike Duplicate: MS/MSD analyses were not performed on the sample in this SDG. Method accuracy and precision were evaluated based upon laboratory spike results.
- Serial Dilution: No serial dilution analyses were performed on the sample in this SDG.
- Sample Result Verification: Calculations were verified and the sample results reported on the sample result summary were verified against the raw data. No transcription errors or calculation errors were noted. When the sample results were qualified and the reviewer was able to clearly determine bias, detected results were qualified as either "J+" or "J-"; otherwise, bias was not indicated in the qualification. Any detects between the method detection limit and the reporting limit were qualified as estimated, "J," and coded with "DNQ," in order to comply with the NPDES permit. Reported nondetects are valid to the MDL.
- Field QC Samples: Field QC samples were evaluated, and if necessary, qualified based on method blanks and other laboratory QC results affecting the usability of the field QC data. Any remaining detects were used to evaluate the associated site samples.
 Following are findings associated with field QC samples:
 - Field Blanks and Equipment Rinsates: This SDG had no identified field blank or equipment rinsate samples.
 - Field Duplicates: There were no field duplicate samples identified for this SDG.

C. VARIOUS EPA METHODS — Radionuclides

Reviewed By: P. Meeks

Date Reviewed: January 19, 2015

The sample listed in Table 1 for these analyses was validated based on the guidelines outlined in the *EPA Methods 900.0, 901.1, 903.0, 904.0, 905.0, and 906.0, HASL-300,* and the *National Functional Guidelines for Inorganic Data Review* (2014).

- Holding Times: The tritium sample was analyzed within 180 days of collection. Aliquots for the remaining analytes were preserved within the five-day holding time.
- Calibration: The laboratory calibration information included the standard certificates and applicable preparation/dilutions logs for NIST-traceability.

The gross alpha and radium-226 detector efficiencies were less than 20%; therefore, gross alpha and radium-226 in the sample was qualified as estimated, "J," for detects and, "UJ," for nondetects. The remaining detector efficiencies were greater than 20%.

All initial and annual calibration verifications were acceptable with mean recoveries within 90-110%. All carrier recoveries were within 40-110%. The gamma spectroscopy analytes were determined at the maximum photopeak energy.

- Blanks: There were no analytes detected in the method blanks or the blank prepared by TestAmerica-Irvine.
- Blank Spikes and Laboratory Control Samples: The recoveries were within laboratoryestablished control limits.
- Laboratory Duplicates: There were no laboratory duplicate analyses performed on the sample in this SDG.
- Matrix Spike/Matrix Spike Duplicate: No matrix spike analyses were performed on the sample in this SDG. Method accuracy was evaluated based on LCS results.
- Sample Result Verification: An EPA Level IV review was performed for the sample in this
 data package. The sample results and MDCs reported on the sample result form were
 verified against the raw data and no calculation or transcription errors were noted. Any
 detects between the MDC and the reporting limit (RL) were qualified as estimated, "J,"
 and coded with "DNQ," in order to comply with the NPDES permit. Reported nondetects
 are valid to the MDC.
- Field QC Samples: Field QC samples were evaluated, and if necessary, qualified based on method blanks and other laboratory QC results affecting the usability of the field QC data. Any remaining detects were used to evaluate the associated site samples.
 Following are findings associated with field QC samples:

- Field Blanks and Equipment Rinsates: This SDG had no identified field blank or equipment rinsate samples.
- Field Duplicates: There were no field duplicate samples identified for this SDG.

D. EPA METHOD 2540D—Total Suspended Solids

Reviewed By: M. Cherny

Date Reviewed: January 19, 2015

The sample listed in Table 1 for this analysis was validated based on the guidelines outlined in the Standard Method for the Examination of Water and Wastewater Method 2540D, and the National Functional Guidelines for Inorganic Data Review (2014).

- Holding Times: The analytical holding time, seven days, was met.
- Calibration: The daily calibration log was acceptable.
- Blanks: The method blank had no detects.
- Blank Spikes and Laboratory Control Samples: The recovery was within the method control limits of 85-115%.
- Laboratory Duplicates: No laboratory duplicate analyses were performed on the sample in this SDG.
- Matrix Spike/Matrix Spike Duplicate: MS/MSD analyses are not applicable to this method.
- Sample Result Verification: Calculations were verified and the sample results reported on the sample result summary were verified against the raw data. No transcription errors or calculation errors were noted. When the sample results were qualified and the reviewer was able to clearly determine bias, detected results were qualified as either "J+" or "J-," otherwise, bias was not indicated in the qualification. Any detects between the method detection limit and the reporting limit were qualified as estimated, "J," and coded with "DNQ," in order to comply with the NPDES permit. Reported nondetects are valid to the MDL.
- Field QC Samples: Field QC samples were evaluated, and if necessary, qualified based on method blanks and other laboratory QC results affecting the usability of the field QC data. Any remaining detects were used to evaluate the associated site samples.
 Following are findings associated with field QC samples:
 - Field Blanks and Equipment Rinsates: This SDG had no identified field blank or equipment rinsate samples.

o Field Duplicates: There were no field duplicate samples identified for this SDG.

Project:

11 Revision 1

Validated Sample Result Forms: 440970271

Analysis Method E1613B

Sample Name Outfall009_20141217_Comp Matrix Type: WM Result Type: TRG

Sample Date: 12/17/2014 8:21:00 AM Validation Level: 3

Lab Sample Name: 440-97211-1

Analyte	Fraction	CAS No	Result Value	RL	MDL	Result Units	Lab Qualifier	Validation Qualifier	Validation Notes
1,2,3,4,6,7,8,9- Octachlorodibenzofuran (OCDF)	N	39001-02-0	0.0000593	0.000100	0.00000111	ug/L	J	J	DNQ
1,2,3,4,6,7,8,9-Octachlorodibenzo- dioxin (OCDD)	p- N	3268-87-9	0.00198	0.000100	0.00000248	ug/L	В		
1,2,3,4,6,7,8- Heptachlorodibenzofuran (HpCDF	N)	67562-39-4	0.0000234	0.0000502	0.000000820	ug/L	J	J	DNQ
1,2,3,4,6,7,8-Heptachlorodibenzo-p dioxin (HpCDD))- N	35822-46-9	0.000146	0.0000502	0.00000170	ug/L			
1,2,3,4,7,8,9- Heptachlorodibenzofuran (HpCDF)	N)	55673-89-7		0.0000502	0.00000144	ug/L	U	U	
1,2,3,4,7,8-Hexachlorodibenzofura (HxCDF)	n N	70648-26-9	0.00000164	0.0000502	0.000000670	ug/L	QΊ	UJ	*III
1,2,3,4,7,8-Hexachlorodibenzo-p- dioxin (HxCDD)	N	39227-28-6		0.0000502	0.00000101	ug/L	U	U	
1,2,3,6,7,8-Hexachlorodibenzofura (HxCDF)	n N	57117-44-9	0.00000466	0.0000502	0.000000650	ug/L	QJ	UJ	*III
1,2,3,6,7,8-Hexachlorodibenzo-p- dioxin (HxCDD)	N	57653-85-7	0.00000846	0.0000502	0.000000930	ug/L	J	J	DNQ
1,2,3,7,8,9-Hexachlorodibenzofura (HxCDF)	n N	72918-21-9		0.0000502	0.000000980	ug/L	U	U	
1,2,3,7,8,9-Hexachlorodibenzo-p- dioxin (HxCDD)	N	19408-74-3	0.00000610	0.0000502	0.000000900	ug/L	J	J	DNQ
1,2,3,7,8-Pentachlorodibenzofuran (PeCDF)	N	57117-41-6		0.0000502	0.000000830	ug/L	U	U	
1,2,3,7,8-Pentachlorodibenzo-p- dioxin (PeCDD)	N	40321-76-4	0.00000161	0.0000502	0.00000117	ug/L	QJ	UJ	*III
2,3,4,6,7,8-Hexachlorodibenzofura (HxCDF)	n N	60851-34-5		0.0000502	0.000000650	ug/L	U	U	
2,3,4,7,8-Pentachlorodibenzofuran (PeCDF)	N	57117-31-4		0.0000502	0.000000740	ug/L	U	U	
2,3,7,8-Tetrachlorodibenzofuran (TCDF)	N	51207-31-9		0.0000100	0.00000148	ug/L	U	U	
2,3,7,8-Tetrachlorodibenzo-p-dioxi (TCDD)	n N	1746-01-6		0.0000100	0.00000208	ug/L	U	U	
Total Heptachlorodibenzofuran (HpCDF)	N	38998-75-3	0.0000699	0.0000502	0.000000820	ug/L	QJ	J	DNQ, *III
Total Heptachlorodibenzo-p-dioxin (HpCDD)	N	37871-00-4	0.000360	0.0000502	0.00000170	ug/L			
Total Hexachlorodibenzofuran (HxCDF)	N	55684-94-1	0.0000949	0.0000502	0.000000650	ug/L	JQ	J	DNQ, *III
Total Hexachlorodibenzo-p-dioxin (HxCDD)	N	34465-46-8	0.0000421	0.0000502	0.000000900	ug/L	J	J	DNQ

Thursday, February 05, 2015 Page 1 of 4

Analysis Method	E16	13B							
Total Pentachlorodibenzofuran (PeCDF)	N	30402-15-4	0.0000195	0.0000502	0.000000740	ug/L	QJ	J	DNQ, *III
Total Pentachlorodibenzo-p-dioxin (PeCDD)	N	36088-22-9	0.00000478	0.0000502	0.00000117	ug/L	QJ	J	DNQ, *III
Total Tetrachlorodibenzofuran (TCDF)	N	55722-27-5	0.00000954	0.0000100	0.00000148	ug/L	JQ	J	DNQ, *III
Total Tetrachlorodibenzo-p-dioxin (TCDD)	N	41903-57-5		0.0000100	0.00000208	ug/L	U	U	

Analysis Method E200.8

Sample Name Outfall009_20141217_Comp Matrix Type: WM Result Type: TRG

Sample Date: 12/17/2014 8:21:00 AM Validation Level: 3

Lab Sample Name: 440-97211-1

Analyte	Fraction	CAS No	Result Value	RL	MDL	Result Units	Lab Qualifier	Validation Qualifier	Validation Notes
Antimony	N	7440-36-0	0.83	2.0	0.50	ug/L	J,DX	J	DNQ
Antimony	D	7440-36-0	0.54	2.0	0.50	ug/L	J,DXQP	J	DNQ
Cadmium	D	7440-43-9		1.0	0.25	ug/L	UQP	U	
Cadmium	N	7440-43-9		1.0	0.25	ug/L	U	U	
Copper	N	7440-50-8	8.8	2.0	0.50	ug/L	MB	J+	I
Copper	D	7440-50-8	4.4	2.0	0.50	ug/L	QP	J+	I
Lead	N	7439-92-1	13	1.0	0.50	ug/L			
Lead	D	7439-92-1	1.3	1.0	0.50	ug/L	QP		
Thallium	D	7440-28-0		1.0	0.50	ug/L	UQP	U	
Thallium	N	7440-28-0		1.0	0.50	ug/L	U	U	

Analysis Method E900

Sample Name Outfall009_20141217_Comp Matrix Type: WM Result Type: TRG

Sample Date: 12/17/2014 8:21:00 AM Validation Level: 3

Lab Sample Name: 440-97211-1

Analyte	Fraction	CAS No	Result Value	RL	MDL	Result Units	Lab Qualifier	Validation Qualifier	Validation Notes
Gross Alpha Analytes	N	GROSSALPH	A5.82	3.00	1.48	pCi/L		J	С
Gross Beta Analytes	N	GROSSBETA	6.73	4.00	1.02	pCi/L			

Analysis Method E901.1

Sample Name Outfall009_20141217_Comp Matrix Type: WM Result Type: TRG

Sample Date: 12/17/2014 8:21:00 AM Validation Level: 3

Lab Sample Name: 440-97211-1

Analyte	Fraction	CAS No	Result Value	RL	MDL	Result Units	Lab Qualifier	Validation Qualifier	Validation Notes
Cesium-137	N	10045-97-3	0.000	20.0	16.0	pCi/L	U	U	_
Potassium-40	N	13966-00-2	2.92		170	pCi/L	U	U	

Thursday, February 05, 2015 Page 2 of 4

Analysis Method E903.0

Sample Name Outfall009_20141217_Comp Matrix Type: WM Result Type: TRG

Sample Date: 12/17/2014 8:21:00 AM Validation Level: 3

Lab Sample Name: 440-97211-1

Analyte Fraction CAS No Result RL**MDL** Result Lab Validation Validation Value Units Qualifier **Qualifier** Notes Radium-226 13982-63-3 0.0774 1.00 0.229 pCi/L UJ

Analysis Method E904.0

Sample Name Outfall009_20141217_Comp Matrix Type: WM Result Type: TRG

Sample Date: 12/17/2014 8:21:00 AM Validation Level: 3

Lab Sample Name: 440-97211-1

Analyte Fraction CAS No Result RL**MDL** Result Lab Validation Validation Value Units **Qualifier** Qualifier Notes Radium-228 15262-20-1 0.539 1.00 0.814 pCi/L U

Analysis Method E905.0

Sample Name Outfall009_20141217_Comp Matrix Type: WM Result Type: TRG

Sample Date: 12/17/2014 8:21:00 AM Validation Level: 3

Lab Sample Name: 440-97211-1

Analyte Fraction CAS No Result RL**MDL** Result Lab Validation Validation Value Units **Oualifier** Qualifier Notes Strontium-90 10098-97-2 -0.192 3.00 1.14 pCi/L U

Analysis Method E906.0

Sample Name Outfall009 20141217 Comp Matrix Type: WM Result Type: TRG

Sample Date: 12/17/2014 8:21:00 AM Validation Level: 3

Lab Sample Name: 440-97211-1

Fraction CAS No Analyte Result RL**MDL** Result Lab Validation Validation Value Units **Oualifier** Qualifier **Notes** 10028-17-8 U Tritium -15.8 500 346 pCi/L

Analysis Method HASL-300 U Mod

Sample Name Outfall009_20141217_Comp Matrix Type: WM Result Type: TRG

Sample Date: 12/17/2014 8:21:00 AM Validation Level: 3

Lab Sample Name: 440-97211-1

Fraction CAS No Result Analyte Result RL**MDL** Lab Validation Validation Value Units Qualifier Qualifier Notes Total Uranium DNQ Ν URANIUM 0.551 1.00 0.405 pCi/L

Thursday, February 05, 2015 Page 3 of 4

Analysis Method SM2540D

Sample Name Outfall009_20141217_Comp Matrix Type: WM Result Type: TRG

Sample Date: 12/17/2014 8:21:00 AM Validation Level: 3

Lab Sample Name: 440-97211-1

Analyte	Fraction	CAS No	Result Value	RL	MDL	Result Units	Lab Qualifier	 Validation Notes
Total Suspended Solids (TSS)	N	TSS	78	5.0	2.5	mg/L		

Thursday, February 05, 2015 Page 4 of 4



DATA VALIDATION REPORT

Haley & Aldrich Boeing SSFL Stormwater

SAMPLE DELIVERY GROUP: 440-71553-1

Prepared by

MEC^X 12269 East Vassar Drive Aurora, CO 80014

I. INTRODUCTION

Task Order Title: Haley & Aldrich Boeing SSFL Stormwater

Contract Task Order: 1272.003H.01 001 Sample Delivery Group: 440-71553-1

Project Manager: K. Miller

Matrix: Water QC Level: IV Samples: 2

No. of Samples: 2 No. of Reanalyses/Dilutions: 0

Laboratory: TestAmerica Irvine

Table 1. Sample Identification

Sample Name	Lab Sample Name	Sub-Lab Sample Name	Matrix	Collection	Method
Outfall010_2014 0228_Grab	440-71553-1	N/A	Water	2/28/2014 12:00:00 PM	E1613B, E1664, E200.7, E200.8, E218.6, E245.1, E300, E314.0, E525.2, E608, E624, E625, E900, E901.1, E903.0, E904.0, E905.0, E906.0, HASL-300 U Mod, SM2540C, SM2540D, SM4500-CN-E, SM4500F-C, SM9221E, SM9221F
TB3-20140228	440-71553-2	N/A	Water	2/28/2014 12:00:00 PM	E624

II. Sample Management

No anomalies were observed regarding sample management. The sample in this SDG was received at the laboratory on ice. The sample was transported directly from the field via courier and was received within the temperature limits of 4°C ±2°C. According to the laboratory sample receipt log for this SDG, the sample containers were received intact and properly preserved, as applicable. The COC was appropriately signed and dated by field and laboratory personnel. Custody seal were not utilized to transfer the sample to TestAmerica-St. Louis.

A revised COC was provided in the data package noting the sample IDs listed on pages 1 and 2 should be changed to Outfall010_20140228_Grab.

1

Data Qualifier Reference Table

Qualifie	r Organics	Inorganics
U	The analyte was analyzed for, but was not detected above the reported sample quantitation limit. The associated value is the quantitation limit or the estimated detection limit for dioxins or PCB congeners.	The material was analyzed for, but was not detected above the level of the associated value. The associated value is either the sample quantitation limit or the sample detection limit. The associated value is the sample detection limit or the quantitation limit for perchlorate only.
J	The analyte was positively identified; the associated numerical value is the approximate concentration of the analyte in the sample.	The associated value is an estimated quantity.
N	The analysis indicates the presence of an analyte for which there is presumptive evidence to make a "tentative identification."	Not applicable.
NJ	The analysis indicates the presence of an analyte that has been "tentatively identified" and the associated numerical value represents its approximate concentration.	Not applicable.
UJ	The analyte was not deemed above the reported sample quantitation limit. However, the reported quantitation limit is approximate and may or may not represent the actual limit of quantitation necessary to accurately and precisely measure the analyte in the sample.	The material was analyzed for, but was not detected. The associated value is an estimate and may be inaccurate or imprecise.
R	The data are unusable. The sample results are rejected due to serious deficiencies in the ability to analyze the sample and to meet quality control criteria. The presence or absence of the analyte cannot be verified.	The data are unusable. The sample results are rejected due to serious deficiencies in the ability to analyze the sample and to meet quality control criteria. The presence or absence of the analyte cannot be verified.

Qualification Code Reference Table

Project:

Qualifier	Organics	Inorganics
Н	Holding times were exceeded.	Holding times were exceeded.
S	Surrogate recovery was outside QC limits.	The sequence or number of standards used for the calibration was incorrect
С	Calibration %RSD or %D was noncompliant.	Correlation coefficient is <0.995.
R	Calibration RRF was <0.05.	%R for calibration is not within control limits.
В	Presumed contamination as indicated by the preparation (method) blank results.	Presumed contamination as indicated by the preparation (method) or calibration blank results.
L	Laboratory Blank Spike/Blank Spike Duplicate %R was not within control limits.	Laboratory Control Sample %R was not within control limits.
Q	MS/MSD recovery was poor or RPD high.	MS recovery was poor.
E	Not applicable.	Duplicates showed poor agreement.
I	Internal standard performance was unsatisfactory.	ICP ICS results were unsatisfactory.
Α	Not applicable.	ICP Serial Dilution %D were not within control limits.
M	Tuning (BFB or DFTPP) was noncompliant.	Not applicable.
Т	Presumed contamination as indicated by the trip blank results.	Not applicable.
+	False positive – reported compound was not present.	Not applicable.
-	False negative – compound was present but not reported.	Not applicable.
F	Presumed contamination as indicated by the FB or ER results.	Presumed contamination as indicated by the FB or ER results.
\$	Reported result or other information was incorrect.	Reported result or other information was incorrect.
?	TIC identity or reported retention time has been changed.	Not applicable.

Qualification Code Reference Table Cont.

D	The analysis with this flag should not be used because another more technically sound analysis is available.	The analysis with this flag should not be used because another more technically sound analysis is available.
Р	Instrument performance for pesticides was poor.	Post Digestion Spike recovery was not within control limits.
DNQ	The reported result is above the method detection limit but is less than the reporting limit.	The reported result is above the method detection limit but is less than the reporting limit.
* , *	Unusual problems found with the data that have been described in Section II, "Sample Management," or Section III, "Method Analyses." The number following the asterisk (*) will indicate the report section where a description of the problem can be found.	Unusual problems found with the data that have been described in Section II, "Sample Management," or Section III, "Method Analyses." The number following the asterisk (*) will indicate the report section where a description of the problem can be found.

III. Method Analyses

A. EPA METHOD 1613—Dioxin/Furans

Reviewed By: L. Calvin Date Reviewed: April 2, 2014

The sample listed in Table 1 for this analysis was validated based on the guidelines outlined in the MEC^{\times} Data Validation Procedure for Dioxins and Furans (DVP-19, Rev. 0), USEPA Method 1613B, and the National Functional Guidelines Chlorinated Dioxin/Furan Data Review (2011).

- Holding Times: Extraction and analytical holding times were met. The water sample was extracted and analyzed within one year of collection.
- Instrument Performance: Instrument performance criteria were met. Following are findings associated with instrument performance.
 - o GC Column Performance: A Windows Defining Mix (WDM) containing the first and last eluting congeners of each descriptor and isomer specificity compounds was analyzed prior to the initial calibration sequence and at the beginning of each analytical sequence. The GC column performance in the calibrations was acceptable, with the height of the valley between the closely eluting isomers and 2,3,7,8-TCDD reported as less than 25%.
 - Mass Spectrometer Performance: The mass spectrometer performance was acceptable with the static resolving power greater than 10,000.
- Calibration: Calibration criteria were met.
 - o Initial Calibration: Initial calibration criteria were met. The initial calibration was acceptable with %RSDs ≤20% for the 15 native compounds (calibration by isotope dilution) and ≤35% for the two native and all labeled compounds (calibration by internal standard). The relative retention times and ion abundance ratios were within the Method 1613B control limits for all standards.
 - Continuing Calibration: Calibration verification (VER) consisted of a mid-level standard (CS3) analyzed at the beginning of the analytical sequence. The VER was acceptable with the concentrations within the acceptance criteria listed in Table 6 of EPA Method 1613B. The ion abundance ratios and relative retention times were within the method control limits.
- Blanks: The method blank had a detect below the reporting limit for OCDD at 0.0000072 µg/L; however, the concentration of OCDD in the associated sample significantly exceeded the method blank concentration and required no qualification. The method blank had no other detects above the estimated detection limit (EDL).

5 Revision 1

- Blank Spikes and Laboratory Control Samples: Recoveries were within the acceptance criteria listed in Table 6 of Method 1613B.
- Field QC Samples: Field QC samples were evaluated, and if necessary, qualified based on method blanks and other laboratory QC results affecting the usability of the field QC data. Any remaining detects were used to evaluate the associated site samples.
 Following are findings associated with field QC samples:
 - Field Blanks and Equipment Rinsates: This SDG had no identified field blank or equipment rinsate samples.
 - Field Duplicates: This SDG had no identified field duplicate samples.
- Internal Standards Performance: The labeled standard recoveries were within the acceptance criteria listed in Table 7 of Method 1613B. As 2,3,7,8-TCDF was not detected in the sample, confirmation analysis was unnecessary.
- Compound Identification: Compound identification was verified. The laboratory analyzed for polychlorinated dioxins/furans by EPA Method 1613B.
- Compound Quantification and Reported Detection Limits: Compound quantitation was verified by recalculating any sample detects and a representative number of blank spike concentrations. The laboratory calculated and reported compound-specific detection limits. Any detects below the laboratory lower calibration level were qualified as estimated, "J." Any detects between the EDL and the reporting limit (RL) were qualified as estimated, "J," and coded with "DNQ," in order to comply with the NPDES permit. Nondetects are valid to the EDL.

Totals HxCDD and HxCDF were flagged by the laboratory as containing one or more EMPC peaks. The results for both totals were qualified as estimated, "J."

B. EPA METHODS 200.7, 200.8, and 245.1—Metals and Mercury

Reviewed By: P. Meeks Date Reviewed: April 1, 2014

The sample listed in Table 1 for these analyses was validated based on the guidelines outlined in the MEC^X Data Validation Procedure for Metals (DVP-5, Rev. 0 and DVP-21, Rev. 0), EPA Methods 200.7, 200.8, 245.1, Standard Methods for the Examination of Water and Wastewater Method (2012) 2340B, and the National Functional Guidelines for Inorganic Data Review (2010).

 Holding Times: Analytical holding times, six months for ICP and ICP-MS metals and 28 days for mercury, were met.

- Tuning: The mass calibration and resolution checks criteria were met. All tuning solution %RSDs were ≤5%, and all masses of interest were calibrated to ≤ 0.1 amu and ≤0.9 amu at 10% peak height.
- Calibration: Calibration criteria were met. Mercury initial calibration r² values were ≥0.995 and all initial and continuing calibration recoveries were within 90-110% for the ICP and ICP-MS metals and 85-115% for mercury. The mercury CRA associated with the dissolved analysis was recovered at 67%; therefore, nondetected dissolved mercury in the sample was qualified as estimated, "UJ." The remaining CRDL/CRI recoveries were within the control limits of 70-130%.
- Blanks: Dissolved zinc was detected in the method blank at 16.4 µg/L; therefore, dissolved zinc in the sample was qualified as nondetected, "U," at the level of contamination. Dissolved hardness was also detected in the method blank, but not at sufficient concentration to qualify the site sample. Method blanks and CCBs had no other detects.
- Interference Check Samples: Recoveries were within 80-120%. There were negative results and detects for some unspiked analytes in the ICSAs; however, as the sample concentrations of the interferents were significantly lower than the interferent ICSA concentrations, the sample was not assessed for matrix interference.
- Blank Spikes and Laboratory Control Samples: Recoveries were within laboratoryestablished QC limits.
- Laboratory Duplicates: No laboratory duplicate analyses were performed on the sample in this SDG.
- Matrix Spike/Matrix Spike Duplicate: MS/MSD analyses were performed on the sample in this SDG for all total analytes and the dissolved 200.8 analytes. Results were not assessed when the native concentration was more than 4× the spike amount. Recoveries and RPDs were within laboratory-established QC limits.
- Serial Dilution: No serial dilution analyses were performed on the sample in this SDG.
- Internal Standards Performance: All sample internal standard intensities were within 30-120% of the internal standard intensities measured in the initial calibration.
- Sample Result Verification: Calculations were verified and the sample results reported on the sample result summary were verified against the raw data. No transcription errors or calculation errors were noted. When the sample results were qualified and the reviewer was able to clearly determine bias, detected results were qualified as either "J+" or "J-"; otherwise, bias was not indicated in the qualification. Any detects between the method detection limit and the reporting limit were qualified as estimated, "J," and coded with "DNQ," in order to comply with the NPDES permit. Reported nondetects are valid to the MDL.

- Field QC Samples: Field QC samples were evaluated, and if necessary, qualified based on method blanks and other laboratory QC results affecting the usability of the field QC data. Any remaining detects were used to evaluate the associated site samples. Following are findings associated with field QC samples:
 - Field Blanks and Equipment Rinsates: This SDG had no identified field blank or equipment rinsate samples.
 - Field Duplicates: There were no field duplicate samples identified for this SDG.

C. EPA METHOD 625 (Low Level)—Semivolatile Organic Compounds (SVOCs)

Reviewed By: L. Calvin

Date Reviewed: April 2, 2014

The sample listed in Table 1 for this analysis was validated based on the guidelines outlined in the MEC^{\times} Data Validation Procedure for Semivolatile Organics (DVP-3, Rev. 0), EPA Method 8270C, and the National Functional Guidelines for Organic Data Review (2008).

- Holding Times: Extraction and analytical holding times were met. The unpreserved water sample was extracted within seven days of collection and analyzed within 40 days of extraction.
- GC/MS Tuning: The DFTPP met the method ion abundance criteria. The sample was analyzed within 12 hours of the DFTPP injection time.
- Calibration: Initial calibration average RRFs were ≥0.05. The initial calibration %RSDs were ≤35% or r² values ≥0.990. ICV and CCV RRFs were ≥0.05, and %Ds were ≤20%.
- Blanks: The method blank had a detect below the reporting limit for benzoic acid at 2.36(J) µg/L. Benzoic acid was detected in the sample at a concentration greater than five times the method blank concentration and required no qualification. The method blank had no other target compound detects above the MDL.
- Blank Spikes and Laboratory Control Samples: Recoveries were within laboratoryestablished control limits. The RPD for 3,3'-dichlorobenzidine exceeded the control limit of ≤25%, at 32%; however, as recoveries were acceptable and 3,3'-dichlorobenzidine was not detected in the associated sample, no qualification was necessary. Remaining RPDs were within the laboratory-established control limit.
- Surrogate Recovery: Surrogate recoveries were within laboratory-established control limits.

- Matrix Spike/Matrix Spike Duplicate: MS/MSD analyses were not performed on the sample from this SDG. Evaluation of method accuracy and precision was based on LCS/LCSD results.
- Field QC Samples: Field QC samples were evaluated, and if necessary, qualified based on method blanks and other laboratory QC results affecting the usability of the field QC data. Any remaining detects were used to evaluate the associated site samples. Following are findings associated with field QC samples:
 - Field Blanks and Equipment Rinsates: This SDG had no identified field blank or equipment rinsate samples.
 - Field Duplicates: This SDG had no identified field duplicate samples.
- Internal Standards Performance: The internal standard area counts and retention times were within the control limits of -50%/+100% for internal standard areas and ±30 seconds for retention times established by the continuing calibration standards.
- Compound Identification: Compound identification was verified. The laboratory analyzed semivolatile target compounds by Method 625. Review of the sample chromatogram, retention times, and spectra indicated no problems with target compound identification.
- Compound Quantification and Reported Detection Limits: Compound quantification was verified. The reporting limits were supported by the low point of the initial calibration and the laboratory MDLs. Any result reported between the MDL and the reporting limit was qualified as estimated, "J," and coded with "DNQ," in order to comply with the NPDES permit. Reported nondetects are valid to the reporting limit. Benzoic acid was reported from a 10× dilution in order to report the result within linear range of the calibration. Remaining results were reported from the undiluted analysis.
- Tentatively Identified Compounds: TICs were not reported by the laboratory for this SDG.
- System Performance: Review of the raw data indicated no problems with system performance.

D. EPA METHOD 314.0—Perchlorate

Reviewed By: P. Meeks Date Reviewed: April 4, 2014

The sample listed in Table 1 for this analysis was validated based on the guidelines outlined in the MEC^{\times} Data Validation Procedure for Metals (DVP-20, Rev. 0), EPA Method 314.0, and the National Functional Guidelines for Inorganic Data Review (2010).

Holding Times: The analytical holding time, 28 days, was met.

- Calibration: Calibration criteria were met. The initial calibration r² value was ≥0.995 and the ICV recovery was within 90-110%. The CCV recoveries were within the method control limits of 85-115%. The IPC recovery was within the method control limit of 80-120%. The ICCS recovery was within the method control limit of 75-125%
- Blanks: Method blanks and CCBs had no detects.
- Blank Spikes and Laboratory Control Samples: The recovery was within the method control limits of 85-115%.
- Laboratory Duplicates: No laboratory duplicate analyses were performed on the sample in this SDG.
- Matrix Spike/Matrix Spike Duplicate: No MS/MSD analyses were performed on the sample in this SDG. Method accuracy was evaluated based on LCS results.
- Sample Result Verification: Calculations were verified and the sample results reported on the sample result summary were verified against the raw data. No transcription errors or calculation errors were noted. When the sample results were qualified and the reviewer was able to clearly determine bias, detected results were qualified as either "J+" or "J-"; otherwise, bias was not indicated in the qualification. Any detects between the method detection limit and the reporting limit were qualified as estimated, "J," and coded with "DNQ," in order to comply with the NPDES permit. Reported nondetects are valid to the MDL.
- Field QC Samples: Field QC samples were evaluated, and if necessary, qualified based on method blanks and other laboratory QC results affecting the usability of the field QC data. Any remaining detects were used to evaluate the associated site samples. Following are findings associated with field QC samples:
 - Field Blanks and Equipment Rinsates: This SDG had no identified field blank or equipment rinsate samples.
 - Field Duplicates: There were no field duplicate samples identified for this SDG.

E. EPA METHOD 608 (Low Level)—Pesticides and PCBs

Reviewed By: P. Meeks Date Reviewed: April 1, 2014

The sample listed in Table 1 for this analysis was validated based on the guidelines outlined in the MEC^{\times} Data Validation Procedure for Organochlorine Pesticides/PCBs by GC (DVP-4, Rev. 0), EPA Method 608, and the National Functional Guidelines for Organic Data Review (2008).

- Holding Times: Extraction and analytical holding times were met. The sample was extracted within seven days of collection and analyzed within 40 days of extraction.
- Calibration: The initial calibrations had %RSDs of ≤10% or r² of ≥0.990 on both analytical columns.

The closing pesticide CCV had an individual chlordane peak with a %D of 15.6%; however, as this was associated with a high recovery, no qualification was applied. In the same CCV, a chlordane peak was reported as not found. The reviewer checked the chromatogram and noted the peak was present and approximately the same size as the acceptable opening CCV; therefore, no qualification was applied.

The PCB ICV had an individual Aroclor-1016 peak with a %D of 17.9% and the opening CCV had an individual Aroclor-1016 peak with a %D of 15.1%; however, as these were associated with high recoveries, no qualification was applied.

The ICVs and remaining CCVs had %Ds within the QC limit of ≤15%. As there were no primary column detects to confirm, secondary column CCVs were not assessed. The breakdown totals for endrin and 4,4'-DDT were ≤15%.

- Blanks: The method blanks had no confirmed target compounds detected.
- Blank Spikes and Laboratory Control Samples: Recoveries and RPDs were within the laboratory-established QC limits. Chlordane and toxaphene were not spiked in the pesticide LCS/LCSD.
- Surrogate Recovery: Recoveries were within the laboratory-established QC limits.
- Matrix Spike/Matrix Spike Duplicate: MS/MSD analyses were not performed on the sample from this SDG. Evaluation of method accuracy and precision was based on the LCS/LCSD results.
- Field QC Samples: Field QC samples were evaluated, and if necessary, qualified based on method blanks and other laboratory QC results affecting the usability of the field QC data. Any remaining detects were used to evaluate the associated site samples.
 Following are findings associated with field QC samples:
 - Field Blanks and Equipment Rinsates: This SDG had no identified field blank or equipment rinsate samples.
 - Field Duplicates: This SDG had no identified field duplicate samples.
- Compound Identification: Compound identification was verified. Review of the sample chromatograms and retention times indicated no problems with target compound identification. The laboratory analyzed for select pesticides and PCB Aroclors by Method 608.

 Compound Quantification and Reported Detection Limits: Compound quantification was verified. The reporting limits were supported by the low point of the initial calibration and the laboratory MDLs. Any result reported between the MDL and the reporting limit was qualified as estimated, "J," and coded with "DNQ" in order to comply with the NPDES permit. Any reported nondetect is valid to the reporting limit.

F. EPA METHOD 525.2—Diazinon and Chlorpyrifos

Reviewed By: L. Calvin Date Reviewed: April 2, 2014

The sample listed in Table 1 for this analysis was validated based on the guidelines outlined in the MEC^{\times} Data Validation Procedure for Semivolatile Organics (DVP-3, Rev. 0), EPA Method 525.2, and the National Functional Guidelines for Organic Data Review (2008).

- Holding Times: The sample was extracted 27.5 hours after collection. As the sample was not extracted within 24 hours of collection, the nondetected result for diazinon was qualified as estimated, "UJ." Chlorpyrifos was extracted within 14 days of collection and both samples were analyzed within 30 days of extraction.
- GC/MS Tuning: The DFTPP tunes met the method abundance criteria. The sample was analyzed within 12 hours of the DFTPP injection time.
- Calibration: Calibration criteria were met. The initial calibration average RRFs were ≥0.05 and %RSDs ≤30%. The continuing calibration RRFs were ≥0.05 and recoveries were within the method QC limits of 70-130%.
- Blanks: The method blank had no target compound detects.
- Blank Spikes and Laboratory Control Samples: The recoveries and RPDs were within laboratory-established control limits.
- Surrogate Recovery: The surrogate triphenylphosphate was recovered above the control limits of 70-130% at 212%; however, as the sample had no target compound detects, no qualification was necessary. Remaining recoveries were within the control limits.
- Matrix Spike/Matrix Spike Duplicate: MS/MSD analyses were not performed on the sample in this SDG. Method accuracy and precision were evaluated based on the LCS/LCSD results.
- Field QC Samples: Field QC samples were evaluated, and if necessary, qualified based on method blanks and other laboratory QC results affecting the usability of the field QC data. Any remaining detects were used to evaluate the associated site samples. Following are findings associated with field QC samples:

12 Revision 1

- Field Blanks and Equipment Rinsates: This SDG had no identified field blank or equipment rinsate samples.
- Field Duplicates: This SDG had no identified field duplicate samples.
- Internal Standards Performance: Area counts for phenanthrene-d10 and chrysene-d12
 were below the control limits; therefore, the nondetected result for diazinon associated
 with phenanthrene-d10 was qualified as estimated, "UJ." As chlorpyrifos did not reference
 either of the IS outliers, no further qualification was necessary. The remaining internal
 standard area counts were within the method control limits established by the continuing
 calibration standards of ±30%. The retention times were within ±30 seconds.
- Compound Identification: Compound identification was verified. The laboratory analyzed for chlorpyrifos and diazinon by Method 525.2. Review of the sample chromatogram, retention times, and spectra indicated no problems with target compound identification.
- Compound Quantification and Reported Detection Limits: Compound quantification was verified. The reporting limits were supported by the low point of the initial calibration and the laboratory MDLs. Reported nondetects are valid to the reporting limit.
- Tentatively Identified Compounds: TICs were not reported by the laboratory for this analysis.
- System Performance: Review of the raw data indicated no problems with system performance.

G. VARIOUS EPA METHODS — Radionuclides

Reviewed By: P. Meeks Date Reviewed: April 8, 2014

The samples listed in Table 1 for these analyses were validated based on the guidelines outlined in the *EPA Methods 900.0, 901.1, 903.1, 904.0, 905.0, and 906.0, HASL-300 modified,* and the *National Functional Guidelines for Inorganic Data Review* (2010).

- Holding Times: The tritium sample was analyzed within 180 days of collection. All remaining aliquots were preserved within the five-day holding time.
- Calibration: The laboratory calibration information included the standard certificates and applicable preparation/dilutions logs for NIST-traceability.

The radium-226 and gross alpha detector efficiencies were less than 20%; therefore, the results for these analytes were qualified as estimated, "UJ," for nondetected gross alpha and, "J," for radium-226. The remaining detector efficiencies were greater than 20%.

The tritium aliquot was spiked for efficiency determination; therefore, no calibration was necessary. All chemical yields were within the laboratory control limits. The uranium initial and continuing calibration efficiency checks were within the laboratory established control limits. The gamma spectroscopy analytes were determined at the maximum photopeak energy and all daily and annual checks were within the laboratory control limits.

- Blanks: There were no analytes detected in the method blanks or CCBs.
- Blank Spikes and Laboratory Control Samples: The recoveries were within laboratoryestablished control limits.
- Laboratory Duplicates: A laboratory duplicate analysis was performed on the sample in this SDG for the radium isotopes and strontium-90. The results were within the analyte error margin.
- Matrix Spike/Matrix Spike Duplicate: A matrix spike analysis was performed on the sample in this SDG for tritium. The recovery was within the laboratory control limits.
- Sample Result Verification: An EPA Level IV review was performed for the sample in this
 data package. The sample results and MDCs reported on the sample result form were
 verified against the raw data and no calculation or transcription errors were noted. Any
 detects between the MDC and the reporting limit were qualified as estimated, "J," and
 coded with "DNQ," in order to comply with the NPDES permit. Reported nondetects are
 valid to the MDC.
- Field QC Samples: Field QC samples were evaluated, and if necessary, qualified based on method blanks and other laboratory QC results affecting the usability of the field QC data. Any remaining detects were used to evaluate the associated site samples. Following are findings associated with field QC samples:
 - Field Blanks and Equipment Rinsates: This SDG had no identified field blank or equipment rinsate samples.
 - o Field Duplicates: There were no field duplicate samples identified for this SDG.

H. EPA METHOD 624 (Low Level)—Volatile Organic Compounds (VOCs)

Reviewed By: L. Calvin Date Reviewed: April 2, 2014

The samples listed in Table 1 for this analysis were validated based on the guidelines outlined in the MEC^X Data Validation Procedure for Volatile Organics (DVP-2, Rev. 0), EPA Method 624, and the National Functional Guidelines for Organic Data Review (2008).

- Holding Times: Analytical holding times were met. The unpreserved aliquots of the water samples were analyzed within seven days of collection and the preserved aliquots were analyzed within 14 days of collection.
- GC/MS Tuning: The BFB tunes met the method abundance criteria. The samples were analyzed within 12 hours of the BFB injection time.
- Calibration: Calibration criteria were met. The initial calibration average RRFs and the ICV and continuing calibration RRFs were ≥0.05 for all applicable target compounds. The initial calibration %RSDs were ≤35%, or r² values ≥0.990. The second source ICV and all applicable CCV recoveries were within the method control limits.
- Blanks: The method blanks had no target compound detects.
- Blank Spikes and Laboratory Control Samples: Recoveries were within laboratoryestablished QC limits.
- Surrogate Recovery: Recoveries were within laboratory-established QC limits.
- Matrix Spike/Matrix Spike Duplicate: MS/MSD analyses were not performed on the site sample of this SDG. Method accuracy was evaluated based on LCS results.
- Field QC Samples: Field QC samples were evaluated, and if necessary, qualified based on method blanks and other laboratory QC results affecting the usability of the field QC data. Any remaining detects were used to evaluate the associated site samples. Following are findings associated with field QC samples:
 - Trip Blanks: Sample TB3-20140228 was the trip blank associated with the site sample in this SDG. The trip blank had no target compounds detected above the MDL.
 - Field Blanks and Equipment Rinsates: This SDG had no identified field blank or equipment rinsate samples.
 - Field Duplicates: This SDG had no identified field duplicate samples.
- Internal Standards Performance: The internal standard retention times and area counts were within the control limits established by the continuing calibration standards: ±30 seconds for retention times and -50%/+100% for internal standard areas.
- Compound Identification: Compound identification was verified. Review of the sample chromatograms, retention times, and spectra indicated no problems with target compound identification.
- Compound Quantification and Reported Detection Limits: Compound quantification was verified. The reporting limits were supported by the low point of the initial calibration and

15 Revision 1

the laboratory MDLs. Any result reported between the MDL and the reporting limit was qualified as estimated, "J," and coded with "DNQ" in order to comply with the NPDES permit. Reported nondetects are valid to the reporting limit.

- Tentatively Identified Compounds: TICs were not reported by the laboratory for this SDG.
- System Performance: Review of the raw data indicated no problems with system performance.

I. VARIOUS EPA METHODS—General Minerals

Reviewed By: P. Meeks Date Reviewed: April 2, 2014

The samples listed in Table 1 for this analysis were validated based on the guidelines outlined in the MEC^X Data Validation Procedure for General Minerals (DVP-6, Rev. 0), EPA Methods 218.6, 300.0, 1664, Standard Methods for the Examination of Water and Wastewater (2006) Methods 2540C, 2540D, 4500-CN+E, 4500F-C, 9221E, and 9221F, and the National Functional Guidelines for Inorganic Data Review (2010).

- Holding Times: The e. coli and fecal coliform analytical holding times are listed as immediate. As the sample was prepared within eight hours of collection, no qualifications were required. The remaining analytical holding times, as listed below, were met.
 - Oil and Grease 28 days
 - Hexavalent chromium 24 hours
 - Unpreserved nitrate/nitrite 48 hours
 - o Anions 28 days
 - TDS and TSS seven days
 - Cyanide 14 days
- Calibration: Calibration criteria were met. Initial calibration r² values were ≥0.995 and all initial and continuing calibration recoveries were within 90-110%. The biological controls and balance calibration logs were acceptable.
- Blanks: Method blanks and CCBs had no detects.
- Blank Spikes and Laboratory Control Samples: Recoveries and the oil and grease RPD were within laboratory-established QC limits.
- Laboratory Duplicates: No laboratory duplicate analyses were performed on the sample in this SDG.

- Matrix Spike/Matrix Spike Duplicate: No MS/MSD analyses were performed on the sample in this SDG. Method accuracy was evaluated based on LCS results. Oil and grease method accuracy and precision was evaluated based on LCS/LCSD results.
- Sample Result Verification: Calculations were verified and the sample results reported on the sample result summary were verified against the raw data. No transcription errors or calculation errors were noted. When the sample results were qualified and the reviewer was able to clearly determine bias, detected results were qualified as either "J+" or "J-"; otherwise, bias was not indicated in the qualification. Any detects between the method detection limit and the reporting limit were qualified as estimated, "J," and coded with "DNQ," in order to comply with the NPDES permit. Reported nondetects are valid to the MDL.
- Field QC Samples: Field QC samples were evaluated, and if necessary, qualified based on method blanks and other laboratory QC results affecting the usability of the field QC data. Any remaining detects were used to evaluate the associated site samples. Following are findings associated with field QC samples:
 - Field Blanks and Equipment Rinsates: This SDG had no identified field blank or equipment rinsate samples.
 - Field Duplicates: There were no field duplicate samples identified for this SDG.

Validated Sample Result Forms: 440715531

Analysis Method E1613B

Sample Name Outfall010_20140228_Grab Matrix Type: WM Result Type: TRG

Sample Date: 2/28/2014 12:00:00 PM Validation Level: 3

Lab Sample Name: 440-71553-1

Analyte I	Fraction	CAS No	Result Value	RL	MDL	Result Units	Lab Qualifier	Validation Qualifier	Validation Notes
1,2,3,4,6,7,8,9- Octachlorodibenzofuran (OCDF)	N	39001-02-0	0.0000435	0.0000953	0.00000255	ug/L	J	J	DNQ
1,2,3,4,6,7,8,9-Octachlorodibenzo-plioxin (OCDD))- N	3268-87-9	0.000764	0.0000953	0.00000364	ug/L	В		
1,2,3,4,6,7,8- Heptachlorodibenzofuran (HpCDF)	N	67562-39-4	0.0000147	0.0000477	0.00000190	ug/L	J	J	DNQ
,2,3,4,6,7,8-Heptachlorodibenzo-p lioxin (HpCDD)	- N	35822-46-9	0.0000719	0.0000477	0.00000267	ug/L			
,2,3,4,7,8,9- Heptachlorodibenzofuran (HpCDF)	N	55673-89-7		0.0000477	0.00000234	ug/L	U	U	
,2,3,4,7,8-Hexachlorodibenzofurar HxCDF)	n N	70648-26-9		0.0000477	0.00000114	ug/L	U	U	
,2,3,4,7,8-Hexachlorodibenzo-p- lioxin (HxCDD)	N	39227-28-6		0.0000477	0.00000178	ug/L	U	U	
,2,3,6,7,8-Hexachlorodibenzofurar HxCDF)	n N	57117-44-9		0.0000477	0.00000113	ug/L	U	U	
,2,3,6,7,8-Hexachlorodibenzo-p- lioxin (HxCDD)	N	57653-85-7	0.00000386	0.0000477	0.00000186	ug/L	QΊ	UJ	*III
,2,3,7,8,9-Hexachlorodibenzofurar HxCDF)	n N	72918-21-9		0.0000477	0.00000115	ug/L	U	U	
,2,3,7,8,9-Hexachlorodibenzo-p- lioxin (HxCDD)	N	19408-74-3		0.0000477	0.00000169	ug/L	U	U	
,2,3,7,8-Pentachlorodibenzofuran PeCDF)	N	57117-41-6		0.0000477	0.00000178	ug/L	U	U	
,2,3,7,8-Pentachlorodibenzo-p- lioxin (PeCDD)	N	40321-76-4		0.0000477	0.00000224	ug/L	U	U	
2,3,4,6,7,8-Hexachlorodibenzofurar HxCDF)	n N	60851-34-5		0.0000477	0.00000108	ug/L	U	U	
2,3,4,7,8-Pentachlorodibenzofuran PeCDF)	N	57117-31-4		0.0000477	0.00000156	ug/L	U	U	
2,3,7,8-Tetrachlorodibenzofuran TCDF)	N	51207-31-9		0.0000095	0.00000243	ug/L	U	U	
2,3,7,8-Tetrachlorodibenzo-p-dioxid TCDD)	n N	1746-01-6		0.0000095	0.00000358	ug/L	U	U	
Total Heptachlorodibenzofuran HpCDF)	N	38998-75-3	0.0000325	0.0000477	0.00000190	ug/L	J	J	DNQ
Total Heptachlorodibenzo-p-dioxin HpCDD)	N	37871-00-4	0.000168	0.0000477	0.00000267	ug/L			
Total Hexachlorodibenzofuran HxCDF)	N	55684-94-1	0.00000993	0.0000477	0.00000108	ug/L	JQ	J	DNQ, *III
Total Hexachlorodibenzo-p-dioxin HxCDD)	N	34465-46-8	0.0000160	0.0000477	0.00000169	ug/L	JQ	J	DNQ, *III

Analysis Method	E161	<i>3B</i>						
Total Pentachlorodibenzofuran (PeCDF)	N	30402-15-4	0.0000477	0.00000156	ug/L	U	U	
Total Pentachlorodibenzo-p-dioxin (PeCDD)	N	36088-22-9	0.0000477	0.00000224	ug/L	U	U	
Total Tetrachlorodibenzofuran (TCDF)	N	55722-27-5	0.0000095	0.00000243	ug/L	U	U	
Total Tetrachlorodibenzo-p-dioxin (TCDD)	N	41903-57-5	0.0000095	0.00000358	ug/L	U	U	

Analysis Method E1664

Sample Name Outfall010_20140228_Grab Matrix Type: WM Result Type: TRG

Sample Date: 2/28/2014 12:00:00 PM Validation Level: 3

Lab Sample Name: 440-71553-1

Analyte Fraction CAS No Result RL**MDL** Result Lab Validation Validation Value Units Qualifier Qualifier Notes Oil and Grease OILGREASE 4.7 1.3 mg/L

Analysis Method E200.7

Sample Name Outfall010_20140228_Grab Matrix Type: WM Result Type: TRG

Sample Date: 2/28/2014 12:00:00 PM **Validation Level:** 3

Lab Sample Name: 440-71553-1

Analyte	Fraction	CAS No	Result Value	RL	MDL	Result Units	Lab Qualifier	Validation Qualifier	Validation Notes
Aluminum	D	7429-90-5	150	50	25	ug/L	QP		
Aluminum	T	7429-90-5	6100	50	25	ug/L			
Arsenic	T	7440-38-2		10	7.0	ug/L	U	U	
Arsenic	D	7440-38-2		10	7.0	ug/L	UQP	U	
Beryllium	D	7440-41-7		2.0	0.90	ug/L	UQP	U	
Beryllium	T	7440-41-7	1.2	2.0	0.90	ug/L	J,DX	J	DNQ
Boron	D	7440-42-8	0.10	0.050	0.025	mg/L	QP		
Boron	T	7440-42-8	0.097	0.050	0.025	mg/L			
Chromium	D	7440-47-3		5.0	2.0	ug/L	UQP	U	
Chromium	T	7440-47-3	9.7	5.0	2.0	ug/L			
Hardness as CaCO3	D	HARDNESS CO3	CA31	0.33	0.17	mg/L	MBQP		
Hardness as CaCO3	T	HARDNESS CO3	CA56	0.33	0.17	mg/L			
Iron	T	7439-89-6	7.8	0.040	0.020	mg/L			
Iron	D	7439-89-6	0.11	0.040	0.020	mg/L	QP		
Nickel	T	7440-02-0	7.9	10	2.0	ug/L	J,DX	J	DNQ
Nickel	D	7440-02-0	2.2	10	2.0	ug/L	J,DXQP	J	DNQ
Vanadium	D	7440-62-2		10	3.0	ug/L	UQP	U	
Vanadium	T	7440-62-2	17	10	3.0	ug/L			
Zinc	D	7440-66-6	12	20	9.0	ug/L	J,DXMBQ	U	В
Zinc	T	7440-66-6	62	20	9.0	ug/L			

Analysis Method E200.8

Sample Name Outfall010_20140228_Grab Matrix Type: WM Result Type: TRG

Sample Date: 2/28/2014 12:00:00 PM Validation Level: 3

Lab Sample Name: 440-71553-1

Analyte	Fraction	CAS No	Result Value	RL	MDL	Result Units	Lab Qualifier	Validation Qualifier	Validation Notes
Antimony	T	7440-36-0	0.70	2.0	0.50	ug/L	J,DX	J	DNQ
Antimony	D	7440-36-0		2.0	0.50	ug/L	UQP	U	
Cadmium	T	7440-43-9		1.0	0.25	ug/L	U	U	
Cadmium	D	7440-43-9		1.0	0.25	ug/L	UQP	U	
Copper	D	7440-50-8	3.6	2.0	0.50	ug/L	QP		
Copper	T	7440-50-8	12	2.0	0.50	ug/L			
Lead	D	7439-92-1		1.0	0.50	ug/L	UQP	U	
Lead	T	7439-92-1	5.6	1.0	0.50	ug/L			
Selenium	D	7782-49-2		2.0	0.50	ug/L	UQP	U	
Selenium	T	7782-49-2		2.0	0.50	ug/L	U	U	
Silver	T	7440-22-4		1.0	0.50	ug/L	U	U	
Silver	D	7440-22-4		1.0	0.50	ug/L	UQP	U	
Thallium	D	7440-28-0		1.0	0.50	ug/L	UQP	U	
Thallium	T	7440-28-0		1.0	0.50	ug/L	U	U	

Analysis Method E218.6

Sample Name Outfall010_20140228_Grab Matrix Type: WM Result Type: TRG

Sample Date: 2/28/2014 12:00:00 PM Validation Level: 3

Lab Sample Name: 440-71553-1

Analyte	Fraction	CAS No	Result Value	RL	MDL	Result Units	Lab Qualifier	Validation Qualifier	Validation Notes
Chromium VI (Hexavalent)	N	18540-29-9	0.47	1.0	0.25	ug/L	J,DX	J	DNQ

Analysis Method E245.1

Sample Name Outfall010_20140228_Grab Matrix Type: WM Result Type: TRG

Sample Date: 2/28/2014 12:00:00 PM Validation Level: 3

Lab Sample Name: 440-71553-1

Analyte	Fraction	CAS No	Result Value	RL	MDL	Result Units	Lab Qualifier	Validation Qualifier	Validation Notes
Mercury	D	7439-97-6		0.20	0.10	ug/L	UQP	UJ	R
Mercury	T	7439-97-6		0.20	0.10	ug/L	U	U	

Wednesday, February 18, 2015 Page 3 of 11

Analysis Method E300

Sample Name Outfall010_20140228_Grab Matrix Type: WM Result Type: TRG

Sample Date: 2/28/2014 12:00:00 PM Validation Level: 3

Lab Sample Name: 440-71553-1

Analyte Fraction CAS No Result RL**MDL** Result Lab Validation Validation Value Units Qualifier **Qualifier** Notes Nitrite/Nitrate NO2NO3 2.0 0.15 0.070 mg/L

Analysis Method E300-28DAY

Sample Name Outfall010_20140228_Grab Matrix Type: WM Result Type: TRG

Sample Date: 2/28/2014 12:00:00 PM Validation Level: 3

Lab Sample Name: 440-71553-1

Analyte Fraction CAS No Result RL**MDL** Result Lab Validation Validation Value Units **Qualifier Oualifier** Notes Chloride 16887-00-6 0.50 0.25 6.3 mg/L Sulfate Ν 14808-79-8 15 0.50 0.25 mg/L

Analysis Method E314.0

Sample Name Outfall010_20140228_Grab Matrix Type: WM Result Type: TRG

Sample Date: 2/28/2014 12:00:00 PM Validation Level: 3

Lab Sample Name: 440-71553-1

Fraction CAS No Result MDL Result Analyte RL Lab Validation Validation Value Units Qualifier **Qualifier** Notes Perchlorate 14797-73-0 4.0 0.95 ug/L

Analysis Method E525.2

Sample Name Outfall010_20140228_Grab Matrix Type: WM Result Type: TRG

Sample Date: 2/28/2014 12:00:00 PM Validation Level: 3

Lab Sample Name: 440-71553-1

Fraction CAS No Result RL**MDL** Result Lab **Analyte** Validation Validation Value Units **Qualifier** Qualifier Notes 0.96 0.077 UGR U Chlorpyrifos N 2921-88-2 ug/L Diazinon Ν 333-41-5 0.24 0.096 ug/L UGR U H. I

Analysis Method E608

Sample Name Outfall010_20140228_Grab Matrix Type: WM Result Type: TRG

Sample Date: 2/28/2014 12:00:00 PM Validation Level: 3

Lab Sample Name: 440-71553-1

Fraction CAS No Analyte Result RL MDL Result Lab Validation Validation Value Units Qualifier Qualifier Notes 4.4'-DDD Ν 72-54-8 0.0047 0.0038 ug/L U U U 4,4'-DDE Ν 72-55-9 0.0047 0.0028 ug/L U

Wednesday, February 18, 2015 Page 4 of 11

Analysis Method	E60	8						
4,4'-DDT	N	50-29-3	0.0094	0.0038	ug/L	U	U	
Aldrin	N	309-00-2	0.0047	0.0014	ug/L	U	U	
alpha-BHC	N	319-84-6	0.0047	0.0024	ug/L	U	U	
Aroclor-1016 (PCB-1016)	N	12674-11-2	0.47	0.24	ug/L	U	U	
Aroclor-1221 (PCB-1221)	N	11104-28-2	0.47	0.24	ug/L	U	U	
Aroclor-1232 (PCB-1232)	N	11141-16-5	0.47	0.24	ug/L	U	U	
Aroclor-1242 (PCB-1242)	N	53469-21-9	0.47	0.24	ug/L	U	U	
Aroclor-1248 (PCB-1248)	N	12672-29-6	0.47	0.24	ug/L	U	U	
Aroclor-1254 (PCB-1254)	N	11097-69-1	0.47	0.24	ug/L	U	U	
Aroclor-1260 (PCB-1260)	N	11096-82-5	0.47	0.24	ug/L	U	U	
beta-BHC	N	319-85-7	0.0094	0.0038	ug/L	U	U	
Chlordane	N	57-74-9	0.094	0.075	ug/L	U	Ŭ	
delta-BHC	N	319-86-8	0.0047	0.0033	ug/L	U	U	
Dieldrin	N	60-57-1	0.0047	0.0019	ug/L	U	U	
Endosulfan I	N	959-98-8	0.0047	0.0028	ug/L	U	U	
Endosulfan II	N	33213-65-9	0.0047	0.0019	ug/L	U	U	
Endosulfan sulfate	N	1031-07-8	0.0094	0.0028	ug/L	U	U	
Endrin	N	72-20-8	0.0047	0.0019	ug/L	U	U	
Endrin aldehyde	N	7421-93-4	0.0094	0.0019	ug/L	U	U	
gamma-BHC (Lindane)	N	58-89-9	0.0094	0.0028	ug/L	U	U	
Heptachlor	N	76-44-8	0.0094	0.0028	ug/L	U	U	
Heptachlor epoxide	N	1024-57-3	0.0047	0.0024	ug/L	U	U	
Toxaphene	N	8001-35-2	0.47	0.24	ug/L	U	Ŭ	

Analysis Method E624

Sample Name Outfall010_20140228_Grab Matrix Type: WM Result Type: TRG

Sample Date: 2/28/2014 12:00:00 PM Validation Level: 3

Lab Sample Name: 440-71553-1

Analyte	Fraction	CAS No	Result Value	RL	MDL	Result Units	Lab Qualifier	Validation Qualifier	Validation Notes
1,1,1-Trichloroethane	N	71-55-6		0.50	0.25	ug/L	U	U	
1,1,2,2-Tetrachloroethane	N	79-34-5		0.50	0.25	ug/L	U	U	
1,1,2-Trichloroethane	N	79-00-5		0.50	0.25	ug/L	U	U	
1,1-Dichloroethane	N	75-34-3		0.50	0.25	ug/L	U	U	
1,1-Dichloroethene	N	75-35-4		0.50	0.25	ug/L	U	U	
1,2-Dichlorobenzene	N	95-50-1		0.50	0.50	ug/L	U	U	
1,2-Dichloroethane	N	107-06-2		0.50	0.25	ug/L	U	U	
1,2-Dichloropropane	N	78-87-5		0.50	0.25	ug/L	U	U	
1,3-Dichlorobenzene	N	541-73-1		0.50	0.25	ug/L	U	U	
1,4-Dichlorobenzene	N	106-46-7		0.50	0.25	ug/L	U	U	
2-Chloroethyl vinyl ether	N	110-75-8		2.0	1.0	ug/L	U	U	
Acrolein	N	107-02-8		5.0	2.5	ug/L	U	U	

Wednesday, February 18, 2015 Page 5 of 11

Analysis Method	E624						
Acrylonitrile	N	107-13-1	2.0	1.0	ug/L	U	U
Benzene	N	71-43-2	0.50	0.25	ug/L	U	U
Bromodichloromethane	N	75-27-4	0.50	0.25	ug/L	U	U
Bromoform	N	75-25-2	1.0	0.25	ug/L	U	U
Bromomethane (Methyl Bromide)	N	74-83-9	0.50	0.25	ug/L	U	U
Carbon tetrachloride	N	56-23-5	0.50	0.25	ug/L	U	U
Chlorobenzene	N	108-90-7	0.50	0.25	ug/L	U	U
Chloroethane	N	75-00-3	0.50	0.25	ug/L	U	U
Chloroform (Trichloromethane)	N	67-66-3	0.50	0.25	ug/L	U	U
Chloromethane (Methyl Chloride)	N	74-87-3	0.50	0.25	ug/L	ULQ	U
cis-1,3-Dichloropropene	N	10061-01-5	0.50	0.25	ug/L	U	U
Dibromochloromethane	N	124-48-1	0.50	0.25	ug/L	U	U
Ethylbenzene	N	100-41-4	0.50	0.25	ug/L	U	U
Methylene chloride	N	75-09-2	1.0	0.88	ug/L	U	U
Tetrachloroethene	N	127-18-4	0.50	0.25	ug/L	U	U
Toluene	N	108-88-3	0.50	0.25	ug/L	U	U
trans-1,2-Dichloroethene	N	156-60-5	0.50	0.25	ug/L	U	U
trans-1,3-Dichloropropene	N	10061-02-6	0.50	0.25	ug/L	U	U
Trichloroethene	N	79-01-6	0.50	0.25	ug/L	U	U
Trichlorofluoromethane (CFC-11)	N	75-69-4	0.50	0.25	ug/L	U	U
Vinyl chloride	N	75-01-4	0.50	0.25	ug/L	U	U
Xylene (total)	N	1330-20-7	1.0	0.50	ug/L	U	U

Sample Name TB3-20140228 Matrix Type: WQ Result Type: TRG

Sample Date: 2/28/2014 12:00:00 PM Validation Level: 3

Lab Sample Name: 440-71553-2

Analyte	Fraction	CAS No	Result Value	RL	MDL	Result Units	Lab Qualifier	Validation Qualifier	Validation Notes
1,1,1-Trichloroethane	N	71-55-6		0.50	0.25	ug/L	U	U	
1,1,2,2-Tetrachloroethane	N	79-34-5		0.50	0.25	ug/L	U	U	
1,1,2-Trichloroethane	N	79-00-5		0.50	0.25	ug/L	U	U	
1,1-Dichloroethane	N	75-34-3		0.50	0.25	ug/L	U	U	
1,1-Dichloroethene	N	75-35-4		0.50	0.25	ug/L	U	U	
1,2-Dichloro-1,1,2-trifluoroethane	e N	354-23-4		2.0	1.0	ug/L	U	U	
1,2-Dichlorobenzene	N	95-50-1		0.50	0.50	ug/L	U	U	
1,2-Dichloroethane	N	107-06-2		0.50	0.25	ug/L	U	U	
1,2-Dichloropropane	N	78-87-5		0.50	0.25	ug/L	U	U	
1,3-Dichlorobenzene	N	541-73-1		0.50	0.25	ug/L	U	U	
1,4-Dichlorobenzene	N	106-46-7		0.50	0.25	ug/L	U	U	
2-Chloroethyl vinyl ether	N	110-75-8		2.0	1.0	ug/L	U	U	
Acrolein	N	107-02-8		5.0	2.5	ug/L	U	U	
Acrylonitrile	N	107-13-1		2.0	1.0	ug/L	U	U	
Benzene	N	71-43-2		0.50	0.25	ug/L	U	U	

Wednesday, February 18, 2015

Analysis Method	E624						
Bromodichloromethane	N	75-27-4	0.50	0.25	ug/L	U	U
Bromoform	N	75-25-2	1.0	0.25	ug/L	U	U
Bromomethane (Methyl Bromide)	N	74-83-9	0.50	0.25	ug/L	U	U
Carbon tetrachloride	N	56-23-5	0.50	0.25	ug/L	U	U
Chlorobenzene	N	108-90-7	0.50	0.25	ug/L	U	U
Chloroethane	N	75-00-3	0.50	0.25	ug/L	U	U
Chloroform (Trichloromethane)	N	67-66-3	0.50	0.25	ug/L	U	U
Chloromethane (Methyl Chloride)	N	74-87-3	0.50	0.25	ug/L	ULQ	U
cis-1,2-Dichloroethene	N	156-59-2	0.50	0.25	ug/L	U	U
cis-1,3-Dichloropropene	N	10061-01-5	0.50	0.25	ug/L	U	U
Cyclohexane	N	110-82-7	2.0	1.0	ug/L	U	U
Dibromochloromethane	N	124-48-1	0.50	0.25	ug/L	U	U
Ethylbenzene	N	100-41-4	0.50	0.25	ug/L	U	U
Methylene chloride	N	75-09-2	1.0	0.88	ug/L	U	U
Tetrachloroethene	N	127-18-4	0.50	0.25	ug/L	U	U
Toluene	N	108-88-3	0.50	0.25	ug/L	U	U
trans-1,2-Dichloroethene	N	156-60-5	0.50	0.25	ug/L	U	U
trans-1,3-Dichloropropene	N	10061-02-6	0.50	0.25	ug/L	U	U
Trichloroethene	N	79-01-6	0.50	0.25	ug/L	U	U
Trichlorofluoromethane (CFC-11)	N	75-69-4	0.50	0.25	ug/L	U	U
Trifluorotrichloroethane (Freon 113)	N	76-13-1	2.0	0.50	ug/L	U	U
Vinyl chloride	N	75-01-4	0.50	0.25	ug/L	U	U
Xylene (total)	N	1330-20-7	1.0	0.50	ug/L	U	U

Analysis Method E625

Sample Name Outfall010_20140228_Grab Matrix Type: WM Result Type: TRG

Sample Date: 2/28/2014 12:00:00 PM Validation Level: 3

Lab Sample Name: 440-71553-1

Analyte	Fraction	CAS No	Result Value	RL	MDL	Result Units	Lab Qualifier	Validation Qualifier	Validation Notes
1,2,4-Trichlorobenzene	N	120-82-1		0.948	0.474	ug/L	U	U	
1,2-Dichlorobenzene	N	95-50-1		0.474	0.190	ug/L	U	U	
1,2-Diphenylhydrazine	N	122-66-7		0.948	0.474	ug/L	U	U	
1,3-Dichlorobenzene	N	541-73-1		0.474	0.190	ug/L	U	U	
1,4-Dichlorobenzene	N	106-46-7		0.474	0.190	ug/L	U	U	
2,2'-oxybis(1-Chloropropane)	N	108-60-1		0.474	0.190	ug/L	U	U	
2,4,6-Trichlorophenol	N	88-06-2		0.948	0.474	ug/L	U	U	
2,4-Dichlorophenol	N	120-83-2		1.90	0.948	ug/L	U	U	
2,4-Dimethylphenol	N	105-67-9		1.90	0.948	ug/L	U	U	
2,4-Dinitrophenol	N	51-28-5		4.74	1.90	ug/L	U	U	
2,4-Dinitrotoluene	N	121-14-2		4.74	1.90	ug/L	U	U	
2,6-Dinitrotoluene	N	606-20-2		4.74	1.90	ug/L	U	U	

Wednesday, February 18, 2015 Page 7 of 11

Analysis Method	E62.								
2-Chloronaphthalene	N	91-58-7		0.474	0.190	ug/L	U	U	
2-Chlorophenol	N	95-57-8		0.948	0.474	ug/L	U	U	
2-Nitrophenol	N	88-75-5		1.90	0.948	ug/L	U	U	
3,3'-Dichlorobenzidine	N	91-94-1		4.74	1.90	ug/L	UBA	U	
4,6-Dinitro-2-methylphenol	N	534-52-1		4.74	1.90	ug/L	U	U	
4-Bromophenyl phenyl ether	N	101-55-3		0.948	0.474	ug/L	U	U	
4-Chloro-3-methylphenol	N	59-50-7		1.90	0.190	ug/L	U	U	
4-Chlorophenyl phenyl ether	N	7005-72-3		0.474	0.190	ug/L	U	U	
4-Nitrophenol	N	100-02-7		4.74	1.90	ug/L	U	U	
Acenaphthene	N	83-32-9		0.474	0.190	ug/L	U	U	
Acenaphthylene	N	208-96-8		0.474	0.190	ug/L	U	U	
Anthracene	N	120-12-7		0.474	0.190	ug/L	U	U	
Benzidine	N	92-87-5		9.48	4.74	ug/L	U	U	
Benzo(a)anthracene	N	56-55-3		4.74	1.90	ug/L	U	U	
Benzo(a)pyrene	N	50-32-8		1.90	0.474	ug/L	U	U	
Benzo(b)fluoranthene	N	205-99-2		1.90	0.948	ug/L	U	U	
Benzo(g,h,i)perylene	N	191-24-2		4.74	1.90	ug/L	U	U	
Benzo(k)fluoranthene	N	207-08-9		0.474	0.237	ug/L	U	U	
bis(2-Chloroethoxy)methane	N	111-91-1		0.474	0.190	ug/L	U	U	
bis(2-Chloroethyl)ether	N	111-44-4		0.474	0.190	ug/L	U	U	
bis(2-Ethylhexyl)phthalate	N	117-81-7	6.71	4.74	1.90	ug/L			
Butyl benzylphthalate	N	85-68-7		4.74	1.90	ug/L	U	U	
Chrysene	N	218-01-9		0.474	0.190	ug/L	U	U	
Dibenz(a,h)anthracene	N	53-70-3		0.474	0.237	ug/L	U	U	
Diethyl phthalate	N	84-66-2	0.887	0.948	0.474	ug/L	J,DX	J	DNQ
Dimethyl phthalate	N	131-11-3	0.501	0.474	0.237	ug/L			
Di-n-butylphthalate	N	84-74-2		1.90	0.948	ug/L	U	U	
Di-n-octyl phthalate	N	117-84-0		4.74	1.90	ug/L	U	U	
Fluoranthene	N	206-44-0		0.474	0.190	ug/L	U	U	
Fluorene	N	86-73-7		0.474	0.190	ug/L	U	U	
Hexachlorobenzene	N	118-74-1		0.948	0.474	ug/L	U	U	
Hexachlorobutadiene	N	87-68-3		1.90	0.474	ug/L	U	U	
Hexachlorocyclopentadiene	N	77-47-4		4.74	1.90	ug/L	U	U	
Hexachloroethane	N	67-72-1		2.84	0.474	ug/L	U	U	
Indeno(1,2,3-cd)pyrene	N	193-39-5		1.90	0.948	ug/L	U	U	
Isophorone	N	78-59-1		0.948	0.474	ug/L	U	U	
Naphthalene	N	91-20-3		0.948	0.474	ug/L	U	U	
Nitrobenzene	N	98-95-3		0.948	0.474	ug/L	U	U	
N-Nitrosodimethylamine	N	62-75-9		1.90	0.948	ug/L	U	U	
N-Nitrosodi-n-propylamine	N	621-64-7		1.90	0.948	ug/L	U	U	
N-Nitrosodiphenylamine	N	86-30-6		0.948	0.474	ug/L	U	U	
Pentachlorophenol	N	87-86-5		1.90	0.948	ug/L	U	U	
Phenanthrene	N	85-01-8		0.474	0.190	ug/L	U	Ŭ	

Analysis Method	E623	5							
Phenol	N	108-95-2	5.80	0.948	0.474	ug/L			
Pyrene	N	129-00-0		0.474	0.190	ug/L	U	U	
Analysis Method	E900	9							

Sample Name Outfall010_20140228_Grab Matrix Type: WM Result Type: TRG

Sample Date: 2/28/2014 12:00:00 PM Validation Level: 3

Lab Sample Name: 440-71553-1

Analyte	Fraction	CAS No	Result Value	RL	MDL	Result Units	Lab Qualifier	Validation Qualifier	Validation Notes
Gross Alpha Analytes	N	GROSSALPH	A1.38	1.79	0	pCi/L	U	UJ	С
Gross Beta Analytes	N	GROSSBETA	5.02	1.02	0	pCi/L			

Analysis Method E901.1

Sample Name Outfall010_20140228_Grab Matrix Type: WM Result Type: TRG

Sample Date: 2/28/2014 12:00:00 PM Validation Level: 3

Lab Sample Name: 440-71553-1

Analyte	Fraction	CAS No	Result Value	RL	MDL	Result Units	Lab Qualifier	Validation Qualifier	Validation Notes
Cesium-137	N	10045-97-3	0.827	12.2	0	pCi/L	U	U	
Potassium-40	N	13966-00-2	-6.27	188	0	pCi/L	U	U	

Analysis Method E903.0

Sample Name Outfall010_20140228_Grab Matrix Type: WM Result Type: TRG

Sample Date: 2/28/2014 12:00:00 PM Validation Level: 3

Lab Sample Name: 440-71553-1

Analyte	Fraction	CAS No	Result Value	RL	MDL	Result Units	Lab Qualifier	Validation Qualifier	Validation Notes
Radium-226	N	13982-63-3	0.0775	0.0611	0	pCi/L		J	С

Analysis Method E904.0

Sample Name Outfall010_20140228_Grab Matrix Type: WM Result Type: TRG

Sample Date: 2/28/2014 12:00:00 PM Validation Level: 3

Lab Sample Name: 440-71553-1

Analyte	Fraction	CAS No	Result Value	RL	MDL	Result Units	Lab Qualifier	Validation Qualifier	Validation Notes	
Radium-228	N	15262-20-1	0.388	0.416	0	pCi/L	U	U		_

Wednesday, February 18, 2015 Page 9 of 11

Analysis Method E905.0

Sample Name Outfall010_20140228_Grab Matrix Type: WM Result Type: TRG

Sample Date: 2/28/2014 12:00:00 PM Validation Level: 3

Lab Sample Name: 440-71553-1

Analyte Fraction CAS No Result RL**MDL** Result Lab Validation Validation Value Units Qualifier **Qualifier** Notes Strontium-90 10098-97-2 0.237 0.349 pCi/L

Analysis Method E906.0

Sample Name Outfall010_20140228_Grab Matrix Type: WM Result Type: TRO

Sample Date: 2/28/2014 12:00:00 PM Validation Level: 3

Lab Sample Name: 440-71553-1

Analyte Fraction CAS No Result RL**MDL** Result Lab Validation Validation Value Units **Qualifier** Qualifier Notes Tritium 10028-17-8 6.31 273 pCi/L U

Analysis Method HASL-300 U Mod

Sample Name Outfall010_20140228_Grab Matrix Type: WM Result Type: TRG

Sample Date: 2/28/2014 12:00:00 PM Validation Level: 3

Lab Sample Name: 440-71553-1

Analyte Fraction CAS No Result RL**MDL** Result Lab Validation Validation Value Units **Oualifier** Qualifier Notes Uranium, Total URANIUM 0.372 0.164 pCi/L 0

Analysis Method RADIUM

Sample Name Outfall010 20140228 Grab Matrix Type: WM Result Type: TRG

Sample Date: 2/28/2014 12:00:00 PM Validation Level: 3

Lab Sample Name: 440-71553-1

Analyte Fraction CAS No Result RL**MDL** Result Lab Validation Validation Value Units **Oualifier** Qualifier **Notes** Radium-226 & 228 RADIUM226228465 0.0611 pCi/L 0

Analysis Method SM2540C

Sample Name Outfall010 20140228 Grab Matrix Type: WM Result Type: TRG

Sample Date: 2/28/2014 12:00:00 PM Validation Level: 3

Lab Sample Name: 440-71553-1

Fraction CAS No Result Analyte Result RL**MDL** Lab Validation Validation Value Units Qualifier Qualifier Notes Total Dissolved Solids (TDS) TDS 120 10 5.0 mg/L

Wednesday, February 18, 2015 Page 10 of 11

Analysis Method SM2540D

Sample Name Outfall010 20140228 Grab Matrix Type: WM Result Type: TRG

Sample Date: 2/28/2014 12:00:00 PM Validation Level: 3

Lab Sample Name: 440-71553-1

Analyte Fraction CAS No Result RL**MDL** Result Lab Validation Validation Value Units Qualifier **Qualifier** Notes Total Suspended Solids (TSS) TSS 160 6.7 3.3 mg/L

Analysis Method SM4500-CN-E

Sample Name Outfall010_20140228_Grab Matrix Type: WM Result Type: TRO

Sample Date: 2/28/2014 12:00:00 PM Validation Level: 3

Lab Sample Name: 440-71553-1

Analyte Fraction CAS No Result RL**MDL** Result Lab Validation Validation Value Units **Qualifier** Qualifier **Notes** Cyanide 57-12-5 5.0 3.0 U ug/L

Analysis Method SM4500F-C

Sample Name Outfall010_20140228_Grab Matrix Type: WM Result Type: TRG

Sample Date: 2/28/2014 12:00:00 PM Validation Level: 3

Lab Sample Name: 440-71553-1

Fraction CAS No Result RL**MDL** Result Analyte Lab Validation Validation Value Units **Oualifier** Qualifier Notes 16984-48-8 Fluoride 0.10 0.020 0.12 mg/L

Tuonde 14 10904-40-8 0.12 0.10 0.020 mg/

Analysis Method SM9221E

Sample Name Outfall010 20140228 Grab Matrix Type: WM Result Type: TRG

Sample Date: 2/28/2014 12:00:00 PM Validation Level: 3

Lab Sample Name: 440-71553-1

Analyte Fraction CAS No Result RL**MDL** Result Lab Validation Validation Qualifier Value Units Qualifier **Notes** Fecal Coliform Bacteria COLIFORMFE@50 1.8 0 mpn/100

AL

Analysis Method SM9221F

Sample Name Outfall010 20140228 Grab Matrix Type: WM Result Type: TRG

Sample Date: 2/28/2014 12:00:00 PM Validation Level: 3

Lab Sample Name: 440-71553-1

Analyte Fraction CAS No Result RL**MDL** Result Lab Validation Validation Value Units Qualifier Qualifier Notes Escherichia coli Ν **ECOLI** 350 1.8 0 mpn/100

Wednesday, February 18, 2015 Page 11 of 11



DATA VALIDATION REPORT

Haley & Aldrich Boeing SSFL Stormwater

SAMPLE DELIVERY GROUP: 440-71421-1

Prepared by

MEC^X 12269 East Vassar Drive Aurora, CO 80014

I. INTRODUCTION

Task Order Title: Haley & Aldrich Boeing SSFL Stormwater

Contract Task Order: 1272.003H.01 001 Sample Delivery Group: 440-71421-1

Project Manager: K. Miller

Matrix: Water QC Level: IV

No. of Samples: 1
No. of Reanalyses/Dilutions: 0

Laboratory: TestAmerica Irvine

Table 1. Sample Identification

Sample Name	Lab Sample Name	Sub-Lab Sample Name	Matrix	Collection	Method
ArroyoSimi- 20140228	440-71421-1	N/A	Water	2/28/2014 11:00:00 AM	1613B, SM2340, SM2540D, SM9221E, SM9221F

II. Sample Management

No anomalies were observed regarding sample management. The sample in this SDG was received at the laboratory on ice within the control limits of 4°C ±2°C. According to the laboratory sample receipt log for this SDG, the sample containers were received intact and properly preserved, if applicable. The COC was appropriately signed and dated by field and laboratory personnel.

1

Data Qualifier Reference Table

Qualifie	r Organics	Inorganics
U	The analyte was analyzed for, but was not detected above the reported sample quantitation limit. The associated value is the quantitation limit or the estimated detection limit for dioxins or PCB congeners.	The material was analyzed for, but was not detected above the level of the associated value. The associated value is either the sample quantitation limit or the sample detection limit. The associated value is the sample detection limit or the quantitation limit for perchlorate only.
J	The analyte was positively identified; the associated numerical value is the approximate concentration of the analyte in the sample.	The associated value is an estimated quantity.
N	The analysis indicates the presence of an analyte for which there is presumptive evidence to make a "tentative identification."	Not applicable.
NJ	The analysis indicates the presence of an analyte that has been "tentatively identified" and the associated numerical value represents its approximate concentration.	Not applicable.
UJ	The analyte was not deemed above the reported sample quantitation limit. However, the reported quantitation limit is approximate and may or may not represent the actual limit of quantitation necessary to accurately and precisely measure the analyte in the sample.	The material was analyzed for, but was not detected. The associated value is an estimate and may be inaccurate or imprecise.
R	The data are unusable. The sample results are rejected due to serious deficiencies in the ability to analyze the sample and to meet quality control criteria. The presence or absence of the analyte cannot be verified.	The data are unusable. The sample results are rejected due to serious deficiencies in the ability to analyze the sample and to meet quality control criteria. The presence or absence of the analyte cannot be verified.

Qualification Code Reference Table

Project:

Qualifier	Organics	Inorganics
Н	Holding times were exceeded.	Holding times were exceeded.
S	Surrogate recovery was outside QC limits.	The sequence or number of standards used for the calibration was incorrect
С	Calibration %RSD or %D was noncompliant.	Correlation coefficient is <0.995.
R	Calibration RRF was <0.05.	%R for calibration is not within control limits.
В	Presumed contamination as indicated by the preparation (method) blank results.	Presumed contamination as indicated by the preparation (method) or calibration blank results.
L	Laboratory Blank Spike/Blank Spike Duplicate %R was not within control limits.	Laboratory Control Sample %R was not within control limits.
Q	MS/MSD recovery was poor or RPD high.	MS recovery was poor.
Е	Not applicable.	Duplicates showed poor agreement.
I	Internal standard performance was unsatisfactory.	ICP ICS results were unsatisfactory.
Α	Not applicable.	ICP Serial Dilution %D were not within control limits.
M	Tuning (BFB or DFTPP) was noncompliant.	Not applicable.
Т	Presumed contamination as indicated by the trip blank results.	Not applicable.
+	False positive – reported compound was not present.	Not applicable.
-	False negative – compound was present but not reported.	Not applicable.
F	Presumed contamination as indicated by the FB or ER results.	Presumed contamination as indicated by the FB or ER results.
\$	Reported result or other information was incorrect.	Reported result or other information was incorrect.
?	TIC identity or reported retention time has been changed.	Not applicable.

Qualification Code Reference Table Cont.

D	The analysis with this flag should not be used because another more technically sound analysis is available.	The analysis with this flag should not be used because another more technically sound analysis is available.
Р	Instrument performance for pesticides was poor.	Post Digestion Spike recovery was not within control limits.
DNQ	The reported result is above the method detection limit but is less than the reporting limit.	The reported result is above the method detection limit but is less than the reporting limit.
* , *	Unusual problems found with the data that have been described in Section II, "Sample Management," or Section III, "Method Analyses." The number following the asterisk (*) will indicate the report section where a description of the problem can be found.	Unusual problems found with the data that have been described in Section II, "Sample Management," or Section III, "Method Analyses." The number following the asterisk (*) will indicate the report section where a description of the problem can be found.

III. Method Analyses

A. EPA METHOD 1613B—Dioxin/Furans

Reviewed By: L. Calvin Date Reviewed: April 4, 2014

The sample listed in Table 1 for this analysis was validated based on the guidelines outlined in the MEC^{X} Data Validation Procedure for Dioxins and Furans (DVP-19, Rev. 0), USEPA Method 1613B, and the National Functional Guidelines Chlorinated Dioxin/Furan Data Review (2011).

- Holding Times: Extraction and analytical holding times were met. The water sample was extracted and analyzed within one year of collection.
- Instrument Performance: Instrument performance criteria were met. Following are findings associated with instrument performance.
 - o GC Column Performance: A Windows Defining Mix (WDM) containing the first and last eluting congeners of each descriptor and isomer specificity compounds was analyzed prior to the initial calibration sequence and at the beginning of each analytical sequence. The GC column performance in the calibrations was acceptable, with the height of the valley between the closely eluting isomers and 2,3,7,8-TCDD reported as less than 25%.
 - Mass Spectrometer Performance: The mass spectrometer performance was acceptable with the static resolving power greater than 10,000.
- Calibration: Calibration criteria were met.
 - o Initial Calibration: Initial calibration criteria were met. The initial calibration was acceptable with %RSDs ≤20% for the 15 native compounds (calibration by isotope dilution) and ≤35% for the two native and all labeled compounds (calibration by internal standard). The relative retention times and ion abundance ratios were within the Method 1613B control limits for all standards.
 - Continuing Calibration: Calibration verification (VER) consisted of a mid-level standard (CS3) analyzed at the beginning of the analytical sequence. The VER was acceptable with the concentrations within the acceptance criteria listed in Table 6 of EPA Method 1613B. The ion abundance ratios and relative retention times were within the method control limits.
- Blanks: The method blank had a detect below the reporting limit for OCDD at 0.0000072 µg/L; however, the concentration of OCDD in the associated sample significantly exceeded the method blank concentration and required no qualification. The method blank had no other detects above the estimated detection limit (EDL).

- Blank Spikes and Laboratory Control Samples: Recoveries were within the acceptance criteria listed in Table 6 of Method 1613B.
- Field QC Samples: Field QC samples were evaluated, and if necessary, qualified based on method blanks and other laboratory QC results affecting the usability of the field QC data. Any remaining detects were used to evaluate the associated site samples. Following are findings associated with field QC samples:
 - Field Blanks and Equipment Rinsates: This SDG had no identified field blank or equipment rinsate samples.
 - Field Duplicates: This SDG had no identified field duplicate samples.
- Internal Standards Performance: The labeled standard recoveries were within the acceptance criteria listed in Table 7 of Method 1613B. As 2,3,7,8-TCDF was not detected in the sample, confirmation analysis was unnecessary.
- Compound Identification: Compound identification was verified. The laboratory analyzed for polychlorinated dioxins/furans by EPA Method 1613B.
- Compound Quantification and Reported Detection Limits: Compound quantitation was verified by recalculating any sample detects and a representative number of blank spike concentrations. The laboratory calculated and reported compound-specific detection limits. Any detects below the laboratory lower calibration level were qualified as estimated, "J." Any detects between the EDL and the reporting limit (RL) were qualified as estimated, "J," and coded with "DNQ," in order to comply with the NPDES permit. Nondetects are valid to the EDL.

Isomer 1,2,3,6,7,8-HxCDF was reported as an EMPC in the sample. The result was qualified as an estimated nondetect, "UJ," at the level of the EMPC. Totals HxCDF, PeCDF, and TCDF were also flagged by the laboratory as containing one or more EMPC peaks. The results for the totals with EMPCs were qualified as estimated, "J."

B. EPA METHOD 200.7—Metals

Reviewed By: P. Meeks Date Reviewed: April 1, 2014

The sample listed in Table 1 for these analyses was validated based on the guidelines outlined in the MEC^X Data Validation Procedure for Metals (DVP-5, Rev. 0 and DVP-21, Rev. 0), EPA Method 200.7, Standard Method SM2340B, and the National Functional Guidelines for Inorganic Data Review (2010).

Holding Times: The analytical holding time, six months, was met.

- Calibration: Calibration criteria were met. The initial and continuing calibration recoveries were within 90-110%. CRDL/CRI recoveries were within the control limits of 70-130%.
- Blanks: Method blanks and CCBs had no detects affecting sample results.
- Interference Check Samples: Recoveries were within the control limits of 80-120%.
- Blank Spikes and Laboratory Control Samples: Recoveries were within 80-120%.
- Laboratory Duplicates: No laboratory duplicate analyses were performed.
- Matrix Spike/Matrix Spike Duplicate: MS/MSD analyses were performed on the sample in this SDG; however, no summary forms reporting the results were provided by the laboratory.
- Serial Dilution: No serial dilution analyses were performed.
- Sample Result Verification: Calculations were verified and the sample results reported on the sample result summary were verified against the raw data. No transcription errors or calculation errors were noted. When the sample results were qualified and the reviewer was able to clearly determine bias, detected results were qualified as either "J+" or "J-"; otherwise, bias was not indicated in the qualification. Any detects between the method detection limit and the reporting limit were qualified as estimated, "J," and coded with "DNQ," in order to comply with the NPDES permit. Reported nondetects are valid to the MDL.
- Field QC Samples: Field QC samples were evaluated, and if necessary, qualified based on method blanks and other laboratory QC results affecting the usability of the field QC data. Any remaining detects were used to evaluate the associated site samples. Following are findings associated with field QC samples:
 - Field Blanks and Equipment Rinsates: This SDG had no identified field blank or equipment rinsate samples.
 - o Field Duplicates: There were no field duplicate samples identified for this SDG.

C. VARIOUS EPA METHODS—General Minerals

Reviewed By: P. Meeks

Date Reviewed: March 26, 2014

The sample listed in Table 1 for these analyses was validated based on the guidelines outlined in the MEC^x Data Validation Procedure for General Minerals (DVP-6, Rev. 0), Standard Method for the Examination of Water and Wastewater Methods 2540D, 9221E, and 9221F, and the National Functional Guidelines for Inorganic Data Review (2010).

- Holding Times: The e. coli and fecal coliform analytical holding times are listed as immediate. As the sample was prepared within six hours of collection, no qualifications were required. TSS was analyzed within seven days of collection.
- Calibration: The TSS balance logs were acceptable. The control results were acceptable.
- Blanks: Not applicable to these methods.
- Blank Spikes and Laboratory Control Samples: TSS was recovered within the control limits of 85-115%. LCS samples are not applicable to biological methods.
- Laboratory Duplicates: A laboratory duplicate analysis was performed for e. coli and fecal coliform. The RPDs were 0%.
- Matrix Spike/Matrix Spike Duplicate: Not applicable to these methods.
- Sample Result Verification: Calculations were verified and the sample results reported on the sample result summary were verified against the raw data. No transcription errors or calculation errors were noted. When the sample results were qualified and the reviewer was able to clearly determine bias, detected results were qualified as either "J+" or "J-"; otherwise, bias was not indicated in the qualification. Any detects between the method detection limit and the reporting limit were qualified as estimated, "J," and coded with "DNQ," in order to comply with the NPDES permit. Reported nondetects are valid to the MDL.
- Field QC Samples: Field QC samples were evaluated, and if necessary, qualified based on method blanks and other laboratory QC results affecting the usability of the field QC data. Any remaining detects were used to evaluate the associated site samples. Following are findings associated with field QC samples:
 - Field Blanks and Equipment Rinsates: This SDG had no identified field blank or equipment rinsate samples.
 - Field Duplicates: There were no field duplicate samples identified for this SDG.

Validated Sample Result Forms: 440714211

Analysis Method E1613B

Sample Name ArroyoSimi-20140228 Matrix Type: WG Result Type: TRG

Sample Date: 2/28/2014 11:00:00 AM Validation Level: 3

Lab Sample Name: 440-71421-1

Analyte	Fraction	CAS No	Result Value	RL	MDL	Result Units	Lab Qualifier	Validation Qualifier	Validation Notes
1,2,3,4,6,7,8,9- Octachlorodibenzofuran (OCDF)	N	39001-02-0	0.0000819	0.0000961	0.00000311	ug/L	J	J	DNQ
1,2,3,4,6,7,8,9-Octachlorodibenzo- dioxin (OCDD)	p- N	3268-87-9	0.000881	0.0000961	0.00000323	ug/L	В		
1,2,3,4,6,7,8- Heptachlorodibenzofuran (HpCDF	N)	67562-39-4	0.0000380	0.0000480	0.00000211	ug/L	J	J	DNQ
1,2,3,4,6,7,8-Heptachlorodibenzo-pdioxin (HpCDD))- N	35822-46-9	0.000103	0.0000480	0.00000383	ug/L			
1,2,3,4,7,8,9- Heptachlorodibenzofuran (HpCDF	N)	55673-89-7		0.0000480	0.00000298	ug/L	U	U	
1,2,3,4,7,8-Hexachlorodibenzofura (HxCDF)	n N	70648-26-9		0.0000480	0.00000166	ug/L	U	U	
1,2,3,4,7,8-Hexachlorodibenzo-p- dioxin (HxCDD)	N	39227-28-6		0.0000480	0.00000213	ug/L	U	U	
1,2,3,6,7,8-Hexachlorodibenzofura (HxCDF)	n N	57117-44-9	0.00000958	0.0000480	0.00000156	ug/L	QJ	UJ	*Ш
1,2,3,6,7,8-Hexachlorodibenzo-p- dioxin (HxCDD)	N	57653-85-7		0.0000480	0.00000238	ug/L	U	U	
1,2,3,7,8,9-Hexachlorodibenzofura (HxCDF)	n N	72918-21-9		0.0000480	0.00000190	ug/L	U	U	
1,2,3,7,8,9-Hexachlorodibenzo-p- dioxin (HxCDD)	N	19408-74-3	0.00000520	0.0000480	0.00000209	ug/L	J	J	DNQ
1,2,3,7,8-Pentachlorodibenzofuran (PeCDF)	N	57117-41-6		0.0000480	0.00000258	ug/L	U	U	
1,2,3,7,8-Pentachlorodibenzo-p- dioxin (PeCDD)	N	40321-76-4		0.0000480	0.00000277	ug/L	U	U	
2,3,4,6,7,8-Hexachlorodibenzofura (HxCDF)	n N	60851-34-5		0.0000480	0.00000144	ug/L	U	U	
2,3,4,7,8-Pentachlorodibenzofuran (PeCDF)	N	57117-31-4		0.0000480	0.00000212	ug/L	U	U	
2,3,7,8-Tetrachlorodibenzofuran (TCDF)	N	51207-31-9		0.0000096	0.00000359	ug/L	U	U	
2,3,7,8-Tetrachlorodibenzo-p-dioxi (TCDD)	n N	1746-01-6		0.0000096	0.00000472	ug/L	U	U	
Total Heptachlorodibenzofuran (HpCDF)	N	38998-75-3	0.0000800	0.0000480	0.00000211	ug/L	J		
Total Heptachlorodibenzo-p-dioxir (HpCDD)	n N	37871-00-4	0.000225	0.0000480	0.00000383	ug/L			
Total Hexachlorodibenzofuran (HxCDF)	N	55684-94-1	0.0000930	0.0000480	0.00000144	ug/L	JQ	J	DNQ, *III
Total Hexachlorodibenzo-p-dioxin (HxCDD)	N	34465-46-8	0.0000242	0.0000480	0.00000209	ug/L	J	J	DNQ

Analysis Method	E161.	3B							
Fotal Pentachlorodibenzofuran PeCDF)	N	30402-15-4	0.0000370	0.0000480	0.00000212	ug/L	QΊ	J	DNQ, *III
Total Pentachlorodibenzo-p-dioxi PeCDD)	n N	36088-22-9		0.0000480	0.00000277	ug/L	U	U	
otal Tetrachlorodibenzofuran	N	55722-27-5	0.0000288	0.0000096	0.00000359	ug/L	Q	J	*III
Total Tetrachlorodibenzo-p-dioxi TCDD)	n N	41903-57-5		0.0000096	0.00000472	ug/L	U	U	
Analysis Method	SM23	240							
Sample Name Arr	oyoSimi-2	0140228	M	latrix Type:	WG	Res	ult Type: T	RG	
ample Date: 2/28/2014 11:0	00:00 AM	Valida	ation Level:	3					
Lab Sample Name: 440-	71421-1								
Analyte	Fraction	CAS No	Result Value	RL	MDL	Result Units	Lab Qualifier	Validation Qualifier	Validation Notes
Hardness as CaCO3	N	HARDNESSO CO3	CA210	0.33	0.17	mg/L			
Analysis Method	SM25	340D							
					WG Result Type: TRG				
Sample Date: 2/28/2014 11:0	00:00 AM		Mation Level:		WG	Res	ult Type: Ti	RG	
Sample Date: 2/28/2014 11:0	·	Valida	ation Level:		wg MDL	Result	Lab	Validation	
Sample Date: 2/28/2014 11:0 Lab Sample Name: 440- Analyte	00:00 AM 71421-1	Valida	ation Level:	3			-		Validation Notes
cab Sample Name: 440-Analyte Cotal Suspended Solids (TSS)	00:00 AM 71421-1 Fraction	Valida CAS No TSS	Result Value	3 RL	MDL	Result Units	Lab	Validation	
Cample Date: 2/28/2014 11:0 Lab Sample Name: 440- Analyte Cotal Suspended Solids (TSS) Analysis Method	00:00 AM 71421-1 Fraction	CAS No TSS	Result Value	3 RL	MDL	Result Units mg/L	Lab	Validation Qualifier	
Sample Date: 2/28/2014 11:0 Lab Sample Name: 440- Analyte Total Suspended Solids (TSS) Analysis Method Sample Name Arm	71421-1 Fraction N SM92 coyoSimi-2	CAS No TSS 221E 20140228	Result Value	RL 25 Tatrix Type:	MDL	Result Units mg/L	Lab Qualifier	Validation Qualifier	
Sample Date: 2/28/2014 11:0 Cab Sample Name: 440- Analyte Fotal Suspended Solids (TSS) Analysis Method Sample Name Ari Sample Date: 2/28/2014 11:0	71421-1 Fraction N SM92 coyoSimi-2	CAS No TSS 221E 20140228	Result Value	RL 25 Tatrix Type:	MDL	Result Units mg/L	Lab Qualifier	Validation Qualifier	
Sample Date: 2/28/2014 11:0 Lab Sample Name: 440- Analyte Fotal Suspended Solids (TSS) Analysis Method Sample Name Ari Sample Date: 2/28/2014 11:0	71421-1 Fraction N SM92 royoSimi-2 10:00 AM	CAS No TSS 221E 20140228 Valida	Result Value	RL 25 Tatrix Type:	MDL	Result Units mg/L	Lab Qualifier	Validation Qualifier	Notes
Sample Date: 2/28/2014 11:0 Lab Sample Name: 440- Analyte Total Suspended Solids (TSS) Analysis Method Sample Name Arr Sample Date: 2/28/2014 11:0 Lab Sample Name: 440-	71421-1 Fraction N SM92 CoyoSimi-2 00:00 AM 71421-1	CAS No TSS 221E 20140228 Valida	Result Value 460 Mation Level: Result Value	RL 25 Iatrix Type:	MDL 13 WG	Result Units mg/L Result	Lab Qualifier ult Type: The	Validation Qualifier RG	Notes Validation
Cample Date: 2/28/2014 11:0 Lab Sample Name: 440- Analyte Cotal Suspended Solids (TSS) Analysis Method Sample Name Arr Sample Date: 2/28/2014 11:0 Lab Sample Name: 440- Analyte	71421-1 Fraction N SM92 royoSimi-2 10:00 AM 71421-1 Fraction	CAS No TSS 221E 20140228 Valida CAS No COLIFORME	Result Value 460 Mation Level: Result Value	RL 25 Tatrix Type: 3	MDL 13 WG MDL	Result Units Result Units	Lab Qualifier ult Type: Ti Lab Qualifier	Validation Qualifier RG	Notes Validation
Cample Date: 2/28/2014 11:0 Lab Sample Name: 440- Analyte Cotal Suspended Solids (TSS) Analysis Method Sample Name Arr Sample Date: 2/28/2014 11:0 Lab Sample Name: 440- Analyte Gecal Coliform Bacteria Analysis Method	71421-1 Fraction N SM92 ToyoSimi-2 00:00 AM 71421-1 Fraction N	CAS No TSS 221E 20140228 Valida CAS No COLIFORME	Result Value 460 Mation Level: Result Value FEC600	RL 25 Tatrix Type: 3	MDL 13 WG MDL	Result Units Mesult Result Units mpn/100	Lab Qualifier ult Type: Ti Lab Qualifier	Validation Qualifier RG Validation Qualifier	Notes Validation
Cample Date: 2/28/2014 11:0 Lab Sample Name: 440- Analyte Cotal Suspended Solids (TSS) Analysis Method Sample Name Arr Cample Date: 2/28/2014 11:0 Lab Sample Name: 440- Analyte Fecal Coliform Bacteria Analysis Method Sample Name Arr	71421-1 Fraction N SM92 ToyoSimi-2 10:00 AM 71421-1 Fraction N SM92 ToyoSimi-2 ToyoSimi-2	CAS No TSS 221E 20140228 Valida CAS No COLIFORME AL 221F 20140228	Result Value 460 Mation Level: Result Value FEC600	RL 25 Latrix Type: 3 RL 1.8	MDL 13 WG MDL 0	Result Units Mesult Result Units mpn/100	Lab Qualifier ult Type: The state of the st	Validation Qualifier RG Validation Qualifier	Notes Validation
Cotal Suspended Solids (TSS) Analyte Cotal Suspended Solids (TSS) Analysis Method Sample Name Arrayander 2/28/2014 11:0 Analyte Cotal Suspended Solids (TSS) Analysis Method Sample Name: 440-440-440-440-440-440-440-440-440-440	71421-1 Fraction N SM92 ToyoSimi-2 10:00 AM 71421-1 Fraction N SM92 ToyoSimi-2 ToyoSimi-2	CAS No TSS 221E 20140228 Valida CAS No COLIFORME AL 221F 20140228	Result Value 460 Mation Level: Result Value TEC600	RL 25 Latrix Type: 3 RL 1.8	MDL 13 WG MDL 0	Result Units Mesult Result Units mpn/100	Lab Qualifier ult Type: The state of the st	Validation Qualifier RG Validation Qualifier	Notes Validation

Wednesday, February 18, 2015 Page 2 of 2

1.8

0

mpn/100

ECOLI

N

1600

Escherichia coli