



Via Email to losangeles@waterboards.ca.gov

August 15, 2019 In reply refer to SHEA-116095

Information Technology Unit Los Angeles Regional Water Quality Control Board 320 West 4th Street, Suite 200 Los Angeles, California 90013

Subject:

Second Quarter 2019 NPDES Discharge Monitoring Report

Compliance File CI-6027 and NPDES No. CA0001309

Santa Susana Field Laboratory Ventura County, California

The Boeing Company (Boeing) hereby submits this Discharge Monitoring Report (DMR) for the Santa Susana Field Laboratory (Santa Susana Site) for the period of April 1 through June 30, 2019 (Second Quarter 2019). This DMR was prepared as required by, and in accordance with the National Pollutant Discharge Elimination System Permit No. CA0001309 (NPDES Permit) issued by the Los Angeles California Regional Water Quality Control Board (Regional Board) in 2015. The NPDES Permit covers the entire Santa Susana Site, which includes approximately 2,400 acres owned by Boeing, approximately 450 acres owned by the United States and administered by the National Aeronautics and Space Administration (NASA), and approximately 290 acres of Boeing's land for which the Department of Energy (DOE) has assumed responsibility for soil remediation.

In addition to reporting sampling results from any sampling that occurred during the Second Quarter 2019, this DMR discusses the steps taken in response to the November 2018 Woolsey Wildfire, which caused a substantial loss of vegetation at the Santa Susana Site and destroyed many previously installed controls identified as best management practices (BMPs). BMPs include, as examples, fiber rolls, sandbags, riprap, hydromulch, biofilters, bioswales, stormwater conveyance pipelines, and outfall monitoring equipment. Before the wildfire, naturally occurring vegetation, vegetation established by hydroseed, and BMPs aided in controlling soil erosion (detachment of soil particles from stabilized surfaces) and transport of soil containing naturally occurring constituents in stormwater. To reduce the potential for soil erosion after the fire and help establish vegetation regrowth, numerous activities were implemented as soon as feasible to restore the damaged natural and/or engineered water quality BMPs and facilities. During the Second Quarter 2019, Boeing continued to assess damage to the BMPs and Boeing's property in general caused by the wildfire, repaired/replaced/upgraded the damaged BMPs, and installed additional BMPs (needed because of the vegetation destroyed by the fire) across the Santa Susana Site to reduce sediment and soil in surface water flow. A more detailed discussion of these post-wildfire restoration efforts is provided under the heading "SECOND QUARTER 2019 SANTA SUSANA SITE SWPPP/BMP ACTIVITIES."

Hard copies of this DMR are available to the public at the California State University Northridge Oviatt Library, the Simi Valley Public Library, and the Platt Branch of the Los Angeles Public Library. An electronic version of this DMR is located at: http://www.boeing.com/principles/environment/santa-susana/monitoring-reports.page



SECOND QUARTER 2019 DMR CONTENTS

This DMR includes the following sections and appendices:

- Discharge and Sample Collection Summary: This section describes the number of rain events, the number of samples collected, sample dates, and sample locations during the Second Quarter 2019. Table I summarizes the Second Quarter 2019 sampling record by outfall or location and sample type collected per the requirements of the NPDES Permit.
- Second Quarter 2019 Receiving Water Surveys: This section summarizes the receiving water surveys required by the NPDES Permit.
- Second Quarter 2019 Summary of Exceedances and/or Non-Compliance: This section summarizes the Second Quarter 2019 sample results that exceeded NPDES Permit Limits, Benchmarks, and Receiving Water Limits, and the potential causes thereof.
- Second Quarter 2019 Santa Susana Site Stormwater Pollution Prevention Plan (SWPPP)/BMP Activities: This section presents the Santa Susana Site SWPPP and BMP-related activities implemented in the Second Quarter 2019 associated with Woolsey Wildfire Vegetation Restoration as well as activities associated with NASA, DOE, the Stormwater Expert Panel (Expert Panel), the Northern Drainage, and the Outfall 001/002 BMP Compliance Report. Table II summarizes typical BMP-related activities that occur at outfalls every quarter. Table III summarizes specific BMP activities completed during the Second Quarter 2019 by outfall location.
- Annual Comprehensive Site Compliance Evaluation Report: This section discusses the annual site compliance evaluation.
- **Bioassessment Monitoring:** This section discusses the bioassessment review required by the NPDES Permit.
- SWPPP, BMP Plan, and Spill Contingency Plan Status and Effectiveness Report: This section discusses updates to the SWPPP, BMP Plan, and Spill Contingency Plan Status and Effectiveness Report for 2019.
- Figure 1 shows the stormwater collection conveyance system, the Bell Creek Receiving Water sampling location (RSW-001, Outfall 002), and Santa Susana Site features; Figure 2 shows the Arroyo Simi Receiving Water (RSW-002, Frontier Park) sampling location and upstream monitoring location.
- Appendix A summarizes the rainfall measured at the Santa Susana Site during the Second Quarter 2019.
- Appendix B tabulates waste shipment details during the Second Quarter 2019.
- Appendix C presents chemical analytical results from the Second Quarter 2019 stormwater and/or receiving water sample discharge monitoring in tabular form by outfall locations, constituents evaluated (analytes), sample dates, and data validation qualifiers.
- Appendix D contains copies of the laboratory analytical reports, chain-of-custody forms, and data validation reports.
- Appendix E presents the Annual Comprehensive Site Compliance Evaluation Report.
- Appendix F presents the Second Quarter 2019 Bioassessment Sampling Report.



DISCHARGE AND SAMPLE COLLECTION SUMMARY

The Santa Susana Site had one qualifying rain event during the Second Quarter 2019 that measured greater than 0.1 inch of rainfall within a 24-hour period and were preceded by at least 72 hours of dry weather (Appendix A). Automated flow-weighted composite samplers (autosamplers) were set in preparation for all anticipated rain events. No discharge occurred at any of the outfalls; therefore, no samples were collected. There were no changes in the discharge as described in the NPDES Permit during the reporting period.

One quarterly offsite receiving water sample was collected at the Arroyo Simi location (RSW-002, Frontier Park; see Figure 2). The annual sediment sample was also collected at the Arroyo Simi–Frontier Park location on April 24, 2019.

Table I summarizes the Second Quarter 2019 sampling record by location, sample frequency, and sample type collected per NPDES Permit requirements and results are included in Appendix C.

TABLE I: Sampling Record during the Second Quarter 2019

Date	Outfall/Location	Sample Frequency	Sample Type
4/24/2019	Arroyo Simi Receiving Water (RSW-002, Frontier Park)	Quarterly Surface Water, Annual Sediment	Grab

All analyses were conducted at analytical laboratories certified by the State Water Resources Control Board (SWRCB) for such analyses (i.e., all have current certification from the Environmental Laboratory Accreditation Program [ELAP] established by the California Environmental Laboratory Improvement Act) or have been approved by the SWRCB Executive Officer in accordance with current U.S. Environmental Protection Agency (EPA) guideline procedures or as specified in the NPDES Permit. Laboratory analytical reports, including validation reports and notes, are included in Appendix D. Attachment H of the NPDES Permit presents the SWRCB's minimum levels laboratories are expected to achieve for reporting and determining compliance with NPDES Permit Limits. The analytical laboratory achieved these minimum levels in the Second Quarter 2019 except when reporting limits were above the minimum levels (generally due to matrix). In cases where the NPDES Permit Limit was less than the reporting limit and minimum level, the reporting limit was used to determine compliance.

SECOND QUARTER 2019 RECEIVING WATER SURVEYS

The receiving water monitoring program required by the Permit includes surveys of Bell Creek, Dayton Canyon Creek, and Arroyo Simi. Observations are made only during discharge from Outfalls 002, 008, and 009, respectively, and at most monthly during periods of multiple flow events. During Second Quarter 2019, Outfalls 002, 008, and 009 did not discharge, thus, no receiving water surveys were conducted.

SECOND QUARTER 2019 SUMMARY OF EXCEEDANCES AND/OR NON-COMPLIANCE

No surface water discharges occurred from the Santa Susana Site during Second Quarter 2019. As such, there are no onsite compliance issues to report for this period. Additionally, in the quarterly surface water sample and the annual sediment sample collected at Arroyo Simi sampling location (RSW-002, Frontier Park) in Simi Valley, no constituents exceeded receiving water or sediment limits.



SECOND QUARTER 2019 SANTA SUSANA SITE SWPPP/BMP ACTIVITIES

Boeing implemented significant BMP activities in compliance with the Site-Wide SWPPP (Haley & Aldrich, 2018) to assist in improving stormwater quality and compliance at the Santa Susana Site. Table II summarizes typical BMP-related activities that occur at outfalls every quarter.

TABLE II: Routine Quarterly Outfall BMP Activities

BMP Activities			Vir. 1920-1938			Out	falls					
BIVIP ACTIVITIES	001	002	003	004	005	006	007	008	009	010	011	018
Conducted erosion, sediment control, and drainage stabilization inspections and performed maintenance around the perimeter of the outfall, the drainage/watershed, and areas of disturbance or sparse vegetation.	х	х	х	х	х	х	х	Х	х	x	х	х
Inspected the flume for sediment/debris.	Х	Х	Х	Х	N/A	Х	N/A	Х	Х	Х	N/A	х
Inspected the weir for sediment/debris.	N/A	N/A	N/A	N/A	N/A	N/A	N/A	N/A	N/A	N/A	Х	N/A
Cleaned the sample box of sediment and debris, checked for the presence of animals, and performed weed abatement as needed.	х	х	х	х	х	х	х	х	N/A	х	х	х
Checked the flow meter control box for the presence of debris and/or animals.	х	х	х	х	N/A	х	N/A	х	х	х	х	х
Cleaned the outfall area of sediment and debris and performed weed abatement as needed.	х	х	х	х	х	х	х	х	х	х	х	х
Reset the flow meter and replaced the tape monthly.	Х	Х	Х	Х	N/A	Х	N/A	Х	Х	Х	Х	Х
Conducted maintenance inspections of the stormwater conveyance system.	N/A	N/A	х	х	х	х	х	N/A	N/A	х	х	Х
Conducted maintenance inspections of the stormwater retention system.	N/A	N/A	Х	х	х	х	х	N/A	N/A	х	х	х
Conducted maintenance inspections of the flow-through structure.	N/A	N/A	х	х	N/A	х	N/A	N/A	N/A	х	х	N/A

Notes:

X = BMP activity is applicable to the outfall and was completed in Second Quarter 2019.

N/A = BMP activity is not applicable to the outfall because the outfall does not have a flume, sample box, flow meter, retention system or flow-through structure or is not part of the stormwater conveyance system.

In addition to SWPPP-related activities, specific BMP projects included: Woolsey Wildfire Vegetation Restoration, NASA, DOE, Expert Panel, Northern Drainage, and Outfall 001/002. These are discussed in more detail below.



Woolsey Wildfire Vegetation Restoration Activities

In November 2018, the Woolsey Wildfire burned approximately 80% of the Santa Susana Site destroying telephone poles, electrical lines, water conveyance lines, aluminum walkways and stairs, 24-hour composite sampling equipment, stormwater BMPs, and a substantial amount of vegetation. The Expert Panel initiated a post-wildfire source investigation to better understand how the wildfire impacted the quantity and quality of stormwater discharges during subsequent storm events. The Expert Panel met with the Regional Board on May 9, 2019 to share their initial observations and results of this investigation. The observations and findings from that meeting and subsequent analysis will be provided in their 2019 Annual Report. To reduce the impact of the ash and charred materials on stormwater, restore BMPs, and facilitate vegetation regrowth, Boeing implemented numerous the activities described in Table III were implemented as soon as feasible following extinction of the wildfire onsite.

Most of the repair work related to wildfire damage, including the operation of the stormwater treatment system at OU-18, was completed in the First Quarter of 2019 under the oversight and direction of the Regional Board and Stormwater Expert Panel and is detailed in the First Quarter DMR and First Quarter BMP Compliance Report. During the Second Quarter 2019, Boeing continued to repair/replace/upgrade remaining damaged BMPs and installed additional BMPs across the Santa Susana Site to reduce sediment and constituents in surface water flow. Table III summarizes the additional activities completed during the Second Quarter 2019 by outfall or BMP location.

TABLE III: Additional Second Quarter 2019 BMP Activities

Outfall or BMP Location	BMP Activities During Second Quarter 2019
001	Reconstructed the foundation under the sampling shed which was damaged due to the Woolsey Wildfire and subsequent heavy rains. Performed road maintenance. Performed weed abatement
002	Performed road maintenance. Applied a 2-part epoxy to the flume.
009	Replaced deteriorated sandbags at stormwater drop inlet at the top of the steel stairway.
010	Cleaned up leaves and vegetation encroaching into screen on perimeter of Media Bed. Performed road maintenance. Removed fiber roll at locations stabilized with vegetation.
011	Replaced broken/damaged fiber roll. Installed new autosampler coverage. Removed damaged sandbags. Bolted the new stormwater conveyance pump and plumbed the suction and discharge line.
012	Fused the HDPE liner at Outfall 012. Performed weed abatement on the road into the Outfall and around the spillway.
018	Applied epoxy paint on the flume.
Former Shooting Range	Removed fiber roll along the walking trail at locations stabilized with vegetation. Removed sediment from behind the upper check structure.
Perimeter Pond	Performed road maintenance.
R-1 Pond	Removed and disposed of damaged stormwater conveyance pipeline. Removed and disposed of old cement blocks. Reapplied gravel along the walkway and the intake pump pad.
R-2A Pond	Installed a new flow meter on the 12" pipeline for the stormwater conveyance pumps. Installed a new flow meter on the 10" pipeline for the backup Charles King Pump. Installed air release valves on the stormwater conveyance pipelines.



Outfall or BMP Location	BMP Activities During Second Quarter 2019
Outfall 011 Stormwater Treatment System	Bolted and chained the intake pipeline to the Perimeter Pond stormwater conveyance pipeline. Installed new 10" HDPE to allow the stormwater treatment system to operate in recirculation mode and transfer stormwater from Perimeter Pond. Anchored and secured the intake pumps. Hydrotested the filter feed pumps. Replaced the mechanical seals on Filter Feed Pump 105 and 106. Repaired minor leaks on the sodium hydroxide line. Performed weed abatement as needed. Assembled and installed new site control barriers. Installed signage on the flammable cabinets.
Outfall 018 Stormwater Treatment System	Bolted and chained the stormwater conveyance pipeline from R-2A Pond to Silvernale Pond. Completed repairs to the air compressors and performed a function test of the units. Constructed new cement walkways. Repaired minor leaks in the Sodium Hydroxide and Aluminum Sulfate storage sheds. Performed weed abatement as needed. Assembled and installed new site control barriers. Installed air release valves on the discharge pipeline. Installed signage on the flammable cabinets.

NASA-Related Activities

Demolition BMPs and stormwater control activities covered by NASA's Construction SWPPP (dated May 16, 2017) for the Alfa and Bravo areas are inspected in accordance with the Construction General Permit (CGP). All demolition and soil disturbance activities were completed in 2018. During the Second Quarter 2019, NASA maintained fiber roll as linear sediment controls, maintained silt fencing, and maintained hydroseeded areas within these sites where construction activities had been completed.

Demolition BMPs and stormwater control activities covered by NASA's Construction SWPPP (dated February 21, 2017) for the Delta Area are inspected in accordance with the CGP. During the Second Quarter 2019, the RWQCB issued a notice of termination (NOT) for this SWPPP.

Demolition BMPs and stormwater control activities covered by NASA's Construction SWPPP (dated December 4, 2017) in the Coca Test Stand Area are inspected in accordance with the CGP. All demolition and soil disturbance activities in the Coca Test Stand Area were completed in Fourth Quarter 2018. During the Second Quarter 2019, NASA maintained fiber roll as linear sediment controls and maintained sandbags within completed demolition areas.

Demolition BMPs and stormwater control activities covered by NASA's Construction SWPPP (dated September 20, 2018) for the LOX and Bravo Areas are inspected in accordance with the CGP. During the Second Quarter 2019, NASA completed demolition activities in these areas and maintained fiber roll as linear sediment controls and maintained sandbags.

DOE Related Activities

DOE reported no BMP-related activities during the Second Quarter 2019.

Expert Panel-Related Activities

The BMP activities discussed below were performed, commenced, or completed during the Second Quarter 2019 in coordination with the Expert Panel.



B-1 Area

The B-1 Area BMPs include:

- A sedimentation basin, constructed in 2012;
- A media filter, constructed in 2012; and
- An upper parking lot media filter, constructed in 2017.

The Second Quarter 2019 activities included continued BMP inspections and clearing the areas of sediment and debris.

Culvert Modifications

Twelve culvert modifications (CMs) were constructed in 2009 at various locations at or along the main road adjacent to the Northern Drainage. The CMs were designed to treat stormwater from roads and/or the surrounding hillsides. The Second Quarter 2019 activities included:

- BMP inspections, including the culvert inlets and riprap check dams;
- Cleaned basins free of sediment or debris at CM-1, 3, 4, 5, and 10;
- Removed the accumulated sediment within the drop inlet structure; and
- Repaired the metal culvert channel at CM-3.

Former Building 1436 Detention Bioswales

Two detention bioswales were constructed at the former Building 1436 following its removal in Third Quarter 2014. The graded surface was hydroseeded, and more than 2,900 native plantings were installed in December 2014. The bioswales were designed to capture, pretreat, and detain stormwater from the adjacent parking lot and from approximately 13.9 acres of drainage area east and upgradient prior to releasing the stormwater to the former Instrument and Equipment Laboratories (IEL) storm drain, where flow is diverted to the lower lot biofilter for treatment. The Second Quarter 2019 activities included BMP inspections and invasive plant removal adjacent to and within the bioswales. Replaced wattles at the inlet to the bioswale.

Lower Lot Biofilter

The lower lot biofilter is a stormwater treatment BMP designed and built to capture, convey, and treat stormwater from the lower parking lot and former IEL watershed. The lower lot biofilter consists of a 30,000-gallon cistern, a stormwater conveyance line, a sedimentation basin, and a media biofilter.

The Second Quarter 2019 activities included inspections to verify that the sedimentation basin and biofilter were free of sediment and debris, checks of the cistern area and pump, and inspections of surrounding BMPs. Approximately 69,600 gallons of stormwater were pumped from the cistern to the sedimentation basin during the Second Quarter 2019. The Second Quarter 2019 activities included weed abatement as needed.

NASA Expendable Launch Vehicle (ELV) Area BMPs

BMPs and drainage improvements were installed between June and October 2013 at the NASA ELV to improve the quality of stormwater from the ELV area. After being pumped from the cistern at the bottom of the swale to the ELV system, stormwater is gravity-driven through the tank system, starting with the settling tanks, then through the filter media tank, before discharging to a tributary that flows to Outfall 009. In the



Second Quarter 2016, a sandbag berm was placed across the ELV asphalt swale to divert stormwater toward CM-1 for treatment instead of directly discharging to the Northern Drainage. The ELV system was not operational during the Second Quarter 2019 due to not having power at the BMP location. The Second Quarter 2019 activities included BMP inspections.

Administration Area Inlet Filters

Four storm drain inlets were modified with either drop inlet filters or weighted wattles filled with media mixtures during the Second Quarter 2017. At the inlet closest to the lower lot, a storm drain filter sock was placed upstream of the inlet to increase solids settling. The Second Quarter 2019 activities included BMP inspections and removed accumulated sediment in the basin.

Well 13 Road

Sandbag berms located near the culvert inlet and downgradient of the hydroseeded area were reinforced and increased in height during Fourth Quarter 2017. The Second Quarter 2019 activities included BMP inspections and replaced deteriorated sandbags at stormwater drop inlet at the top of the steel stairway to Outfall 009.

Upper Parking Lot Media Filter

Construction of a media filter at the northeast corner of the upper parking lot was completed during the Second Quarter 2017. This BMP included a new media filter similar in style to the B-1 media filter and designed to treat runoff from parts of the parking lot as well as parts of the adjacent Entrance Road. The Second Quarter 2019 activities included BMP inspections and removed sediment and debris in and around the media bed.

Former Shooting Range

Prior to the Second Quarter 2019, existing BMPs at the Former Shooting Range consisted of:

- Slope stabilization measures (i.e., vegetation planting areas);
- Riprap berms along the Northern Drainage;
- A culvert maintenance media filter;
- Fiber rolls:
- Sandbag berm;
- Silt fencing;
- Water bar across the trail;
- Three check structures on the Northern trail;
- Sandbags with fiber rolls;
- A check structure at the dissipater; and
- Hydroseeding.

The entire area where shot was deposited continues to benefit from the growth of dense vegetation which shields lead shot from direct contact with or dislodging due to precipitation.



The Second Quarter 2019 activities included BMP inspections, removing/replacing damaged fiber roll, and removing sediment buildup behind check structures at the Sage Ranch Walking Trail.

NASA and Boeing BMP Monitoring-Related Activities

In addition to activities performed in coordination with the Expert Panel described above, BMP performance monitoring samples were collected in the watershed associated with Outfall 009 during the Second Quarter 2019. These samples will be reported by the Expert Panel in their 2019 Annual Report.

Non-Industrial Sources Special Studies

Non-industrial sources special studies are intended to help identify source pollutants within various watersheds. Onsite and offsite samples were not collected during the Second Quarter 2019.

Northern Drainage BMPs

Boeing restored the Northern Drainage (Outfall 009) following cleanup activities performed under the Department of Toxic Substance Control oversight and in accordance with the requirements of the Regional Board's Cleanup and Abatement Order No. R4-2007-0054 (Regional Water Quality Control Board, 2007). The restoration and mitigation activities proposed in the Northern Drainage Restoration, Mitigation, and Monitoring Plan (RMMP)¹ were implemented in 2012. In accordance with the RMMP, regular maintenance, monitoring, and reporting were implemented in the Northern Drainage from 2012 through the Third Quarter 2017 for the stream's plant biology and geomorphology. The successful restoration and mitigation of the Northern Drainage per the success criteria of the RMMP were documented in the fifth and final Annual Mitigation Monitoring Report (Haley & Aldrich, 2017). Based on the success of the project, Boeing requested that the Regional Board provide written notice stating that Boeing had complied with all terms of the Cleanup and Abatement Order and Boeing's obligations under the Order would therefore be terminated. Boeing will continue to inspect the Northern Drainage BMPs annually and maintain them on an as-needed basis. A RMMP-related inspection of Northern Drainage BMPs was performed during Second Quarter 2019. The primary channel and major tributaries of the Northern Drainage were not burned during the Woolsey Wildfire - only areas in the southern portion of the Outfall 009 watershed upstream of the culvert modifications were burned.

Outfall 001/002 BMP Compliance Report Related Activities

Boeing submitted a BMP Compliance Report to the Regional Board on June 16, 2017, that discussed activities to reduce or eliminate benchmark exceedances for samples collected on January 21, 2017, from drainage at Outfalls 001 (iron, lead, manganese, and TCDD TEQ) and 002 (chronic toxicity and iron; Boeing, 2017). The BMP activities were completed during the Third Quarter 2017.

Boeing submitted a second BMP Compliance Report to the Regional Board on April 15, 2019, that discussed activities to reduce or eliminate benchmark exceedances for samples collected on December 7, 2018 from drainage at Outfall 002 (copper, gross alpha, iron, lead, selenium, and zinc). The BMP recommendations will be completed before the onset of the rainy season.

Boeing has submitted a third BMP Compliance Report to the Regional Board on July 12, 2019 to discuss activities to reduce or eliminate benchmark exceedances occurring during First Quarter 2019 associated with Outfall 002 (arsenic, manganese, sulfate, and TCDD TEQ). The BMP recommendations will be completed before the onset of the rainy season.

¹ Available at: http://www.boeing.com/principles/environment/santa-susana/technical-reports.page



Boeing and the Expert Panel will continue to monitor and evaluate the effectiveness of BMPs within the watersheds of Outfall 001 and Outfall 002 as discussed in the 2018 Expert Panel Annual Report (Geosyntec and the Expert Panel, 2018). A discussion of next steps and recommendations for these watersheds will be included in the upcoming 2019 Expert Panel Annual Report.

Other BMP activities

BMP observations and maintenance inspections were conducted in conformance with the Site-Wide SWPPP (Haley & Aldrich, 2018) at and around the former test stands Alfa and Bravo and former Advanced Propulsion Test Facility.

ANNUAL COMPREHENSIVE SITE COMPLIANCE EVALUATION REPORT

The annual comprehensive site compliance evaluation was conducted in May 2019 and a summary is included in Appendix E.

BIOASSESSMENT MONITORING

A bioassessment review was conducted at the Santa Susana Site on April 24, 2019 to evaluate water quality conditions in the tributary to Arroyo Simi downstream of Outfall 009 and the tributary to the Los Angeles River downstream of Outfall 001 in accordance with NPDES Permit requirements. The methods, procedures, and results of the bioassessment are reported in the Bioassessment Monitoring Report included in Appendix F. Note that there was insufficient water flow to conduct the bioassessment monitoring in the second quarter of 2019.

SWPPP, BMP PLAN, AND SPILL CONTINGENCY PLAN STATUS AND EFFECTIVENESS REPORT

The SWPPP, BMP Plan, and Spill Contingency Plan (heretofore referred to as the Spill Prevention and Response Plan [SPRP]) are implemented and the effectiveness is evaluated by Boeing annually. The SWPPP, BMP Plan, and SPRP were reviewed following the annual comprehensive site compliance evaluation in May 2019 (Appendix E) and will be issued in the Third Quarter 2019.

CONCLUSIONS

Boeing continues to improve water quality at stormwater discharge locations at the Santa Susana Site through methods designed to preserve the natural conditions in the watershed to the maximum extent feasible by implementing distributed, sustainable erosion control/restoration measures. The Expert Panel is reviewing the data collected this year and will make BMP and monitoring recommendations that will be communicated in the 2019 Annual Report.

FACILITY CONTACT

If there are any questions regarding this report or its enclosures, you may contact Mr. Jeffrey Wokurka of Boeing at (818) 466-8800.



CERTIFICATION

I certify under penalty of law that this document and all attachments were prepared under my direction or supervision in accordance with a system designed to assure that qualified personnel properly gather and evaluate the information submitted.

Based on my inquiry of the person or persons who manage the system or those persons directly responsible for gathering the information, the information submitted is, to the best of my knowledge and belief, true, accurate, and complete. I am aware that there are significant penalties for submitting false information, including the possibility of fine and imprisonment for knowing violations.

Executed on the 15th of August 2019 at The Boeing Company, Seal Beach, CA Site.

Sincerely,

Kim O'Rourke

Remediation Program Manager Environment, Health & Safety

Enclosures:

References

Figure 1 – Site Map with Stormwater Collection and Conveyance System and Site Features

Figure 2 – Arroyo Simi Receiving Water (RSW-002, Frontier Park) Sampling Location and Upstream Monitoring Point

Appendix A – Second Quarter 2019 Rainfall Data Summary

Appendix B - Second Quarter 2019 Waste Shipment Summary Tables

Appendix C - Second Quarter 2019 Discharge Monitoring Data Summary Tables

Appendix D – Second Quarter 2019 Analytical Laboratory Reports, Chain of Custody Forms, and Validation Reports

Appendix E – Annual Comprehensive Site Compliance Evaluation Report

Appendix F – Second Quarter 2019 Bioassessment Sampling Report

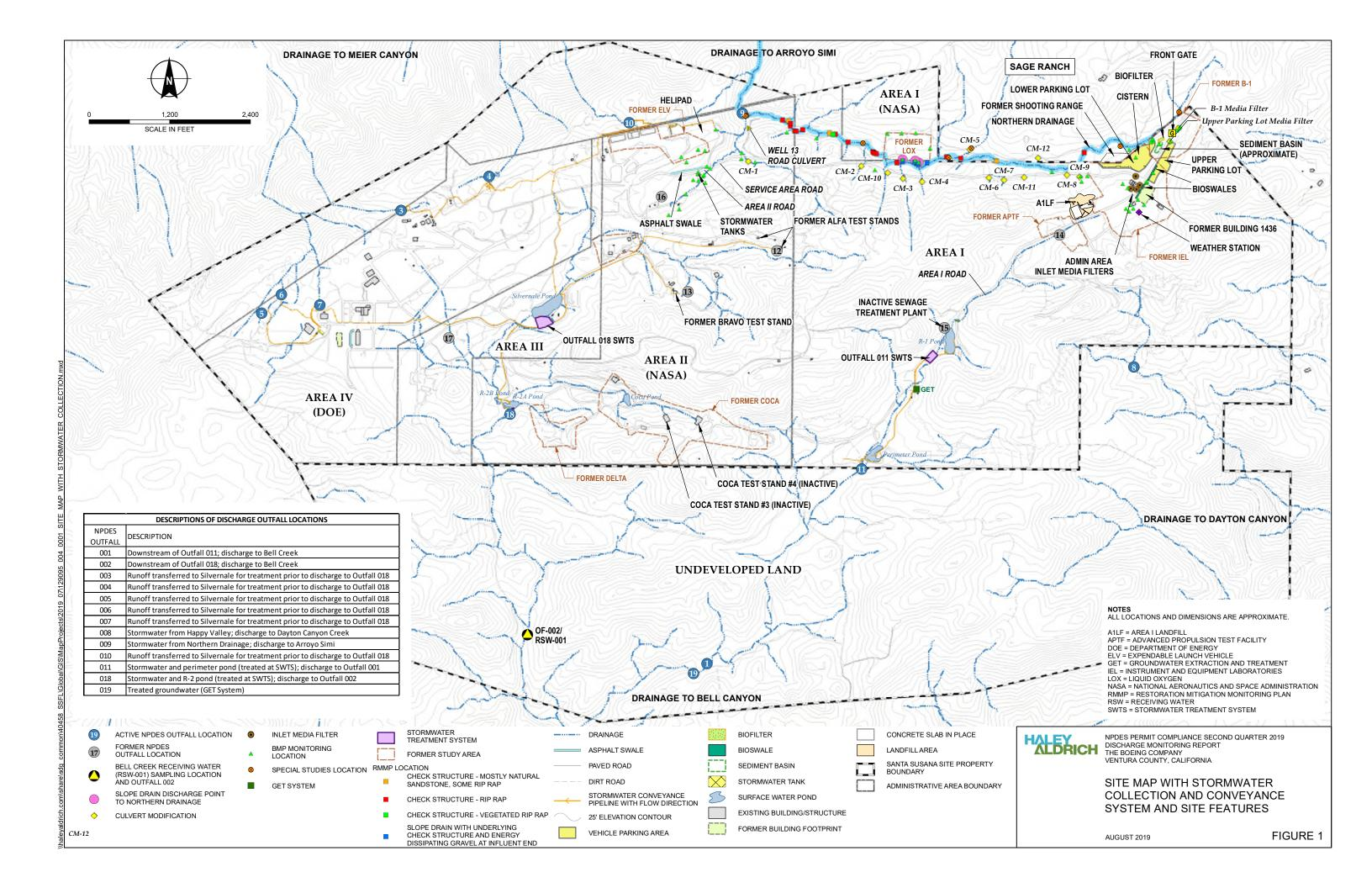
Los Angeles Regional Water Quality Control Board; Attn: Ms. Cassandra Owens California Department of Toxic Substances Control; Attn: Mr. Mark Mallnowski California State University Northridge Oviatt Library Simi Valley Public Library
Los Angeles Public Library, Platt Branch

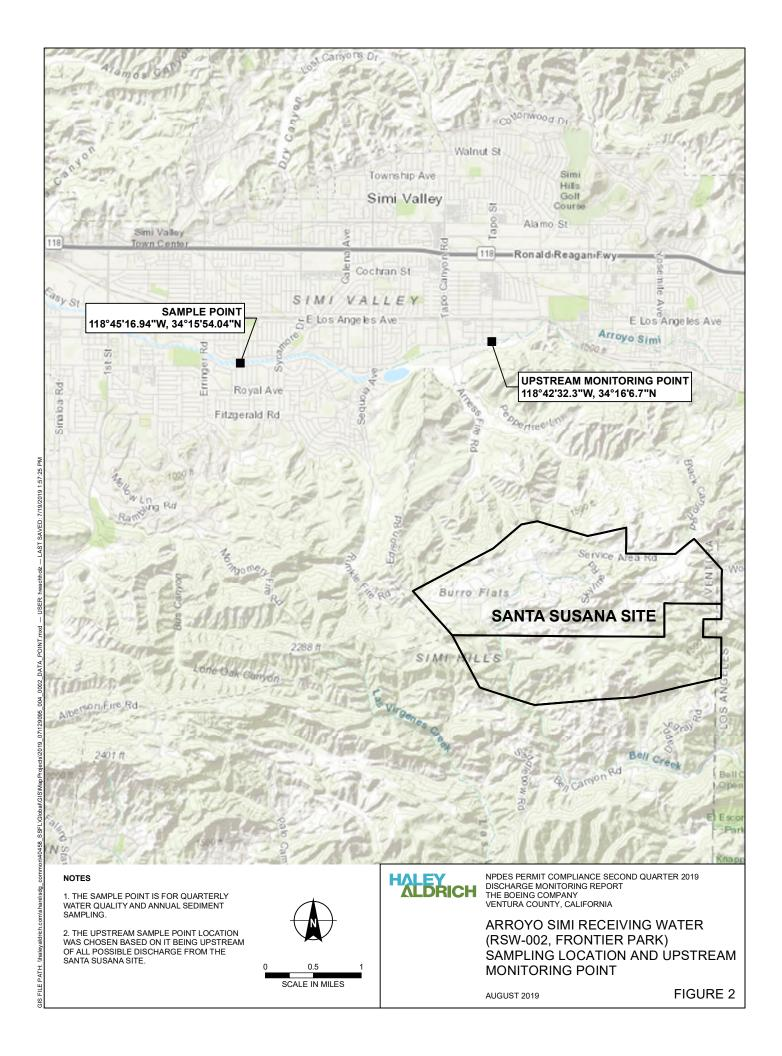


REFERENCES

- 1. The Boeing Company, 2017. Best Management Practice Compliance Report, Outfalls 001 and 002, The Boeing Company, Santa Susana Site, Ventura County. 16 June.
- 2. California Regional Water Quality Control Board, 2007. Cleanup and Abatement Order No. R4-2007-0054. 6 November.
- California Regional Water Quality Control Board, Los Angeles Region, 2015. Waste Discharge Requirements for The Boeing Company, Santa Susana Field Laboratory (Order No. R4-2015-0033, NPDES No. CA0001309). 12 February.
- Geosyntec and the Expert Panel, 2018. Santa Susana Field Laboratory Site-Wide Stormwater Annual Report, 2017/18 Reporting Year, Ventura County, California (NPDES No. CA0001309, CI No.6027). 31 October.
- 5. Haley & Aldrich, Inc., 2017. Northern Drainage 2017 Annual Report, Clean Water Act Section 401 Water Quality Certification, File No. 12-001, Cleanup and Abatement Order No. R4-2007-0054, Streambed Alteration Agreement No. 1600-2003-5052-R5, Streambed Alteration Agreement No. 1600-2015-0079-R5, U.S. Army Corps of Engineers SPL-2012-00015, Santa Susana Field Laboratory, Ventura County, California. 13 December.
- 6. Haley & Aldrich, Inc., 2018. Stormwater Pollution and Prevention Plan (Version 5 for Compliance with 2015 NPDES Permit). 14 December.







APPENDIX A

Second Quarter 2019 Rainfall Data Summary

APPENDIX A

TABLE OF CONTENTS

Table A – Daily Rainfall Summary

TABLE A DAILY RAINFALL SUMMARY

THE BOEING COMPANY NPDES PERMIT CA0001309

Station: AREA 1 Parameter: Rain Month/Year: April 2019

HOUR OF THE DAY, PACIFIC STANDARD TIME

1	HOUR OF THE DAY, PACIFIC STANDARD TIME HR-BEG 0 1 2 3 4 5 6 7 8 9 10 11 12 13 14 15 16 17 18 19 20 21 22 23																									
		0	1		3		_	6			-														_	
	HR-END	1	2	3	4	5	6	7	8	9	10	11	12	13	14	15	16	17	18	19	20	21	22	23	24	
	DAY																									Total
	1	0.00	0.00	0.00	0.00	0.00	0.00	0.00	0.00	0.00	0.00	0.00	0.00	0.00	0.00	0.00	0.00	0.00	0.00	0.00	0.00	0.00	0.00	0.00	0.00	0.00
	2	0.00	0.00	0.00	0.00	0.00	0.00	0.00	0.00	0.00	0.00	0.00	0.00	0.00	0.00	0.00	0.00	0.00	0.00	0.00	0.00	0.00	0.00	0.00	0.00	0.00
	3	0.00	0.00	0.00	0.00	0.00	0.00	0.00	0.00	0.00	0.00	0.00	0.00	0.00	0.00	0.00	0.00	0.00	0.00	0.00	0.00	0.00	0.00	0.00	0.00	0.00
	4	0.00	0.00	0.00	0.00	0.00	0.00	0.00	0.00	0.00	0.00	0.00	0.00	0.00	0.00	0.00	0.00	0.00	0.00	0.00	0.00	0.00	0.00	0.00	0.00	0.00
	5	0.00	0.00	0.00	0.00	0.00	0.00	0.00	0.00	0.00	0.00	0.00	0.00	0.00	0.00	0.00	0.00	0.00	0.00	0.00	0.00	0.00	0.00	0.00	0.00	0.00
	6	0.00	0.00	0.00	0.00	0.00	0.00	0.00	0.00	0.00	0.00	0.00	0.00	0.00	0.00	0.00	0.00	0.00	0.00	0.00	0.00	0.00	0.00	0.00	0.00	0.00
	7	0.00	0.00	0.00	0.00	0.00	0.00	0.00	0.00	0.00	0.00	0.00	0.00	0.00	0.00	0.00	0.00	0.00	0.00	0.00	0.00	0.00	0.00	0.00	0.00	0.00
D	8	0.00	0.00	0.00	0.00	0.00	0.00	0.00	0.00	0.00	0.00	0.00	0.00	0.00	0.00	0.00	0.00	0.00	0.00	0.00	0.00	0.00	0.00	0.00	0.00	0.00
Α	9	0.00	0.00	0.00	0.00	0.00	0.00	0.00	0.00	0.00	0.00	0.00	0.00	0.00	0.00	0.00	0.00	0.00	0.00	0.00	0.00	0.00	0.00	0.00	0.00	0.00
Υ	10	0.00	0.00	0.00	0.00	0.00	0.00	0.00	0.00	0.00	0.00	0.00	0.00	0.00	0.00	0.00	0.00	0.00	0.00	0.00	0.00	0.00	0.00	0.00	0.00	0.00
_	11	0.00	0.00	0.00	0.00	0.00	0.00	0.00	0.00	0.00	0.00	0.00	0.00	0.00	0.00	0.00	0.00	0.00	0.00	0.00	0.00	0.00	0.00	0.00	0.00	0.00
0	12	0.00	0.00	0.00	0.00	0.00	0.00	0.00	0.00	0.00	0.00	0.00	0.00	0.00	0.00	0.00	0.00	0.00	0.00	0.00	0.00	0.00	0.00	0.00	0.00	0.00
F	13	0.00	0.00	0.00	0.00	0.00	0.00	0.00	0.00	0.00	0.00	0.00	0.00	0.00	0.00	0.00	0.00	0.00	0.00	0.00	0.00	0.00	0.00	0.00	0.00	0.00
_	14	0.00	0.00	0.00	0.00	0.00	0.00	0.00	0.00	0.00	0.00	0.00	0.00	0.00	0.00	0.00	0.00	0.00	0.00	0.00	0.00	0.00	0.00	0.00	0.00	0.00
!	15	0.00	0.00	0.00	0.00	0.00	0.00	0.00	0.00	0.00	0.00	0.00	0.00	0.00	0.00	0.00	0.00	0.00	0.00	0.00	0.00	0.00	0.00	0.00	0.00	0.00
H	16	0.00	0.00	0.00	0.00	0.00	0.00	0.00	0.00	0.00	0.00	0.00	0.00	0.00	0.00	0.00	0.00	0.00	0.00	0.00	0.00	0.00	0.00	0.00	0.00	0.00
Е	17	0.00	0.00	0.00	0.00	0.00	0.00	0.00	0.00	0.00	0.00	0.00	0.00	0.00	0.00	0.00	0.00	0.00	0.00	0.00	0.00	0.00	0.00	0.00	0.00	0.00
	18	0.00	0.00	0.00	0.00	0.00	0.00	0.00	0.00	0.00	0.00	0.00	0.00	0.00	0.00	0.00	0.00	0.00	0.00	0.00	0.00	0.00	0.00	0.00	0.00	0.00
M	19	0.00	0.00	0.00	0.00	0.00	0.00	0.00	0.00	0.00	0.00	0.00	0.00	0.00	0.00	0.00	0.00	0.00	0.00	0.00	0.00	0.00	0.00	0.00	0.00	0.00
O N	20	0.00	0.00	0.00	0.00	0.00	0.00	0.00	0.00	0.00	0.00	0.00	0.00	0.00	0.00	0.00	0.00	0.00	0.00	0.00	0.00	0.00	0.00	0.00	0.00	0.00
N T	21	0.00	0.00	0.00	0.00	0.00	0.00	0.00	0.00	0.00	0.00	0.00	0.00	0.00	0.00	0.00	0.00	0.00	0.00	0.00	0.00	0.00	0.00	0.00	0.00	
H	22	0.00	0.00	0.00	0.00	0.00	0.00	0.00	0.00	0.00	0.00	0.00	0.00	0.00	0.00	0.00	0.00	0.00	0.00	0.00	0.00	0.00	0.00	0.00	0.00	0.00
п	24	0.00	0.00	0.00	0.00	0.00	0.00	0.00	0.00	0.00	0.00	0.00		0.00	0.00	0.00	0.00	0.00	0.00	0.00	0.00	0.00	0.00	0.00	0.00	0.00
	25	0.00	0.00	0.00	0.00	0.00	0.00	0.00	0.00	0.00	0.00	0.00	0.00	0.00	0.00	0.00	0.00	0.00	0.00	0.00	0.00	0.00	0.00	0.00	0.00	0.00
	26	0.00	0.00	0.00	0.00	0.00	0.00	0.00	0.00	0.00	0.00	0.00	0.00	0.00	0.00	0.00	0.00	0.00	0.00	0.00	0.00	0.00	0.00	0.00	0.00	0.00
	27	0.00	0.00	0.00	0.00	0.00	0.00	0.00	0.00	0.00	0.00	0.00	0.00	0.00	0.00	0.00	0.00	0.00	0.00	0.00	0.00	0.00	0.00	0.00	0.00	0.00
	28	0.00	0.00	0.00	0.00	0.00	0.00	0.00	0.00	0.00	0.00	0.00	0.00	0.00	0.00	0.00	0.00	0.00	0.00	0.00	0.00	0.00	0.00	0.00	0.00	0.00
	29	0.00	0.00	0.00	0.00	0.00	0.00	0.00	0.00	0.00	0.00	0.00	0.00	0.00	0.00	0.00	0.00	0.00	0.00	0.00	0.00	0.00	0.00	0.00	0.00	0.00
	30	0.00	0.00	0.00	0.00	0.00	0.00	0.00	0.00	0.00	0.00	0.00	0.00	0.00	0.00	0.00	0.00	0.00	0.00	0.00	0.00	0.00	0.00	0.00	0.00	0.04
	30	0.00	0.00	0.00	0.00	0.00	0.00	0.00	0.00	0.00	0.00	0.00	0.00	0.00	0.00	0.00	0.00	0.00	0.00	0.00	0.00	0.00	0.00	0.00	0.00	0.00

TABLE A DAILY RAINFALL SUMMARY

THE BOEING COMPANY NPDES PERMIT CA0001309

Station: AREA 1 Parameter: Rain Month/Year: May 2019

HOUR OF THE DAY, PACIFIC STANDARD TIME

Ī	HR-BEG	0	1	2	3	4	5	6	7	8	9	10	11	12	13	14	15	16	17	18	19	20	21	22	23	
-	HR-END	1	2	3	4	5	6	7	8	9	10	11	12	13	14	15	16	17	18	19	20	21	22	23	24	
F	DAY																									Total
-	1	0.00	0.00	0.00	0.00	0.00	0.00	0.00	0.00	0.00	0.00	0.00	0.00	0.00	0.00	0.00	0.00	0.00	0.00	0.00	0.00	0.00	0.00	0.00	0.00	0.00
-	2	0.00	0.00	0.00	0.00	0.00	0.00	0.00	0.00	0.00	0.00	0.00	0.00	0.00	0.00	0.00	0.00	0.00	0.00	0.00	0.00	0.00	0.00	0.00	0.00	0.00
	3	0.00	0.00	0.00	0.00	0.00	0.00	0.00	0.00	0.00	0.00	0.00	0.00	0.00	0.00	0.00	0.00	0.00	0.00	0.00	0.00	0.00	0.00	0.00	0.00	0.00
	4	0.00	0.00	0.00	0.00	0.00	0.00	0.00	0.00	0.00	0.00	0.00	0.00	0.00	0.00	0.00	0.00	0.00	0.00	0.00	0.00	0.00	0.00	0.00	0.00	0.00
	5	0.00	0.00	0.00	0.00	0.00	0.00	0.00	0.00	0.00	0.00	0.00	0.00	0.00	0.00	0.00	0.00	0.00	0.00	0.00	0.00	0.00	0.00	0.00	0.00	0.00
	6	0.00	0.00	0.00	0.00	0.00	0.00	0.00	0.00	0.00	0.00	0.00	0.00	0.00	0.00	0.00	0.00	0.00	0.00	0.00	0.00	0.00	0.00	0.00	0.00	0.00
	7	0.00	0.00	0.00	0.00	0.00	0.00	0.00	0.00	0.00	0.00	0.00	0.00	0.00	0.00	0.00	0.00	0.00	0.00	0.00	0.00	0.00	0.00	0.00	0.00	0.00
D	8	0.00	0.00	0.00	0.00	0.00	0.00	0.00	0.00	0.00	0.00	0.00	0.00	0.00	0.00	0.00	0.00	0.00	0.00	0.00	0.00	0.00	0.00	0.00	0.00	0.00
Α	9	0.00	0.00	0.00	0.00	0.00	0.00	0.00	0.00	0.00	0.00	0.00	0.00	0.00	0.00	0.00	0.00	0.00	0.00	0.00	0.00	0.00	0.00	0.00	0.00	0.00
Υ	10	0.00	0.00	0.00	0.00	0.00	0.00	0.00	0.00	0.04	0.01	0.00	0.00	0.00	0.00	0.00	0.00	0.02	0.01	0.00	0.00	0.00	0.00	0.00	0.00	0.08
_	11	0.00	0.00	0.00	0.01	0.01	0.02	0.00	0.00	0.00	0.00	0.00	0.00	0.01	0.00	0.00	0.00	0.00	0.00	0.00	0.00	0.00	0.00	0.00	0.00	0.05
0	12	0.00	0.00	0.00	0.00	0.00	0.00	0.00	0.00	0.00	0.00	0.00	0.00	0.00	0.00	0.00	0.00	0.00	0.00	0.00	0.00	0.00	0.00	0.00	0.00	0.00
F	13	0.00	0.00	0.00	0.00	0.00	0.00	0.00	0.00	0.00	0.00	0.00	0.00	0.00	0.00	0.00	0.00	0.00	0.00	0.00	0.00	0.00	0.00	0.00	0.00	0.00
_	14	0.00	0.00	0.00	0.00	0.00	0.00	0.00	0.00	0.00	0.00	0.00	0.00	0.00	0.00	0.00	0.00	0.00	0.00	0.00	0.00	0.00	0.00	0.00	0.00	0.00
T	15	0.00	0.00	0.00	0.00	0.00	0.00	0.00	0.00	0.00	0.00	0.00	0.00	0.00	0.00	0.00	0.00	0.00	0.00	0.00	0.00	0.00	0.00	0.00	0.00	0.00
Н	16	0.00	0.00	0.00	0.11	0.16	0.21	0.08	0.17	0.04	0.08	0.00	0.00	0.00	0.00	0.00	0.00	0.00	0.00	0.00	0.00	0.00	0.00	0.00	0.00	0.85
Е	17	0.00	0.00	0.00	0.00	0.00	0.00	0.00	0.00	0.00	0.00	0.00	0.00	0.00	0.00	0.00	0.00	0.00	0.00	0.00	0.00	0.00	0.00	0.00	0.00	0.00
	18	0.00	0.00	0.00	0.00	0.00	0.00	0.00	0.00	0.00	0.00	0.00	0.00	0.00	0.00	0.00	0.00	0.00	0.00	0.00	0.00	0.00	0.00	0.00	0.01	0.01
M	19	0.02	0.06	0.00	0.03	0.01	0.07	0.06	0.02	0.01	0.01	0.01	0.00	0.01	0.00	0.00	0.00	0.00	0.00	0.00	0.00	0.00	0.00	0.00	0.00	0.31
0	20	0.00	0.00	0.00	0.00	0.00	0.00	0.00	d	d	0.00	0.00	0.00	0.00	0.00	0.00	0.00	0.00	0.00	0.00	0.00	0.00	0.00	0.00	0.00	0.00
N	21	0.00	0.00	0.00	0.00	0.00	0.00	0.00	0.00	0.00	0.00	0.00	0.00	0.00	0.00	0.00	0.00	0.00	0.00	0.00	0.00	0.00	0.00	0.00	0.00	0.00
Ţ	22	0.00	0.00	0.00	0.00	0.00	0.00	0.00	0.00	0.00	0.00	0.00	0.00	0.00	0.00	0.03	0.00	0.00	0.00	0.00	0.00	0.00	0.00	0.00	0.00	0.03
Н	23	0.00	0.00	0.00	0.00	0.00	0.00	0.00	0.00	0.00	0.00	0.00	0.00	0.00	0.00	0.00	0.00	0.00	0.00	0.00	0.00	0.00	0.00	0.00	0.00	0.00
-	24	0.00	0.00	0.00	0.00	0.00	0.00	0.00	0.00	0.00	0.00	0.00	0.00	0.00	0.00	0.00	0.00	0.00	0.00	0.00	0.00	0.00	0.00	0.00	0.00	0.00
-	25	0.00	0.00	0.00	0.00	0.00	0.00	0.00	0.00	0.00	0.00	0.00	0.00	0.00	0.00	0.00	0.00	0.00	0.00	0.00	0.00	0.00	0.00	0.00	0.00	0.00
-	26	0.00	0.00	0.00	0.00	0.00	0.00	0.00	0.00	0.00	0.01	0.00	0.00	0.00	0.00	0.01	0.00	0.00	0.07	0.01	0.00	0.00	0.00	0.00	0.00	0.10
-	27	0.00	0.00	0.00	0.00	0.00	0.00	0.00	0.00	0.00	0.00	0.00	0.00	0.00	0.00	0.00	0.00	0.00	0.00	0.00	0.00	0.00	0.00	0.00	0.00	0.00
}	28	0.00	0.00	0.00	0.00	0.00	0.00	0.00	0.00	0.00	0.00	0.00	0.00	0.00	0.00	0.00	0.00	0.00	0.00	0.00	0.00	0.00	0.00	0.00	0.00	0.00
}	29 30	0.00	0.00	0.00	0.00	0.00	0.00	0.00	0.00	0.00	0.00	0.00	0.00	0.00	0.00	0.00	0.00	0.00	0.00	0.00	0.00	0.00	0.00	0.00	0.00	0.00
}		0.00	0.00	0.00		0.00	0.00		0.00		0.00	0.00	0.00		0.00	0.00		0.00	0.00	0.00	0.00		0.00	0.00	0.00	0.00
L	31	0.00	0.00	0.00	0.00	0.00	0.00	0.00	0.00	0.00	0.00	0.00	0.00	0.00	0.00	0.00	0.00	0.00	0.00	0.00	0.00	0.00	0.00	0.00	0.00	0.00

Flags: d = Off-line part of hour, invalid hour due to semi-annual audit (May 20). For the off-line events, the rain gauge at Sage Ranch confirmed that no rainfall was recorded on May 20 during hours 07:00-08:00 and 08:00-09:00.

TABLE A DAILY RAINFALL SUMMARY

THE BOEING COMPANY NPDES PERMIT CA0001309

Station: AREA 1 Parameter: Rain Month/Year: June 2019

HOUR OF THE DAY, PACIFIC STANDARD TIME

r														CSIA												
	HR-BEG	0	1	2	3	4	5	6	7	8	9	10	11	12	13	14	15	16	17	18	19	20	21	22	23	
ļ	HR-END	1	2	3	4	5	6	7	8	9	10	11	12	13	14	15	16	17	18	19	20	21	22	23	24	
	DAY																									Total
	1	0.00	0.00	0.00	0.00	0.01	0.00	0.00	0.00	0.00	0.00	0.00	0.00	0.00	0.00	0.00	0.00	0.00	0.00	0.00	0.00	0.00	0.00	0.00	0.00	0.01
	2	0.00	0.00	0.00	0.00	0.00	0.00	0.00	0.00	0.00	0.00	0.00	0.00	0.00	0.00	0.00	0.00	0.00	0.00	0.00	0.00	0.00	0.00	0.00	0.00	0.00
	3	0.00	0.00	0.00	0.00	0.00	0.00	0.00	0.00	0.00	0.00	0.00	0.00	0.00	0.00	0.00	0.00	0.00	0.00	0.00	0.00	0.00	0.00	0.00	0.00	0.00
	4	0.00	0.00	0.00	0.00	0.00	0.00	0.00	0.00	0.00	0.00	0.00	0.00	0.00	0.00	0.00	0.00	0.00	0.00	0.00	0.00	0.00	0.00	0.00	0.00	0.00
	5	0.00	0.00	0.00	0.00	0.00	0.00	0.00	0.00	0.00	0.00	0.00	0.00	0.00	0.00	0.00	0.00	0.00	0.00	0.00	0.00	0.00	0.00	0.00	0.00	0.00
	6	0.00	0.00	0.00	0.00	0.00	0.00	0.00	0.00	0.00	0.00	0.00	0.00	0.00	0.00	0.00	0.00	0.00	0.00	0.00	0.00	0.00	0.00	0.00	0.00	0.00
	7	0.00	0.00	0.00	0.00	0.00	0.00	0.00	0.00	0.00	0.00	0.00	0.00	0.00	0.00	0.00	0.00	0.00	0.00	0.00	0.00	0.00	0.00	0.00	0.00	0.00
D	8	0.00	0.00	0.00	0.00	0.00	0.00	0.00	0.00	0.00	0.00	0.00	0.00	0.00	0.00	0.00	0.00	0.00	0.00	0.00	0.00	0.00	0.00	0.00	0.00	0.00
Α	9	0.00	0.00	0.00	0.00	0.00	0.00	0.00	0.00	0.00	0.00	0.00	0.00	0.00	0.00	0.00	0.00	0.00	0.00	0.00	0.00	0.00	0.00	0.00	0.00	0.00
Υ	10	0.00	0.00	0.00	0.00	0.00	0.00	0.00	0.00	0.00	0.00	0.00	0.00	0.00	0.00	0.00	0.00	0.00	0.00	0.00	0.00	0.00	0.00	0.00	0.00	0.00
ĺ	11	0.00	0.00	0.00	0.00	0.00	0.00	0.00	0.00	0.00	0.00	0.00	0.00	0.00	0.00	0.00	0.00	0.00	0.00	0.00	0.00	0.00	0.00	0.00	0.00	0.00
0	12	0.00	0.00	0.00	0.00	0.00	0.00	0.00	0.00	0.00	0.00	0.00	0.00	0.00	0.00	0.00	0.00	0.00	0.00	0.00	0.00	0.00	0.00	0.00	0.00	0.00
F	13	0.00	0.00	0.00	0.00	0.00	0.00	0.00	0.00	0.00	0.00	0.00	0.00	0.00	0.00	0.00	0.00	0.00	0.00	0.00	0.00	0.00	0.00	0.00	0.00	0.00
	14	0.00	0.00	0.00	0.00	0.00	0.00	0.00	0.00	0.00	0.00	0.00	0.00	0.00	0.00	0.00	0.00	0.00	0.00	0.00	0.00	0.00	0.00	0.00	0.00	0.00
T	15	0.00	0.00	0.00	0.00	0.00	0.00	0.00	0.00	0.00	0.00	0.00	0.00	0.00	0.00	0.00	0.00	0.00	0.00	0.00	0.00	0.00	0.00	0.00	0.00	0.00
н	16	0.00	0.00	0.00	0.00	0.00	0.00	0.00	0.00	0.00	0.00	0.00	0.00	0.00	0.00	0.00	0.00	0.00	0.00	0.00	0.00	0.00	0.00	0.00	0.00	0.00
E	17	0.00	0.00	0.00	0.00	0.00	0.00	0.00	0.00	0.00	0.00	0.00	0.00	0.00	0.00	0.00	0.00	0.00	0.00	0.00	0.00	0.00	0.00	0.00	0.00	0.00
	18	0.00	0.00	0.00	0.00	0.00	0.00	0.00	0.00	0.00	0.00	0.00	0.00	0.00	0.00	0.00	0.00	0.00	0.00	0.00	0.00	0.00	0.00	0.00	0.00	0.00
M	19	0.00	0.00	0.00	0.00	0.00	0.00	0.00	0.00	0.00	0.00	0.00	0.00	0.00	0.00	0.00	0.00	0.00	0.00	0.00	0.00	0.00	0.00	0.00	0.00	0.00
0	20	0.00	0.00	0.00	0.00	0.00	0.00	0.00	0.00	0.00	0.00	0.00	0.00	0.00	0.00	0.00	0.00	0.00	0.00	0.00	0.00	0.00	0.00	0.00	0.00	0.00
N	21	0.00	0.00	0.00	0.00	0.01	0.00	0.00	0.00	0.00	0.00	0.00	0.00	0.00	0.00	0.00	0.00	0.00	0.00	0.00	0.00	0.00	0.00	0.00	0.00	0.01
T	22	0.00	0.00	0.00	0.00	0.00	0.00	0.00	0.00	0.00	0.00	0.00	0.00	0.00	0.00	0.00	0.00	0.00	0.00	0.00	0.00	0.00	0.00	0.00	0.00	0.00
Н	23	0.00	0.00	0.00	0.00	0.00	0.00	0.00	0.00	0.00	0.00	0.00	0.00	0.00	0.00	0.00	0.00	0.00	0.00	0.00	0.00	0.00	0.00	0.00	0.00	0.00
	24	0.00	0.00	0.00	0.00	0.00	0.00	0.00	0.00	0.00	0.00	0.00	0.00	0.00	0.00	0.00	0.00	0.00	0.00	0.00	0.00	0.00	0.00	0.00	0.00	0.00
	25	0.00	0.00	0.00	0.00	0.00	0.00	0.00	0.00	0.00	0.00	0.00	0.00	0.00	0.00	0.00	0.00	0.00	0.00	0.00	0.00	0.00	0.00	0.00	0.00	0.00
	26	0.00	0.00	0.00	0.00	0.00	0.00	0.00	0.00	0.00	0.00	0.00	0.00	0.00	0.00	0.00	0.00	0.00	0.00	0.00	0.00	0.00	0.00	0.00	0.00	0.00
	27	0.00	0.00	0.00	0.00	0.00	0.00	0.00	0.00	0.00	0.00	0.00	0.00	0.00	0.00	0.00	0.00	0.00	0.00	0.00	0.00	0.00	0.00	0.00	0.00	0.00
ĺ	28	0.00	0.00	0.00	0.00	0.00	0.00	0.00	0.00	0.00	0.00	0.00	0.00	0.00	0.00	0.00	0.00	0.00	0.00	0.00	0.00	0.00	0.00	0.00	0.00	0.00
ĺ	29	0.00	0.00	0.00	0.00	0.00	0.00	0.00	0.00	0.00	0.00	0.00	0.00	0.00	0.00	0.00	0.00	0.00	0.00	0.00	0.00	0.00	0.00	0.00	0.00	0.00
	30	0.00	0.00	0.00	0.00	0.00	0.00	0.00	0.00	0.00	0.00	0.00	0.00	0.00	0.00	0.00	0.00	0.00	0.00	0.00	0.00	0.00	0.00	0.00	0.00	0.00
•	-	•									•	•						•								

APPENDIX B

Second Quarter 2019 Waste Shipment Summary Tables

APPENDIX B

TABLE OF CONTENTS

Table B – Waste Shipment Summary Table, Liquid Waste Shipments

Table B – Waste Shipment Summary Table, Solid Waste Shipments

DATE SHIPPED	MANIFEST OR JOB TRACKING NUMBER	TYPE OF WASTE	QTY.	UNITS	TRANSPORTER 1	TRANSPORTER 2	TRANSPORTER 3	DESTINATION
4/3/2019	019690267JJK	Hazardous Waste, Liquid, N.O.S, (Purge Ground Water)	250	G	Patriot Environmental Services 508 East E Street Wilmington, CA 90744-6023			US Ecology Vernon Inc. 5375 South Boyle Avenue Los Angeles, CA 90058
	040919-01	Non-Hazardous Waste, Liquid (Rain Water)	4,500	G	American Integrated Services, Inc. 1502 E Opp St Wilmington, CA 90744			Crosby & Overton 1630 W 17th Street Long Beach, CA 90813
4/17/2019	013451004FLE	Hazardous Waste, Liquid, N.O.S, (Trichloroethylene)	1,730	Р	Clean Harbors Environmental Services, Inc. 42 Longwater Drive			Clean Harbors Wilmington LLC 1737 East Denni Street
	013451004FLE	Non-RCRA Hazardous Waste, Liquids, (Water, Diethylene Glycol Monobutyl Ether)	172	Р	Norwell, MA 02061	n/a		Wilmington, CA 90744
	040919-06	Non-Hazardous Waste, Liquid (Rain Water)	4,500	G				
04/49/2040	040919-04	Non-Hazardous Waste, Liquid (Rain Water)	4,830	G	American Integrated Services, Inc. 1502 E Opp St Wilmington, CA 90744			Crosby & Overton 1630 W 17th Street Long Beach, CA 90813
04/18/2019	040919-05	Non-Hazardous Waste, Liquid (Rain Water)	4,000	G				
		Non Hazardous, Non D.O.T. Regulated, (Water)	242	Р				
	NH1901760850-A	Non Hazardous, Non D.O.T. Regulated, (Water)	6,180	Р				Clean Harbors Grassy Mountain LLC 3 Miles East 7 Miles North of Knolls Grantsville, UT 84029
04/25/2019		Non Hazardous, Non D.O.T. Regulated, (Water)	20	Р		Basin Transportation LLC 130 Express Lane Mcalester, OK 74501	n/a	
	013451002FLE	Non-RCRA Hazardous Waste, Liquids, (Water, Pentachlorophenol)	12	Р	Clean Harbors Environmental Services, Inc. 42 Longwater Drive Norwell, MA 02061			Clean Harbors Environmental Services, Inc. 2247 South Highway 71
	013451003FLE	Non-RCRA Hazardous Waste, Liquids, (DI Water, Diethylene Glycol)	12	Р				Kimball, NE 69145
	013451183FLE	Waste Corrosive Liquids, Toxic, N.O.S, (Sodium Hydroxide, Sodium Cyanide)	86	Р				
	013431103FLE	Hazardous Waste, Liquid, N.O.S, (Trichloroethylene)	13	Р				
05/01/2019	NUMOOOOFAZAE	Non Hazardous, Non D.O.T. Regulated, (Water)	1,133	Р				
	NH1902254715	Non Hazardous, Non D.O.T. Regulated, (Water)	1,568	Р	Clean Harbors Environmental Services, Inc. 42 Longwater Drive Norwell, MA 02061	-/-		Clean Harbors Wilmington LLC
	NH1902008525	Non Hazardous, Non D.O.T. Regulated, (Water)	1,868	Р		n/a		1737 East Denni Street Wilmington, CA 90744
05/03/2019	0420190031	Non-Hazardous Waste, Liquid (Decon Water)	2,100	G	American Integrated Services, Inc. 1502 E Opp St Wilmington, CA 90744			
05/08/2010	042454545715	Waste Corrosive Liquids, Toxic, N.O.S, (Sodium Hydroxide, Sodium Cyanide)	111	Р	Clean Harbors Environmental Services, Inc. 42 Longwater Drive			
03/00/2019	05/08/2019 013451546FLE -	Non-RCRA Hazardous Waste, Liquid, (Distillates, Fatty Alchohol Ethoxylates)	1,840	Р	Norwell, MA 02061			

DATE SHIPPED	MANIFEST OR JOB TRACKING NUMBER	TYPE OF WASTE	QTY.	UNITS	TRANSPORTER 1	TRANSPORTER 2	TRANSPORTER 3	DESTINATION
06/03/2019	0520190030	Non-Hazardous Waste, Liquid (Rain Water)	5,000	G	American Integrated Services, Inc. 1502 E Opp St			
00/03/2019	0520190033	Non-Hazardous Waste, Liquid (Rain Water)	5,000	G	Wilmington, CA 90744			Crosby & Overton 1630 W 17th Street
06/04/2019	0520190031	Non-Hazardous Waste, Liquid (Rain Water)	4,400	G	American Integrated Services, Inc. 1502 E Opp St			Long Beach, CA 90813
00/04/2019	0520190032	Non-Hazardous Waste, Liquid (Rain Water)	4,800	G	Wilmington, CA 90744			
06/10/2019	013456015FLE	Hazardous Waste, Liquid, N.O.S	36,720	Р	Clean Harbors Environmental Services, Inc. 42 Longwater Drive Norwell, MA 02061			
	016506183JJK	Hazardous Waste, Liquid, N.O.S (Water)	4,500	G	Ecology Control Industries, Inc 20846 Normandie Ave			
06/11/2019	016506184JJK	Hazardous Waste, Liquid, N.O.S (Water)	4,500	G	Torrance, CA 90502	· ·		
	013456016FLE	Hazardous Waste, Liquid, N.O.S	36,000	Р	Clean Harbors Environmental Services, Inc. 42 Longwater Drive Norwell, MA 02061			
	016506185JJK	Hazardous Waste, Liquid, N.O.S (Water)	4,500	G	Ecology Control Industries, Inc 20846 Normandie Ave			US Ecology Vernon Inc. 5375 South Boyle Avenue
06/12/2019	016506186JJK	Hazardous Waste, Liquid, N.O.S (Water)	4,500	G	Torrance, CA 90502	n/a	n/a	Los Angeles, CA 90058
	013456017FLE	Hazardous Waste, Liquid, N.O.S	36,000	Р	Clean Harbors Environmental Services, Inc. 42 Longwater Drive			
06/13/2019	013456018FLE	Hazardous Waste, Liquid, N.O.S	31,700	Р	Norwell, MA 02061			
06/18/2019	016506187JJK	Hazardous Waste, Liquid, N.O.S (Water)	4,500	G	Ecology Control Industries, Inc 20846 Normandie Ave			
00/10/2019	016506188JJK	Hazardous Waste, Liquid, N.O.S (Water)	4,500	G	Torrance, CA 90502			
		Waste Corrosive Liquids, Toxic, N.O.S, (Sodium Hydroxide, Sodium Cyanide)	48	Р	Clean Harbors Environmental Services, Inc. 42 Longwater Drive			
	013456218FLE	Hazardous Waste, Liquid, N.O.S, (Trichloroethane, Pyrolusite)	262	Р	Norwell, MA 02061			
06/19/2019		Hazardous Waste, Liquid, N.O.S, (Trichloroethane, Pyrolusite)	15	Р				Clean Harbors Wilmington LLC 1737 East Denni Street Wilmington, CA 90744
	NH1902947598	Non Hazardous, Non D.O.T. Regulated, (Water)	35	Р	Clean Harbors Environmental Services, Inc. 42 Longwater Drive Norwell, MA 02061			
	NH1902948163	Non Hazardous, Non D.O.T. Regulated, (Water)	811	Р				

DATE SHIPPED	MANIFEST OR JOB TRACKING NUMBER	TYPE OF WASTE	QTY.	UNITS	TRANSPORTER 1	TRANSPORTER 2	TRANSPORTER 3	DESTINATION
06/20/2019	016506189JJK	Hazardous Waste, Liquid, N.O.S (Water)	4,500	G	Ecology Control Industries, Inc 20846 Normandie Ave			
00/20/2013	016506190JJK	Hazardous Waste, Liquid, N.O.S (Water)	4,500	G	Torrance, CA 90502			
06/21/2019	016506191JJK	Hazardous Waste, Liquid, N.O.S (Water)	4,500	G				US Ecology Vernon Inc. 5375 South Boyle Avenue
00/21/2010	016506192JJK	Hazardous Waste, Liquid, N.O.S (Water)	4,500	G	Ecology Control Industries, Inc 20846 Normandie Ave			Los Angeles, CA 90058
06/24/2019	016506193JJK	Hazardous Waste, Liquid, N.O.S (Water)	4,500	G	Torrance, CA 90502			
00/2 1/20 10	016506194JJK	Hazardous Waste, Liquid, N.O.S (Water)	4,500	G				
04/02/2019	20151	Flush Water with Trace Sewage, (Holding Tank)	5,000	G				
04/02/2019	20152	Flush Water with Trace Sewage, (Holding Tank)	5,000	G				
04/09/2019	20192	Flush Water with Trace Sewage, (Holding Tank)	5,000	G				
04/03/2019	20193	Flush Water with Trace Sewage, (Holding Tank)	5,000	G		n/a	n/a	
04/24/2019	20274	Flush Water with Trace Sewage, (Holding Tank)	5,000	G				
04/24/2013	20275	Flush Water with Trace Sewage, (Holding Tank)	5,000	G	Southwest Processors 4120 Bandini Blvd.			Southwest Processors 4120 Bandini Blvd.
05/08/2019	20145	Flush Water with Trace Sewage, (Holding Tank)	5,000	G	Vernon, CA 90058			Vernon, CA 90058
05/09/2019	20367	Flush Water with Trace Sewage, (Holding Tank)	5,000	G				
05/22/2019	20420	Flush Water with Trace Sewage	5,000	G				
00/22/2019	20421	Flush Water with Trace Sewage, (Holding Tank)	5,000	G				
06/05/2019	20471	Flush Water with Trace Sewage, (Holding Tank)	5,000	G				
00/03/2019	20472	Flush Water with Trace Sewage, (Holding Tank)	5,000	G				

SECOND QUARTER 2019 THE BOEING COMPANY SANTA SUSANA FIELD LABORATORY NPDES PERMIT CA0001309

DATE SHIPPED	MANIFEST OR JOB TRACKING NUMBER	TYPE OF WASTE	QTY.	UNITS	TRANSPORTER 1	TRANSPORTER 2	TRANSPORTER 3	DESTINATION
6/19/2019	20546	Flush Water with Trace Sewage, (Holding Tank)	5,000	G	Southwest Processors 4120 Bandini Blvd.	n/a	n/a	Southwest Processors 4120 Bandini Blvd.
6/20/2019	20554	Flush Water with Trace Sewage, (Holding Tank)	5,000	G	Vernon, CA 90058			Vernon, CA 90058

Notes: G = Gallons n/a = Not Applicable P = Pounds

DATE SHIPPED	MANIFEST OR JOB TRACKING NUMBER	TYPE OF WASTE	QTY.	UNITS	TRANSPORTER 1	TRANSPORTER 2	TRANSPORTER 3	DESTINATION
04/04/2019	013450903FLE	Non-RCRA Hazardous Waste, Solids, (Debris, Sulfuric Acid)	207	Р				Clean Harbors Wilmington LLC 1737 East Denni Street Wilmington, CA 90744
04/05/2019	013450914FLE	Asbestos	3,160	Р				
04/16/2019	013450977FLE	Non-RCRA Hazardous Waste, Solid	20	Y				Clean Harbors Buttonwillow, LLC 2500 West Lokern Road
	013450978FLE	Non-RCRA Hazardous Waste, Solid	20	Y				Buttonwillow, CA 93206
	013451001FLE	Non-RCRA Hazardous Waste, Solid (Plastic, Debris)	23	Р				
	04045400451.5	Non-RCRA Hazardous Waste, Solid, (Empty Containers)	190	Р		-16		
04/17/2019	013451004FLE	Non-RCRA Hazardous Waste, Solid, (Empty Containers)	240	Р		n/a		
	NH1901894826	Non Hazardous, Non D.O.T. Regulated Material, (Debris)	5	Р	Clean Harbors Environmental Services, Inc.		,	Clean Harbors Wilmington LLC 1737 East Denni Street Wilmington, CA 90744
	NULLO L'EGGGE D	Non Hazardous, Non D.O.T. Regulated Material, (Debris)	1,042	Р	42 Longwater Drive Norwell, MA 02061		n/a	
	NH1901760850-B	Non Hazardous, Non D.O.T. Regulated Material, (Debris)	924	Р				
0.1/00/00.10	013451074FLE	Non-RCRA Hazardous Waste, Solid	12,120	Р				Clean Harbors Buttonwillow, LLC
04/22/2019	013451075FLE	Non-RCRA Hazardous Waste, Solid	9,860	Р				2500 West Lokern Road Buttonwillow, CA 93206
04/25/2019	013451003FLE	Non-RCRA Hazardous Waste, Solid, (Debris, Diethylene Glycol Monobutyl Ether)	127	Р		Basin Transportation LLC 130 Express Lane Mcalester, OK 74501		Clean Harbors Environmental Services, Inc. 2247 South Highway 71 Kimball, NE 69145
		Waste Environmentally Hazardous Substances, Solid, N.O.S. (Lead, Chromium)	7	Р				
05/01/2019	013451183FLE	Non-RCRA Hazardous Waste, Solids, (Ammonium Dihydrogen, Sand)	22	Р		n/a		Clean Harbors Wilmington LLC 1737 East Denni Street Wilmington, CA 90744
		Non-RCRA Hazardous Waste, Solids, (Potassium Permanganate Residue)	32	Р				

SECOND QUARTER 2019 THE BOEING COMPANY SANTA SUSANA FIELD LABORATORY NPDES PERMIT CA0001309

DATE SHIPPED	MANIFEST OR JOB TRACKING NUMBER	TYPE OF WASTE	QTY.	UNITS	TRANSPORTER 1	TRANSPORTER 2	TRANSPORTER 3	DESTINATION
05/08/2019	013451546FLE	Waste Oxidizing Solid, N.O.S, (Bags, Manganese Dioxide)	98	Р	Clean Harbors Environmental Services, Inc. 42 Longwater Drive Norwell, MA 02061	n/a	n/a	
		Corrosive Solid, Basic, Inorganic, N.O.S., (Sodium Hydroxide)	40	Р				
		Non-RCRA Hazardous Waste, Solid, (Potassium Permanganate Residue)	104	Р				Clean Harbors Wilmington LLC 1737 East Denni Street Wilmington, CA 90744
		Non-RCRA Hazardous Waste, Solid, (Debris, Sulfuric Acid)	252	Р				
		Non-RCRA Hazardous Waste, Solid, (Sodium Hydrogen Carbonate, Calcium Carbonate)	32	Р				
05/20/2019	NH1902469753	Non Hazardous, Non D.O.T. Regulated, (Contruction Trash)	40	Т	Patriot Environmental Services 508 East E Street Wilmington, CA 90744-6023			Waste Management - Antelope Valley 1200 West City Ranch Road Palmdale, CA 93551
05/31/2019	NH1902901532-C	Non Hazardous, Non D.O.T. Regulated	20	Y				
06/19/2019	NH1902947598	Non Hazardous, Non D.O.T. Regulated Material, (Debris)	14	Р				Clean Harbors Wilmington LLC 1737 East Denni Street Wilmington, CA 90744
	013456218FLE	Non-RCRA Hazardous Waste, Solid, (Empty Containers)	77	Р				
06/25/2019	019690436JJK	Non-RCRA Hazardous Waste, Solid, (Non TSCA Transformers)	10,485	Р				US Ecology Nevada Highway 95 11 Miles South Beatty, NV 89003
	NH1901167320-41	Non Hazardous, Non D.O.T. Regulated	20	Y	Clean Harbors Environmental Services, Inc. 42 Longwater Drive Norwell, MA 02061	n/a	n/a	
04/01/2019	NH1901167320-42	Non Hazardous, Non D.O.T. Regulated	20	Y				
	NH1901167320-43	Non Hazardous, Non D.O.T. Regulated	20	Y				Waste Management - Antelope Valley 1200 West City Ranch Road
	NH1901167320-44	Non Hazardous, Non D.O.T. Regulated	20	Y				Palmdale, CA 93551
	NH1901167320-45	Non Hazardous, Non D.O.T. Regulated	20	Y				
	NH1901167320-46	Non Hazardous, Non D.O.T. Regulated	20	Y				

Notes: n/a = Not Applicable P = Pounds

T = Ton Y = Yards

APPENDIX C Second Quarter 2019 Discharge Monitoring Data Summary Tables

APPENDIX C

TABLE OF CONTENTS

Reporting Summary Notes

Arroyo Simi - Discharge Monitoring Data Summary Table Arroyo Simi - Annual Sediment Data Summary Table

Not all of the following notes, abbreviations, symbols, or acronyms occur on every table:

- 2,3,7,8-tetrachlorodibenzo-p-dioxin (TCDD) toxic equivalents (TEQs) for the purpose of determining permit compliance are the sum of the products of the detected dioxin congener concentration multiplied by that congener's toxicity equivalency factor (TEF) and bioaccumulation equivalency factor (BEF). The resulting compliance TCDD TEQ does not include those congener concentrations that are reported as detected but not quantified (DNQ), as specified on page 26 of the NPDES permit (Water Board, 2015).
- 2. Temperature, total residual chlorine (TRC), dissolved oxygen (DO), and pH are measured in the field and are not validated.
- 3. pH and temperature are identified on the table as daily maximum discharge limits. The NPDES permit limit has an instantaneous minimum (6.5) and maximum (8.5) for pH and an instantaneous maximum of 86°F for temperature.
- 4. Exceedances are defined on page 6 of the NPDES permit as constituents in excess of daily maximum benchmark limits, daily maximum permit limits, or receiving water limits. Analytical concentrations or calculations to determine compliance to the NPDES permit are compared to the same number of significant figures as the daily maximum benchmark limits, daily maximum permit limits, or receiving water limits.
- 5. Priority pollutants, sampled once every five years, at Arroyo Simi Receiving Water sampling location (RSW-002, Frontier Park) were analyzed during the First Quarter 2018.
- 6. Dissolved metals are filtered by the laboratory and reported as "Metal, dissolved". Total metals are not filtered by the laboratory and reported as "Metal".
- 7. Abbreviations, symbols, and acronyms:

-92.9 +/-200	A negative radiochemical analytical result indicates the count rate of the sample was less than the background condition. Radiological results are presented as activity plus or minus total uncertainty.	
%	Percent.	
\$	Reported result or other information was incorrectly reported by the laboratory; result was corrected by the data validator.	
	Based on validation of the data, a qualifier was not required.	
-	No NPDES permit limit established for daily maximum.	
<(value)	Analyte not detected at a concentration greater than or equal to the detection limit (DL), method detection limit (MDL), or laboratory reporting limit (RL); see laboratory report for specific detail.	
>(value)	Greater than most probable number.	
*	Result not validated.	
**	Flow for each outfall is calculated over the 24-hour period when the outfall autosampler is operating to collect the composite sample. See definition of "Daily Discharge" on page A-2 of attachment A of the NPDES permit.	
*1	Improper preservation of sample.	

*2	The inductively coupled plasma (ICP)/matrix spike (MS) parts per billion (ppb) check standard was recovered above the control limit; therefore, the constituent detected was qualified as estimated (J).	
*3	Initial and or continuing calibration recoveries were outside acceptable control limits.	
*5	Blank spike/blank spike duplicate relative percent difference was outside the control limit.	
*10	Value was estimated detect or estimated non-detect (J, UJ) due to deficiencies in quantitation of the constituent including constituents reported by the laboratory as estimated maximum possible concentration (EMPC) values.	
*11	No calibration was performed for this compound; result is reported as a tentatively identified compound (TIC).	
* *	Unusual problems found with the data that have been described in Section II, "sample management", or Section III, "method analysis". The number following the asterisk (*) will indicated the validation report section where a description of the problem can be found.	
ANR	Analysis not required; e.g., constituent or outfall was not required by the NPDES permit to be sampled and analyzed over the reporting period (annual, semiannual, etc.).	
Avg	Average.	
В	Laboratory method blank contamination.	
BA	Relative percent difference out of control.	
BEF	Bioaccumulation equivalency factor.	
BU	Analyzed out of holding time.	
BV	Sample received after holding time expired.	
С	Calibration percent relative standard deviation (%RSD) or percent difference (%D) were noncompliant.	
CaCO3	Calcium carbonate	
Chromium VI	Hexavalent chromium	
Comp	Composite sample type.	
C5	Calibration verification percent recovery (%R) was outside method control limits.	
CEs/100 ml	Cell equivalents per 100 milliliters.	
D	The analysis with this flag should not be used because another more technically sound analysis is available.	
%D	Percent difference between the initial and continuing calibration relative response factors.	
Deg C	Degrees Celsius.	
Deg F	Degrees Fahrenheit.	
DL	Detection limit.	
DNQ	Detected but not quantified (constituent value greater than or equal to the laboratory method detection limit and less than the laboratory reporting limit).	
Е	E in validation qualifier indicates that duplicates show poor agreement.	
t		

EB	Equipment blank.	
EMPC	Estimated maximum possible concentration.	
F	The analyte was detected in an associated field blank (FB) or equipment blank (EB) as well as in the sample.	
FB	Field blank.	
F1	Matrix spike (MS) and/or matrix spike duplicate (MSD) recovery is outside acceptance limits.	
ft/sec	Feet per second.	
G	Gallons.	
gpd	Gallons per day.	
Н	Holding time was exceeded.	
Hardness	Equivalent of calcium carbonate (CaCO3).	
Нр	Hepta.	
Нх	Hexa.	
ICP	Interference check solution results were unsatisfactory.	
J	Estimated value.	
J+	The result is an estimated quantity, but the result may be biased high.	
J-	The result is an estimated quantity, but the result may be biased low.	
J, DX	Estimated value, value < lowest standard method quantitation limit (MQL), but > than method detection limit (MDL).	
К	The sample dilution's set-up did not meet the oxygen depletion criteria of at least 2 milligrams per liter (mg/L); therefore, the reported result is an estimated value only.	
L	Laboratory control sample percent recovery (%R) was outside control limits.	
L1	Laboratory control standard (LCS)/laboratory control standard duplicate (LCSD), relative percent difference (RPD) was outside the control limit.	
L2	The laboratory control sample percent recovery (%R) was below the method control limits.	
LBS/DAY	Pounds per day.	
LCS	Laboratory control standard.	
LCSD	Laboratory control standard duplicate.	
LQ	Laboratory control standard (LCS)/ laboratory control standard duplicate (LCSD) recovery above method control limits.	
M1	Matrix spike (MS) and/or matrix spike duplicate (MSD) were above the acceptance limits due to sample matrix interference.	
M2	The matrix spike (MS) and/or matrix spike duplicate (MSD) were below the acceptance limits due to sample matrix interference.	
Max	Maximum.	
	A 1.	
MB	Analyte present in the method blank.	

MDL	Method detection limit.	
Meas	Measure sample type.	
MFL	Million fibers per liter.	
MGD	Million gallons per day.	
МНА	Due to high level of analyte in the sample, the matrix spike (MS)/matrix spike duplicate (MSD) calculation does not provide useful spike recovery information.	
mg/L	Milligrams per liter.	
mg/kg	Milligrams per kilogram.	
ml/L	Milliliters per liter	
ml/L/hr	Milliliters per liter per hour.	
MPN/100 mL	Most probable number per 100 milliliters.	
MQL	Method quantitation limit.	
MS	Matrix spike.	
MSD	Matrix spike duplicate.	
mS/cm	MilliSiemens per centimeter	
NA	Not applicable; no NPDES permit limit established for the constituent and/or outfall or analyte not required per receiving water monitoring requirements.	
ND	Analyte not detected.	
NM	Not measured or determined or minimum detectable activities (MDAs) are not calculated as there is no statistical method for combining MDAs.	
NPDES	National Pollutant Discharge Elimination System.	
NR	Not reported by laboratory by the deadline of this report.	
NTU	Nephelometric turbidity unit.	
OCDD	Octa CDD.	
OCDF	Octa CDF.	
Р	Pounds.	
ppb	Parts per billion.	
pCi/L	PicoCuries per liter.	
Pe	Penta.	
q	The reported result is the estimated maximum possible concentration of this analyte, quantitated using the theoretical ion ratio; the measured ion ratio does not meet qualitative identification criteria and indicates a possible interference.	
Q	Matrix spike (MS) recovery outside of control limits.	
Q1	Matrix spike (MS)/matrix spike duplicate (MSD) relative percent difference (RPD) was outside the control limit.	
R	As a validation qualifier, results are rejected; the presence or absence of analyte cannot be verified.	
(R)	Percent recovery (%R) for calibration not within control limits.	
RL	Laboratory reporting limit.	

DI 4	D	
RL-1	Reporting limit raised due to sample matrix effects.	
RPD	Relative percent difference.	
%R	Percent recovery.	
%RSD	Percent relative standard deviation.	
% Normal/Alive	Percent normal and alive.	
% Survival	Percent survival.	
S	Surrogate recovery was outside control limits.	
s.u.	Standard unit.	
TCDD	2,3,7,8-tetrachlorodibenzo-p-dioxin.	
TCDF	2,3,7,8-tetrachlorodibenzo-p-furan.	
TEQ	Toxic equivalent.	
TIC	Tentatively identified compound	
TIE	Toxicity identification evaluation	
TOC	Total organic carbon	
Т	Presumed contamination, as indicated by a detect in the trip blank.	
U	Result not detected.	
μg/L	Micrograms per liter.	
μg/g	Micrograms per gram.	
μg/kg	Micrograms per kilogram.	
µmhos/cm	Micromhos per centimeter.	
UJ	Result not detected at the estimated reporting limit.	
WHO TEF	World Health Organization toxic equivalency factor.	
w/out	Without.	
۸	Analysis not completed due to hold time exceedance or insufficient sample volume.	
#	Per Order No. R4-2015-0033, page 16, Footnote 1. The effluent limitations for total suspended solids and settleable solids are not applicable for discharges during wet weather. During wet weather flow, a discharge event is greater than 0.1 inch of rainfall in a 24-hour period. No more than one sample per week need be obtained during extended periods of rainfall or the discharge of collected stormwater. A storm event must be preceded by at least 72 hours of dry weather.	
(1)	Based on the NPDES permit, table E-3a footnote 2, receiving water samples for pH, hardness, and priority pollutants must be collected on the same day as effluent samples.	
(2)	Additional sample, not required by the NPDES permit.	
(4.0)3.1/-	Represents (dry weather limit) wet weather limit / monthly average limit.	
(3)	Secondary maximum contaminant level.	

(4) The drinking water maximum contaminant level of 3.00E-05 µg/L is for the dioxin congener 2,3 7,8-tetrachlorodibenzo-p-dioxin (TCDD). TCDD Toxic Equivalent (TEQ) without detected but not quantified (DNQ) values is the sum of the products of the detected dioxin congener concentration multiplied by that congener's toxic Equivalency factor (TEF) and bioaccumulation equivalency factor (BEF). There are 17 dioxin congeners. (a) Based on Order No. R4-2015-0033, page 17, footnote 7, sampling event is a dry discharge and the NPDES Permit Limit for cadmium is 4.0 ug/L and 3.93 lbs/day at OF001,002,011,018 and 0.24 lbs/day at OF008. (b) Based on Order No. R4-2015-0033, page 17, footnote 7, sampling event is a wet discharge and the NPDES Permit Limit for cadmium is 3.1 ug/L and 4.91 lbs/day at OF001,002,011,018 and 3.05 lbs/day at OF008. (c) Based on Order No. R4-2015-0033, page 16, footnote 1, sampled during wet weather flow. The effluent limitations for total suspended solids and/or settleable solids are not applicable for discharges during wet weather. (d) Based on Order No. R4-2015-0033, page 16, footnote 1, sampled during dry weather flow. The effluent limitations for total suspended solids and/or settleable solids are applicable for discharges during dry weather. (e) Based on Order No. R4-2015-0033, page 17, footnote 8, sampling event is a dry discharge and the NPDES Permit Limit for selenium is 5 ug/L and 4.91 lbs/day. (f) Based on Order No. R4-2015-0033, page 17, footnote 8, sampling event is a wet discharge and the NPDES Permit Limit for selenium is 8.2 ug/L and 8.06 lbs/day. (g) The sampling frequency of this constituent is increased from once per year to once per discharge until four consecutive sample results demonstrate compliance per the NPDES permit. The corresponding dissolved metal also increased in sampling frequency to once per discharge. (h) Total organic carbon (TOC) is reported in dry weight units. Permit asks for TOC units in % dry weight, but data is provided in dry unit milligrams per ki		
discharge and the NPDES Permit Limit for cadmium is 4.0 ug/L and 3.93 lbs/day at OF001,002,011,018 and 0.24 lbs/day at OF008. (b) Based on Order No. R4-2015-0033, page 17, footnote 7, sampling event is a wet discharge and the NPDES Permit Limit for cadmium is 3.1 ug/L and 4.91 lbs/day at OF001,002,011,018 and 3.05 lbs/day at OF008. (c) Based on Order No. R4-2015-0033, page 16, footnote 1, sampled during wet weather flow. The effluent limitations for total suspended solids and/or settleable solids are not applicable for discharges during wet weather. (d) Based on Order No. R4-2015-0033, page 16, footnote 1, sampled during dry weather flow. The effluent limitations for total suspended solids and/or settleable solids are applicable for discharges during dry weather. (e) Based on Order No. R4-2015-0033, page 17, footnote 8, sampling event is a dry discharge and the NPDES Permit Limit for selenium is 5 ug/L and 4.91 lbs/day. (f) Based on Order No. R4-2015-0033, page 17, footnote 8, sampling event is a wet discharge and the NPDES Permit Limit for selenium is 8.2 ug/L and 8.06 lbs/day. (g) The sampling frequency of this constituent is increased from once per year to once per discharge until four consecutive sample results demonstrate compliance per the NPDES permit. The corresponding dissolved metal also increased in sampling frequency to once per discharge. (h) Total Ammonia is reported in wet weight units milligrams per kilogram (mg/kg). (i) Total organic carbon (TOC) is reported in dry weight units. Permit asks for TOC units in % dry weight, but data is provided in dry unit milligrams per kilogram (mg/kg). (j) Analyte does not have a receiving water limit for Bell Creek Receiving Water (RSW-001, OF002). (k) Reserved. (l) When field staff arrived onsite to collect the composite sample they discovered that the autosampler had malfunctioned and had not collected "sips." Field staff repaired the autosampler had malfunctioned and had not collected "sips." Field staff repaired the next day to collect the compo	(4)	congener 2,3,7,8-tetrachlorodibenzo-p-dioxin (TCDD). TCDD Toxic Equivalent (TEQ) without detected but not quantified (DNQ) values is the sum of the products of the detected dioxin congener concentration multiplied by that congener's toxic Equivalency factor (TEF) and bioaccumulation equivalency factor (BEF). There
discharge and the NPDES Permit Limit for cadmium is 3.1 ug/L and 4.91 lbs/day at OF001,002,011,018 and 3.05 lbs/day at OF008. (c) Based on Order No. R4-2015-0033, page 16, footnote 1, sampled during wet weather flow. The effluent limitations for total suspended solids and/or settleable solids are not applicable for discharges during wet weather. (d) Based on Order No. R4-2015-0033, page 16, footnote 1, sampled during dry weather flow. The effluent limitations for total suspended solids and/or settleable solids are applicable for discharges during dry weather. (e) Based on Order No. R4-2015-0033, page 17, footnote 8, sampling event is a dry discharge and the NPDES Permit Limit for selenium is 5 ug/L and 4.91 lbs/day. (f) Based on Order No. R4-2015-0033, page 17, footnote 8, sampling event is a wet discharge and the NPDES Permit Limit for selenium is 8.2 ug/L and 8.06 lbs/day. (g) The sampling frequency of this constituent is increased from once per year to once per discharge until four consecutive sample results demonstrate compliance per the NPDES permit. The corresponding dissolved metal also increased in sampling frequency to once per discharge. (h) Total Ammonia is reported in wet weight units milligrams per kilogram (mg/kg). (i) Total organic carbon (TOC) is reported in dry weight units. Permit asks for TOC units in % dry weight, but data is provided in dry unit milligrams per kilogram (mg/kg). (j) Analyte does not have a receiving water limit for Bell Creek Receiving Water (RSW-001, OF002). (k) Reserved. (l) When field staff arrived onsite to collect the composite sample they discovered that the autosampler had malfunctioned and had not collected "sips." Field staff repaired the autosampler had malfunctioned and had not collected "sips." Field staff repaired the next day to collect the composite sample from the sample box due to insufficient flow. (m) The grab sample was delayed by an hour due to field error. (o) Unsafe conditions all day prevented access to the Outfall.	(a)	discharge and the NPDES Permit Limit for cadmium is 4.0 ug/L and 3.93 lbs/day
weather flow. The effluent limitations for total suspended solids and/or settleable solids are not applicable for discharges during wet weather. (d) Based on Order No. R4-2015-0033, page 16, footnote 1, sampled during dry weather flow. The effluent limitations for total suspended solids and/or settleable solids are applicable for discharges during dry weather. (e) Based on Order No. R4-2015-0033, page 17, footnote 8, sampling event is a dry discharge and the NPDES Permit Limit for selenium is 5 ug/L and 4.91 lbs/day. (f) Based on Order No. R4-2015-0033, page 17, footnote 8, sampling event is a wet discharge and the NPDES Permit Limit for selenium is 8.2 ug/L and 8.06 lbs/day. (g) The sampling frequency of this constituent is increased from once per year to once per discharge until four consecutive sample results demonstrate compliance per the NPDES permit. The corresponding dissolved metal also increased in sampling frequency to once per discharge. (h) Total Ammonia is reported in wet weight units milligrams per kilogram (mg/kg). (i) Total organic carbon (TOC) is reported in dry weight units. Permit asks for TOC units in % dry weight, but data is provided in dry unit milligrams per kilogram (mg/kg). (j) Analyte does not have a receiving water limit for Bell Creek Receiving Water (RSW-001, OF002). (k) Reserved. (l) When field staff arrived onsite to collect the composite sample they discovered that the autosampler, reset it, determined it was functioning properly, then returned the next day to collect the composite sample from the sample box due to insufficient flow. (n) The grab sample was delayed by an hour due to field error. (o) Unsafe conditions all day prevented access to the Outfall.	(b)	discharge and the NPDES Permit Limit for cadmium is 3.1 ug/L and 4.91 lbs/day
weather flow. The effluent limitations for total suspended solids and/or settleable solids are applicable for discharges during dry weather. (e) Based on Order No. R4-2015-0033, page 17, footnote 8, sampling event is a dry discharge and the NPDES Permit Limit for selenium is 5 ug/L and 4.91 lbs/day. (f) Based on Order No. R4-2015-0033, page 17, footnote 8, sampling event is a wet discharge and the NPDES Permit Limit for selenium is 8.2 ug/L and 8.06 lbs/day. (g) The sampling frequency of this constituent is increased from once per year to once per discharge until four consecutive sample results demonstrate compliance per the NPDES permit. The corresponding dissolved metal also increased in sampling frequency to once per discharge. (h) Total Ammonia is reported in wet weight units milligrams per kilogram (mg/kg). (i) Total organic carbon (TOC) is reported in dry weight units. Permit asks for TOC units in % dry weight, but data is provided in dry unit milligrams per kilogram (mg/kg). (j) Analyte does not have a receiving water limit for Bell Creek Receiving Water (RSW-001, OF002). (k) Reserved. (l) When field staff arrived onsite to collect the composite sample they discovered that the autosampler had malfunctioned and had not collected "sips." Field staff repaired the autosampler, reset it, determined it was functioning properly, then returned the next day to collect the composite sample. (m) The composite sample was collected as a grab sample from the sample box due to insufficient flow. (n) The grab sample was delayed by an hour due to field error. (o) Unsafe conditions all day prevented access to the Outfall.	(c)	weather flow. The effluent limitations for total suspended solids and/or settleable
discharge and the NPDES Permit Limit for selenium is 5 ug/L and 4.91 lbs/day. (f) Based on Order No. R4-2015-0033, page 17, footnote 8, sampling event is a wet discharge and the NPDES Permit Limit for selenium is 8.2 ug/L and 8.06 lbs/day. (g) The sampling frequency of this constituent is increased from once per year to once per discharge until four consecutive sample results demonstrate compliance per the NPDES permit. The corresponding dissolved metal also increased in sampling frequency to once per discharge. (h) Total Ammonia is reported in wet weight units milligrams per kilogram (mg/kg). (i) Total organic carbon (TOC) is reported in dry weight units. Permit asks for TOC units in % dry weight, but data is provided in dry unit milligrams per kilogram (mg/kg). (j) Analyte does not have a receiving water limit for Bell Creek Receiving Water (RSW-001, OF002). (k) Reserved. (l) When field staff arrived onsite to collect the composite sample they discovered that the autosampler had malfunctioned and had not collected "sips." Field staff repaired the autosampler, reset it, determined it was functioning properly, then returned the next day to collect the composite sample. (m) The composite sample was collected as a grab sample from the sample box due to insufficient flow. (n) The grab sample was delayed by an hour due to field error. (o) Unsafe conditions all day prevented access to the Outfall.	(d)	weather flow. The effluent limitations for total suspended solids and/or settleable
discharge and the NPDES Permit Limit for selenium is 8.2 ug/L and 8.06 lbs/day. (g) The sampling frequency of this constituent is increased from once per year to once per discharge until four consecutive sample results demonstrate compliance per the NPDES permit. The corresponding dissolved metal also increased in sampling frequency to once per discharge. (h) Total Ammonia is reported in wet weight units milligrams per kilogram (mg/kg). (i) Total organic carbon (TOC) is reported in dry weight units. Permit asks for TOC units in % dry weight, but data is provided in dry unit milligrams per kilogram (mg/kg). (j) Analyte does not have a receiving water limit for Bell Creek Receiving Water (RSW-001, OF002). (k) Reserved. (l) When field staff arrived onsite to collect the composite sample they discovered that the autosampler had malfunctioned and had not collected "sips." Field staff repaired the autosampler, reset it, determined it was functioning properly, then returned the next day to collect the composite sample. (m) The composite sample was collected as a grab sample from the sample box due to insufficient flow. (n) The grab sample was delayed by an hour due to field error. (o) Unsafe conditions all day prevented access to the Outfall.	(e)	
once per discharge until four consecutive sample results demonstrate compliance per the NPDES permit. The corresponding dissolved metal also increased in sampling frequency to once per discharge. (h) Total Ammonia is reported in wet weight units milligrams per kilogram (mg/kg). (i) Total organic carbon (TOC) is reported in dry weight units. Permit asks for TOC units in % dry weight, but data is provided in dry unit milligrams per kilogram (mg/kg). (j) Analyte does not have a receiving water limit for Bell Creek Receiving Water (RSW-001, OF002). (k) Reserved. (l) When field staff arrived onsite to collect the composite sample they discovered that the autosampler had malfunctioned and had not collected "sips." Field staff repaired the autosampler, reset it, determined it was functioning properly, then returned the next day to collect the composite sample. (m) The composite sample was collected as a grab sample from the sample box due to insufficient flow. (n) The grab sample was delayed by an hour due to field error. (o) Unsafe conditions all day prevented access to the Outfall.	(f)	
(i) Total organic carbon (TOC) is reported in dry weight units. Permit asks for TOC units in % dry weight, but data is provided in dry unit milligrams per kilogram (mg/kg). (j) Analyte does not have a receiving water limit for Bell Creek Receiving Water (RSW-001, OF002). (k) Reserved. (l) When field staff arrived onsite to collect the composite sample they discovered that the autosampler had malfunctioned and had not collected "sips." Field staff repaired the autosampler, reset it, determined it was functioning properly, then returned the next day to collect the composite sample. (m) The composite sample was collected as a grab sample from the sample box due to insufficient flow. (n) The grab sample was delayed by an hour due to field error. (o) Unsafe conditions all day prevented access to the Outfall.	(g)	once per discharge until four consecutive sample results demonstrate compliance per the NPDES permit. The corresponding dissolved metal also increased in
units in % dry weight, but data is provided in dry unit milligrams per kilogram (mg/kg). (j) Analyte does not have a receiving water limit for Bell Creek Receiving Water (RSW-001, OF002). (k) Reserved. (l) When field staff arrived onsite to collect the composite sample they discovered that the autosampler had malfunctioned and had not collected "sips." Field staff repaired the autosampler, reset it, determined it was functioning properly, then returned the next day to collect the composite sample. (m) The composite sample was collected as a grab sample from the sample box due to insufficient flow. (n) The grab sample was delayed by an hour due to field error. (o) Unsafe conditions all day prevented access to the Outfall.	(h)	Total Ammonia is reported in wet weight units milligrams per kilogram (mg/kg).
(RSW-001, OF002). (k) Reserved. (l) When field staff arrived onsite to collect the composite sample they discovered that the autosampler had malfunctioned and had not collected "sips." Field staff repaired the autosampler, reset it, determined it was functioning properly, then returned the next day to collect the composite sample. (m) The composite sample was collected as a grab sample from the sample box due to insufficient flow. (n) The grab sample was delayed by an hour due to field error. (o) Unsafe conditions all day prevented access to the Outfall.	(i)	units in % dry weight, but data is provided in dry unit milligrams per kilogram
(I) When field staff arrived onsite to collect the composite sample they discovered that the autosampler had malfunctioned and had not collected "sips." Field staff repaired the autosampler, reset it, determined it was functioning properly, then returned the next day to collect the composite sample. (m) The composite sample was collected as a grab sample from the sample box due to insufficient flow. (n) The grab sample was delayed by an hour due to field error. (o) Unsafe conditions all day prevented access to the Outfall.	(j)	
(I) When field staff arrived onsite to collect the composite sample they discovered that the autosampler had malfunctioned and had not collected "sips." Field staff repaired the autosampler, reset it, determined it was functioning properly, then returned the next day to collect the composite sample. (m) The composite sample was collected as a grab sample from the sample box due to insufficient flow. (n) The grab sample was delayed by an hour due to field error. (o) Unsafe conditions all day prevented access to the Outfall.	(k)	Reserved.
to insufficient flow. (n) The grab sample was delayed by an hour due to field error. (o) Unsafe conditions all day prevented access to the Outfall.	(1)	that the autosampler had malfunctioned and had not collected "sips." Field staff repaired the autosampler, reset it, determined it was functioning properly, then
(o) Unsafe conditions all day prevented access to the Outfall.	(m)	to insufficient flow.
(p) Reserved.		
	(p)	Reserved.

ARROYO SIMI DISCHARGE MONITORING DATA SUMMARY TABLE

SECOND QUARTER 2019 THE BOEING COMPANY SANTA SUSANA FIELD LABORATORY NPDES PERMIT CA0001309

April 1 through June 30, 2019

_					04/24/2019 07:30 LABORATO		
ANALYTE	UNITS	PERMIT LIMIT DAILY MAX	SAMPLE FREQUENCY	SAMPLE TYPE	RESULT	LABORATORY/ VALIDATION QUALIFIER	
POLLUTANTS WITH LIMITS	•			•			
4,4'-DDD	μg/L	0.0014	1/Quarter	Grab	ND < 0.0043	U	
4,4'-DDE	μg/L	0.001	1/Quarter	Grab	ND < 0.0032	U	
4,4'-DDT	μg/L	0.001	1/Quarter	Grab	ND < 0.0043	U	
Aroclor 1016	μg/L	0.0003	1/Quarter	Grab	ND < 0.10	U	
Aroclor 1221	μg/L	0.0003	1/Quarter	Grab	ND < 0.10	U	
Aroclor 1232	μg/L	0.0003	1/Quarter	Grab	ND < 0.10	U	
Aroclor 1242	μg/L	0.0003	1/Quarter	Grab	ND < 0.10	U	
Aroclor 1248	μg/L	0.0003	1/Quarter	Grab	ND < 0.10	U	
Aroclor 1254	μg/L	0.0003	1/Quarter	Grab	ND < 0.10	U	
Aroclor 1260	μg/L	0.0003	1/Quarter	Grab	ND < 0.15	U	
Chlordane	μg/L	0.001	1/Quarter	Grab	ND < 0.086	U	
Chlorpyrifos	μg/L	0.02	1/Quarter	Grab	ND < 0.0069	U	
Diazinon	μg/L	0.16	1/Quarter	Grab	ND < 0.0052	U	
Dieldrin	μg/L	0.0002	1/Quarter	Grab	ND < 0.0022	U	
E. coli	MPN/100mL	235	1/Year	ANR	ANR	ANR	
pH (Field)	s.u.	6.5-8.5	1/Quarter	Grab	6.96	*	
Toxaphene	μg/L	0.0003	1/Quarter	Grab	ND < 0.27	U	
POLLUTANTS WITHOUT LIMITS		-		•		•	
Hardness (as CaCO3)	mg/L	-	1/Quarter	Grab	760	*	
Priority Pollutants	ŇA	-	1/5 Years	ANR	ANR	ANR	
Temperature (Field)	Deg F	-	1/Quarter	Grab	65.73	*	
TCDD - Equivalents	μg/L	-/-	1/Year	ANR	ANR	ANR	
Total Suspended Solids	mg/L	-	1/Year	ANR	ANR	ANR	
Water Velocity	ft/sec	-	1/Quarter	Meas	0.0	*	

ARROYO SIMI, SEDIMENT DISCHARGE MONITORING DATA SUMMARY TABLE

SECOND QUARTER 2019 THE BOEING COMPANY SANTA SUSANA FIELD LABORATORY NPDES PERMIT CA0001309

April 1 through June 30, 2019

					04/24/2019 08:15		
ANALYTE	UNITS	PERMIT LIMIT DAILY MAX	SAMPLE FREQUENCY	SAMPLE TYPE	RESULT	LABORATORY/ VALIDATION QUALIFIER	
POLLUTANTS WITH LIMITS	L		l				
4,4'-DDD	μg/g	0.002	1/Year	Grab	ND < 0.0015	U	
4,4'-DDE	μg/g	0.0014	1/Year	Grab	ND < 0.0015	U	
4,4'-DDT	μg/g	0.0003	1/Year	Grab	ND < 0.0015	U	
Aroclor 1016	μg/g	0.12	1/Year	Grab	ND < 0.0046	U	
Aroclor 1221	μg/g	0.12	1/Year	Grab	ND < 0.0058	U	
Aroclor 1232	μg/g	0.12	1/Year	Grab	ND < 0.010	U	
Aroclor 1242	μg/g	0.12	1/Year	Grab	ND < 0.0042	U	
Aroclor 1248	μg/g	0.12	1/Year	Grab	ND < 0.0042	U	
Aroclor 1254	μg/g	0.12	1/Year	Grab	ND < 0.0042	U	
Aroclor 1260	μg/g	0.12	1/Year	Grab	ND < 0.0062	U	
Chlordane	μg/g	0.0033	1/Year	Grab	ND < 0.0010	U	
Dieldrin	μg/g	0.0002	1/Year	Grab	ND < 0.0015	U	
Toxaphene	μg/g	0.0006	1/Year	Grab	ND < 0.05	U	
POLLUTANTS WITHOUT LIMITS							
Bivalve Embryo Toxicity (Mytilus edulis)	% Normal/Alive	-	1/Year	Grab	100		
Conductivity (Field)	umhos/cm	-	1/Year	Grab	1,720	*	
Dissolved Oxygen (Field)	mg/L	-	1/Year	Grab	7.56	*	
Percent Moisture	%	-	1/Year	Grab	21.9	*	
pH (Field)	s.u.	-	1/Year	Grab	6.99	*	
Sediment Toxicity (Eohaustorius estuarius)	% Survival	-	1/Year	Grab	100		
Temperature (Field)	Deg F	-	1/Year	Grab	65.86	*	
Total Ammonia	mg/kg	-	1/Year	Grab	45.8		
Total Organic Carbon	mg/kg	-	1/Year	Grab	1,700	J (C, DNQ)	
Water Velocity	ft/sec	-	1/Year	Meas	0.0	*	
PARTICLE SIZE DISTRIBUTION						•	
Gravel	%	-	1/Year	Grab	7.59	*	
Coarse Sand	%	-	1/Year	Grab	10.68	*	
Medium Sand	%	-	1/Year	Grab	68.76	*	
Fine Sand	%	-	1/Year	Grab	12.49	*	
Silt/Clay	%	-	1/Year	Grab	0.48	*	

APPENDIX D

Second Quarter 2019 Analytical Laboratory Reports, Chain of Custody Forms, and Validation Reports

APPENDIX D

TABLE OF CONTENTS

Section No.	
1	Arroyo Simi - 440-239866-1 – April 24, 2019, MECx Data Validation Report
2	Arroyo Simi - 440-239866-1 - April 24, 2019, TestAmerica Analytical Report
3	Arroyo Simi - 440-239842-1 - April 24, 2019, MECx Data Validation Report
4	Arroyo Simi - 440-239842-1 - April 24, 2019, TestAmerica Analytical Report

DATA VALIDATION REPORT

Boeing SSFL NPDES

SAMPLE DELIVERY GROUP: 440-239866-1

Prepared for

Haley & Aldrich, Inc. 600 South Meyer Avenue, Suite 100 Tucson, Arizona 85701

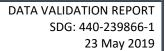
23 May 2019





TABLE OF CONTENTS

l.	INTRO	DDUCTION	1
II.	Samp	le Management	2
IV.	EPA N	Лethod 8081A and 8082—Pesticides and PCBs	6
	IV.1.	Holding Times	6
	IV.2.	Calibration	6
	IV.3.	Quality Control Samples	6
		IV.3.1. Method Blanks	6
		IV.3.2. Laboratory Control Samples	6
		IV.3.3. Surrogate Recovery	6
		IV.3.4. Matrix Spike/Matrix Spike Duplicate	6
	IV.4.	Field QC Samples	6
		IV.4.1. Field Blanks and Equipment Blanks	6
		IV.4.2. Field Duplicates	7
	IV.5.	Compound Identification	7
	IV.6.	Compound Quantification and Reported Detection Limits	7
V.	VARIC	DUS METHODS — GENERAL CHEMISTRY	7
	V.1.	Holding Times	7
	V.2.	Calibration	7
	V.3.	Quality Control Samples	8
		V.3.1. Method Blanks	8
		V.3.2. Laboratory Control Samples	8
		V.3.3. Laboratory Duplicates	8
		V.3.4. Matrix Spike/Matrix Spike Duplicate	8
	V.4.	Sample Result Verification	8
	V.5.	Field QC Samples	8
		V.5.1. Field Blanks and Equipment Blanks	8





V.5.2.	Field Duplicates	8
--------	------------------	---

TABLES

- 1 Sample Identification
- 2 Data Qualifier Reference
- 3 Reason Code Reference



INTRODUCTION

Task Order Title: Boeing SSFL NPDES

Contract: 40458-078 and 40458-083

MEC^x Project No.: 1272.003D.01 002

Sample Delivery Group: 440-239866-1

Project Manager: Katherine Miller

Matrix: Water QC Level: IV

No. of Samples: 1

No. of Reanalyses/Dilutions: 0

Laboratory: Eurofins/TestAmerica-Irvine

TABLE 1 - SAMPLE IDENTIFICATION

Sample Name	Lab Sample Name	Sub Lab Sample ID	Matrix	Collection	Method
ARROYO_SIMI- SED_20190424	440-239866-1	N/A	SE	4/24/2019 8:15:00 AM	EPA/600/R-94/025, EPA/600/R-95/136, SM4500-NH3D, SW8081A, SW8082, SW9060

DATA VALIDATION REPORT SDG: 440-239866-1 23 May 2019



II. SAMPLE MANAGEMENT

According to the case narrative, sample condition upon receipt form and the chains-of-custody (COC) provided by the laboratory for sample delivery group (SDG) 440-239866-1:

- The laboratories received the sample in this SDG on ice and within the temperature limits of <6 degrees Celsius (°C) and >0°C.
- The laboratories received the sample containers intact and properly preserved, as applicable.
- Field and laboratory personnel signed and dated the original COC, and laboratory personnel signed and dated the transfer COCs.
- Samples were transferred to TA-Seattle for Method 9060, Eurofins Lancaster for Method 8082, and to Aquatic Bioassay Consulting (ABC) for the biological methods.
- According to the Login Sample Receipt Checklist for TA-Irvine, custody seals were absent on the
 coolers as the coolers were couriered to the lab. Additionally, no evidence of tampering was noted.
 Custody seals were present and intact upon receipt at Lancaster and at TA-Seattle. A sample receipt
 form was not provided for ABC; therefore, presence or absence of custody seals is unknown.

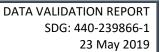




TABLE 2 - DATA QUALIFIER REFERENCE

Qualifier	Organics	Inorganics
U	The analyte was analyzed for, but was not detected above the reported sample quantitation limit. For dioxins or PCB congeners, the associated value is the quantitation limit or the estimated detection limit.	The analyte was analyzed for, but was not detected above the reported sample quantitation limit. For perchlorate, the associated value is the sample detection limit or the quantitation limit.
J	The result is an estimated quantity. The associated numerical value is the approximate concentration of the analyte in the sample.	The result is an estimated quantity. The associated numerical value is the approximate concentration of the analyte in the sample.
J+	The result is an estimated quantity, but the result may be biased high.	The result is an estimated quantity, but the result may be biased high.
J-	The result is an estimated quantity, but the result may be biased low.	The result is an estimated quantity, but the result may be biased low.
UJ	The analyte was analyzed for, but was not detected. The reported quantitation limit is approximate and may inaccurate or imprecise.	The analyte was analyzed for, but was not detected. The reported quantitation limit is approximate and may inaccurate or imprecise.
N	The analysis indicates the presence of an analyte for which there is presumptive evidence to make a "tentative identification."	Not applicable.
NJ	The analyte has been "tentatively identified" or "presumptively" as present and the associated numerical value is the estimated concentration in the sample.	Not applicable.
R	The data are unusable. The sample results are rejected due to serious deficiencies in meeting quality control criteria. The analyte may or may not be present in the sample.	The data are unusable. The sample results are rejected due to serious deficiencies in meeting quality control criteria. The analyte may or may not be present in the sample.



TABLE 3 - REASON CODE REFERENCE

Reason	TABLE 3 - REASON CODE	
Code	Organic	Inorganic
Н	Holding time was exceeded.	Holding time was exceeded.
S	Surrogate recovery was outside control limits.	The sequence or number of standards used for the calibration was incorrect.
С	Calibration percent relative standard deviation (%RSD) or percent deviation (%D) were noncompliant, or coefficient of determination (r²) was <0.990.	Correlation coefficient (r) was <0.995.
R	Calibration relative response factor (RRF) was <0.05.	Percent recovery (%R) for calibration was outside control limits.
В	The analyte was detected in an associated blank as well as in the sample.	The analyte was detected in an associated blank as well as in the sample.
L	Laboratory control sample (LCS) or /LCS duplicate (LCSD) %R was outside the control limits.	LCS or LCSD %R was outside the control limits.
L1	LCS/LCSD relative percent difference (RPD) was outside the control limit.	LCS/LCSD RPD was outside the control limit.
Q	Matrix spike/matrix spike duplicate (MS/MSD) %R was outside control limits.	MS or MSD %R was outside the control limit.
Q1	MS/MSD RPD was outside the control limit.	MS/MSD RPD was outside the control limit.
Е	Result was reported as an estimated maximum possible concentration (EMPC).	Laboratory duplicate RPD was outside the control limit.
I	Internal standard recovery was outside control limits.	Inductively coupled plasma (ICP) interference check standard (ICSA/ICSAB) result was outside control limits.
I1	Not applicable.	ICP mass spectrometer (ICPMS) internal standard recovery was outside control limits.
А	Not applicable.	Serial dilution %D was outside control limits.
M	Tuning (BFB or DFTPP) was not compliant.	ICPMS tune was not compliant.
Т	The analyte was detected in an associated trip blank as well as in the sample.	Not applicable.



Reason Code	Organic	Inorganic
+	False positive – reported compound was not present.	False positive – reported compound was not present.
-	False negative – compound was present but not reported.	False negative – compound was present but not reported.
F	The analyte was detected in an associated field blank (FB) or equipment blank (EB) as well as in the sample.	The analyte was detected in an associated field blank (FB) or equipment blank (EB) as well as in the sample.
F1	Field duplicate RPD was outside the control limit.	Field duplicate RPD was outside the control limit.
\$	The reviewer corrected the reported result and/or other information.	The reviewer corrected the reported result and/or other information.
?	TIC identity or reported retention time has been changed.	Not applicable.
D	The analysis was not used because another more technically sound analysis was available.	The analysis was not used because another more technically sound analysis was available.
Р	Instrument performance not compliant.	Post digestion spike recovery was outside of control limits.
DNQ	The reported result is above the method detection limit but is less than the reporting limit.	The reported result is above the method detection limit but is less than the reporting limit.
*11, *111	Other problems identified in the data are described in Section II, "Sample Management," or Section III, "Method Analyses." The number following the asterisk (*) will indicate the report section where a description of the problem can be found.	Other problems identified in the data are described in Section II, "Sample Management," or Section III, "Method Analyses." The number following the asterisk (*) will indicate the report section where a description of the problem can be found.



IV. EPA METHOD 8081A AND 8082—PESTICIDES AND PCBS

L. Calvin of MEC^x reviewed the SDG on May 23, 2019

The sample listed in Table 1 for these analyses was validated based on the guidelines outlined in the MEC^X Data Validation Procedure for Organochlorine Pesticides/PCBs by GC (DVP-4, Rev. 1), EPA Methods 8081A and 8082 and the National Functional Guidelines for Superfund Organic Methods Data Review (2014).

IV.1. HOLDING TIMES

Extraction and analytical holding times were met. The sediment sample was extracted within 14 days of collection and analyzed within 40 days of extraction.

IV.2. CALIBRATION

The initial calibration %RSDs were \leq 20% or $r^2 \geq$ 0.990 on both analytical columns. With one exception, the initial calibration verification (ICV) and continuing calibration verification (CCV) %Ds were within the control limit of \leq 15%. One of five peaks in the opening toxaphene CCV had a %D of -19.4% with a low response. In the professional judgment of the reviewer, sample data were not affected by the single peak %D outlier; therefore, no qualification was applied.

IV.3. QUALITY CONTROL SAMPLES

IV.3.1. **METHOD BLANKS**

The requested target compounds were not detected in method blanks.

IV.3.2. LABORATORY CONTROL SAMPLES

LCS recoveries were within the respective laboratory control limits for pesticides and PCBs. Toxaphene and chlordane were not spiked into the pesticide LCS sample.

IV.3.3. SURROGATE RECOVERY

Pesticide surrogate tetrachloro-m-xylene (TCMX) was recovered within the laboratory control limits of 28-115% in the site sample and PCB surrogate decachlorobiphenyl (DCB) was recovered within the laboratory control limits of 45-143%.

IV.3.4. MATRIX SPIKE/MATRIX SPIKE DUPLICATE

MS/MSD analyses were not performed on the sample in this SDG due to insufficient sample volume. MEC^x evaluated method accuracy based on the LCS results.

IV.4. FIELD QC SAMPLES

MEC^x evaluated field QC samples, and if necessary, qualified based on method blanks and other laboratory QC results affecting the usability of the field QC data. MEC^x used the remaining detects to evaluate the associated site samples. Findings associated with field QC samples are summarized below.

IV.4.1. FIELD BLANKS AND EQUIPMENT BLANKS

Field blank or equipment blank samples were not identified for this SDG.



IV.4.2. FIELD DUPLICATES

Field duplicate samples were not identified in this SDG.

IV.5. COMPOUND IDENTIFICATION

Compound identification was verified. Review of the sample chromatograms and retention times indicated no issues with target compound identification. The laboratory analyzed for six pesticide target compounds by Method 8081A and for seven Aroclors by Method 8082.

IV.6. COMPOUND QUANTIFICATION AND REPORTED DETECTION LIMITS

Compound quantification was verified. The reporting limits were supported by the low point of the initial calibrations and the laboratory MDLs. Pesticides and PCB Aroclors were not detected in the sample. Reported nondetects are valid to the reporting limit.

The laboratory's pesticide preparation bench sheet indicated the sample matrix consisted of coarse wet sand. The case narrative for this SDG indicated a copper cleanup was performed on the sample to remove interference caused by sulfur. The associated QC appropriately underwent the same cleanup procedure. The laboratory's PCB preparation bench sheet indicated the sample matrix consisted of brown, gritty, wet, sandy soil with rocks.

VARIOUS METHODS — GENERAL CHEMISTRY

M. Hilchey of MEC^x reviewed the SDG on May 27, 2019.

The sample listed in Table 1 for these analyses was validated based on the guidelines outlined in the MEC^X Data Validation Procedure for General Minerals (DVP-6, Rev. 1), EPA Methods 600/R-95/136, 600/R-94/025 and 9060, Standard Methods for the Examination of Water and Wastewater 4500-NH3 D and the National Functional Guidelines for Inorganic Superfund Data Review (2014).

V.1. HOLDING TIMES

The analytical holding times for sediments, as listed below, were met:

- 28 days for total organic carbon (TOC)
- 28 days for ammonia
- 14 days for chronic sediment toxicity
- 14 days for 48-hour bivalve embryo toxicity

V.2. CALIBRATION

The initial calibration correlation coefficient (r) value for TOC was 0.992, which is below the QAPP requirement of ≥0.995. The reported sample result was qualified as estimated (J). The initial calibration correlation coefficient (r) value for ammonia was ≥0.995. All initial and continuing calibration recoveries were within 90-110%. Analytical balance calibration logs were provided by the laboratory. For toxicity analyses, instruments were calibrated as per the manufacturer requirements and standard reference toxicant testing was performed to verify culture health and sensitivity.



V.3. QUALITY CONTROL SAMPLES

V.3.1. **METHOD BLANKS**

The method blanks and calibration blanks had no detects of sufficient concentration to warrant qualification of the site sample result. The chronic toxicity tests met the negative control criteria of the laboratory and method.

V.3.2. LABORATORY CONTROL SAMPLES

Laboratory control sample and laboratory control sample duplicate recoveries, as applicable, were within the laboratory control limits. The positive control criteria were met for the chronic toxicity tests

V.3.3. LABORATORY DUPLICATES

Laboratory duplicate analysis was performed on the sample in this SDG for TOC. The RPD was ≤10%. Laboratory duplicate analysis was not performed on the sample from this SDG for the remaining methods.

V.3.4. MATRIX SPIKE/MATRIX SPIKE DUPLICATE

MS/MSD analyses was performed on the sample in this SDG for TOC and ammonia. Recoveries and the RPD met laboratory control limits.

V.4. SAMPLE RESULT VERIFICATION

Calculations were verified and the sample results reported on the sample results summary were verified against the raw data. TOC was reported as the average of duplicate analyses; consistent with the method requirements. No transcription errors or calculation errors were noted. Reported nondetects are valid to the MDL. Reported nondetects are valid to the MDL.

V.5. FIELD QC SAMPLES

MEC^x evaluated field QC samples were evaluated, and if necessary, qualified based on method blanks and other laboratory QC results affecting the usability of the field QC data. MEC^x used the remaining detects to evaluate the associated site sample. Findings associated with field QC samples are summarized below.

V.5.1. FIELD BLANKS AND EQUIPMENT BLANKS

Field blank or equipment blank samples were not identified for this SDG.

V.5.2. FIELD DUPLICATES

Field duplicate samples were not identified in this SDG.

Validated Sample Result Forms: 4402398661

Analysis Method EPA/600/R-94/025

Sample Name ARROYO SIMI-SED 20190424 Matrix Type: SE Result Type: TRG

Sample Date: 4/24/2019 8:15:00 AM Validation Level: 8

Lab Sample Name: 440-239866-1

Analyte Fraction: CAS No Result RL MDL Result Lab Validation Value Units Qualifier Qualifier Notes

Sediment toxicity (chronic 10-day N SEDTOX10DAY 100 % SURV

eohaustorius estuarius toxicity)

Analysis Method EPA/600/R-95/136

Sample Name ARROYO_SIMI-SED_20190424 Matrix Type: SE Result Type: TRG

Sample Date: 4/24/2019 8:15:00 AM Validation Level: 8

Lab Sample Name: 440-239866-1

Analyte Fraction: CAS No Result RL MDL Result Lab Validation Value Units Qualifier Value V

48-hour Bivalve Embryo toxicity N BITOX48HOUR 100 % SURV

(Mytilus edulis)

Analysis Method SM4500-NH3D

Sample Name ARROYO SIMI-SED 20190424 Matrix Type: SE Result Type: TRG

Sample Date: 4/24/2019 8:15:00 AM Validation Level: 8

Lab Sample Name: 440-239866-1

Fraction: CAS No Result RLMDL Result Analyte Lab Validation Validation Value Units **Qualifier Qualifier** Notes Ammonia (as N) 7664-41-7N 45.8 13.6 2.72 mg/kg

Analysis Method SW8081A

Sample Name ARROYO SIMI-SED 20190424 Matrix Type: SE Result Type: TRG

Sample Date: 4/24/2019 8:15:00 AM Validation Level: 8

Lab Sample Name: 440-239866-1

Analyte Fraction: CAS No Result RLMDL Result Lab Validation Validation Value Units Qualifier Qualifier Notes 4.4'-DDD 72-54-8 5.0 U Ν ND 1.5 ug/kg 4.4'-DDE N 72-55-9 ND 5.0 1.5 U U ug/kg 4,4'-DDT N 50-29-3 ND 5.0 1.5 U U ug/kg Chlordane N 57-74-9 ND 50 10 U U ug/kg Dieldrin N 60-57-1 ND 5.0 1.5 IJ U ug/kg Toxaphene 8001-35-2 ND 200 U U ug/kg

Friday, May 31, 2019 Page 1 of 2

Analysis Method SW8082

Sample Name ARROYO_SIMI-SED_20190424 Matrix Type: SE Result Type: TRG

Sample Date: 4/24/2019 8:15:00 AM Validation Level: 8

Lab Sample Name: 440-239866-1

Analyte	Fractio	on: CAS No	Result Value	RL	MDL	Result Units	Lab Qualifier	Validation Qualifier	Validation Notes
Aroclor-1016 (PCB-1016)	N	12674-11-2	ND	22	4.6	ug/kg	U, D1	U	
Aroclor-1221 (PCB-1221)	N	11104-28-2	ND	22	5.8	ug/kg	U, D1	U	
Aroclor-1232 (PCB-1232)	N	11141-16-5	ND	22	10	ug/kg	U, D1	U	
Aroclor-1242 (PCB-1242)	N	53469-21-9	ND	22	4.2	ug/kg	U, D1	U	
Aroclor-1248 (PCB-1248)	N	12672-29-6	ND	22	4.2	ug/kg	U, D1	U	
Aroclor-1254 (PCB-1254)	N	11097-69-1	ND	22	4.2	ug/kg	U, D1	U	
Aroclor-1260 (PCB-1260)	N	11096-82-5	ND	22	6.2	ug/kg	U, D1	U	

Analysis Method SW9060

Sample Name ARROYO_SIMI-SED_20190424 Matrix Type: SE Result Type: TRG

Sample Date: 4/24/2019 8:15:00 AM Validation Level: 8

Lab Sample Name: 440-239866-1

Analyte	Fractio	on: CAS No	Result Value	RL	MDL	Result Units	Lab Qualifier	Validation Qualifier	Validation Notes
TOC Average Duplicates	N	TOCAVGD	1700	2000	44	mg/kg	J,DX	J	C, DNQ

Friday, May 31, 2019 Page 2 of 2

Environment Testing TestAmerica

ANALYTICAL REPORT

Eurofins TestAmerica, Irvine 17461 Derian Ave Suite 100 Irvine, CA 92614-5817

Tel: (949)261-1022

Laboratory Job ID: 440-239866-1

Client Project/Site: Annual Sediment Arroyo Simi-Frontier Par

For:

Haley & Aldrich, Inc. 400 E Van Buren St. Suite 545 Phoenix, Arizona 85004

Attn: Katherine Miller

Usli Patel

Authorized for release by: 5/9/2019 9:50:04 PM

Urvashi Patel, Manager of Project Management (949)260-3269

urvashi.patel@testamericainc.com

----- LINKS

Review your project results through
Total Access

Have a Question?



Visit us at: www.testamericainc.com The test results in this report meet all 2003 NELAC and 2009 TNI requirements for accredited parameters, exceptions are noted in this report. This report may not be reproduced except in full, and with written approval from the laboratory. For questions please contact the Project Manager at the e-mail address or telephone number listed on this page.

This report has been electronically signed and authorized by the signatory. Electronic signature is intended to be the legally binding equivalent of a traditionally handwritten signature.

Results relate only to the items tested and the sample(s) as received by the laboratory.

2

Л

5

7

8

4.6

11

13

_

I certify under penalty of perjury that the information contained in this report and all attachments was produced in accordance with the indicated methods and laboratory standard operating procedures, except as noted, and are complete and accurate to the best of my knowledge and belief. Subcontract laboratory reports that are attached have been evaluated for completeness and quality control acceptability.

6

7

8

9

4 4

12

14

Urvashi Patel Manager of Project Management 5/9/2019 9:50:04 PM

Usli fatel

Table of Contents

Cover Page	1
Table of Contents	3
Sample Summary	4
Case Narrative	5
Client Sample Results	6
Method Summary	7
Lab Chronicle	8
QC Sample Results	9
QC Association Summary	12
Definitions/Glossary	13
Certification Summary	14
Subcontract Data	15
Chain of Custody	43
Receint Checklists	47

5

_

8

10

12

13

Sample Summary

Client: Haley & Aldrich, Inc.

Lab Sample ID

440-239866-1

Project/Site: Annual Sediment Arroyo Simi-Frontier Par

Arroyo_Simi-Sed_20190424

Client Sample ID	Matrix	Collected	Received

Solid

3

Job ID: 440-239866-1

04/24/19 08:15 04/25/19 16:39

3

6

0

9

10

12

13

Case Narrative

Client: Haley & Aldrich, Inc.

Project/Site: Annual Sediment Arroyo Simi-Frontier Par

Job ID: 440-239866-1

Laboratory: Eurofins TestAmerica, Irvine

Narrative

Job Narrative 440-239866-1

Comments

No additional comments.

Receipt

The sample was received on 4/25/2019 4:39 PM; the sample arrived in good condition, properly preserved and, where required, on ice. The temperature of the cooler at receipt was 2.0° C.

GC Semi VOA

Method(s) 8081A: The following samples in preparation batch 440-543461 required a copper clean-up to reduce matrix interferences caused by sulfur. The associated batch QC were also processed with the copper cleanup procedure. Arroyo_Simi-Sed_20190424 (440-239866-1).

No additional analytical or quality issues were noted, other than those described above or in the Definitions/Glossary page.

General Chemistry

No analytical or quality issues were noted, other than those described in the Definitions/Glossary page.

Subcontract non-Sister

No analytical or quality issues were noted, other than those described in the Definitions/Glossary page.

Organic Prep

No analytical or quality issues were noted, other than those described in the Definitions/Glossary page.

Subcontract Work

Methods 48-hour Bivalve Embryo toxicity, Bioassay-Chronic 10day eohaustorius: These methods were subcontracted to Aquatic Bioassay - Ventura, CA. The subcontract laboratory certifications are different from that of the facility issuing the final report.

Method 8082LL- PCB- Lancaster Labs: This method was subcontracted to Eurofins Lancaster Laboratories Env LLC. The subcontract laboratory certification is different from that of the facility issuing the final report.

Method Particle Size: This method was subcontracted to PTS Laboratories, Inc. The subcontract laboratory certification is different from that of the facility issuing the final report.

Job ID: 440-239866-1

3

4

5

6

7

8

4.0

11

13

Client Sample Results

Client: Haley & Aldrich, Inc. Job ID: 440-239866-1

Project/Site: Annual Sediment Arroyo Simi-Frontier Par

Client Sample ID: Arroyo_Simi-Sed_20190424

Date Collected: 04/24/19 08:15

Date Received: 04/25/19 16:39

Lab Sample ID: 440-239866-1

Prepared

Matrix: Solid

Analyzed

05/07/19 15:19

Lab Sample ID: 440-239866-1

Analyte	Result	Qualifier	RL	MDL	Unit	D	Prepared	Analyzed	Dil Fac
4,4'-DDD	ND		5.0	1.5	ug/Kg		04/30/19 12:54	05/01/19 19:58	1
4,4'-DDE	ND		5.0	1.5	ug/Kg		04/30/19 12:54	05/01/19 19:58	1
4,4'-DDT	ND		5.0	1.5	ug/Kg		04/30/19 12:54	05/01/19 19:58	1
Chlordane (technical)	ND		50	10	ug/Kg		04/30/19 12:54	05/01/19 19:58	1
Dieldrin	ND		5.0	1.5	ug/Kg		04/30/19 12:54	05/01/19 19:58	1
Toxaphene	ND		200	50	ug/Kg		04/30/19 12:54	05/01/19 19:58	1
Surrogate	%Recovery	Qualifier	Limits				Prepared	Analyzed	Dil Fac
DCB Decachlorobiphenyl (Surr)			21 - 117				04/30/19 12:54	05/01/19 19:58	1
Tetrachloro-m-xylene	68		28 - 115				04/30/19 12:54	05/01/19 19:58	1

RL

2000

MDL Unit

44 mg/Kg

1700 J,DX **Total Organic Carbon - Average**

Client Sample ID: Arroyo_Simi-Sed_20190424

Result Qualifier

Date Collected: 04/24/19 08:15

Date Received: 04/25/19 16:39

Analyte

General Chemistry							
Analyte	Result Qualifier	RL	MDL Unit	D	Prepared	Analyzed	Dil Fac
Ammonia (as N)	45.8	13.6	2.72 mg/Kg	<u>₩</u>	05/03/19 05:00	05/03/19 08:00	1

Dil Fac

Matrix: Solid

Percent Solids: 73.6

Method Summary

Client: Haley & Aldrich, Inc.

Project/Site: Annual Sediment Arroyo Simi-Frontier Par

Method	Method Description	Protocol	Laboratory
8081A	Organochlorine Pesticides (GC)	SW846	TAL IRV
9060	Organic Carbon, Total (TOC)	SW846	TAL SEA
Moisture	Percent Moisture	EPA	TAL IRV
SM 4500 NH3 D	Ammonia	SM	TAL IRV
Subcontract	48-hour Bivalve Embryo toxicity	None	ABC
Subcontract	Bioassay-Chronic 10day eohaustorius	None	ABC
Subcontract	Particle Size	None	SC0028
Subcontract	8082LL- PCB- Lancaster Labs	None	SC0103
3546	Microwave Extraction	SW846	TAL IRV
SM 4500 NH3 B	Distillation, Ammonia	SM	TAL IRV

Protocol References:

EPA = US Environmental Protection Agency

None = None

SM = "Standard Methods For The Examination Of Water And Wastewater"

SW846 = "Test Methods For Evaluating Solid Waste, Physical/Chemical Methods", Third Edition, November 1986 And Its Updates.

Laboratory References:

ABC = Aquatic Bioassay - Ventura, CA, 29 North Olive Street, Ventura, CA 93001

SC0028 = PTS Laboratories, Inc, PO BOX 55750, Houston, TX 77255, TEL (713)316-1800

SC0103 = Eurofins Lancaster Laboratories Env LLC, 2425 New Holland Pike, Lancaster, PA 17601, TEL (717)656-2300

TAL IRV = Eurofins TestAmerica, Irvine, 17461 Derian Ave, Suite 100, Irvine, CA 92614-5817, TEL (949)261-1022

TAL SEA = Eurofins TestAmerica, Seattle, 5755 8th Street East, Tacoma, WA 98424, TEL (253)922-2310

Job ID: 440-239866-1

4

6

Я

11

12

13

| | 4

Lab Chronicle

Client: Haley & Aldrich, Inc. Job ID: 440-239866-1

Project/Site: Annual Sediment Arroyo Simi-Frontier Par

Client Sample ID: Arroyo_Simi-Sed_20190424

Lab Sample ID: 440-239866-1 Date Collected: 04/24/19 08:15 **Matrix: Solid**

Date Received: 04/25/19 16:39

	Batch	Batch		Dil	Initial	Final	Batch	Prepared		
Prep Type	Type	Method	Run	Factor	Amount	Amount	Number	or Analyzed	Analyst	Lab
Total/NA	Prep	3546			15.05 g	2 mL	543461	04/30/19 12:54	EGC	TAL IRV
Total/NA	Analysis	8081A		1			543720	05/01/19 19:58	D1D	TAL IRV
Total/NA	Analysis	9060		1			300161	05/07/19 15:19	JKM	TAL SEA
Total/NA	Analysis	Moisture		1			543589	04/30/19 22:24	QTN	TAL IRV

Client Sample ID: Arroyo_Simi-Sed_20190424

Date Collected: 04/24/19 08:15

Date Received: 04/25/19 16:39

	Batch	Batch		Dil	Initial	Final	Batch	Prepared		
Prep Type	Type	Method	Run	Factor	Amount	Amount	Number	or Analyzed	Analyst	Lab
Total/NA	Prep	SM 4500 NH3 B			2.5016 g	50 mL	544180	05/03/19 05:00	YZ	TAL IRV
Total/NA	Analysis	SM 4500 NH3 D		1			544195	05/03/19 08:00	YZ	TAL IRV

Laboratory References:

ABC = Aquatic Bioassay - Ventura, CA, 29 North Olive Street, Ventura, CA 93001

SC0028 = PTS Laboratories, Inc, PO BOX 55750, Houston, TX 77255, TEL (713)316-1800

SC0103 = Eurofins Lancaster Laboratories Env LLC, 2425 New Holland Pike, Lancaster, PA 17601, TEL (717)656-2300

TAL IRV = Eurofins TestAmerica, Irvine, 17461 Derian Ave, Suite 100, Irvine, CA 92614-5817, TEL (949)261-1022

TAL SEA = Eurofins TestAmerica, Seattle, 5755 8th Street East, Tacoma, WA 98424, TEL (253)922-2310

Lab Sample ID: 440-239866-1

Matrix: Solid

Percent Solids: 73.6

Client: Haley & Aldrich, Inc. Job ID: 440-239866-1

Project/Site: Annual Sediment Arroyo Simi-Frontier Par

Method: 8081A - Organochlorine Pesticides (GC)

Lab Sample ID: MB 440-543461/1-A

Matrix: Solid

Analysis Batch: 543453

Client Sample ID: Method Blank

Prep Type: Total/NA

Prep Batch: 543461

	MB	MB						•	
Analyte	Result	Qualifier	RL	MDL	Unit	D	Prepared	Analyzed	Dil Fac
4,4'-DDD	ND		5.0	1.5	ug/Kg		04/30/19 12:54	04/30/19 17:23	1
4,4'-DDE	ND		5.0	1.5	ug/Kg		04/30/19 12:54	04/30/19 17:23	1
4,4'-DDT	ND		5.0	1.5	ug/Kg		04/30/19 12:54	04/30/19 17:23	1
Chlordane (technical)	ND		50	10	ug/Kg		04/30/19 12:54	04/30/19 17:23	1
Dieldrin	ND		5.0	1.5	ug/Kg		04/30/19 12:54	04/30/19 17:23	1
Toxaphene	ND		200	50	ug/Kg		04/30/19 12:54	04/30/19 17:23	1

MB MB

Surrogate	%Recovery	Qualifier	Limits	Prepared	Analyzed	Dil Fac
DCB Decachlorobiphenyl (Surr)	101		21 - 117	04/30/19 12:54	04/30/19 17:23	1
Tetrachloro-m-xylene	95		28 - 115	04/30/19 12:54	04/30/19 17:23	1

LCS LCS

Lab Sample ID: LCS 440-543461/2-A

Matrix: Solid

Analysis Batch: 543453

Client Sample ID: Lab Control Sample Prep Type: Total/NA

Prep Batch: 543461

ı		Spike	LUJ	LUJ		MINEC.	
	Analyte	Added	Result	Qualifier Unit	D %Rec	Limits	
	4,4'-DDD	13.3	11.6	ug/Kg	87	59 - 118	
	4,4'-DDE	13.3	9.96	ug/Kg	75	55 - 115	
	4,4'-DDT	13.3	11.3	ug/Kg	85	60 - 131	
ĺ	cis-Chlordane	13.3	9.90	ug/Kg	74	56 - 115	
	trans-Chlordane	13.3	9.87	ug/Kg	74	38 - 150	
	Dieldrin	13.3	11.2	ug/Kg	84	57 ₋ 115	
ı							

Snika

LCS LCS

Surrogate	%Recovery	Qualifier	Limits
DCB Decachlorobiphenyl (Surr)	78		21 - 117
Tetrachloro-m-xylene	75		28 - 115

Lab Sample ID: 440-240098-H-1-A MS

Matrix: Solid

Analyte

4,4'-DDD

4,4'-DDE

4,4'-DDT

Dieldrin

cis-Chlordane

Analysis Batch: 543453

Client Sample ID: Matrix Spike Prep Type: Total/NA

10 - 150

77

Prep Batch: 543461

MS MS Sample Sample Spike %Rec. **Result Qualifier** Added Result Qualifier Unit %Rec Limits ND 13.2 10.4 79 10 - 150 ug/Kg ND 13.2 9.10 ug/Kg 69 10 - 150 ND 13.2 9.22 ug/Kg 70 13 - 141 ND 74 13.2 9.75 ug/Kg 10 - 150 trans-Chlordane ND 13.2 9.57 ug/Kg 73 10 - 150

10.2

ug/Kg

MS MS

ND

Surrogate	%Recovery Qualifier	Limits
DCB Decachlorobiphenyl (Surr)	57	21 - 117
Tetrachloro-m-xvlene	68	28 - 115

Eurofins TestAmerica, Irvine

5/9/2019

13.2

Client: Haley & Aldrich, Inc. Job ID: 440-239866-1

Project/Site: Annual Sediment Arroyo Simi-Frontier Par

Lab Sample ID: 440-240098-H-1-B MSD

Method: 8081A - Organochlorine Pesticides (GC) (Continued)

Client Sample ID: Matrix Spike Duplicate

Prep Type: Total/NA

Prep Batch: 543461

Client Sample ID: Method Blank

Client Sample ID: Lab Control Sample

Client Sample ID: Lab Control Sample Dup

Prep Type: Total/NA

Prep Type: Total/NA

Prep Type: Total/NA

Prep Type: Total/NA

	Sample	Sample	Spike	MSD	MSD				%Rec.		RPD
Analyte	Result	Qualifier	Added	Result	Qualifier	Unit	D	%Rec	Limits	RPD	Limit
4,4'-DDD	ND		13.1	10.0		ug/Kg	_	77	10 - 150	3	26
4,4'-DDE	ND		13.1	8.89		ug/Kg		68	10 - 150	2	40
4,4'-DDT	ND		13.1	9.26		ug/Kg		71	13 - 141	0	26
cis-Chlordane	ND		13.1	9.68		ug/Kg		74	10 - 150	1	40
trans-Chlordane	ND		13.1	9.47		ug/Kg		73	10 - 150	1	36
Dieldrin	ND		13.1	10.1		ug/Kg		78	10 - 150	1	28

MSD MSD

Surrogate	%Recovery	Qualifier	Limits
DCB Decachlorobiphenyl (Surr)	54		21 - 117
Tetrachloro-m-xylene	68		28 - 115

Method: 9060 - Organic Carbon, Total (TOC)

Lab Sample ID: MB 580-300161/5

Matrix: Solid

Analyte

Matrix: Solid

Analysis Batch: 543453

Analysis Batch: 300161

Total Organic Carbon - Average Dup

MB	MB							
Result	Qualifier	RL	MDL	Unit	D	Prepared	Analyzed	Dil Fac
ND		2000	44	mg/Kg			05/07/19 15:11	1

Lab Sample ID: LCS 580-300161/6

Matrix: Solid

Analysis Batch: 300161

	Spike	LCS	LCS				%Rec.	
Analyte	Added	Result	Qualifier	Unit	D	%Rec	Limits	
Total Organic Carbon - Average	4270	6070		mg/Kg		142	40 - 180	

Dup

Lab Sample ID: LCSD 580-300161/7

Matrix: Solid

Analysis Batch: 300161

	Spike	LCSD	LCSD				%Rec.		RPD
Analyte	Added	Result	Qualifier	Unit	D	%Rec	Limits	RPD	Limit
Total Organic Carbon - Average	4270	5420		mg/Kg		127	40 - 180	11	32

Dup

Lab Sample ID: 440-239866-1 MS Client Sample ID: Arroyo_Simi-Sed_20190424

Matrix: Solid

Analysis Batch: 300161											
-	Sample	Sample	Spike	MS	MS				%Rec.		
Analyte	Result	Qualifier	Added	Result	Qualifier	Unit	D	%Rec	Limits		
Total Organic Carbon - Average	1700	J,DX	120000	134000		mg/Kg	_	111	68 - 149	 	

Dup

Eurofins TestAmerica, Irvine

5/9/2019

Client: Haley & Aldrich, Inc. Job ID: 440-239866-1

Project/Site: Annual Sediment Arroyo Simi-Frontier Par

Method: 9060 - Organic Carbon, Total (TOC) (Continued)

Lab Sample ID: 440-239866-1 MSD Client Sample ID: Arroyo_Simi-Sed_20190424 Prep Type: Total/NA

Matrix: Solid

Analysis Batch: 300161

Sample Sample Spike MSD MSD %Rec. **RPD** Result Qualifier Added Result Qualifier Limits RPD Limit Analyte Unit %Rec 1700 J,DX 120000 132000 109 68 - 149 Total Organic Carbon - Average mg/Kg

Dup

Client Sample ID: Arroyo_Simi-Sed_20190424 Lab Sample ID: 440-239866-1 DU **Matrix: Solid** Prep Type: Total/NA

Analysis Batch: 300161

Sample Sample DU DU RPD Result Qualifier Result Qualifier Analyte Unit D **RPD** Limit 1700 J,DX 1650 J,DX mg/Kg 4 50 Total Organic Carbon - Average

Dup

Method: SM 4500 NH3 D - Ammonia

Lab Sample ID: MB 440-544180/2-A Client Sample ID: Method Blank

Matrix: Solid

Prep Type: Total/NA **Analysis Batch: 544195** Prep Batch: 544180 MB MB

Analyte Result Qualifier RL **MDL** Unit Prepared Analyzed Dil Fac

10.0 05/03/19 05:00 05/03/19 08:00 Ammonia (as N) $\overline{\mathsf{ND}}$ 2.00 mg/Kg

Lab Sample ID: LCS 440-544180/1-A

Matrix: Solid Prep Type: Total/NA Prep Batch: 544180 **Analysis Batch: 544195** Spike LCS LCS %Rec.

Added Result Qualifier Analyte Unit %Rec Limits Ammonia (as N) 50.0 45.38 mg/Kg 91 85 - 115

Lab Sample ID: 440-239866-1 MS Client Sample ID: Arroyo Simi-Sed 20190424

Matrix: Solid

Analysis Batch: 544195 Prep Batch: 544180 Sample Sample Spike MS MS %Rec. Analyte Result Qualifier Added Result Qualifier D %Rec Limits Unit

67.9 85 75 ₋ 125 Ammonia (as N) 45.8 103.7 mg/Kg

Lab Sample ID: 440-239866-1 MSD Client Sample ID: Arroyo_Simi-Sed_20190424 **Matrix: Solid** Prep Type: Total/NA

Analysis Batch: 544195 Prep Batch: 544180 Sample Sample Spike MSD MSD %Rec. **RPD** Result Qualifier Added Result Qualifier Limits Analyte Unit D %Rec RPD

Limit ☼ 80 Ammonia (as N) 45.8 67.9 99.92 mg/Kg 75 - 125 4

5/9/2019

Client Sample ID: Lab Control Sample

Prep Type: Total/NA

QC Association Summary

Client: Haley & Aldrich, Inc.

Project/Site: Annual Sediment Arroyo Simi-Frontier Par

GC Semi VOA

Analysis Batch: 543453

Lab Sample ID	Client Sample ID	Prep Type	Matrix	Method	Prep Batch
MB 440-543461/1-A	Method Blank	Total/NA	Solid	8081A	543461
LCS 440-543461/2-A	Lab Control Sample	Total/NA	Solid	8081A	543461
440-240098-H-1-A MS	Matrix Spike	Total/NA	Solid	8081A	543461
440-240098-H-1-B MSD	Matrix Spike Duplicate	Total/NA	Solid	8081A	543461

Prep Batch: 543461

Lab Sample ID	Client Sample ID	Prep Type	Matrix	Method	Prep Batch
440-239866-1	Arroyo_Simi-Sed_20190424	Total/NA	Solid	3546	
MB 440-543461/1-A	Method Blank	Total/NA	Solid	3546	
LCS 440-543461/2-A	Lab Control Sample	Total/NA	Solid	3546	
440-240098-H-1-A MS	Matrix Spike	Total/NA	Solid	3546	
440-240098-H-1-B MSD	Matrix Spike Duplicate	Total/NA	Solid	3546	

Analysis Batch: 543720

Lab Sample ID	Client Sample ID	Prep Type	Matrix	Method	Prep Batch
440-239866-1	Arroyo_Simi-Sed_20190424	Total/NA	Solid	8081A	543461

General Chemistry

Analysis Batch: 300161

Lab Sample ID	Client Sample ID	Prep Type	Matrix	Method	Prep Batch
440-239866-1	Arroyo_Simi-Sed_20190424	Total/NA	Solid	9060	
MB 580-300161/5	Method Blank	Total/NA	Solid	9060	
LCS 580-300161/6	Lab Control Sample	Total/NA	Solid	9060	
LCSD 580-300161/7	Lab Control Sample Dup	Total/NA	Solid	9060	
440-239866-1 MS	Arroyo_Simi-Sed_20190424	Total/NA	Solid	9060	
440-239866-1 MSD	Arroyo_Simi-Sed_20190424	Total/NA	Solid	9060	
440-239866-1 DU	Arroyo Simi-Sed 20190424	Total/NA	Solid	9060	

Analysis Batch: 543589

Lab Sample ID	Client Sample ID	Prep Type	Matrix	Method	Prep Batch
440-239866-1	Arroyo_Simi-Sed_20190424	Total/NA	Solid	Moisture	
440-239911-E-4 DU	Duplicate	Total/NA	Solid	Moisture	

Prep Batch: 544180

Lab Sample ID	Client Sample ID	Prep Type	Matrix	Method Prep Ba	atch
440-239866-1	Arroyo_Simi-Sed_20190424	Total/NA	Solid	SM 4500 NH3 B	
MB 440-544180/2-A	Method Blank	Total/NA	Solid	SM 4500 NH3 B	
LCS 440-544180/1-A	Lab Control Sample	Total/NA	Solid	SM 4500 NH3 B	
440-239866-1 MS	Arroyo_Simi-Sed_20190424	Total/NA	Solid	SM 4500 NH3 B	
440-239866-1 MSD	Arroyo_Simi-Sed_20190424	Total/NA	Solid	SM 4500 NH3 B	

Analysis Batch: 544195

Lab Sample ID	Client Sample ID	Prep Type	Matrix	Method	Prep Batch
440-239866-1	Arroyo_Simi-Sed_20190424	Total/NA	Solid	SM 4500 NH3 D	544180
MB 440-544180/2-A	Method Blank	Total/NA	Solid	SM 4500 NH3 D	544180
LCS 440-544180/1-A	Lab Control Sample	Total/NA	Solid	SM 4500 NH3 D	544180
440-239866-1 MS	Arroyo_Simi-Sed_20190424	Total/NA	Solid	SM 4500 NH3 D	544180
440-239866-1 MSD	Arroyo_Simi-Sed_20190424	Total/NA	Solid	SM 4500 NH3 D	544180

Page 12 of 48

Job ID: 440-239866-1

Definitions/Glossary

Client: Haley & Aldrich, Inc. Job ID: 440-239866-1

Project/Site: Annual Sediment Arroyo Simi-Frontier Par

Qualifiers

General Chemistry

Qualifier Description

J,DX Estimated value; value < lowest standard (MQL), but >than MDL

Glossary

Abbreviation	These commonly used abbreviations may or may not be present in this report.
¤	Listed under the "D" column to designate that the result is reported on a dry weight basis

%R Percent Recovery

CFL Contains Free Liquid
CNF Contains No Free Liquid

DER Duplicate Error Ratio (normalized absolute difference)

Dil Fac Dilution Factor

DL Detection Limit (DoD/DOE)

DL, RA, RE, IN Indicates a Dilution, Re-analysis, Re-extraction, or additional Initial metals/anion analysis of the sample

DLC Decision Level Concentration (Radiochemistry)

EDL Estimated Detection Limit (Dioxin)

LOD Limit of Detection (DoD/DOE)

LOQ Limit of Quantitation (DoD/DOE)

MDA Minimum Detectable Activity (Radiochemistry)
MDC Minimum Detectable Concentration (Radiochemistry)

MDL Method Detection Limit
ML Minimum Level (Dioxin)

NC Not Calculated

ND Not Detected at the reporting limit (or MDL or EDL if shown)

PQL Practical Quantitation Limit

QC Quality Control

RER Relative Error Ratio (Radiochemistry)

RL Reporting Limit or Requested Limit (Radiochemistry)

RPD Relative Percent Difference, a measure of the relative difference between two points

TEF Toxicity Equivalent Factor (Dioxin)
TEQ Toxicity Equivalent Quotient (Dioxin)

Eurofins TestAmerica, Irvine

Accreditation/Certification Summary

Client: Haley & Aldrich, Inc.

Job ID: 440-239866-1 Project/Site: Annual Sediment Arroyo Simi-Frontier Par

Laboratory: Eurofins TestAmerica, Irvine

Unless otherwise noted, all analytes for this laboratory were covered under each accreditation/certification below.

Authority	Program		EPA Region	Identification Number	Expiration Date
California	State Progr	ram	9	CA ELAP 2706	06-30-19
• ,		, but the laboratory	is not certified by the	e governing authority. This	list may include analytes for whic
the agency does not o		Matrix	Analyt	e	
Analysis Method Moisture	Prep Method	Matrix Solid	Analyt Percer	e nt Moisture	
Analysis Method			Percer		

Laboratory: Eurofins TestAmerica, Seattle

All accreditations/certifications held by this laboratory are listed. Not all accreditations/certifications are applicable to this report.

Authority	Program	EPA Region	Identification Number	Expiration Date
Alaska (UST)	State Program	10	17-024	01-19-20
ANAB	DoD		L2236	01-19-22
ANAB	ISO/IEC 17025		L2236	01-19-22
California	State Program	9	2901	11-05-19
Montana (UST)	State Program	8	N/A	04-30-20
Oregon	NELAP	10	WA100007	11-05-19
US Fish & Wildlife	Federal		LE058448-0	07-31-19
USDA	Federal		P330-14-00126	02-10-20
Washington	State Program	10	C553	02-17-20

Eurofins TestAmerica, Irvine

Page 14 of 48



Lancaster Laboratories Environmental







3426 New Holland Piles, Lancaster, PA 17601 × 717 466-2000 × Fax; 717-466-6766 × www.EurofinsUS.com/Lanci.abeliny

ANALYSIS REPORT

Prepared by:

Eurofins Lancaster Laboratories Environmental 2425 New Holland Pike Lancaster, PA 17601 Prepared for:

Test America 17461 Derian Ave Suite #100 Irvine CA 92614

Report Date: May 03, 2019 14:14

Project: Boeing NPDES SSFL Outfalls

Account #: 41440 Group Number: 2040938 SDG: SSF14 PO Number: 440239866 State of Sample Origin: CA

Electronic Copy To Test America

Attn: Urvashi Patel

Respectfully Submitted,

Kay Morus

(717) 556-7364

To view our laboratory's current scopes of accreditation please go to https://www.eurofinsus.com/environment-testing/laboratories-environmental/certifications-and-accreditations-eurofins-lancaster-laboratories-environmental/. Historical copies may be requested through your project manager.











3426 New Holland Pile, Lancavier, PA 17001 + 717-656-2000 + Fax; 717-606-6766 + www.EurofineUS-com/LancLabeEnv

SAMPLE INFORMATION

Client Sample Description	Sample Collection	ELLE#
	<u>Date/Time</u>	
Arroyo_Simi-Sed_20190424 (440-239866-1) Solid	04/24/2019 08:15	1043749

The specific methodologies used in obtaining the enclosed analytical results are indicated on the Laboratory Sample Analysis Record.

Sample Description: Arroyo_Simi-Sed_20190424 (440-239866-1) Solid

Boeing NPDES SSFL Outfalls

Test America

ELLE Sample #: SW 1043749 **ELLE Group #:**

Matrix: Solid

2040938

Project Name: Boeing NPDES SSFL Outfalls 04/27/2019 09:20

Submittal Date/Time: Collection Date/Time: 04/24/2019 08:15

SDG#: SSF14-01

CAT No.	Analysis Name	CAS Number	Dry Result	Dry Method Detection Limit*	Dry Limit of Quantitation	Dilution Factor
PCBs		SW-846 8082	ug/kg	ug/kg	ug/kg	
10736	PCB-1016	12674-11-2	N.D. D1	4.6	22	1
10736	PCB-1221	11104-28-2	N.D. D1	5.8	22	1
10736	PCB-1232	11141-16-5	N.D. D1	10	22	1
10736	PCB-1242	53469-21-9	N.D. D1	4.2	22	1
10736	PCB-1248	12672-29-6	N.D. D1	4.2	22	1
10736	PCB-1254	11097-69-1	N.D. D1	4.2	22	1
10736	PCB-1260	11096-82-5	N.D. D1	6.2	22	1
Wet Cl	nemistry	SM 2540 G-1997 %Moisture Calc	%	%	%	
00111	Moisture	n.a.	21.9	0.50	0.50	1
	Moisture represents the	he loss in weight of the sample after over	n drying at			

103 - 105 degrees Celsius. The moisture result reported is on an as-received basis.

Sample Comments

CA ELAP Lab Certification No. 2792

	Laboratory Sample Analysis Record						
CAT No.	Analysis Name	Method	Trial#	Batch#	Analysis Date and Time	Analyst	Dilution Factor
10736	PCBs in Soil (microwave)	SW-846 8082	1	191190015A	05/02/2019 23:47	Covenant Mutuku	1
10497	PCB Microwave Soil Extraction	SW-846 3546	1	191190015A	04/29/2019 18:00	Elizabeth E Donovan	1
00111	Moisture	SM 2540 G-1997 %Moisture Calc	1	19120820003A	05/01/2019 12:37	William C Schwebel	1

5/9/2019

^{*=}This limit was used in the evaluation of the final result



Analysis Report

Quality Control Summary

Client Name: Test America Group Number: 2040938 Reported: 05/03/2019 14:14

Matrix QC may not be reported if insufficient sample or site-specific QC samples were not submitted. In these situations, to demonstrate precision and accuracy at a batch level, a LCS/LCSD was performed, unless otherwise specified in the method.

All Inorganic Initial Calibration and Continuing Calibration Blanks met acceptable method criteria unless otherwise noted on the Analysis Report.

Method Blank

Analysis Name	Result ug/kg	MDL** ug/kg	LOQ ug/kg
Batch number: 191190015A	Sample num	ber(s): 1043749	
PCB-1016	N.D.	3.6	17
PCB-1221	N.D.	4.6	17
PCB-1232	N.D.	8.0	17
PCB-1242	N.D.	3.3	17
PCB-1248	N.D.	3.3	17
PCB-1254	N.D.	3.3	17
PCB-1260	N.D.	4.9	17

LCS/LCSD

Analysis Name	LCS Spike Added ug/kg	LCS Conc ug/kg	LCSD Spike Added ug/kg	LCSD Conc ug/kg	LCS %REC	LCSD %REC	LCS/LCSD Limits	RPD	RPD Max
Batch number: 191190015A	Sample number	(s): 1043749							
PCB-1016	167.37	152.49			91		76-121		
PCB-1260	168.23	168.2			100		79-130		
	%	%	%	%					
Batch number: 19120820003A	Sample number	(s): 1043749							
Moisture	89.5	89.42			100		99-101		

Surrogate Quality Control

Surrogate recoveries which are outside of the QC window are confirmed unless attributed to dilution or otherwise noted on the Analysis Report.

Analysis Name: PCBs in Soil (microwave)

Batch number: 191190015A

	Tetrachloro-m-xylene-D1	Decachlorobiphenyl-D1	Tetrachloro-m-xylene-D2	Decachlorobiphenyl-D2
1043749	66	96	65	96
Limits:	53-140	45-143	53-140	45-143

*- Outside of specification

**-This limit was used in the evaluation of the final result for the blank

(1) The result for one or both determinations was less than five times the LOQ.

(2) The unspiked result was more than four times the spike added.

PR@698 9 48

Analysis Report

Quality Control Summary

Client Name: Test America Group Number: 2040938 Reported: 05/03/2019 14:14

Surrogate Quality Control (continued)

Surrogate recoveries which are outside of the QC window are confirmed unless attributed to dilution or otherwise noted on the Analysis Report.

Analysis Name: PCBs in Soil (microwave)

Batch number: 191190015A

	Tetrachloro-m-xylene-D1	Decachlorobiphenyl-D1	Tetrachloro-m-xylene-D2	Decachlorobiphenyl-D2
Blank	90	103	90	99
LCS	86	103	88	102
Limits:	53-140	45-143	53-140	45-143

^{*-} Outside of specification

^{**-}This limit was used in the evaluation of the final result for the blank

⁽¹⁾ The result for one or both determinations was less than five times the LOQ.

⁽²⁾ The unspiked result was more than four times the spike added.

Eurofins TestAmerica, Irvine

17461 Derian Ave Suite 100

Irvine, CA 92614-5817 Phone (949) 261-1022 Fax (949) 260-3297

นเนนา ใงแบบไว้ช Chain of Custody Record

🗱 eurofins : Environment Testing PostAmerica

	Sampler:			Lab PM	4-						_	1/5	rrior T	ro okio	e Nio/e	- · ·			COC No:			
Client Information (Sub Contract Lab)	овпран.			Patel,		/ashi													440-137715.1	440-137715.1		
Cilent Contact: Shipping/Receiving	Phone:			E-Mait: urvasi	6: 20	-1-1/E			40.00				ate of C			•••••			Page:			
Conspany;								***************************************					allion	I izt					Page 1 of 1			
Eurofins Lancaster Laboratories Env LLC							ns Red rastg												Јов #; 440-239866-1			
Address: 2425 New Holland Pike,	Due Date Request 5/7/2019	ed:									ole E								Preservation Codes:			
Chy:	TAT Requested (d	ave).						· · · ·	T A	nary	SISF	equested					1	A - HCL	M - Hexane			
Lancaster	ixi maqaaataa (a	-907.				() ()	ei l											B - NaOH C - Zn Acetate	N - None O - AsNaQ2			
State, Zip:	1			- 1		្តីខ្លួ				[1	1				D - Nitric Acid	P - Na2O4S		
PA, 17601 Phone:	50.4					7	ĺ]			1						E - NaHSO4 F - MeOH	Q - Na2SQ3 R - Na2S2Q3		
717-656-2300(Tel)	PO#.					8													G - Amenilor	S - H2SO4		
Entail;	W0#:				Sample (Yes or No.	89													H - Ascorbic Acld 1 - Ice	T - TSP Ondecahydrate U - Acetone		
	1		······································		o z	1 2												e	J - DI Water K - EDTA	V - MCAA W - pH 4-5		
Project Name: Boeing NPDES SSFL outfalls	Project #: 44009879			2	٤١٤	S SS											-	aine	L - EDA	Z - other (specify)		
Site:	SSOW#;				ع اع	ğ					1			-				containers	Other:			
					S C	SUB (8082LL- PCB- Lancaster Labs)/ 8092LL- PCB						ı						5				
			Sample Mat	rix 3	Perform MS/A		8											Total Number				
			Type (W=w	ıler.		80	ie.	1										Ę				
		Sample	(C=Comp, O=wasi	110, 110,	2 2	sua (so	2								1			Ē	Ì			
Sample Identification - Client ID (Lab ID)	Sample Date Time G=grab) gr=Tissue,				Į,	<u> </u>				77.0	33.3						-	빌	Special Ins	structions/Note:		
		08:15	Preservation Co	ae:	¥	4	1 1	1		****								Х				
Arroyo_Simi-Sed_20190424 (440-239866-1)	4/24/19	Pacific	Sol	id		X										$oxed{oldsymbol{ol{ol}}}}}}}}}}}}}$		1				
																			[7		
					T										\top			14.7				
					T			1				_			1							
					+		-	-			-	+	\top	T	1-	1						
					╁	-	 					_	┪	-	\vdash							
					╁	+		-			-	_	+	-	-	-						
			ļ		╀	1	+			-			-	-	-	\vdash	₩					
								-														
Note: Since laboratory accreditations are subject to change, TestAmerica Laborate	ories, Inc. places the	ownership of m	nethod, analyte & accres	litation co	ompli	ience (upan p	ut sube	contrac	ct labo	ratories	. This s	ample	shipn	nent is	forwa	arded t	ınder	chain-of-custody. If th	ne laboratory does not		
currently maintain accreditation in the State of Origin tisted above for analysis/lost Laboratories, Inc. attention immediately. If all requested accreditations are curren	s/matrix being analyz	ed, the sample	is must be shipped back	to the Te	estAn	nerica	labora	atory or	r other	instruc	dions w	III be pi	ovided	Any	chang	ges to	accred	ditatio	n status should be bro	ught to TestAmerica		
Possible Hazard Identification					Se	mple	e Dis	DOSa	I (A :	fee n	av be	3556	ssen	if se	mol	es ar	e ret	aine	ed longer than 1 n	month)		
Unconfirmed							Retun				````	7	osal l			į	Γ		ive For	Months :		
Deliverable Requested: I, II, III, IV, Other (specify)	Primary Delivera	bie Rank: 2	2		Sp						įυireπ		0000	·/				0.0114	70 7 07	Morars		
Empty Kit Relinquished by:		Date:		117	ime:								Meir	ed of	Shipm	nent:						
Relinquished by:			Company	<u>.</u>			eived t)v:								/Time:				Company		
L. Kerrel-	Dale/time:	9/1	OO - IIA	12	ممسل	1																
Relinquished by:	(smillenter)		Company	_		Rece	eived t	oy:		1-					Date	fime:				Сотрану		
Relinquished by:	Date/Time:		Company			Rece	eived b	by:		2	<u> </u>	0			Date	/T/me:		1:0	3 00 00	Company		
Custody Seals Intact: Custody Seal No.:	<u> </u>					Cooi	ier Ten	perati	ure(\$)	°C and	Other	Remark	.s: ,	ن) .	1	4	4,1	-	1 0920	EIIE		
Δ Yes Δ No						1							1	· 🙄								



Sample Administration Receipt Documentation Log

Doc Log ID: 247500

Group Number(s): 2040938

Client: Test America

Delivery and Receipt Information

Delivery Method: Fed Ex Arrival Timestamp: 04/27/2019 9:20

Number of Packages: Number of Projects: <u>1</u> <u>1</u>

Arrival Condition Summary

Shipping Container Sealed: Sample IDs on COC match Containers: Yes Yes **Custody Seal Present:** Sample Date/Times match COC: Yes Yes

VOA Vial Headspace ≥ 6mm: N/A **Custody Seal Intact:** Yes

Samples Chilled: Total Trip Blank Qty: 0 Yes

Paperwork Enclosed: Air Quality Samples Present: No Yes

Samples Intact: Yes Missing Samples: No

Extra Samples: No Discrepancy in Container Qty on COC: No

Unpacked by Nicole Reiff (25684) at 10:29 on 04/27/2019

Samples Chilled Details

Thermometer Types: DT = Digital (Temp. Bottle) IR = Infrared (Surface Temp) All Temperatures in °C.

Cooler# Thermometer ID Corrected Temp Therm. Type Ice Type Ice Present? Ice Container **Elevated Temp?** Wet 32170023 1.6 IR Loose Ν

ppb

basis

Dry weight

parts per billion

as-received basis.

Lancaster Laboratories Environmental

Explanation of Symbols and Abbreviations

The following defines common symbols and abbreviations used in reporting technical data:

BMQL	Below Minimum Quantitation Level	mL	milliliter(s)
С	degrees Celsius	MPN	Most Probable Number
cfu	colony forming units	N.D.	non-detect
CP Units	cobalt-chloroplatinate units	ng	nanogram(s)
F	degrees Fahrenheit	NTU	nephelometric turbidity units
g	gram(s)	pg/L	picogram/liter
IU	International Units	RL	Reporting Limit
kg	kilogram(s)	TNTC	Too Numerous To Count
L	liter(s)	μg	microgram(s)
lb.	pound(s)	μL	microliter(s)
m3	cubic meter(s)	umhos/cm	micromhos/cm
meq	milliequivalents	MCL	Maximum Contamination Limit
mg	milligram(s)		
<	less than		
>	greater than		
ppm		be equivalent to milli	kilogram (mg/kg) or one gram per million grams. For grams per liter (mg/l), because one liter of water has a weig uivalent to one microliter per liter of gas.

Analytical test results meet all requirements of the associated regulatory program (i.e., NELAC (TNI), DoD, and ISO 17025) unless otherwise noted under the individual analysis.

Results printed under this heading have been adjusted for moisture content. This increases the analyte weight

concentration to approximate the value present in a similar sample without moisture. All other results are reported on an

Measurement uncertainty values, as applicable, are available upon request.

Tests results relate only to the sample tested. Clients should be aware that a critical step in a chemical or microbiological analysis is the collection of the sample. Unless the sample analyzed is truly representative of the bulk of material involved, the test results will be meaningless. If you have questions regarding the proper techniques of collecting samples, please contact us. We cannot be held responsible for sample integrity, however, unless sampling has been performed by a member of our staff.

This report shall not be reproduced except in full, without the written approval of the laboratory.

Times are local to the area of activity. Parameters listed in the 40 CFR Part 136 Table II as "analyze immediately" are not performed within 15 minutes.

WARRANTY AND LIMITS OF LIABILITY - In accepting analytical work, we warrant the accuracy of test results for the sample as submitted. THE FOREGOING EXPRESS WARRANTY IS EXCLUSIVE AND IS GIVEN IN LIEU OF ALL OTHER WARRANTIES, EXPRESSED OR IMPLIED. WE DISCLAIM ANY OTHER WARRANTIES, EXPRESSED OR IMPLIED, INCLUDING A WARRANTY OF FITNESS FOR PARTICULAR PURPOSE AND WARRANTY OF MERCHANTABILITY. IN NO EVENT SHALL EUROFINS LANCASTER LABORATORIES ENVIRONMENTAL, LLC BE LIABLE FOR INDIRECT, SPECIAL, CONSEQUENTIAL, OR INCIDENTAL DAMAGES INCLUDING, BUT NOT LIMITED TO, DAMAGES FOR LOSS OF PROFIT OR GOODWILL REGARDLESS OF (A) THE NEGLIGENCE (EITHER SOLE OR CONCURRENT) OF EUROFINS LANCASTER LABORATORIES ENVIRONMENTAL AND (B) WHETHER EUROFINS LANCASTER LABORATORIES ENVIRONMENTAL HAS BEEN INFORMED OF THE POSSIBILITY OF SUCH DAMAGES. We accept no legal responsibility for the purposes for which the client uses the test results. No purchase order or other order for work shall be accepted by Eurofins Lancaster Laboratories Environmental which includes any conditions that vary from the Standard Terms and Conditions, and Eurofins Lancaster Laboratories Environmental hereby objects to any conflicting terms contained in any acceptance or order submitted by client.



Data Qualifiers

Qualifier	Definition
С	Result confirmed by reanalysis
D1	Indicates for dual column analyses that the result is reported from column 1
D2	Indicates for dual column analyses that the result is reported from column 2
E	Concentration exceeds the calibration range
K1	Initial Calibration Blank is above the QC limit and the sample result is ND
K2	Continuing Calibration Blank is above the QC limit and the sample result is ND
K3	Initial Calibration Verification is above the QC limit and the sample result is ND
K4	Continuing Calibration Verification is above the QC limit and the sample result is ND
J (or G, I, X)	Estimated value >= the Method Detection Limit (MDL or DL) and < the Limit of Quantitation (LOQ or RL)
Р	Concentration difference between the primary and confirmation column >40%. The lower result is reported.
P^	Concentration difference between the primary and confirmation column > 40%. The higher result is reported.
U	Analyte was not detected at the value indicated
V	Concentration difference between the primary and confirmation column >100%. The reporting limit is raised due to this disparity and evident interference.
W	The dissolved oxygen uptake for the unseeded blank is greater than 0.20 mg/L.
v v 7	Laboratory Defined - see analysis report
_	Laboratory Defined - See analysis report

Additional Organic and Inorganic CLP qualifiers may be used with Form 1 reports as defined by the CLP methods. Qualifiers specific to Dioxin/Furans and PCB Congeners are detailed on the individual Analysis Report.

PRG829 8 48 5/9/2019

_



May 9, 2019

Urvashi Patel TestAmerica Irvine 17461 Derian Avenue, Suite 100 Irvine, CA 92614

Dear Ms. Patel

We are pleased to present the enclosed bioassay report. The test was conducted under guidelines prescribed in Methods for Assessing the Toxicity of Sediment-associated Contaminants with Estuarine and Marine Amphipods, Method EPA/600/R-94/025. Results were as follows:

CLIENT:

TestAmerica

SAMPLE I.D.:

Arroyo Simi

DATE RECEIVED:

4/24/2019

ABC LAB, NO.:

TAM0419.172

CHRONIC EOHAUSTORIUS SURVIVAL BIOASSAY

NOEC = 100.00 %

TUc = 1.00

EC25 =>100.00 %

EC50 =>100.00 %

TST RESULT = PASS

Yours very truly,

Soott Johnson

Laboratory Director

Report Date:

09 May-19 11:45 (p 1 of 1)

Batch ID: 14-6655-6688 Test Type: Survival-Reburial Analyst: Joe Freas Start Date: 26 Apr-19 13:00 Protocol: EPA/600/R-94/025 (1994) Diluent: Laboratory Ending Date: 06 May-19 13:00 Species: Echaustorius estuarius Brine: Not Applicate Test Length: 10d Oh Taxon: Malacostraca Source: Northwester	y Seawater	łnc.			
Start Date: 26 Apr-19 13:00 Protocol: EPA/600/R-94/025 (1994) Diluent: Laboratory Ending Date: 06 May-19 13:00 Species: Echaustorius estuarius Brine: Not Applica Test Length: 10d 0h Taxon: Malacostraca Source: Northweste	y Seawater				
Ending Date: 06 May-19 13:00 Species: Echaustorius estuarius Brine: Not Applicatest Length: 10d 0h Taxon: Malacostraca Source: Northwester	•				
Test Length: 10d 0h Taxon: Malacostraca Source: Northweste	cable				
Sample ID: 02-1858-1856 Code: TAM0419 172e Project: Society NP	tern Aquatic Scienc Age :				
	PDES SSFL Outfalls				
Sample Date: 24 Apr-19 08:15 Material: Sample Water Source: Bioassay F	Report				
Receipt Date: 24 Apr-19 11:17 CAS (PC): Station: Arroyo_Sir	imi_Sed_20190424 (440-1;	398			
Sample Age: 53h Client: Test America					
Single Comparison Summary					
Analysis ID Endpoint Comparison Method P-Value Comparison Re	e Comparison Result				
15-3945-7304 Survival Rate Wilcoxon Rank Sum Two-Sample Test 1.0000 100% passed su	urvival rate	1			
Test Acceptability TAC Limits					
Analysis ID Endpoint Attribute Test Stat Lower Upper Overlap Deci	cision				
15-3945-7304 Survival Rate	sses Criteria				
Survival Rate Summary					
Conc-% Code Count Mean 95% LCL 95% UCL Min Max Std Err Std	Dev CV% %Effe	ect			
0 N 5 0,9900 0,9622 1.0000 0,9500 1,0000 0,0100 0,02	224 2.26% 0.00%	6			
100 5 1,0000 1,0000 1,0000 1,0000 0,000 0,000	000 0,00% -1,019	%			
Survival Rate Detail					
Conc-% Code Rep 1 Rep 2 Rep 3 Rep 4 Rep 5					
0 N 1.0000 0.9500 1.0000 1.0000 1.0000					
100 1.0000 1.0000 1.0000 1.0000					
Survival Rate Binomiałs					
Conc-% Code Rep 1 Rep 2 Rep 3 Rep 4 Rep 5					
0 N 20/20 19/20 20/20 20/20 20/20					
100 20/20 20/20 20/20 20/20 20/20					

Report Date: Test Code/ID:

09 May-19 11:45 (p 1 of 2) TAM0419 172e / 12-0522-1664

-112	. 0022 100-	0.5	
iting	Labs, Inc.		

Eohaustorius	10-d Survival and R	eburial Sedime	ent Test	Aquatic Bioassay & Consulting Labs, Inc.					
Analysis ID:	15-3945-7304	Endpoint:	Survival Rate	CETIS Version	: CETISv1,9,5				
Analyzed:	09 May-19 11:45	Analysis:	Nonparametric-Two Sample	Status Level:	1				
Batch ID:	14-6655-8688	Test Type:	Survival-Reburial	Analyst: Jos	Freas				
Start Date:	26 Apr-19 13:00	Protocol:	EPA/600/R-94/025 (1994)	Diluent: Lai	poratory Seawater				
Ending Date:	06 May-19 13:00	Species:	Eohaustorius estuarius	Brine: No	t Applicable				
Test Length:	10d 0h	Taxon:	Malacostraca	Source: No	rthwestern Aquatic Scienc Age:				
Sample ID:	02-1858-1856	Code:	TAM0419.172e	Project: Bo	eing NPDES SSFL Outfalls				
Sample Date:	24 Apr-19 08:15	Material:	Sample Water	Source: Bio	assay Report				
Receipt Date:	24 Apr-19 11:17	CAS (PC):		Station: Arr	oyo_Simi_Sed_20190424 (440-1398				
Sample Age:	53h	Client:	Test America		·				
Nata Transfor	m Ali	Hvn		Comparison Pacult	DMCD				

Data Transform	Alt Hyp	Comparison Result	PMSD		
Angular (Corrected)	C > T	100% passed survival rate	2,12%		

Wilcoxon Rank Sum Two-Sample Test

Control vs	CORC-%	rest stat	Critical	ries	UF	P-1 ype	P-value	Decision(d:5%)
Negative Control	100	30	n/a	1	8	Exact	1.0000	Non-Significant Effect
Test Accentability	Critoria							

Test Acceptability Criteria		TAC	Limits		
Attribute	Test Stat	Lower	Upper	Overlap	Decision
Control Resp	0,99	0,9	>>	Yes	Passes Criteria

ANOVA Table

Source	Sum Squares	Mean Square	DF	F Stat	P-Value	Decision(a:5%)
Between	0,0012877	0.0012877	1	1	0.3466	Non-Significant Effect
Error	0.0103014	0.0012877	8			
Total	0.0115891		9			

ANOVA Assumptions Tests

Attribute	Test	Test Stat	Critical	P-Value	Decision(a:1%)
Variance	Levene Equality of Variance Test	7.111	11.26	0.0285	Equal Variances
	Mod Levene Equality of Variance Test	1	13.75	0.3559	Equal Variances
Distribution	Anderson-Darling A2 Normality Test	1.796	3.878	<1.0E-37	Non-Normal Distribution
	D'Agostino Skewness Test	3.335	2.576	8.5E-04	Non-Normal Distribution
	Kolmogorov-Smirnov D Test	0.4	0.3025	6.1E-05	Non-Normal Distribution
	Shapiro-Wilk W Normality Test	0.6247	0.7411	1.1E-04	Non-Normal Distribution

Survival Rate Summary

Conc-%	Code	Count	Mean	95% LCL	95% UCL	Median	Min	Max	Std Err	CV%	%Effect
0	N	5	0.9900	0.9622	1.0000	1.0000	0.9500	1.0000	0.0100	2.26%	0.00%
100		5	1 0000	1.0000	1.0000	1.0000	1.0000	1.0000	0.0000	0.00%	-1.01%

Angular (Corrected) Transformed Summary

Conc-%	Code	Count	Mean	95% LCL	95% UCL	Median	Min	Max	Std Err	CV%	%Effect
0	N	5	1.436	1.373	1.499	1.459	1.345	1.459	0.02269	3.53%	0.00%
100		5	1.459	1.458	1.459	1.459	1.459	1.459	0	0.00%	-1.58%

Survival Rate Detail

Conc-%	Code	Rep 1	Rep 2	Rep 3	Rep 4	Rep 5
0	N	1.0000	0.9500	1.0000	1.0000	1.0000
100		1.0000	1_0000	1.0000	1.0000	1.0000

Angular (Corrected) Transformed Detail

Conc-%	Code	Rep 1	Rep 2	Rep 3	Rep 4	Rep 5
0	N	1.459	1.345	1.459	1,459	1.459
100		1.459	1.459	1 459	1.459	1.459

Analyst Analyst QA:

5/9/2019

Report Date: Test Code/ID: 09 May-19 11:45 (p 2 of 2)

TAM0419.172e / 12-0522-1664

Echaustorius 10-d Survival and Reburial Sediment Test

Aquatic Bioassay & Consulting Labs, Inc.

Analyzed:

Analysis ID: 15-3945-7304 09 May-19 11:45 Endpoint: Survival Rate Analysis:

Nonparametric-Two Sample

CETIS Version:

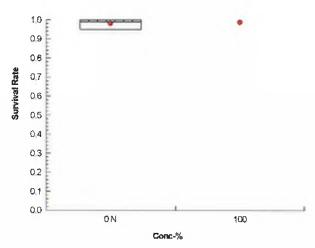
CETISv1.9.5

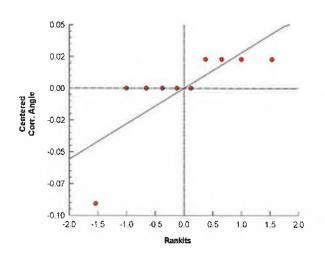
Status Level:

Survival Rate Binomials

Conc-%	Code	Rep 1	Rep 2	Rep 3	Rep 4	Rep 5
0	N	20/20	19/20	20/20	20/20	20/20
100		20/20	20/20	20/20	20/20	20/20

Graphics





QA Count

0

0

0

0

0 (0%)

0 (0%)

QA Count

TAM0419 172e / 12-0522-1664

Eohaustorius	10-d Survival an	ıd Rebu	rial Sedime	nt Test				Aquat	ic Bioassay 8	Consultin	g Labs, Inc.	
Batch ID: Start Date: Ending Date: Test Length:	,) S	Fest Type: Protocol: Species: Faxon:	EPA/600/R-94/025 (1994) Eohaustorius estuarius				luent: L	lot Applicable	oratory Seawater		
	02-1858-1856 24 Apr-19 08:15 24 Apr-19 11:17 53h	Ą	Code: Material: CAS (PC): Client:	TAM0419.172e Sample Water Test America	Station: Arroyo_Simi_Sed_20190							
Dissolved Ox	ygen-mg/L											
Conc-%	Code	Count	Mean	95% LCL	95% UCL	Min	Max	Std Err	Std Dev	CV%	QA Coun	
0	N	2	9.85	9.215	10,49	9.8	9,9	0.05	0,0707	0.72%	0	
		2	9.8	5 000	12.64	0.5					•	
100		2	9.0	5,988	13.61	9.5	10.1	0.3	0.4243	4.33%	0	
100 Overall		4	9.825	9.427	10.22	9.5	10.1	0.3	0.4243 0.25	4.33% 2.55%	0 (0%)	
Overall	Code										0 (0%)	
Overall pH-Units	Code N	4	9.825	9.427	10.22	9.5	10.1	0.125	0.25	2.55%		
Overall pH-Units Conc-%		4 Count	9.825 Mean	9.427 96% LCL	10.22 95% UCL	9.5 Min	10.1 Max	0.125 Std Err	0.25 Std Dev	2.55% CV%	0 (0%) QA Coun	

95% UCL

95% UCL

15.49

15.49

14.94

20

20

20

Min

20

20

20

Min

14.8

14.8

14.8

Max

20

20

20

Max

14.9

14.9

14,9

Std Err

Std Err

0.05004

0.05004

0.02887

0

0

0

Std Dev

Std Dev

0.07077

0.07077

0.05773

0

0

0

CV%

0.0%

0.0%

0.00%

CV%

0.48%

0.48%

0.39%

95% LCL

95% LCL

14.21

14.21

14.76

20

20

20

Conc-%

0

0

100

Overail

100

Overall

Conc-%

Temperature-°C

Code

Code

N

N

Count

Count

2

2

4

2

2

4

Mean

20

20

20

Mean

14.85

14.85

14.85

Report Date:

09 May-19 11:45 (p 2 of 2)

Test Code/ID:

TAM0419.172e / 12-0522-1664

Eohaustorius 10-4	d Survival	and Rebu	ırial Sedim	ent Test					Aquatic Bioassay & Consulting Labs, Inc
Dissolved Oxyger	n-mg/L								
Conc-%	Code	Read	Time	Measure	QA	Diff-%	Inst ID	Analyst	Notes
0	N	1		9.9					
100				9.5					
0	N	2		9.8					
100				10.1					
pH-Units									
Conc-%	Code	Read	Time	Measure	QA	Diff-%	Inst ID	Analyst	Notes
0	N	1		7.9					
100				8.2					
0	N	2		7.9					
100				8					
Salinity-ppt									
Conc-%	Code	Read	Time	Measure	QA	Diff-%	Inst ID	Analyst	Notes
0	N	1		20					
100				20					
0	N	2		20					
100				20					
Temperature-°C									
Conc-%	Code	Read	Time	Measure	QA	Diff-%	Inst ID	Analyst	Notes
0	N	1		14.8					
100				14.8					
0	N	2		14.9					
100				14.9					

6

4

6

8

10

11



May 9, 2019

Urvashi Patel TestAmerica Irvine 17461 Derian Avenue, Suite 100 Irvine, CA 92614

Dear Ms. Patel:

We are pleased to present the enclosed bioassay report. The test was conducted under guidelines prescribed in Short-Term Methods for Measuring the Chronic Toxicity of Effluents and Receiving Waters to West Coast Marine and Estuarine Organisms, EPA/R-95/136. Results were as follows:

CLIENT:

TestAmerica

SAMPLE I.D.:

Arroyo Simi

DATE RECEIVED:

4/24/2019

ABC LAB. NO.:

TAM0419.172

CHRONIC MYTILUS SEDIMENT WATER INTERFACE BIOASSAY

NOEC = 100.00 %

TUc = 1.00

EC25 = >100.00 %

EC50 = >100.00%

TST RESULT = PASS

Yours very truly,

Scott Johnson

Laboratory Director

3

4

5

6

Q

9

4 4

12

Report Date:

09 May-19 11:26 (p 1 of 1)

OE 110 001	minuty respe	, i c					Test	Code/ID:	EURO	419 172 / (06-9315-3	54
Mussel Shell	Development Te	st						Aquatic	Bioassay &	Consultin	g Labs, Ir	nc.
Batch ID:	05-9130-3176	Test	Туре:	Development-Si	urvival		Anal	yst: Joe	: Freas			
Start Date:	30 Apr-19 13:00	Prot	ocol:	EPA/600/R-95/	136 (1995)		Dilue	Diluent: Laboratory Water				
Ending Date:	02 May-19 13:00) Spec	ies:	Mytilis galloprov	incialis		Brine	Brine:				
Test Length:	48h	Taxo	n:	Bivalvia	Sour	Source: Carlsbad Aquafarms CA Age						
Sample ID:	18-5793-8925	Cod	e:	EUR0419.172m	Proje	ect: Bo	eing NPDES	SSFL Outfa	aiis	_		
Sample Date:	24 Apr-19 08:15	Mate	erial:	Sample Water	Sample Water				assay Report			
Receipt Date:	27 Apr-19 11:00	CAS	(PC):				Stati	on: Arr	oyo_Simi_Se	d_2019042	4 (440-13	198
Sample Age:	6d 5h	Clie	nt:	Test America In	vine							
Single Compa	arison Summary											
Analysis ID	Endpoint		Compa	arison Method			P-Value	Compari	son Result			\$
14-7483-6947	6947 Combined Proportion Normal Equal Variance t Two-Sample Test							100% pa	100% passed combined proportion normal			
Test Acceptai	bility					TAC	Limits					_
Analysis ID	Endpoint		Attribu	ıt e	Test Stat		Upper	Overlap	Decision			
14-7483-6947	Combined Propo	ortion Normal	PMSD		0.02074	<<	0.25	No	Passes C	riteria		_
Combined Pro	oportion Normal	Summary										
Conc-%	Code	Count	Mean	95% LCŁ	95% UCL	Min	Max	Std Err	Std Dev	CV%	%Effe	cŧ
0	N	5	0.9758	0.9647	0.9869	0.9628	0.9860	0.0040	0.0089	0.92%	0.00%	
100		5	0.9786	0.9596	0.9976	0.9581	1.0000	0.0068	0.0153	1.56%	-0.29%	6
Combined Pro	oportion Normal	Detail										
Conc-%	Code	Rep 1	Rep 2	Rep 3	Rep 4	Rep 5						
0	N	0.9814	0.9721	0.9628	0.9860	0.9767						
V												
100		0.9581	0.9721	0.9814	1.0000	0.9814						
100	oportion Normal		0.9721	0,9814	1.0000	0.9814						
100	oportion Normal		0.9721 Rep 2		1,0000 Rep 4	0.9814 Rep 5						
100 Combined Pro	•	Binomials		Rep 3								

Report Date: Test Code/ID:

09 May-19 11:26 (p 1 of 2) EUR0419.172 / 06-9315-3541

					Test Code	e/iD: EUR0419.17270	76-8312-324
Mussel Shell	Development Te	est			Ad	quatic Bioassay & Consultin	g Labs, Inc.
Analysis ID:	14-7483-6947	Endpoint:	Combined Prop	ortion Normal	CETIS Ve	rsion: CETISv1.9.5	
Analyzed:	09 May-19 11:25	5 Analysis:	Parametric-Two	Sample	Status Le	vel: 1	
Batch ID:	05-9130-3176	Test Type	: Development-S	urvival	Analyst:	Joe Freas	
Start Date:	30 Apr-19 13:00	Protocol:	EPA/600/R-95/	136 (1995)	Diluent:	Laboratory Water	
Ending Date:	02 May-19 13:00	O Species:	Mytilis galloprov	vincialis	Brine:	·	
Test Length:	48h	Taxon:	Bivalvia		Source:	Carisbad Aquafarms CA	Age:
Sample ID:	18-5793-8925	Code:	EUR0419.172n	n	Project:	Boeing NPDES SSFL Outfo	ails
Sample Date:	24 Apr-19 08:15	Material:	Sample Water		Source:	Bioassay Report	
Receipt Date:	27 Apr-19 11:00	CAS (PC):			Station:	Arroyo_Simi_Sed_2019042	4 (440-1398
Sample Age:	6d 5h	Client:	Test America In	vine			
Data Transfo	rm	Ait Hyp			Comparison R	tesult	PMSD
Angular (Corre	ected)	C > T			100% passed o	ombined proportion normal	2.07%
Equal Variano	ce t Two-Sample	Test					
Control	vs Conc-%	Test	Stat Critical	MSD DF P-Type	P-Value De	cision(a:5%)	
Negative Conti	rol 100	-0.56	52 1.86	0.058 8 CDF	0.7063 No	n-Significant Effect	
Test Accepta	bility Criteria	TAC Limits					
Attribute	Test Stat	Lower Uppe	er Overlap	Decision			
PMSD	0.02074	<< 0.25	No	Passes Criteria			
ANOVA Table							

ΑΝΟΥΔ	Assumptions	Tests
CITOTA	~3300 HD C10113	10313

Sum Squares

0.0007855

0.0196682

0.0204536

Source

Between

Error

Total

Attribute	Test	Test Stat	Critical	P-Value	Decision(a:1%)
Variance	Levene Equality of Variance Test	0.8332	11.26	0.3880	Equal Variances
	Mod Levene Equality of Variance Test	1.064	13.75	0.3421	Equal Variances
	Variance Ratio F Test	4.847	23.15	0.1555	Equal Variances
Distribution	Anderson-Darling A2 Normality Test	0.3951	3.878	0,3768	Normal Distribution
	D'Agostino Skewness Test	1.368	2.576	0.1714	Normal Distribution
	Kolmogorov-Smirnov D Test	0.1918	0.3025	0.4111	Normal Distribution
	Shapiro-Wilk W Normality Test	0.9378	0.7411	0.5291	Normal Distribution
	orapio Tria II Normany Tool	0.0010	0.7-411	0.0201	110111Idi Diotributori

٥F

1

8

9

F Stat

0.3195

P-Value

0.5874

Decision(a:5%)

Non-Significant Effect

Combined Proportion Normal Summary

Conc-%	Code	Count	Mean	95% LCL	95% UCL	Median	Min	Max	Std Err	CV%	%Effect
0	N	5	0.9758	0.9647	0.9869	0.9767	0.9628	0.9860	0.0040	0.92%	0.00%
100		5	0.9786	0.9596	0.9976	0.9814	0.9581	1.0000	0.0068	1.56%	-0.29%

Angular (Corrected) Transformed Summary

Conc-%	Code	Count	Mean	95% LCL	95% UCL	Median	Min	Max	Std Err	CV%	%Effect
0	N	5	1.417	1.381	1.453	1.418	1,377	1.452	0.01297	2.05%	0.00%
100		5	1.434	1.355	1.514	1_434	1.365	1.537	0.02855	4.45%	-1.25%

Combined Proportion Normal Detail

Conc-%	Code	Rep 1	Rep 2	Rep 3	Rep 4	Rep 5	
0	N	0.9814	0.9721	0.9628	0.9860	0.9767	
100		0.9581	0.9721	0.9814	1.0000	0.9814	

Mean Square

0.0007855

0.0024585

Angular (Corrected) Transformed Detail

Conc-%	Code	Rep 1	Rep 2	Rep 3	Rep 4	Rep 5
0	N	1.434	1.403	1.377	1.452	1.418
100		1.365	1.403	1,434	1.537	1.434

CETIS Analytical Report

Mussel Shell Development Test

Report Date: Test Code/ID: 09 May-19 11:26 (p 2 of 2) EUR0419.172 / 06-9315-3541

. . . .

Aquatic Bioassay & Consulting Labs, Inc.

Analysis ID: 14-7483-6947 Analyzed: 09 May-19 11:25 Endpoint: Combined Proportion Normal Analysis: Parametric-Two Sample

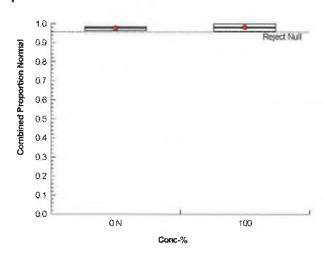
CETIS Version: Status Level:

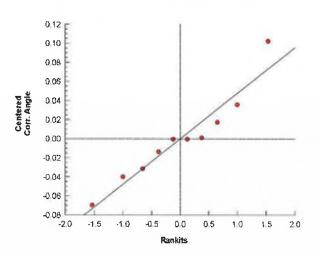
CETISV1.9.5

Combined Proportion Normal Binomials

Conc-%	Code	Rep 1	Rep 2	Rep 3	Rep 4	Rep 5
0	N	211/215	209/215	207/215	212/215	210/215
100		206/215	209/215	211/215	215/215	211/215

Graphics





6

9

10

12

13



Report Date: Test Code/ID: 09 May-19 11:26 (p 1 of 2)

		**	,
EUR0419	.172 /	06-9315	5-3541

Mussel Shell	Development Te	st						Aqu	atic Bioassay 8	L Consultin	ng Labs, Inc.
Batch ID: Start Date: Ending Date: Test Length:	05-9130-3176 30 Apr-19 13:00 02 May-19 13:00 48h	}	Test Type: Protocol: Species: Taxon:	Development-S EPA/600/R-95/ Mytilis gallopro Bivalvia	/136 (1995)			Analyst: Diluent: Brine: Source:	Joe Freas Laboratory Wat Carlsbad Aqual		Age:
	18-5793-8925 24 Apr-19 08:15 27 Apr-19 11:00 6d 5h		Code: Material: CAS (PC): Client:	EUR0419,172r Sample Water Test America II				Project: Source: Station:	Boeing NPDES Bioassay Repoi Arroyo_Simi_Si	t	
Dissolved Oxy	ygen-mg/L										
Conc-%	Code	Count	Mean	95% LCL	95% UCL	Min	Max	Std E	rr Std Dev	CV%	QA Count
0	N	2	9.3	8.029	10.57	9.2	9.4	0.1	0.1414	1.52%	0
100		2	9.8	5,988	13.61	9.5	10.1	0.3	0.4243	4.33%	0
Overail		4	9.55	8.934	10.17	9.2	10.1	0.1936	0.3873	4.06%	0 (0%)
pH-Units											
Conc-%	Code	Count	Mean	95% LCL	95% UCL	Min	Max	Std E	r Std Dev	CV%	QA Count
0	N	2	7.9	7.884	7.916	7.9	7.9	0	0	0.0%	0
100		2	7.95	4.773	11_13	7.7	8.2	0.25	0.3536	4.45%	0
Overall		4	7.925	7.597	8.253	7.7	8.2	0.103	0.2062	2.60%	0 (0%)
Salinity-ppt											
Conc-%	Code	Count	Mean	95% LCL	95% UCL	Min	Max	Std E	rr Std Dev	CV%	QA Count
0	N	2	34	34	34	34	34	0	0	0.0%	0
100		2	34	34	34	34	34	0	0	0.0%	0
Overall		4	34	34	34	34	34	0	0	0,00%	0 (0%)
Temperature-	°C										
Conc-%	Code	Count	Mean	95% LCL	95% UCL	Min	Max	Std E	r Std Dev	CV%	QA Count
0	N	2	14.85	14.21	15,49	14.8	14.9	0.0500	0.07077	0.48%	0
100		2	14.85	14.21	15.49	14.8	14.9	0.0500	0.07077	0.48%	0
Overall		4	14.85	14.76	14.94	14.8	14.9	0.0288	37 0.05773	0.39%	0 (0%)

Report Date:

09 May-19 11:26 (p 2 of 2)

Test Code/ID: EUR0419.

EUR0419,172 / 06-9315-3541

Mussel Shell Dev	elopment	Test							Aquatic Bioassay & Consulting Labs, Inc.
Dissolved Oxyger	ı-me/L								
Conc-%	Code	Read	Time	Measure	04	Diff-%	Inst ID	Analyst	hintae
0	N	1	rinte	9.2	W/A	DH1-70	1113(11)	Misaryst	Antes
100		,		9.5					
0	N	2		9.4					
100	1.4	<i>i</i>		10.1					
pH-Units									
Conc-%	Code	Read	Time	Measure	QA	Diff-%	Inst ID	Analyst	Notes
0	N	1		7.9					
100				8.2					
0	N	2		7.9					
100				7.7					
Salinity-ppt									
Conc-%	Code	Read	Time	Measure	QA	Diff-%	inst ID	Analyst	Notes
0	N	1		34					
100				34					
0	N	2		34					
100				34					
Temperature-°C									
Conc-%	Code	Read	Time	Measure	QA	Diff-%	Inst ID	Analyst	Notes
0	N	1		14.8				-	
100				14.8					
0	N	2		14.9					
100				14.9					

Prince Sub Contract Lab Prince	Phone (949) 261-1022 Fax (949) 260-3297	in the second se		40 40 3			Carrier Tracking Mediate		Mer		
	Client Information (Sub Contract Lab)	samplet:		Patel, (Jrvashi		ou Blivson James		137714.1		
Second S	Clent Contact: Shipping/Receiving	Phone:		E-Mait urvashi	.patel@testame	nicainc.com	State of Origin: Californía	Page	6 1 of 1		
Analysis Requested Colored Col	Company. Aquatic Bioassay			₹.is	creditations Require ate Program - C	od (See note): Jalifornia		440	-239866-1		
Companies Comp	29 North Olive Street,	Due Date Requested: 5/3/2019				Analysis Red	uested	Pres	×	- Hexane	
Comparison Com	oky. Ventura Stała, Zp:	TAT Requested (days):		20000				8000		None AshaO2 Na2O4S	
New Control of the Co	CA. 93801 Phone:	PO#.		T	en enpoyer			1 d 0		Na2S203 H2S04	
	:mað:	WO#:		ON JO S	NO)				D S	List Dodecarydrate Acetone MCAA	
	roject Name: Soeing NPDES SSFL ouffalls	Project #: 44009879		10 (Ye	too kep					- pri 4-s other (specify)	
	ide:	SSOW#:		amas	ISD (Y			_			
			Sample Type (C=comp,	4 /	Wattom May ytestold) BU: onfO-yessoil mof-69) BU:			sedmuk lato	Saorial Ineta	office Moto.	
	Simple Identification - Chent ID (Lab ID)	1	Preserva	3					Λ	V	
	roun Simi-Sed 20100424 (440-239866-1)	1		Solid	-			-	to Aquatic Bioassa	y Consultants-send 4	
		+++									
Sample Disposal (A fee may be assessed if samples are retained longer than 1 month)	ote. Since laboratory accreditations are subject to change, TestAmerica prently maintain accreditation in the State of Ongin listed above for an aboratories, Inc. attention immediately. If all requested accreditations a	a Laboratories, inc. places the ownershi lalysis/testis/matrix being analyzed, the si are current to date, return the signed Ch	p of method, analyte amples must be ship an of Custody attes	a & accreditation ped back to the ling to said com	compliance upon o TestAmerica labora plicance to TestAme	nt subcontract laboratories story or other instructions w irica Laboratories, inc.	. This sample shipn vill be provided. Any	nent is forwarded under changes to accreditatio	chain-of-custody, If n status should be t	the laboratory does not prought to TestAmerica	
equested: I. B. III. V. Other (specify) Primary Deliverable Rank: 2 Special Instructions/OC Requirements: Primary Deliverable Rank: 2 Special Instructions/OC Requirements: Primary Deliverable Rank: 2 Special Instructions/OC Requirements: Primary Deliverable Rank: 2 Primary Deliverable Rank: Pri	ossible Hazard Identification				Sample Dispo	sal (A fee may be a	ssessed if samp	oles are retained lo	anger than 1 mc	onth)	3(M
Time: Date: Time: Date: Time: Property Time: Tim	Inconfirmed Deliverable Requested: I, B, III, IV, Other (specify)	Primary Deliverable Ran	K: 2		Special Instruc	o crient tions/QC Requiremen	isposar oy Lao	Z ONNA	5	WORKING .	0, S
1	Empty Kit Relinquished by:	Date:		Ţ			Method of Shir	pment:			ڤِں
A No.	relinquished by:	1 61 6	0	-		١١	RC RC	51		mpany Son x-	+
Custody Seal No.:	Relinquished by:	Date/Time:	ŏ	mpany	Received by:		Da	te/Time;	ర	трвлу	
					Cooler Tempe	erature(s) °C and Other Re	emarks:				

ij		i	
0	í	ķ	į
Í		ļ	
t		•	3
i	7		
2	þ	,	,
i			1
t			
1			
۹	ı	ľ	
1	•		3
Ì			j
1		ı	
Ì			
ì			
4			
î			ľ
i	i	i	١
3	4	ŀ	
۹	6	4	

State Author State Author State St	### ### ### ### #### #################
Project Manages: Katherine Miller Continuer Type B 6 02 Jet 1 1 None 250 No	7 7 8 8 8 8 8 8 8 8 8 8 8 8 8 8 8 8 8 8
Contrainer Type Contrainer	*
## Processor Pro	A
Semetric Description Semetric Descript	5 5
Sempling Deterfitme Sempling Deterfitme Sempling Sempling Deterfitme Sempling Deterfitme Sempling Deterfitme Sempling Deterfitme Sempling Deterfitme Sempling Sempling Deterfitme Sempling Deterfitme Sempling	Norme 185
SEE 9 cz Jar 1 None 246 No X No	Name 165 No X None 246 No X None 280 No X None 280 No No None 280 No No Accin the Dark 300 No No Accin the Dark 300 No No
SE 9 cz. Jar. 1 None 240 No X X C Arroyo, Strir-Sed_20190424 SE 9 cz. Jar. 1 None 250 No X X No No <td>None 248 No X X None 280 No X X None 290 No X X 4C in the Dark 300 No X X Mone 310 No No X</td>	None 248 No X X None 280 No X X None 290 No X X 4C in the Dark 300 No X X Mone 310 No No X
Arroyo, Staris-Sed, 20190424 Arroyo, Staris-Sed, 20190424 Arroyo, Staris-Sed, 20190424 SE 11, Wildo mouth A 4C in the Dent (300 No No S10 No	Mone 280 No X X Mone 290 No X X 4C in the Dark 300 No X X Mone 310 No X X Mone 310 No X X
Arroyo, Sinti-Seed, 2019bu24 Arroyo, Sinti-Seed, 2019bu24 SEE 1L-wide month	None 280 No X X 4C in the Dark 300 No X X Mone 310 No X X
Arroyo_Seris-Seed_20190424	4C in the Dark 300 No No X X X X X X X X X X X X X X X X X
BE 1 Lwide north A 4C in the Dark No No X PE 9 cz Jar 1 None 305 No X SE 9 cz Jar 1 None 310 No X	4C in the Dark 300 No
9 to 2 Jerr 1 None 305 No No S Oc Jerr 1 None 31D No	305 No
9 oz Jer 1 None 3:15 No	CY OF
	DI NO

PTS

5730 Centralcrest St. • Houston, TX 77092 Telephone (713) 316-1800 • Fax (877) 225-9953

May 9, 2019

Patel, Urvashi Project Manager, TestAmerica Irvine, 17461 Derian Ave Suite 100 Irvine, CA 92614-5817

Re: PTS File No: 49058

Project Name: Annual Sediment Arroyo Simi-Frontier Par

Job Number: 44009879

Subject: Grain Size Particle Analyses

Dear Patel, Urvashi:

Please find enclosed report for Physical Properties analyses conducted upon samples received from the above referenced project.

All analyses were performed by ASTM D422 methodology. The sample is currently in storage and will be retained for thirty days past completion of testing at no charge. Please note that the sample will be disposed of at that time. You may contact me regarding storage, disposal, or return of the sample.

PTS Laboratories appreciates the opportunity to be of service. If you have any questions or require additional information, please contact me or Emeka Anazodo at (713) 316-1800.

Sincerely, PTS Laboratories, Inc.

CAUmeh

Chidi Umeh, Flow Laboratory Supervisor

Encl.

PTS Laboratories

Project Name: Annual Sediment Arroyo Simi-Frontier Par PTS File No: 49058

Project Number: 44009879 Client: Eurofins TestAmerica, Irvine

TEST PROGRAM - 20190501

CORE ID	Depth ft.	Core Recovery ft.	Grain Size Analysis ASTM D422	Comments
		CORE	Grab	
Date Received: 20190501				
Arroyo_Simi-Sed_20190424 (440-239866-1)	N/A	N/A	х	
TOTALS:			1	

Laboratory Test Program Notes

Contaminant identification:

Standard TAT for basic analysis is 10-15 business days.

Grain Size Analysis: Laser or sieve method; includes tabular data, graphics and statistical sorting in Excel format.

Rev. 1.0 20140226 CLIENT CONFIDENTIAL

Page 39 of 48 5/9/2019

9

3

Δ

Į

O

1

8

-

1 4

12

13

PTS Laboratories, Inc.

Eurofins TestAmerica, Irvine

PTS File No: 49058 Report Date: 5/9/2019

PARTICLE SIZE SUMMARY

(METHODOLOGY: ASTM D422)

PROJECT NAME: Annual Sediment Arroyo Simi-Frontier Par

PROJECT NO: 44009879

			Mean Grain Size								
			Description	Median		Pa	article Size	Distribution	n, wt. perce	ent	
	PTS		USCS/ASTM	Grain Size,	Gravel			Sand Size			Silt/Clay
Sample ID	ID	Depth, ft.	(1)	mm		Coarse	Medium	Fine	Silt	Clay	

Arroyo_Simi- Sed_20190424 (440-											
239866-1)	1	N/A	Medium Sand	0.836	7.59	10.68	68.76	12.49	0.27	0.21	0.48

Page 40 of 48 5/9/2019

2

3

4

5

8

4 6

11

12

13

1/

Client: Project: Project No:	P	urofins Tes annual Sedi 4009879		Frontier Pa	ar	PTS F Sampl Depth	le ID:		Arroyc	_Sim	i-Sed	_2019	90424	1 (440)-2398	49058 366-1 N/ <i>A</i>
G	Gravel	coarse	med	dium	and			fin	e			S	Silt/Cla	ay		
Retained Weight, % 10 - 10 - 10 - 10 - 10 - 10 - 10 - 10 -	1/2	1/4	10 41	25 Ties	se Siz	04	45	09	80	120	200	270	400	PAN	100 90 80 70 60 50 40 30 20 10	Cumulative Weight %

			U.S.	Sample	Incremental	Cumulative
Ор	ening	Phi of	Sieve	Weight	Weight,	Weight,
Inches	Millimeters	Screen	No.	grams	percent	percent
0.9844	25.002	-4.64	1	0.00	0.00	0.00
0.4922	12.501	-3.64	1/2	0.00	0.00	0.00
0.3740	9.500	-3.25	3/8	6.28	1.63	1.63
0.2500	6.351	-2.67	1/4	12.43	3.22	4.84
0.1873	4.757	-2.25	4	10.61	2.75	7.59
0.1324	3.364	-1.75	6	13.36	3.46	11.04
0.0787	2.000	-1.00	10	27.92	7.22	18.27
0.0557	1.414	-0.50	14	32.66	8.45	26.72
0.0394	1.000	0.00	18	51.45	13.31	40.03
0.0278	0.707	0.50	25	74.72	19.33	59.37
0.0197	0.500	1.00	35	82.40	21.32	80.69
0.0166	0.420	1.25	40	24.51	6.34	87.03
0.0139	0.354	1.50	45	21.25	5.50	92.53
0.0098	0.250	2.00	60	19.70	5.10	97.63
0.0070	0.177	2.50	80	5.33	1.38	99.01
0.0049	0.125	3.00	120	1.09	0.28	99.29
0.0029	0.074	3.75	200	0.88	0.23	99.52
0.0021	0.053	4.25	270	0.63	0.16	99.68
0.0015	0.037	4.75	400	0.41	0.11	99.79
	·		PAN	0.83	0.21	100.00

Cumula	tive Weight	Percent great	ater than
Weight	Phi	Parti	cle Size
percent	Value	Inches	Millimeters
5	-2.64	0.2459	6.246
10	-1.90	0.1470	3.735
16	-1.24	0.0927	2.355
25	-0.60	0.0597	1.518
40	0.00	0.0394	1.001
50	0.26	0.0329	0.836
60	0.51	0.0276	0.700
75	0.87	0.0216	0.548
84	1.13	0.0180	0.457
90	1.38	0.0151	0.383
95	1.74	0.0118	0.299

Measure	Trask	Inman	Folk-Ward
Median, phi	0.26	0.26	0.26
Median, in.	0.0329	0.0329	0.0329
Median, mm	0.836	0.836	0.836
Mean, phi	-0.05	-0.05	0.05
Mean, in.	0.0407	0.0408	0.0380
Mean, mm	1.033	1.037	0.965
Sorting	1.663	1.183	1.256
Skewness	1.091	-0.262	-0.293
Kurtosis	0.145	0.853	1.224
Grain Size De	scription		Medium sand
(ASTM-USC	S Scale)	(based on M	lean from Trask)

Description	Retained on Sieve #	Weight Percent
Gravel	4	7.59
Coarse Sand	10	10.68
Medium Sand	40	68.76
Fine Sand	200	12.49
Silt	<200	0.27
Clay	Pan	0.21
	Total	100

© PTS Laboratories, Inc.

TOTALS

386.46 100.00 100.00 Phone: (713) 316-1800

Eurofins TestAmerica, Irvine

17461 Derian Ave Suite 100

Irvine, CA 92614-5817 Phone (949) 261-1022 Fax (949) 260-3297

Chain of Custody Record

49058



🕸 eurofins |

Environment Testing
TestAmerica

Client Information (S. t. e	Sampler:			3 ab	PM;	_	_	_									
Client Information (Sub Contract Lab)	- In				tel, Un	vash	ui .				Carri	ar Tracki	ng No(s):			COC No:	
Shipping/Receiving	Phone:			E-M			-				State	of Origin	n:		_	440-137777.1 Page:	-
Company: PTS laboratories, Inc				urv				merical			Cali	omia				Page 1 of 1	
Address:					State	e Pr	ogram	- Califo	ee note);						J05 #:	
PO BOX 55750,	5/3/2019	ted:											_	_	-	440-239866-1 Preservation Cod	24
City:	TAT Requested (days).			-	-			Anal	ysis R	eques	ted				A - HCL	
Houston State, Zip:					1010								\Box		66	B - NaOH	M - Hexane N - None
TX, 77255		4)				8		11			11		11		100	C - Zn Acetate	O - AsNaO2
Phone:	PO#:				100						11				3	D - Nitric Acid E - NaHSO4	P - Na2O4S Q - Na2SO3
713-316-1800(Tel)	- O#.									1 1	11		1 1		- 1	F - MeOH G - Amchior	R - Na25203
Email:	WO #:				문					1 1					(3)	H - Ascerbic Acid	S - H2SO4 T - TSP Dodecahydrate
Project Name:					0 3		SIZE I			11			1 1			J - Ice J - Di Water	U - Acetone
Annual Sediment Arroyo Simi-Frontier Par	Project #: 44009879				181 8	6							1 1		82	K - EDTA	V - MCAA W - pH 4-5
Site:	\$\$OW#:				릠					1 1	11				魯	L-EDA	Z - other (specify)
					Sample (Yes or No)		5			11					8	Other:	11 10 1100
				Matrix	ered Sample (Ye	SLER (Particle Street Barticle Sta	5			1 1	11				Total Number of contain	PISF	ile No:
			Sample	Matrix (www.en.,	Field Filtered	ž į				1 1			11		홑	HOA	50
		Sample	Type (C=comp,	S=sold,	Fletd Filt	i e	<u>.</u>			11			11		홌	490	20
Sample Identification - Client ID (Lab ID)	Sample Date	Time		C=waste/oil, ET=Tissue, A=Air		5 5	3			11			1.1		8		
		\sim		tion Code:	XX	1	100	COL	100	100						Special ins	structions/Note:
Arroyo_Simi-Sed_20190424 (440-239866-1)	4/24/19	08:15		Solid	T	١.		-	-	-		0.00		100	X		
		Pacific		CONG	1	1	'		\perp						1	Bettle	500ml
											П						200111
	-00				\vdash	+		+	+	 	+	+	++	+			
					Н-	+	+		_						5		
					Ш								П				
						†		-			++	-	+	+			
					₩	+	+	-	+		+	_					
					Ш										363		
					П	Т	\Box				+		+	+			
					Н	+	+	-	+		+	_	\vdash	_			
	-														125		
						Г											
lote: Since laboratory accreditations are subject to change, TestAmerica Laboratory	xatories for places th	A Ownership of	mothed deat	4. 6		_		_	_				\perp		200		
Note: Since laboratory accreditations are subject to change, TestAmerica Laboratory maintain accreditation in the State of Origin listed above for analysis/ aboratories, Inc. attention immediately. If all requested accreditations are cur	ests/matrix being analy	zed, the samp	les must be sh	te a accreona: ipped back to i	ion com ha Test	apitan Maner	ice upon rica labo	out subc	contract other in	laboratori	es. This:	sample s	hipment i	s forward	ied un	der chain-of-custody.	. If the laboratory does no
, and an action of the	rent to date, return the	signed Chain o	of Custody atte	sting to said co	mplicar	nce to	TestArr	nerica La	borator	ies, inc.	will be bu	ovided,	Any chan	gas to a	ccredita	ation status should b	e brought to TestAmerica
Possible Hazard Identification					Sa	mpl	e Disp	osal / /	A fee	may he	3000FF	and H as				l longer than 1 i	
Jnconfirmed						Ċ,	Return	To Clie	nt.	, i	Disposa	(0) (ampies	are ret	ainec	l longer than 1 i	month)
Deliverable Requested: I, II, III, IV, Other (specify)	Primary Delivera	ble Rank: 2			Sp	ecia	Instru	ctions/C	OC Re	quireme	onte:	ву La	iD Gi	\Box_A	rchive	For	Months
Empty Kit Relinquished by:		Date								-qoneme	-1163.						
delinquished by:		Date:			Time:						М	ethod of	Shipment	l:			
offersiched by A. Kelmily	Pale/Time: 129/19	1-10		ompany		Rec	eived by	r.			_		Date/Tirr	10:			Company
elinquished by:	Date/Time:	170	0	A IP	/	D	-1 - 41 -										oompany
alippulched hu						Luec	eived by	r.					Date/Tim	18.			Company
lelinquished by:	Date/Time:		C	ompany		Rec	eived by	0		.1.			DateCirc	_			
Custody Seals Intact: Custody Seal No.:								On	M	ex.	1		Date/Tim	7,1	201	9 1145	Pis Lake
Δ Yes Δ No·						Coo	ler Temp	erature(s oc ar	nd Other R	emarks:			1116		1172	100

PAM 152

Project Manager Project Proj	Figure 550 Fig	Cinn Man	Chan Marra Arthres					Project				1	MAIVEIG	SGIS COSO	9		Fleid Readings	Meter serial #	 .
Project Manuage: Katherine Miles Project Manuage: Miles Project	Project Manager: Mathefree Park Project Manager: Math Dominies Project Manager: Mathefree Project Manager: Manager: Mathefree Project Mathefree Project Mathefree Project Mathefree Pro	Halov & L	Modern				Boein	SSFLNPD	S	,	_	-			-	-	Clabs sandanas . Booksets artifet		,
## Annual Sediment Amongon: Radington Miller 50 28 29 200 500 294 6844 (eds) Fig. 29 28 2900, 500 294 6844 (eds) Fig. 29 28 2900, 500 294 6844 (eds) Fig. 29 20 2000, 500 294 6844 (eds) Fig. 20 20 2000, 500 294 6844 (eds) Fig. 2	Third Manager	lately of					4	emnit 2015				_					Their readings: (Arceloo tenas)		
The Manager Fatherine Miles The Manager Fatherine Miles The Manager Fatherine Miles The Manager	1 1 1 1 1 1 1 1 1 1	3333 MIS.	don Center no Suite sun			Shrund	ACTION AND	Arrayo Simi	Frontier	Parit .			_	780	_	_			
Project Manager: Kalbuston Milker 1 1 1 1 1 1 1 1 1	Project Manager: Katherine Milet 20 228 86 8605, 520 904 5644 (cet) 1	San Diego	, CA 92108										~~~	****			- 1 1		
Project Manager: Katherine Waller Project Waller Project Manager: Katherine Waller Project Waller P	1	Test Ame	rica Contect: Urvashi Patel											N Cu			66.93		
Project Manager: Matter Maller 50.0 2.89 6000, 500 DA BEAH (199) Their Manager: Mark Domined Their Mark Domined Their Manager: M	Project Manager: Authorities Miller 2 0.289 8606, 520 904,6044 (ce) 1 14 60 0.289 8606, 520 904,6044 (ce) 2 15 24 503 3. 91 8 390 0.012 (ce) 1 14 60 0.2 in 1 14 60 0.2 in 1 14 60 0.2 in 1 15 60 0.2 i	17461 De:	ran Ave Suite #100					1		T					 خ				
The Hamper Market	1	ogie CA	92614							_			_				18,81		
### 150 238 8600, 539 90 604 (cm) Total Manager Mark Durinder	######################################	10 95 P	30-32 03 33- ones			ord ord	ect Man	ager: Kather	ne Miller								7.56		
Title Homogen Mark Domining Title Title Title Title Title Title Mark Domining Title	Field Manager: Mark Dominack					520	289 860	5, 520 904.6	(Cell)					_	wer.	()			
Third Manager Mark Domine A	The first Name of the Control of t	est/transale	pervious under this CoC shall be performed in acc	contence with the TACs and/or the	dost Service											NZZI	140		
The company lates Comment Comm	Care	Greenward X.	19822. Fell-America by and selevants haley & Adh Bornkovan fic	Tron. 90 de susequentes pro entre								orna'			Milen-	rQ) uc	0,0		
	Company Comp	1	The Court			i	eks Mana	oer Mark Dr	mirrick					(SE	(9	_	High madeuse (M.		_
	Surper Contract Type Con	sempler:	San Sana			E 865	234.503	3, 818.589.0	02 (cell)				(Ale	EPAR-85/12	920/ 1 /8-21/05		10/1/2	J.5#	··
Committee Comm	Sample () Semiple Durffree Sing Content Tips							t	L	1	_		OBA	(SB	B/44	_			
	Section 1 Note 200 No	Semple Description		Samping Data/Time	Metric	Container Type	# S			OSWEST		-	AB)	6 8	d3)		Converts		
	Amor, Seni Seni, 2019024 Amor, Seni Seni Seni, 2019024 Amor, Seni Seni, 2019024 Amor, Seni Seni Seni Seni Seni Seni Seni Seni			,	38	9 cz Jar	-	*Kore	185	3	×								
Company Comp	Anny Smiles 201904 201				\$	8 02 JRI	-	None	246	ž	Ĺ	_			Н				
						Sec. Au	-	None	982	£	_	×			-	-	PCBs to Eurofins	***************************************	
Name See 64 2019024 See 8 2 20 20 20 20 20 20 20 20 20 20 20 20 2	Anop. Seni Sed 2019024 Anop. Seni Sed 2019024 Ref. 1				#	JRC 20-8	-	Novie	290	Ş.			×			-			
10 1 1 1 1 1 1 1 1 1	1 1 1 1 1 1 1 1 1 1	Arroyo Slave		6102920	38	1. wide mouth		None	82	\$	<u>.</u>			×					6
	Desistance 1			(100)		1 With mouth			1	-	-	ŀ	-	-	,		Extra state of the	Monted to ARC Labor	1
1 4-24-17/200 H. H. H. Mary 310 No. 1 4-24-17/200 H. H. H. M.					3	Plestic	•	C at the Cont	8	ĝ	+	-		1	+	1			/-
100 May 19 117 12 12 12 12 12 12 12 12 12 12 12 12 12	Desistance Company				**	B 02 JBr	-	Norte	ğ	윤	-	-	1	+	+	╬			Di
11.24 (1.17 TA 1.44 TO 1.24 (1.080 To the state of the st	1 4-24-15/1000 Hill Mill Mill Mill Mill Mill Mill Mill				22	e carles	-	None	320	₽	+	+	1	1	+	4			E/
1 4-24-15/1000 H; A Mily My 19 (080 min min 1000) 1 4-24-15/1000 H; A Mily My 11 min	Desistance Company H; A May 19 (080 minus pros) We shall be the first of the first	***************************************					1	Ť	+		+	\downarrow	1	+	-	-			7
4.24.6/100 Careers H.A Bh. H.24/19 (080 min - 500 - 50	1 4-24-15 1000 Company (1-17) Recogned by (1000 persons proved to the company (2000 persons pe	-		***************************************			+		-		+	+	1	+	+	+		***************************************	, 7
1-7/2 1-24-15/1000 1-24-15/1	1 4.24.19 (080 20 10 10 10 10 10 10 10 10 10 10 10 10 10						+	1	\dagger		+	+		+		-			
1 4-24-18/1000 H; A Manual of Manual	Descrition 1 4-24-15 / DOS H. H. A M. A M. A M. A M. A M. A M. A M						\mathbf{I}	-		1	+	1		-		H		***************************************	
Desistance Company H. 17 Th. 14 Th. 1124/19 (000 2000 X Contains) Contains (0000 X Contains) Contains	1 4-24-15/100 H; H H H H H H H H H H H H H H H H H										-								
21 4-24-15/200 H. H. H. H. M.	1 4-24-18/1000 H; A Marie 1000 minus (000) 1 4-24-18/1000 M; A Minus 1000 minus (000) 1 4-24-18/1000 minus (000)	-		***************************************															
4-24-18/1000 11-19	2 1 4-24-18/1000 (1.17 1) 1/1 K4 (1.17 1) (1.17	atropatrie.		1 7	2	1.7			A Parent		//	Castan Time.	10		around tame (hest]			····
The Walter Consent The K4 Med 117 messes to the Consent Const. Market Med 117 messes to the Consent Const. Med 117 messes to the Consent C	23 1/24/19 117 1/1 1/2 1/17 1/2 1/17 1/2 1/2 1/2 1/2 1/2 1/2 1/2 1/2 1/2 1/2	my	1	``		7.			10m	7	MIG	4///		*	ĺ	·	_'		
112 Way 19 117 Thirky May 1117 we want to come of the state of the sta	300 4/24/19 11.7 TAIKY MANNEY COMPANY	tellnquished	By Date/Time	١,	жерелу	,		-	ecenned By			Deservane							
Well Upstiller Consistency DCS Constitution	Water Tree Company OCS LAY, EV Y/25/19/16.3 Percent Command Co	1	35 / 38	C 5 5 1	(<u> </u>	7 4 7		-//	K	Ţ	H	11/10	11	Ĺ	io krappany (C	î	::		
125/14 4/25/19/6.3 Private X	Well years of the party of the statement	/		-			-	1		V		A STATE OF THE PARTY OF THE PAR		7	seniche for 6.	nonths	1		
L'A CARLO Y/25/19/6.3 De Leann - Albania X	Visapores Chair of Citation of Citation	Refinglisher	The state of the s	77/	Ampheu	7		-	Carrie of the Contract of the	بمر					Zarparowecht.	(Chark)			
		J.	17.1/2 / 18/	****	*	ر ر		-ye	\ 	٠ ر	T4, KV	/Λ,	161/22			V Javes	,		
		1	*	MAGA	1														
	\				2	,											•	, ' ' '	
				20.72	J.	, \						CIECIDEC	THE BUTE SALE	T COLUMN				7/2.0	
					\ \ \ \ \ \ \ \ \ \ \ \ \ \ \ \ \ \ \														
	4440.730.85																	(b) 3)	<i>\</i>
	440-03988 Chair of Custodic																		

Page 43 of 48

5
Ź
5
Ճ
9
K
ರ
Ö
Z
ਤੋਂ

The of reading (25-50-00) The of reading (25-50	Cilent Name/Address:	VAcatress:			***************************************		Project			-	A	ANALYSIS	REQUIRED	8		Field Readings Meter serial #
Control Part Part Control Part Part Control Part	liev & Ali	frich				Boern	G-SSFL NPD	S		L	_				-	(Claif readings: (nothing roths)
15 15 15 15 15 15 15 15	33 Missio	on Center Rd Suite 300				* redimen	ermil 2015 : Arroyo Simi	fronte	Park			100-1	rensos			Time of readings 07 C
Fig.	st Americ	a Contect, Urveshi Patel				,						, 900	or Crea			66.
Particle	161 Defit ne CA 94 149-260 1949-335	n Ave Suide #100 2614 -3269 -9055			P. o.	ject Man	ager: Kathen	ne Miller				*'* 'daa-	dius edulis	Toxicity		18.81
Since 10 Sin	unerral's est enerte 2019 unerce Esta	Now, under the COC shall be performed in ecc. 23 Teachmeise by and helmen Haley & Adams records fro.	codence with the TGCs within Bla	Hat Berice es, and	950).289.BG	5. 520 904.6	** (Cell.)			(5904)	, è , eneriqexo	(My) (Michael e	atones estudi	(1/2/2/3/D) OC	Conductivity - (720)
Semple D) Semple Dubritino	pler. Di	an Straith			978	1.234.500	10.818.599.0	omknick 702 (cell)				T ,mbieid ,ereb (AFEO	rdm3 øvsvið 10 (861/29-AA93) (200/14-34/052) 10 (0-qsk souso		Platd reactings OC Checked by Zent Sector
ANTOP, Serie Seel, 20196424 25	angles a	Semple t.D	Serripking Dale/Thrse	Starsple	Contelliner Type	£ 5		Boffle #	MSMSD			CHOS	sedid ou-si	rando (EPA√		
Simple S			-	38	9 oz Jar	-	None	\$	ş	×	_				-	
Author, Sim Seri, 20186424	····-			\$E	B oz Jer	-	Mone	340	ş		×					
A MOTOR SETT SENSE AND A MOTOR 225 NO				3,6	9 02 Jer	-	None	780	No		×				_	PCBs to Euroffins
Arroy Sim Sed_23018424			`	SE	8 to 2 Jer		Mone	8	용		Н	×				
1 1 1 1 1 1 1 1 1 1	E .	Andyo_Sim-Sed_20190424	7.50)	33	ft, wide mouth Plastic		Note	8	₽.				×			
10 10 10 10 10 10 10 10				25	11. wide mouth	4	C to the Dark	8	ž					×		Keep earnple in cooler in the dark until delivered to ABC Labs
684 Description H. M. Manager O. Overethern Company H. M.				8	1H- 20 &	-	-Kon	305	2	-	H				×	
3 - 1 4-24-15 (20)				#	9 02 Jar	-	None	310	ů.			H				
2 4-24-15 (2000) 2 4-24-15 (2000) 3 4-24-15 (2000) 3 4-24-15 (2000) 3 4-24-15 (2000) 4-24-15 (2000) 3 4-24-15 (2000) 4-24-15 (2	П					1			-	+	+		+		+	
2 4-24-15 (200 20 10 10 10 10 10 10 10 10 10 10 10 10 10						†	1	†		-	+		-			
6 By Deletting Company 11.7 Allet WAY (C. 8) 21-1607 - 12 How 10 Day Operations (C. 8) 21-1607 - 12 How 10 Day Ope								Ħ			H			П	H	
2 19 Constition. Company Hill Company Constitution Company Constitution Company Constitution Company Constitution Company Constitution Company Constitution Company Hill Company Constitution Company Hill Company Hi											-	+			+	
The Company (1) (1) (1) (1) (1) (1) (1) (1) (1) (1)		\		ompeoy	1.7					1/1	Outber/Tome	3	<u> </u>	eround three	(Check) 2 Hour Day	
1000 1000		128		1 1	A1K5		1	The Contract of the Contract o	W.	THE P	Date Trans			ple bringering	Cheek) n lot grootbo	
	2			,	7./*	•			V		7)	10g			A Layer IV	X X X X X X X X X X X X X X X X X X X

1.0/43 8/4.1

13

Environment Testing

seurofins

Chain of Custody Record

Eurofins TestAmerica, Irvine

17461 Derlan Ave Suite 100

Irvine, CA 92614-5817

Since iaboratory acceptations are subject to change. TestAmenca Laboratories, inc. places the ownership of method, analyse & accreditation compliance upon out subcoratories. This sample shipment is broaded under chan-of-custody. If the laboratory does not subcoratory or other instructions will be provided. Any changes to accreditation status should be brought to TestAmerica laboratories, inc. altention immediately. If all nequested accreditations are current to date, return the signed Chain of Custody attashing to said complicance to TestAmerica Laboratories, inc. altention immediately. If all nequested accreditations are current to date, return the signed Chain of Custody attashing to said complicance to TestAmerica Laboratories, inc. N - None
O - ASNAOZ
P - NAZOAS
Q - NAZSAO3
R - NAZSAO3
S - H2SO4
I - TSP Dodecahydrate sub to Aquatic Bioassay Consultants-send U - Acetone V - MCAA W - pH 4-5 Z - other (specify) Special Instructions/Note: 1 lifer wide mouth plastic containers Months Сомрану Preservation Codes A · HCL.
B · NaOH
C · Zn Acetate
D · Nitro Acid
E · NathSOJ
F · MeOH
G · Amobilor
H · Ascorbio Acid COC No. 440-137663.1 440-239866-1 Page 1 of 1 1. Ice J. Di Waler K. EDTA L. EDA Total Number of containers Date/Timo Method of Shipment Carner Tracking No(s) State of Ongin California Analysis Requested Special Instructions/QC Requirements: urvashi.patel@testamencainc.com Accreditations Required (See note) State Program - California Received by. gnajos gupko toxicità 21b (48-hora ginato Empiko toxicitàli 48-ho Biossasi-Chrouic 18qak sopanatorina 2018 (86-asasi-Chrouic 18qua sopanatorina) Lab PM: Patel, Urvashi E-Mail Ē Pield Pittered Sample (Yes or No.) BT-Tissue, AnAir) Omy estatoli. Matrix Preservation Code Solid (C=comp, G=grab) Sample Type Primary Deliverable Rank: 2 Pacific 15 Sample Date: Due Date Requested: 5/3/2019 TAT Requested (days): Sample Date 4/24/19 Project #* 44009879 SSOW#* Sampler Phone WO# Client Information (Sub Contract Lab) Jeliverable Requested: f, II, III, IV, Other (specify) Arroyo_Simi-Sed_20190424 (440-239866-1) Phone (949) 261-1022 Fax (949) 260-3297 Sample Identification - Client ID (Lab ID) Possible Hazard Identification Boeing NPDES SSFL outfalls Empty Kit Relinquished by: Address: 29 North Olive Street, Shipping/Receiving kquatic Bioassay elinquished by. *Упсо*пптед Sent Contact State, Zip CA, 93001 Ventura hone

Ver 01/16/2019

Company

Date/Time.

Date/Time

Received by. Received by:

Company Company

Date/Trme Sate/Time

eknquished by. Hinquistred by Custody Seal No.

Custody Seals Infact:
A Yes A No

Cooler Temperature(s) 2C and Other Remarks

Eurofins TestAmerica, Irvine

17461 Derian Ave Suite 100 Irvine, CA 92614-5817

Chain of Custody Record



govizonment Tehring Testifications

Subus (844) 501-1055 LBX (848) 500-9591																								
	Sampler,				PM. dei I	Urvas	shi						C	arrier	Traci	king N	0(5):				COC No. 440-137880, 1			
Client Information (Sub Contract Lab)	Phone:			E-M	đavi:										o! Orig					F	Page:		,,,,,,,,,,,,,,,,,,,,,,,,,,,,,,,,,,,,,	
Shipping/Receiving Company:	<u> </u>		 	- Iurv				eslam s Requi						aluc	ornia					_	Page 1 of 1			
company: TestAmerica Laboratories, Inc.								ram -												4	440-239866-1			
Address: 5755 8th Street East, .	Due Date Requests 5/7/2019	ett:			1					An	alysi	is F	(eqt	æst	ed					•	Preservation Cod			
Zity:	TAT Requested (da	aysi:			7			П		Ī	Ť	<u>-</u>	Ť	T	Ť		T	T		ી £	A - HCL B - NaOH	M - Hexane M - None		
Tacoma	1				(14. (2) (2)								1997								C - Zn Acetate D - Nitric Acid	O - AsNaO2 P - Na2O45		
State, Zip: WA, 98424															Ì				9000	Įε	E - NaHSO4 F - MeOH	Q - Na2SO: R - Na2S2O	3	
Phone 263-922-2310(Tel) 253-922-5047(Fax)	PO#				6															ી	G - Amchlor H - Ascorbic Acid	S - H2SO4 T - TSP Dox	decanydrate	ė
Email.	W0#				OK NO	9													2	j j	F-Ice J-DI Water K-EDTA	U - Acetone V - MCAA W - pH 4-5		
Project Name. Annual Sediment Arroyo Simi-Frontier Par	Project#: 44009879			#*************************************	e (Yes	ō	ပ္								-				taine	Ē L	L-EDA	Z - other (sc		
Sile.	SSOW#		***************************************	. 	ampi	Š	Soll TO					-					-		of cont	10	Other:			
Sample Identification - Client ID (Lab ID)	Sample Date	Sample Time	Sample Type (C=comp, G=grab)	Matrix (w-water, S-volid, Onwastefolk BT+Tissue, A-AA	Field Filtered S	Perform MS/M8D (Yes or No)	9080/ Standard S												Total Number o		Special in	structions	:/Note:	
Sample decimicator - order to test to				ation Code:	X	Ż			*	3/20		ा						T.	∇	C				VX.
Arroyo_Simi-Sed_20190424 (440-239866-1)	4/24/19	08:15 Pacific		Solid			Х												1	T				
			1		T									T				\top		7		Likius mark		
					+				1		\top	十	1		1	1			13	1				
				ļ —	+				1	1	1	\top	十	+	1	+	\top	+	1	十				
NATIONAL PROPERTY OF THE PROPE					+	I			\top		1	+			1	-	1		1	+				
				ļ	+		-	1	-		+	\top	1	+	-	+	-			1	<u></u>			
		1			+				1	1		1	\top	\top		\top	\top	1	18	T				
				i	\dagger				7	1	1	1	\top	\top	1		1		13	T				
				<u></u>					7	-	\top	T		T	1		1			1				
Note. Since laboratory accreditations are subject to change. TestAmerica Laborator surrently maintain accreditation in the State of Origin listed above for analysis/tests aboratories, Inc. attention immediately. If all requested accreditations are current	smiatrix being analyze	ed, the samples	es must be ship	pped back to th	ne Tes	stAmer	rica la	aborator	ary or o	other in	nstructio	ions u	;. This viti be (samp provid	pře shi ted: A	ipment thy ch:	it is for anges	warder to acc	d unde reddati	er cts	ham-of-custody. If the status should be bro	he lappratory ought to Yest	does not America	
Possible Hazard Identification			***************************************			Sam	iple:	Dispo	osai	(A fe	ee ma	y b	-7					are r	1		l longer than 1			-
Unconfirmed		11 Manta F						eturn .						<u> </u>	al By	Lab		<u> </u>	Arci	hive	e For	Months	1	
Deliverable Requested I, II, III, IV, Other (specify)	Primary Delivera	ibie Ranx: z				Spec	clarn	Instruc	2(10FH:	\$/ひた	Kequ	JK CH	lents								·····			
Empty Kit Relinquished by		Date:			Tir	ne:				-			/	EA.	ethod		prient							_
Relanguished by: A. Klandka 6	Date/Time.	1700		Company TA 12	2 v		Recen	wed by:	To		₹	J	= >		<u></u>		ate/Firi	1	5/1	1/1	19 0935	4	1-Sea	
Relanguished by	Cate/Time	1		Company	_	F	Receiv	ved by		***************************************			Τζ.	T		Da	até√Tin	ne:				Company		
Relinquished by:	Date/Time.			Сатрапу		F	Керен	ved by:			***************************************		***************************************	********		Ç	ate/il/m	ne.				Сомралу		
Custody Seals Intact: Custody Seal No.:							Joo!er	r ĭempi	eratur	re(s) ^s C	5 and C	Diner	Rema	/k5					1	11R	4 0,5/	70.3		٦

Client: Haley & Aldrich, Inc.

Job Number: 440-239866-1

Login Number: 239866 List Source: Eurofins TestAmerica, Irvine

List Number: 1

Creator: Bonta, Lucia F

Creator. Donta, Lucia i		
Question	Answer	Comment
Radioactivity wasn't checked or is = background as measured by a survey meter.</td <td>True</td> <td></td>	True	
The cooler's custody seal, if present, is intact.	N/A	Not present
Sample custody seals, if present, are intact.	N/A	Not Present
The cooler or samples do not appear to have been compromised or tampered with.	True	
Samples were received on ice.	True	
Cooler Temperature is acceptable.	True	
Cooler Temperature is recorded.	True	
COC is present.	True	
COC is filled out in ink and legible.	True	
COC is filled out with all pertinent information.	True	
Is the Field Sampler's name present on COC?	True	
There are no discrepancies between the containers received and the COC.	True	
Samples are received within Holding Time (excluding tests with immediate HTs)	True	
Sample containers have legible labels.	True	
Containers are not broken or leaking.	True	
Sample collection date/times are provided.	True	
Appropriate sample containers are used.	True	
Sample bottles are completely filled.	True	
Sample Preservation Verified.	N/A	
There is sufficient vol. for all requested analyses, incl. any requested MS/MSDs	True	
Containers requiring zero headspace have no headspace or bubble is <6mm (1/4").	True	
Multiphasic samples are not present.	True	
Samples do not require splitting or compositing.	True	
Residual Chlorine Checked.	N/A	

Eurofins TestAmerica, Irvine

Client: Haley & Aldrich, Inc.

Job Number: 440-239866-1

Login Number: 239866

List Number: 2

Creator: Hobbs, Kenneth F

List Source: Eurofins TestAmerica, Seattle

List Creation: 05/01/19 01:13 PM

Creator. Hobbs, Refilletiri		
Question	Answer	Comment
Radioactivity wasn't checked or is = background as measured by a survey meter.</td <td>N/A</td> <td></td>	N/A	
The cooler's custody seal, if present, is intact.	True	
Sample custody seals, if present, are intact.	True	
The cooler or samples do not appear to have been compromised or tampered with.	True	
Samples were received on ice.	True	
Cooler Temperature is acceptable.	True	
Cooler Temperature is recorded.	True	IR4=0.5/0.3
COC is present.	True	
COC is filled out in ink and legible.	True	
COC is filled out with all pertinent information.	True	
s the Field Sampler's name present on COC?	True	
There are no discrepancies between the containers received and the COC.	True	
Samples are received within Holding Time (excluding tests with immediate HTs)	True	
Sample containers have legible labels.	True	
Containers are not broken or leaking.	True	
Sample collection date/times are provided.	True	
Appropriate sample containers are used.	True	
Sample bottles are completely filled.	True	
Sample Preservation Verified.	True	
There is sufficient vol. for all requested analyses, incl. any requested MS/MSDs	True	
Containers requiring zero headspace have no headspace or bubble is 6mm (1/4").	N/A	
Multiphasic samples are not present.	True	
Samples do not require splitting or compositing.	True	
Residual Chlorine Checked.	N/A	

Eurofins TestAmerica, Irvine

Page 48 of 48

5/9/2019

DATA VALIDATION REPORT

Boeing SSFL NPDES

SAMPLE DELIVERY GROUP: 440-239842-1

Prepared for

Haley & Aldrich, Inc. 600 South Meyer Avenue, Suite 100 Tucson, Arizona 85701

21 May 2019





TABLE OF CONTENTS

I.	INTRO	DDUCTION	1		
II.	Samp	le Management	2		
III.	Meth	ods SM2340B —Hardness	6		
	III.1.	Holding Times	6		
	III.2.	MS Tuning and Calibration	6		
	III.3.	Quality Control Samples	6		
		III.3.1. Method Blanks	6		
		III.3.2. Interference Check Samples:	6		
		III.3.3. Laboratory Control Samples	6		
		III.3.4. Laboratory Duplicates:	6		
		III.3.5. Matrix Spike/Matrix Spike Duplicate	6		
	III.4.	Serial Dilution	6		
	III.5.	Internal Standards Performance			
	III.6.	Compound Quantification and Reported Detection Limits	7		
	III.7.	Field QC Samples	7		
		III.7.1. Field Blanks and Equipment Blanks	7		
		III.7.2. Field Duplicates	7		
IV.	EPA N	Nethod 608 –Pesticides and PCBs	7		
	IV.1.	Holding Times	7		
	IV.2.	Calibration	7		
	IV.3.	Quality Control Samples	7		
		IV.3.1. Method Blanks	7		
		IV.3.2. Laboratory Control Samples	7		
		IV.3.3. Surrogate Recovery	8		
		IV.3.4. Matrix Spike/Matrix Spike Duplicate	8		
	IV.4.	Field QC Samples	8		



		IV.4.1. Field Blanks and Equipment Blanks	8
		IV.4.2. Field Duplicates	8
	IV.5.	Compound Identification	8
	IV.6.	Compound Quantification and Reported Detection Limits	8
V.	EPA IV	ИЕТНОD 525.2 — Chlorpyrifos and Diazinon	8
	V.1.	Holding Times	9
	V.2.	GC/MS Tuning and Calibration	9
	V.3.	Quality Control Samples	9
		V.3.1. Method Blanks	9
		V.3.2. Laboratory Control Samples	9
		V.3.3. Surrogate Recovery	9
		V.3.4. Matrix Spike/Matrix Spike Duplicate	9
	V.4.	Field QC Samples	9
		V.4.1. Field Blanks and Equipment Blanks	9
		V.4.2. Field Duplicates	9
	V.5.	Internal Standards Performance	9
	V.6.	Compound Identification	9
	V.7.	Compound Quantification and Reported Detection Limits	10
	V.8.	System Performance	10

TABLES

- 1 Sample Identification
- 2 Data Qualifier Reference
- 3 Reason Code Reference

DATA VALIDATION REPORT SDG: 440-239842-1

21 May 2019



INTRODUCTION

Task Order Title: Boeing SSFL NPDES **Contract:** 40458-078 and 40458-083 **MEC^x Project No.:** 1272.003D.01 002

Sample Delivery Group: 440-239842-1

Project Manager: Katherine Miller

Matrix: Water QC Level: IV

No. of Samples: 1

No. of Reanalyses/Dilutions: 0

Laboratory: Eurofins/TestAmerica-Irvine

TABLE 1 - SAMPLE IDENTIFICATION

Sample Name	Lab Sample Name	Sub Lab Sample ID	Matrix	Collection	Method
ARROYO_SIMI_201904 24_GRAB	440-239842-1	N/A	WS	4/24/2019 7:30:00 AM	E525.2, E608, SM2340

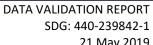
DATA VALIDATION REPORT SDG: 440-239842-1 21 May 2019



II. SAMPLE MANAGEMENT

According to the case narrative, sample condition upon receipt form and the chains-of-custody (COC) provided by the laboratory for sample delivery group (SDG) 440-239842-1:

- The laboratories received the samples in this SDG on ice and within the temperature limits of <6 degrees Celsius (°C) and >0°C.
- The laboratories received the sample containers intact and properly preserved, as applicable.
- Field and laboratory personnel signed and dated the original COC; however, the transfer COC from TA-Irvine to Weck was not signed or dated by laboratory personnel.
- According to the Login Sample Receipt Checklist for TA-Irvine, custody seals were absent on the
 coolers; however, no evidence of tampering was noted. Receipt information at Weck Laboratories
 was not provided; however, the case narrative from Weck for this SDG indicated no receipt issues.



21 May 2019



TABLE 2 - DATA QUALIFIER REFERENCE

Qualifier	Organics	Inorganics	
U	The analyte was analyzed for, but was not detected above the reported sample quantitation limit. For dioxins or PCB congeners, the associated value is the quantitation limit or the estimated detection limit.	The analyte was analyzed for, but was not detected above the reported sample quantitation limit. For perchlorate, the associated value is the sample detection limit or the quantitation limit.	
J	The result is an estimated quantity. The associated numerical value is the approximate concentration of the analyte in the sample.	The result is an estimated quantity. The associated numerical value is the approximate concentration of the analyte in the sample.	
J+	The result is an estimated quantity, but the result may be biased high.	The result is an estimated quantity, but the result may be biased high.	
J-	The result is an estimated quantity, but the result may be biased low.	The result is an estimated quantity, but the result may be biased low.	
UJ	The analyte was analyzed for, but was not detected. The reported quantitation limit is approximate and may inaccurate or imprecise.	The analyte was analyzed for, but was not detected. The reported quantitation limit is approximate and may inaccurate or imprecise.	
N	The analysis indicates the presence of an analyte for which there is presumptive evidence to make a "tentative identification."	Not applicable.	
NJ	The analyte has been "tentatively identified" or "presumptively" as present and the associated numerical value is the estimated concentration in the sample.	Not applicable.	
R	The data are unusable. The sample results are rejected due to serious deficiencies in meeting quality control criteria. The analyte may or may not be present in the sample.	The data are unusable. The sample results are rejected due to serious deficiencies in meeting quality control criteria. The analyte may or may not be present in the sample.	



TABLE 3 - REASON CODE REFERENCE

Reason	TABLE 3 - REASON CODE REFERENCE				
Code	Organic	Inorganic			
Н	Holding time was exceeded.	Holding time was exceeded.			
S	Surrogate recovery was outside control limits.	The sequence or number of standards used for the calibration was incorrect.			
С	Calibration percent relative standard deviation (%RSD) or percent deviation (%D) were noncompliant, or coefficient of determination (r²) was <0.990.	Correlation coefficient (r) was <0.995.			
R	Calibration relative response factor (RRF) was <0.05.	Percent recovery (%R) for calibration was outside control limits.			
В	The analyte was detected in an associated blank as well as in the sample.	The analyte was detected in an associated blank as well as in the sample.			
L	Laboratory control sample (LCS) or /LCS duplicate (LCSD) %R was outside the control limits.	LCS or LCSD %R was outside the control limits.			
L1	LCS/LCSD relative percent difference (RPD) was outside the control limit.	LCS/LCSD RPD was outside the control limit.			
Q	Matrix spike/matrix spike duplicate (MS/MSD) %R was outside control limits.	MS or MSD %R was outside the control limit.			
Q1	MS/MSD RPD was outside the control limit.	MS/MSD RPD was outside the control limit.			
E	Result was reported as an estimated maximum possible concentration (EMPC).	Laboratory duplicate RPD was outside the control limit.			
I	Internal standard recovery was outside control limits.	Inductively coupled plasma (ICP) interference check standard (ICSA/ICSAB) result was outside control limits.			
I1	Not applicable.	ICP mass spectrometer (ICPMS) internal standard recovery was outside control limits.			
А	Not applicable.	Serial dilution %D was outside control limits.			
M	Tuning (BFB or DFTPP) was not compliant.	ICPMS tune was not compliant.			
Т	The analyte was detected in an associated trip blank as well as in the sample.	Not applicable.			



Reason Code	Organic	Inorganic
+	False positive – reported compound was not present.	False positive – reported compound was not present.
-	False negative – compound was present but not reported.	False negative – compound was present but not reported.
F	The analyte was detected in an associated field blank (FB) or equipment blank (EB) as well as in the sample.	The analyte was detected in an associated field blank (FB) or equipment blank (EB) as well as in the sample.
F1	Field duplicate RPD was outside the control limit.	Field duplicate RPD was outside the control limit.
\$	The reviewer corrected the reported result and/or other information.	The reviewer corrected the reported result and/or other information.
?	TIC identity or reported retention time has been changed.	Not applicable.
D	The analysis was not used because another more technically sound analysis was available.	The analysis was not used because another more technically sound analysis was available.
Р	Instrument performance not compliant.	Post digestion spike recovery was outside of control limits.
DNQ	The reported result is above the method detection limit but is less than the reporting limit.	The reported result is above the method detection limit but is less than the reporting limit.
*11, *111	Other problems identified in the data are described in Section II, "Sample Management," or Section III, "Method Analyses." The number following the asterisk (*) will indicate the report section where a description of the problem can be found.	Other problems identified in the data are described in Section II, "Sample Management," or Section III, "Method Analyses." The number following the asterisk (*) will indicate the report section where a description of the problem can be found.



METHODS SM2340B — HARDNESS

M. Hilchey of MEC^X reviewed the SDG on May 21, 2019.

The sample listed in Table 1 for this analysis was validated based on the guidelines outlined in the MEC^x Data Validation Procedure for Metals (DVP-5, Rev. 2), EPA Method 200.7, Standard Methods for the Examination of Water and Wastewater 2340B and the National Functional Guidelines for Inorganic Data Review (2014).

III.1. HOLDING TIMES

The analytical holding time, six months for metals, was met.

III.2. MS TUNING AND CALIBRATION

Instrument tuning is not applicable to Method 200.7.

QAPP calibration criteria were met. A blank and three standards were used for instrument calibration of target analytes. The initial calibration r values were ≥0.995. CRQL recoveries were within the laboratory control limits of 50-150%. Initial calibration verification recoveries were within QAPP control limits of 95-105%.

III.3. QUALITY CONTROL SAMPLES

III.3.1. METHOD BLANKS

There were no target analyte detections in the method blank and calibration blanks.

III.3.2. INTERFERENCE CHECK SAMPLES:

ICP-AES ICSAB recoveries were within the control limits of 80-120% or ±2× the reporting limit, whichever is greater. The target analytes were spiked interferents; therefore, interference was not evaluated.

III.3.3. LABORATORY CONTROL SAMPLES

Laboratory control sample recoveries were within the QAPP control limits of 85-115%.

III.3.4. LABORATORY DUPLICATES:

Laboratory duplicate analyses were not performed on the sample in this SDG.

111.3.5. MATRIX SPIKE/MATRIX SPIKE DUPLICATE

MS/MSD analyses were performed on the sample in this SDG. Results were not assessed when the parent sample concentration exceeded the spike amount by 4x; therefore, MS/MSD results were not assessed for this analysis.

III.4. SERIAL DILUTION

No serial dilution analyses were performed on the sample in this SDG.

III.5. INTERNAL STANDARDS PERFORMANCE

Internal standard review is not applicable to Method 200.7.



III.6. COMPOUND QUANTIFICATION AND REPORTED DETECTION LIMITS

Calculations were verified, and the sample results reported on the sample result summary were verified against the raw data. No transcription errors or calculation errors were noted. Nondetects are valid to the MDL.

III.7. FIELD QC SAMPLES

MEC^X evaluated field QC samples, and if necessary, qualified based on method blanks and other laboratory QC results affecting the usability of the field QC data. MEC^X used the remaining detects to evaluate the associated site samples. Findings associated with field QC samples are summarized below:

11.7.1. FIELD BLANKS AND EQUIPMENT BLANKS

Field blank or equipment blank samples were not identified for this SDG.

III.7.2. FIELD DUPLICATES

There were no field duplicate samples identified for this SDG.

IV. EPA METHOD 608 – PESTICIDES AND PCBS

L. Calvin of MEC^X reviewed the SDG on May 23, 2019

The sample listed in Table 1 for this analysis was validated based on the guidelines outlined in the MEC^x Data Validation Procedure for Organochlorine Pesticides/PCBs by GC (DVP-4, Rev. 1), EPA Method 608 and the National Functional Guidelines for Superfund Organic Methods Data Review (2014).

IV.1. HOLDING TIMES

Extraction and analytical holding times were met. The sample was extracted within seven days of collection and analyzed within 40 days of extraction.

IV.2. CALIBRATION

The initial calibration %RSDs were \leq 10% or $r^2 \geq$ 0.990 on both analytical columns. With one exception, the initial calibration verification (ICV) and continuing calibration verification (CCV) %Ds were within the control limit of \leq 15%. One of five peaks in the toxaphene CCV had a %D of -19.4% with a low response. In the professional judgment of the reviewer, sample data were not affected by the single peak %D outlier.

IV.3. QUALITY CONTROL SAMPLES

IV.3.1. METHOD BLANKS

The requested target compounds were not detected in method blanks.

IV.3.2. LABORATORY CONTROL SAMPLES

LCS/LCSD recoveries and RPDs were within the respective laboratory control limits for pesticides and PCBs. Toxaphene and chlordane were not spiked into the pesticide LCS/LCSD samples.



IV.3.3. SURROGATE RECOVERY

Pesticide surrogate tetrachloro-m-xylene (TCMX) was recovered within the laboratory control limits of 10-150% in the site sample and PCB surrogate decachlorobiphenyl (DCB) was recovered within the laboratory control limits of 10-127%.

IV.3.4. MATRIX SPIKE/MATRIX SPIKE DUPLICATE

MS/MSD analyses were not performed on the sample in this SDG due to insufficient sample volume. MEC^x evaluated method accuracy and precision based on the LCS/LCSD results.

IV.4. FIELD QC SAMPLES

MEC^x evaluated field QC samples, and if necessary, qualified based on method blanks and other laboratory QC results affecting the usability of the field QC data. MEC^x used the remaining detects to evaluate the associated site samples. Findings associated with field QC samples are summarized below.

IV.4.1. FIELD BLANKS AND EQUIPMENT BLANKS

Field blank or equipment blank samples were not identified for this SDG.

IV.4.2. FIELD DUPLICATES

Field duplicate samples were not identified in this SDG.

IV.5. COMPOUND IDENTIFICATION

Compound identification was verified. Review of the sample chromatograms and retention times indicated no issues with target compound identification. The laboratory analyzed for seven Aroclors and six pesticide target compounds by Method 608. The laboratory also reported total PCBs. As the individual Aroclors are more specific, the result for total PCBs was rejected (R) as duplicate data.

IV.6. COMPOUND QUANTIFICATION AND REPORTED DETECTION LIMITS

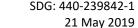
Compound quantification was verified. The reporting limits were supported by the low point of the initial calibrations and the laboratory MDLs. Pesticides and PCB Aroclors were not detected in the sample. Reported nondetects are valid to the reporting limit.

The laboratory's extraction bench sheet for pesticides indicated the sample extract was cloudy with a heavy emulsion. Notations in the sample comment section of the PCB extraction log were not decipherable.

V. EPA METHOD 525.2 — CHLORPYRIFOS AND DIAZINON

L. Calvin of MEC^x reviewed the SDG on June 5, 2019

The sample listed in Table 1 for this analysis was validated based on the guidelines outlined in the MEC^X Data Validation Procedure for Semivolatile Organics (DVP-3, Rev. 1), EPA Method 525.2 and the National Functional Guidelines for Superfund Organic Methods Data Review (2014).





V.1. HOLDING TIMES

Extraction and analytical holding times were met. The water sample was extracted within the 24-hour holding time for diazinon. The sample was analyzed within 30 days of extraction.

V.2. GC/MS TUNING AND CALIBRATION

As the analyses were acquired in SIM mode, tuning was not applicable.

Calibration criteria were met. The initial calibration average RRFs were ≥ 0.05 and %RSDs $\leq 30\%$ or $r^2 \geq 0.990$. The continuing calibration RRFs were ≥0.05 and recoveries were within the method QC limits of 70-130%.

V.3. QUALITY CONTROL SAMPLES

V.3.1. **METHOD BLANKS**

Target compounds were not detected in the method blank.

V.3.2. LABORATORY CONTROL SAMPLES

LCS recoveries were within the laboratory control limits of 37-169% for chlorpyrifos and 43-152% for diazinon.

V.3.3. Surrogate Recovery

Surrogate recoveries were within the laboratory control limits of 76-128% for 1,3-dimethyl-2nitrobenzene and 40-163% for triphenyl phosphate.

V.3.4. MATRIX SPIKE/MATRIX SPIKE DUPLICATE

MS/MSD analyses were not performed on the sample in this SDG. Method accuracy was evaluated based upon LCS results.

V.4. FIELD QC SAMPLES

MEC^x evaluated field QC samples, and if necessary, qualified based on method blanks and other laboratory QC results affecting the usability of the field QC data. MECX used the remaining detects to evaluate the associated site samples. Findings associated with field QC samples are summarized below:

V.4.1. FIELD BLANKS AND EQUIPMENT BLANKS

Field blank or equipment blank samples were not identified for this SDG.

V.4.2. FIELD DUPLICATES

Field duplicate samples were not identified in this SDG.

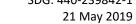
V.5. INTERNAL STANDARDS PERFORMANCE

Sample internal standard recoveries were within ±30% of the most recent CCV internal standard areas.

V.6. COMPOUND IDENTIFICATION

Compound identification was verified at Level IV. The laboratory analyzed for chlorpyrifos and diazinon by Method 525.2. The requested target compounds were not detected above the MDL in the sample.

DATA VALIDATION REPORT SDG: 440-239842-1





V.7. COMPOUND QUANTIFICATION AND REPORTED DETECTION LIMITS

Compound quantification was verified at Level IV. The reporting limits were supported by the low point of the initial calibration and the laboratory MDLs. Reported nondetects are valid to the reporting limit. The sample did not require dilution.

V.8. SYSTEM PERFORMANCE

Evaluation indicated no issues with system performance.

Validated Sample Result Forms: 4402398421

Analysis Method E525.2

Sample Name ARROYO_SIMI_20190424_GRAB Matrix Type: WS Result Type: TRG

Sample Date: 4/24/2019 7:30:00 AM Validation Level: 8

Lab Sample Name: 440-239842-1

Analyte	Fractio	on: CAS No	Result Value	RL	MDL	Result Units	Lab Qualifier	Validation Qualifier	Validation Notes
Chlorpyrifos	N	2921-88-2	ND	10	6.9	ng/L	U	U	
Diazinon	N	333-41-5	ND	10	5.2	ng/L	U	U	

Analysis Method E608

Sample Name ARROYO SIMI 20190424 GRAB Matrix Type: WS Result Type: TRG

Sample Date: 4/24/2019 7:30:00 AM Validation Level: 8

Lab Sample Name: 440-239842-1

Analyte	Fraction:	CAS No	Result Value	RL	MDL	Result Units	Lab Qualifier	Validation Qualifier	Validation Notes
4,4'-DDD	N	72-54-8	ND	0.0054	0.0043	ug/L	U	U	
4,4'-DDE	N	72-55-9	ND	0.0054	0.0032	ug/L	U	U	
4,4'-DDT	N	50-29-3	ND	0.011	0.0043	ug/L	U	U	
Aroclor-1016 (PCB-1016)	N	12674-11-2	ND	0.5	0.1	ug/L	U, D1	U	
Aroclor-1221 (PCB-1221)	N	11104-28-2	ND	0.5	0.1	ug/L	U, D1	U	
Aroclor-1232 (PCB-1232)	N	11141-16-5	ND	0.5	0.1	ug/L	U, D1	U	
Aroclor-1242 (PCB-1242)	N	53469-21-9	ND	0.5	0.1	ug/L	U, D1	U	
Aroclor-1248 (PCB-1248)	N	12672-29-6	ND	0.5	0.1	ug/L	U, D1	U	
Aroclor-1254 (PCB-1254)	N	11097-69-1	ND	0.5	0.1	ug/L	U, D1	U	
Aroclor-1260 (PCB-1260)	N	11096-82-5	ND	0.5	0.15	ug/L	U, D1	U	
Chlordane	N	57-74-9	ND	0.11	0.086	ug/L	U	U	
Dieldrin	N	60-57-1	ND	0.0054	0.0022	ug/L	U	U	
Polychlorinated biphenyls (PCBs) N	1336-36-3	ND	0.5	0.1	ug/L	U	R	D
Toxaphene	N	8001-35-2	ND	0.54	0.27	ug/L	U	U	

Analysis Method SM2340

Sample Name ARROYO SIMI 20190424 GRAB Matrix Type: WS Result Type: TRG

Sample Date: 4/24/2019 7:30:00 AM Validation Level: 8

Lab Sample Name: 440-239842-1

Analyte Fraction: CAS No Result RLMDL Result Lab Validation Validation Value Units Qualifier **Qualifier** Notes Hardness as CaCO3 Т HARDNESSCA 760 0.33 0.17 mg/L CO3

Tuesday, June 11, 2019 Page 1 of 1

TestAmerica

ANALYTICAL REPORT

Eurofins TestAmerica, Irvine 17461 Derian Ave Suite 100 Irvine, CA 92614-5817

Tel: (949)261-1022

Laboratory Job ID: 440-239842-1

Client Project/Site: Quarterly Arroyo Simi-Frontier Park

For:

Haley & Aldrich, Inc. 400 E Van Buren St. Suite 545 Phoenix, Arizona 85004

Attn: Katherine Miller

Usli Patel

Authorized for release by: 5/15/2019 4:26:14 PM

Urvashi Patel, Manager of Project Management (949)260-3269

urvashi.patel@testamericainc.com

LINKS

Review your project results through
Total Access

Have a Question?



Visit us at: www.testamericainc.com The test results in this report meet all 2003 NELAC and 2009 TNI requirements for accredited parameters, exceptions are noted in this report. This report may not be reproduced except in full, and with written approval from the laboratory. For questions please contact the Project Manager at the e-mail address or telephone number listed on this page.

This report has been electronically signed and authorized by the signatory. Electronic signature is intended to be the legally binding equivalent of a traditionally handwritten signature.

Results relate only to the items tested and the sample(s) as received by the laboratory.

1

3

4

6

g Q

9

4 4

12

13

14

Usli fatel

5/15/2019 4:26:14 PM

Manager of Project Management

Urvashi Patel

I certify under penalty of perjury that the information contained in this report and all attachments was produced in accordance with the indicated methods and laboratory standard operating procedures, except as noted, and are complete and accurate to the best of my knowledge and belief. Subcontract laboratory reports that are attached have been evaluated for completeness and quality control acceptability.

Page 2 of 28

Table of Contents

Cover Page	1
Table of Contents	3
Sample Summary	4
Case Narrative	5
Client Sample Results	6
Method Summary	
Lab Chronicle	8
QC Sample Results	9
QC Association Summary	11
Definitions/Glossary	12
Certification Summary	13
Subcontract Data	14
Chain of Custody	26
Receipt Checklists	28

10

4.0

13

14

Sample Summary

Client: Haley & Aldrich, Inc. Project/Site: Quarterly Arroyo Simi-Frontier Park

Job ID: 440-239842-1

Lab Sample ID	Client Sample ID	Matrix	Collected	Received
440-239842-1	Arroyo_Simi_20190424_Grab	Water	04/24/19 07:30	04/24/19 17:00

Case Narrative

Client: Haley & Aldrich, Inc.

Project/Site: Quarterly Arroyo Simi-Frontier Park

Job ID: 440-239842-1

Laboratory: Eurofins TestAmerica, Irvine

Narrative

Job Narrative 440-239842-1

Comments

No additional comments.

Receipt

The samples were received on 4/24/2019 5:00 PM; the samples arrived in good condition, properly preserved and, where required, on ice. The temperatures of the 2 coolers at receipt time were 4.1° C and 4.3° C.

GC Semi VOA

Method(s) 608: Insufficient sample volume was available to perform a matrix spike/matrix spike duplicate (MS/MSD) associated with preparation batch 440-543327 and analytical batch 440-543721. The laboratory control sample (LCS) was performed in duplicate to provide precision data for this batch.

No additional analytical or quality issues were noted, other than those described above or in the Definitions/Glossary page.

Metals

No analytical or quality issues were noted, other than those described in the Definitions/Glossary page.

Subcontract non-Sister

No analytical or quality issues were noted, other than those described in the Definitions/Glossary page.

Organic Prep

Method(s) 3510C, 608: Insufficient sample volume was available to perform a matrix spike/matrix spike duplicate (MS/MSD) associated with preparation batch 440-543327. Method 8081

No additional analytical or quality issues were noted, other than those described above or in the Definitions/Glossary page.

Subcontract Work

Method 608_LL-PCB- Lancaster Labs: This method was subcontracted to Eurofins Lancaster Laboratories Env LLC. The subcontract laboratory certification is different from that of the facility issuing the final report.

Method Weck-525.2-Diazinon and Chlorpyrifos: This method was subcontracted to Weck Laboratories, Inc.. The subcontract laboratory certification is different from that of the facility issuing the final report.

2

Job ID: 440-239842-1

4

5

6

7

8

9

11

16

14

Client Sample Results

Client: Haley & Aldrich, Inc. Job ID: 440-239842-1

Project/Site: Quarterly Arroyo Simi-Frontier Park

Client Sample ID: Arroyo_Simi_20190424_Grab

Lab Sample ID: 440-239842-1 **Matrix: Water**

Date Collected: 04/24/19 07:30 Date Received: 04/24/19 17:00

Analyte	Result Q	Qualifier	RL	MDL	Unit	D	Prepared	Analyzed	Dil Fac
Chlordane (technical)	ND		0.11	0.086	ug/L		04/30/19 05:57	05/01/19 18:15	1
Dieldrin	ND		0.0054	0.0022	ug/L		04/30/19 05:57	05/01/19 18:15	1
Toxaphene	ND		0.54	0.27	ug/L		04/30/19 05:57	05/01/19 18:15	1
4,4'-DDD	ND		0.0054	0.0043	ug/L		04/30/19 05:57	05/01/19 18:15	1
4,4'-DDE	ND		0.0054	0.0032	ug/L		04/30/19 05:57	05/01/19 18:15	1
4,4'-DDT	ND		0.011	0.0043	ug/L		04/30/19 05:57	05/01/19 18:15	1
Surrogate	%Recovery Q	Qualifier	Limits				Prepared	Analyzed	Dil Fac
Tetrachloro-m-xylene	41		10 - 150				04/30/19 05:57	05/01/19 18:15	

Method: SM 2340B - Total Ha	ardness (as CaCO3) by ca	Iculation -	Total Recovera	ble			
Analyte	Result Qualifier	RL	MDL Unit	D	Prepared	Analyzed	Dil Fac
Hardness, as CaCO3	760	0.33	0.17 mg/L			05/03/19 17:45	1

Analyte	Result	Qualifier	RL	MDL	Unit	D	Prepared	Analyzed	Dil Fac
Chlorpyrifos	ND		10	6.9	ng/l		04/24/19 14:38	05/14/19 11:48	1
Diazinon	ND		10	5.2	ng/l		04/24/19 14:38	05/14/19 11:48	1
Surrogate	%Recovery	Qualifier	Limits				Prepared	Analyzed	Dil Fac
1,3-Dimethyl-2-nitrobenzene	120		76 - 128				04/24/19 14:38	05/14/19 11:48	1
Triphenyl phosphate	112		40 - 163				04/24/19 14:38	05/14/19 11:48	1

5/15/2019

Method Summary

Client: Haley & Aldrich, Inc.

Project/Site: Quarterly Arroyo Simi-Frontier Park

Method **Method Description** Protocol Laboratory 40CFR136A TAL IRV 608 Organochlorine Pesticides in Water SM 2340B Total Hardness (as CaCO3) by calculation SM TAL IRV SC0103 Subcontract 608 LL-PCB- Lancaster Labs None Subcontract Weck-525.2-Diazinon and Chlorpyrifos None Weck Lab 608 Liquid-Liquid Extraction (Separatory Funnel) 40CFR136A TAL IRV

Protocol References:

40CFR136A = "Methods for Organic Chemical Analysis of Municipal Industrial Wastewater", 40CFR, Part 136, Appendix A, October 26, 1984 and subsequent revisions.

None = None

SM = "Standard Methods For The Examination Of Water And Wastewater"

Laboratory References:

SC0103 = Eurofins Lancaster Laboratories Env LLC, 2425 New Holland Pike, Lancaster, PA 17601, TEL (717)656-2300 TAL IRV = Eurofins TestAmerica, Irvine, 17461 Derian Ave, Suite 100, Irvine, CA 92614-5817, TEL (949)261-1022 Weck Lab = Weck Laboratories, Inc., 14859 East Clark Avenue, City of Industry, CA 917451396

Job ID: 440-239842-1

4

6

ŏ

46

1 1

4 1

Lab Chronicle

Client: Haley & Aldrich, Inc.

Job ID: 440-239842-1

Project/Site: Quarterly Arroyo Simi-Frontier Park

Client Sample ID: Arroyo_Simi_20190424_Grab Lab Sample ID: 440-239842-1

Date Collected: 04/24/19 07:30 Matrix: Water Date Received: 04/24/19 17:00

	Batch	Batch		Dil	Initial	Final	Batch	Prepared		
Prep Type	Type	Method	Run	Factor	Amount	Amount	Number	or Analyzed	Analyst	Lab
Total/NA	Prep	608			930 mL	2 mL	543327	04/30/19 05:57	L1H	TAL IRV
Total/NA	Analysis	608		1			543721	05/01/19 18:15	D1D	TAL IRV
Total Recoverable	Analysis	SM 2340B		1			541884	05/03/19 17:45	P1R	TAL IRV
Total/NA	Prep	EPA 525.2/SPE		1			W9D1502 P	04/24/19 14:38		Weck Lab
Total/NA	Analysis	Weck-525.2-Diazi non and Chlorpyrifos		1			W9D1502	05/14/19 11:48	EFC	Weck Lab

Laboratory References:

SC0103 = Eurofins Lancaster Laboratories Env LLC, 2425 New Holland Pike, Lancaster, PA 17601, TEL (717)656-2300 TAL IRV = Eurofins TestAmerica, Irvine, 17461 Derian Ave, Suite 100, Irvine, CA 92614-5817, TEL (949)261-1022 Weck Lab = Weck Laboratories, Inc., 14859 East Clark Avenue, City of Industry, CA 917451396

3

4

6

R

9

11

12

4

Client: Haley & Aldrich, Inc.

Project/Site: Quarterly Arroyo Simi-Frontier Park

Job ID: 440-239842-1

Method: 608 - Organochlorine Pesticides in Water

Lab Sample ID: MB 440-543327/1-A

Matrix: Water

Analysis Batch: 543721

Client Sample ID: Method Blank

Prep Type: Total/NA

Prep Batch: 543327

	MB	MB							
Analyte	Result	Qualifier	RL	MDL	Unit	D	Prepared	Analyzed	Dil Fac
Chlordane (technical)	ND		0.10	0.080	ug/L		04/30/19 05:57	05/01/19 15:49	1
Dieldrin	ND		0.0050	0.0020	ug/L		04/30/19 05:57	05/01/19 15:49	1
Toxaphene	ND		0.50	0.25	ug/L		04/30/19 05:57	05/01/19 15:49	1
4,4'-DDD	ND		0.0050	0.0040	ug/L		04/30/19 05:57	05/01/19 15:49	1
4,4'-DDE	ND		0.0050	0.0030	ug/L		04/30/19 05:57	05/01/19 15:49	1
4,4'-DDT	ND		0.010	0.0040	ug/L		04/30/19 05:57	05/01/19 15:49	1
	MR	MR							

Surrogate %Recovery Qualifier Limits Prepared Analyzed Dil Fac 10 - 150 04/30/19 05:57 05/01/19 15:49 Tetrachloro-m-xylene 38

Lab Sample ID: LCS 440-543327/2-A

Matrix: Water

Analysis Batch: 543721

Client Sample ID: Lab Control Sample

Prep Type: Total/NA **Prep Batch: 543327**

%Rec.

Spike LCS LCS Analyte Added Result Qualifier %Rec Limits Unit D Dieldrin 0.250 62 36 - 146 0.154 ug/L 4,4'-DDD 0.250 0.177 ug/L 71 31 - 141 4,4'-DDE 0.250 0.158 30 - 145 ug/L 63 4,4'-DDT 0.250 0.157 ug/L 63 25 - 150

Spike

Added

0.250

0.250

0.250

0.250

LCSD LCSD

0.156

0.164

0.147

0.157

Result Qualifier

Unit

ug/L

ug/L

ug/L

ug/L

D

LCS LCS

Surrogate %Recovery Qualifier Limits Tetrachloro-m-xylene 42 10 - 150

Lab Sample ID: LCSD 440-543327/3-A

Matrix: Water

Analyte

Dieldrin

4,4'-DDD

4,4'-DDE

4,4'-DDT

Analysis Batch: 543721

Client Sample ID: Lab Control Sample Dup

59

63

Prep Type: Total/NA Prep Batch: 543327

%Rec. **RPD** %Rec Limits RPD Limit 36 - 146 35 62 66 31 - 141 35 8

35

35

LCSD LCSD

Surrogate %Recovery Qualifier Limits Tetrachloro-m-xylene 10 - 150 41

Method: Weck-525.2-Diazinon and Chlorpyrifos - General Subcontract Method

Lab Sample ID: W9D1502-BLK1

Matrix: Water

Analysis Batch: W9D1502

Client Sample ID: Method Blank Prep Type: Total/NA

30 - 145

25 - 150

Prep Batch: W9D1502 P

,	Blank	Blank							_
Analyte	Result	Qualifier	RL	MDL	Unit	D	Prepared	Analyzed	Dil Fac
Chlorpyrifos	ND		10	6.9	ng/l		04/24/19 14:38	05/14/19 06:18	1
Diazinon	ND		10	5.2	ng/l		04/24/19 14:38	05/14/19 06:18	1

Page 9 of 28

Eurofins TestAmerica, Irvine

5/15/2019

Client: Haley & Aldrich, Inc. Job ID: 440-239842-1

Project/Site: Quarterly Arroyo Simi-Frontier Park

Method: Weck-525.2-Diazinon and Chlorpyrifos - General Subcontract Method (Continued)

Blank Blank

Lab Sample ID: W9D1502-BLK1

Matrix: Water

Analysis Batch: W9D1502

Client Sample ID: Method Blank

Prep Type: Total/NA Prep Batch: W9D1502_P

%Recovery Qualifier Limits Prepared Dil Fac Surrogate Analyzed 1,3-Dimethyl-2-nitrobenzene 103 76 - 128 04/24/19 14:38 05/14/19 06:18 04/24/19 14:38 05/14/19 06:18 Triphenyl phosphate 136 40 - 163

Lab Sample ID: W9D1502-BS1

Matrix: Water

Analysis Batch: W9D1502

Client Sample ID: Lab Control Sample Prep Type: Total/NA

Prep Batch: W9D1502_P

Spike LCS LCS %Rec. Added Limits Analyte Result Qualifier Unit D %Rec Chlorpyrifos 50.0 37 - 169 57.9 ng/l 116 Diazinon 50.0 7.92 BS-03 J 16 43 - 152ng/l

LCS LCS Surrogate %Recovery Qualifier Limits 1,3-Dimethyl-2-nitrobenzene 106 76 - 128 Triphenyl phosphate 129 40 - 163

Lab Sample ID: W9D1502-MS1

Matrix: Water

Analysis Batch: W9D1502

Client Sample ID: Arroyo_Simi_20190424_Grab MS

Prep Type: Total/NA

Prep Batch: W9D1502 P

Sample Sample Spike Matrix Spike Matrix Spike %Rec. Result Qualifier Added Result Qualifier D %Rec Limits Analyte Unit 37 - 168 ND 50.0 72.3 Chlorpyrifos ng/l 145 ND 50.0 49.6 Diazinon ng/l 99 36 - 153

Matrix Spike Matrix Spike %Recovery Qualifier Limits Surrogate 76 - 128 1,3-Dimethyl-2-nitrobenzene 110 Triphenyl phosphate 135 40 - 163

Lab Sample ID: W9D1502-MSD1

Matrix: Water

Analysis Batch: W9D1502

Client Sample ID: Arroyo Simi 20190424 Grab MSD

Prep Type: Total/NA

Prep Batch: W9D1502 P **RPD**

Sample Sample Spike ix Spike Dup Matrix Spike D %Rec. Result Qualifier Added Result Qualifier Limits **RPD** Analyte D %Rec Limit Chlorpyrifos ND 50.0 62 9 ng/l 126 37 - 168 14 30 Diazinon ND 50.0 42.0 ng/l 84 36 - 153 17 30

latrix Spike Dup Matrix Spike Du

Surrogate	%Recovery	Qualifier	Limits
1,3-Dimethyl-2-nitrobenzene	111		76 - 128
Triphenyl phosphate	136		40 - 163

Eurofins TestAmerica, Irvine

QC Association Summary

Client: Haley & Aldrich, Inc.

Project/Site: Quarterly Arroyo Simi-Frontier Park

GC Semi VOA

Prep Batch: 543327

Lab	Sample ID	Client Sample ID	Prep Type	Matrix	Method	Prep Batch
440-	239842-1	Arroyo_Simi_20190424_Grab	Total/NA	Water	608	
MB 4	440-543327/1-A	Method Blank	Total/NA	Water	608	
LCS	440-543327/2-A	Lab Control Sample	Total/NA	Water	608	
LCS	D 440-543327/3-A	Lab Control Sample Dup	Total/NA	Water	608	

Analysis Batch: 543721

Lab Sample ID	Client Sample ID	Prep Type	Matrix	Method	Prep Batch
440-239842-1	Arroyo_Simi_20190424_Grab	Total/NA	Water	608	543327
MB 440-543327/1-A	Method Blank	Total/NA	Water	608	543327
LCS 440-543327/2-A	Lab Control Sample	Total/NA	Water	608	543327
LCSD 440-543327/3-A	Lab Control Sample Dup	Total/NA	Water	608	543327

Metals

Analysis Batch: 541884

Lab Sample ID	Client Sample ID	Prep Type	Matrix	Method	Prep Batch
440-239842-1	Arroyo_Simi_20190424_Grab	Total Recoverable	Water	SM 2340B	

Subcontract

Analysis Batch: W9D1502

Lab Sample ID	Client Sample ID	Prep Type	Matrix	Method	Prep Batch
440-239842-1	Arroyo_Simi_20190424_Grab	Total/NA	Water	Weck-525.2-Dia	W9D1502_P
W9D1502-BLK1	Method Blank	Total/NA	Water	Chlorpyrifos Weck-525.2-Dia zinon and	W9D1502_P
W9D1502-BS1	Lab Control Sample	Total/NA	Water	Chlorpyrifos Weck-525.2-Dia zinon and Chlorpyrifos	W9D1502_P
W9D1502-MS1	Arroyo_Simi_20190424_Grab MS	Total/NA	Water	Weck-525.2-Dia zinon and Chlorpyrifos	W9D1502_P
W9D1502-MSD1	Arroyo_Simi_20190424_Grab MSD	Total/NA	Water	Weck-525.2-Dia zinon and Chlorpyrifos	W9D1502_P

Prep Batch: W9D1502_P

Lab Sample ID	Client Sample ID	Prep Type	Matrix	Method	Prep Batch
440-239842-1	Arroyo_Simi_20190424_Grab	Total/NA	Water	EPA 525.2/SPE	
W9D1502-BLK1	Method Blank	Total/NA	Water	EPA 525.2/SPE	
W9D1502-BS1	Lab Control Sample	Total/NA	Water	EPA 525.2/SPE	
W9D1502-MS1	Arroyo_Simi_20190424_Grab MS	Total/NA	Water	EPA 525.2/SPE	
W9D1502-MSD1	Arroyo_Simi_20190424_Grab MSD	Total/NA	Water	EPA 525.2/SPE	

Eurofins TestAmerica, Irvine

Job ID: 440-239842-1

Definitions/Glossary

Client: Haley & Aldrich, Inc. Job ID: 440-239842-1

Project/Site: Quarterly Arroyo Simi-Frontier Park

Qualifiers

Subcontract

Qualifier **Qualifier Description**

BS-03 The recovery of this analyte in the BS/LCS was outside the control limits. The sample result was accepted based on another acceptable

BS/LCS and/or MS and MSD that meet BS criteria.

Estimated conc. detected <MRL and >MDL.

Glossary

Abbreviation	These commonly used abbreviations may or may not be present in this report.
--------------	---

Listed under the "D" column to designate that the result is reported on a dry weight basis

%R Percent Recovery Contains Free Liquid **CFL** CNF Contains No Free Liquid

DER Duplicate Error Ratio (normalized absolute difference)

Dil Fac **Dilution Factor**

DL Detection Limit (DoD/DOE)

DL, RA, RE, IN Indicates a Dilution, Re-analysis, Re-extraction, or additional Initial metals/anion analysis of the sample

Decision Level Concentration (Radiochemistry) DLC

EDL Estimated Detection Limit (Dioxin) LOD Limit of Detection (DoD/DOE) LOQ Limit of Quantitation (DoD/DOE)

MDA Minimum Detectable Activity (Radiochemistry) MDC Minimum Detectable Concentration (Radiochemistry)

MDL Method Detection Limit MLMinimum Level (Dioxin)

NC Not Calculated

Not Detected at the reporting limit (or MDL or EDL if shown) ND

PQL Practical Quantitation Limit

QC **Quality Control**

RER Relative Error Ratio (Radiochemistry)

Reporting Limit or Requested Limit (Radiochemistry) RL

RPD Relative Percent Difference, a measure of the relative difference between two points

TEF Toxicity Equivalent Factor (Dioxin) Toxicity Equivalent Quotient (Dioxin) **TEQ**

Accreditation/Certification Summary

Client: Haley & Aldrich, Inc.

Job ID: 440-239842-1

Project/Site: Quarterly Arroyo Simi-Frontier Park

Laboratory: Eurofins TestAmerica, Irvine

The accreditations/certifications listed below are applicable to this report.

Authority	Program	EPA Region	Identification Number	Expiration Date
California	State Program	9	CA ELAP 2706	06-30-19

3

4

5

7

10

111

13

14



Lancaster Laboratories Environmental







3426 New Holland Piles, Lancaster, PA 17601 × 717 466-2000 × Fax; 717-466-6766 × www.EurofinsUS.com/Lanci.abeliny

ANALYSIS REPORT

Prepared by:

Eurofins Lancaster Laboratories Environmental 2425 New Holland Pike Lancaster, PA 17601 Prepared for:

Test America 17461 Derian Ave Suite #100 Irvine CA 92614

Report Date: May 03, 2019 11:27

Project: Boeing NPDES SSFL Outfalls

Account #: 41440 Group Number: 2040776 SDG: SSF13 PO Number: 440239842

PO Number: 440239842 State of Sample Origin: CA

Electronic Copy To Test America

Attn: Urvashi Patel

Respectfully Submitted,

Kay Morus

(717) 556-7364

To view our laboratory's current scopes of accreditation please go to https://www.eurofinsus.com/environment-testing/laboratories-environmental/certifications-and-accreditations-eurofins-lancaster-laboratories-environmental/. Historical copies may be requested through your project manager.











3426 New Holland Pile, Lancavier, PA 17001 + 717-656-2000 + Fax; 717-606-6766 + www.EurofineUS-com/LancLabeEnv

SAMPLE INFORMATION

Client Sample Description	Sample Collection	ELLE#
	Date/Time	
Arroyo_Simi_20190421_Grab (440-239842-1) Water	04/24/2019 07:30	1042910

The specific methodologies used in obtaining the enclosed analytical results are indicated on the Laboratory Sample Analysis Record.

_

7

9

4 4

12

4

Sample Description: Arroyo_Simi_20190421_Grab (440-239842-1) Water

Boeing NPDES SSFL outfalls

Boeing NPDES SSFL Outfalls

Test America

ELLE Sample #: WW 1042910 **ELLE Group #:**

2040776

Matrix: Water

Submittal Date/Time: Collection Date/Time: SDG#:

Project Name:

04/26/2019 10:15 04/24/2019 07:30 SSF13-01

CAT No.	Analysis Name	CAS Number	Result	Method Detection Limit*	Limit of Quantitation	Dilution Factor
PCBs	EPA	608	ug/l	ug/l	ug/l	
06030	PCB-1016	12674-11-2	N.D. D1	0.10	0.50	1
06030	PCB-1221	11104-28-2	N.D. D1	0.10	0.50	1
06030	PCB-1232	11141-16-5	N.D. D1	0.10	0.50	1
06030	PCB-1242	53469-21-9	N.D. D1	0.10	0.50	1
06030	PCB-1248	12672-29-6	N.D. D1	0.10	0.50	1
06030	PCB-1254	11097-69-1	N.D. D1	0.10	0.50	1
06030	PCB-1260	11096-82-5	N.D. D1	0.15	0.50	1
06030	Total PCBs	1336-36-3	N.D.	0.10	0.50	1

Sample Comments

CA ELAP Lab Certification No. 2792

Laboratory Sample Analysis Record							
CAT No.	Analysis Name	Method	Trial#	Batch#	Analysis Date and Time	Analyst	Dilution Factor
06030	PCBs in Water by 608	EPA 608	1	191200030A	05/01/2019 18:49	Kirby B Turner	1
11960	Method 608 PCB Water Ext.	EPA 608	1	191200030A	05/01/2019 09:00	David S Schrum	1

5/15/2019

^{*=}This limit was used in the evaluation of the final result

3425 New Holland Pike, Lancaster, PA 17601 • 717-656-2300 • Fax: 717-656-6766 • www.EurofineUtic.com/LancLabelliny

Quality Control Summary

Client Name: Test America Group Number: 2040776 Reported: 05/03/2019 11:27

Matrix QC may not be reported if insufficient sample or site-specific QC samples were not submitted. In these situations, to demonstrate precision and accuracy at a batch level, a LCS/LCSD was performed, unless otherwise specified in the method.

All Inorganic Initial Calibration and Continuing Calibration Blanks met acceptable method criteria unless otherwise noted on the Analysis Report.

Method Blank

Analysis Name	Result	MDL**	LOQ
	ug/l	ug/l	ug/l
Batch number: 191200030A	Sample num	ber(s): 1042910	
PCB-1016	N.D.	0.10	0.50
PCB-1221	N.D.	0.10	0.50
PCB-1232	N.D.	0.10	0.50
PCB-1242	N.D.	0.10	0.50
PCB-1248	N.D.	0.10	0.50
PCB-1254	N.D.	0.10	0.50
PCB-1260	N.D.	0.15	0.50
Total PCBs	N.D.	0.10	0.50

LCS/LCSD

Analysis Name	LCS Spike Added ug/l	LCS Conc ug/l	LCSD Spike Added ug/l	LCSD Conc ug/l	LCS %REC	LCSD %REC	LCS/LCSD Limits	RPD	RPD Max
Batch number: 191200030A	Sample number(s): 1042910							
PCB-1016	5.02	4.34	5.02	4.13	87	82	60-117	5	30
PCB-1260	5.05	4.65	5.05	4.44	92	88	57-134	4	30

Surrogate Quality Control

Surrogate recoveries which are outside of the QC window are confirmed unless attributed to dilution or otherwise noted on the Analysis Report.

Analysis Name: PCBs in Water by 608

Batch number: 191200030A

	Tetrachloro-m-xylene-D1	Decachlorobiphenyl-D1	Tetrachloro-m-xylene-D2	Decachlorobiphenyl-D2
1042910	70	69	68	68
Blank	61	66	58	64
LCS	69	68	68	67
LCSD	58	76	54	76
Limits:	18-115	10-127	18-115	10-127

*- Outside of specification

**-This limit was used in the evaluation of the final result for the blank

(1) The result for one or both determinations was less than five times the LOQ.

(2) The unspiked result was more than four times the spike added.

PB389 7 8 28

A

6

7

10

45

13

1 4

5/15/2019



Analysis Report

3425 New Holland Pike, Lancaster, PA 17601 • 717-656-2000 • Fax: 717-656-6766 • www.flundinstrik.com/LancLabeliny

Quality Control Summary

Client Name: Test America Group Number: 2040776 Reported: 05/03/2019 11:27 2

3

4

5

7

9

10

12

13

14

^{*-} Outside of specification

^{**-}This limit was used in the evaluation of the final result for the blank

⁽¹⁾ The result for one or both determinations was less than five times the LOQ.

⁽²⁾ The unspiked result was more than four times the spike added.

17461 Derian Ave Suite 100

Irvine, CA 92814-5817

A-41440 G-2040776 S-1042410 Chain of Custody Record

de eurofins

Environment Testing TestAmerica

Phone (949) 261-1022 Fax (949) 260-3297																				
Client Information (Sub Contract Lab)	Sampler:			Lab Pi Patel	M: I, Urva	ashi						Carri	er Traci	dng No	o(s);			COC No: 440-137645.1	· · · · · · · · · · · · · · · · · · ·	
Client Contact: Shipping/Receiving	Phono:			E-Mail urvas		tel@te	estam	erical	пс.с	om			of Orig fornia	in:				Page: Page 1 of 1		
Company: Eurofins Lancaster Laboratories Env LLC						ditations Progr				le):								Job#: 440-239842-1		
Address: 2425 New Holland Pike, .	Due Date Request 5/6/2019	ed;							Ana	alysis	Re	ques	ted					Preservation Cod		
City: Lancaster	TAT Requested (d.	ays):				7				T								A - HCL B - NaOH C - Zn Acetate	M - Hexane N - None O - AsNaO2	
State, Zlp: PA, 17601						12												D - Nitric Acid E - NaHSO4	P - Na2O4S Q - Na2SO3	
Phone: 717-656-2300(Tel)	PO #:	······································	····			7,608												F - MeOH G - Amchlor H - Ascorbic Acid	R - Na2S2O3 S - H2SO4 Y - TSP Dodeo	einurbraio
Email:	WO#;				ž 5 g	r Labs											9	I - Ice J - DI Water	U - Acetone V - MCAA	unyordus
Project Name: Boeing NPDES SSFL outfalls	Project#: 44009879				es or	ncaste		İ									faine	K-EDTA L-EDA	W - pH 4-5 Z - other (spec	ify)
Site:	SSOW#:				Samp	29-F2											ofcor	Other;		
Sample Identification - Client ID (Lab ID)	Sample Date	Sample Tíme	Type (w.		Field Filtered Perform MSR	SUB (608_LL-PI Lancaster Labs											Total Number	Special Ins	tructions/N	ote:
		><	Preservatio		XX												X	(2) (1) (1) (1) (1) (1) (1) (1) (1) (1) (1		470000000
Arroyo_Simi_20190424_Grab (440-239842-1)	4/24/19	07:30 Pacific		Water		×					_			1			3			
					-		\dashv		-		-		-	_		ऻ				
					+		-		-	+	-			\dashv		╬				
					╁	+	+	-	-	-	-			+		-				
					╁	H	1				\dagger			+		+				
				1			7		+	1	+			-		-				
					_					1-				1	1	1				
																			J.W.—J.W.U.L.	
Note: Since laboratory accreditations are subject to change, TestAmerica Labora currently maintain accreditation in the State of Origin listed above for analysis/les Laboratories, inc. attention immediately. If all requested accreditations are curre	ts/matrix being analy	zed, the samp	les must be shipp	ed back to it	ie Test	tAmerica	a labor	atory o	r othe	ส โทรโซย	ctions 1	s. Thi will be	s sampi provide	e shipi d. Any	ment is r chanç	forwar jes to a	ded u	inder chain-of-custody ditation status should a	. If the laborato te brought to Te	ry does not stAmerica
Possible Hazard Identification					Sa	mple	Disp	osal (A fe	e maj	be a	sses	sed if	sam	ples a	re re	tain	ed longer than 1	month)	
Unconfirmed								To Cli		·	elektrockrowerz	Section of the section of	al By	Lab	· · · ·	إلىنا	rchi	ve For	Months	<u> </u>
Deliverable Requested: i, II, III, IV, Other (specify)	Primary Delivers	ible Rank: 2			Sp	ecial I	nstru	ctions	/QC	Requi	reme	nts:								
Empty Kit Relinquished/by:		Date:			Time:								Method	of Shi	oment:					
Relinquished by:	Date/Time: // 9	15	40 Cor	npany! A770)	/	Rocei	ved by	-						Da	n:lTiete	e:			Company	
Relinquished by:	Date/Time:		Cor	npany		Recei	ved by	-						D:	le/Ilm	o:			Company	
Relinquished by:	Date/Fime:		Cor	npany		Recel	ved by		ز	N	<u> </u>	1		Ďε	ite/Tim	12	ŵ/	19 1015	Company E/IE	
Custody Seals Intact: Custody Seal No.: Δ Yes Δ No	uniters.		<u> </u>			Coole	(Temp	erature	(s) °(Cand O	ther R	emark	š: /.	8		/	7			

Lancaster Laboratories Environmental

Sample Administration Receipt Documentation Log

Doc Log ID:

247389

Group Number(s): <

040776

Delivery and Receipt Information

Delivery Method:

Fed Ex

Arrival Timestamp:

04/26/2019 10:15

Number of Packages:

Client: Test America

1

Number of Projects:

1

Arrival Condition Summary

Shipping Container Sealed:

Yes

Sample IDs on COC match Containers:

Yes

Custody Seal Present:

Yes

Sample Date/Times match COC:

Yes N/A

Custody Seal Intact:

Yes

Samples Chilled:

Yes

Total Trip Blank Qty:

0

Paperwork Enclosed:

Yes

Air Quality Samples Present:

VOA Vial Headspace ≥ 6mm:

No

Samples Intact:

Yes

Missing Samples:

No

Extra Samples:

Nο

Discrepancy in Container Qty on COC:

No

Unpacked by Nicole Reiff (25684) at 13:12 on 04/26/2019

Samples Chilled Details

Thermometer Types:

DT = Digital (Temp. Bottle)

IR = Infrared (Surface Temp)

All Temperatures in °C.

Cooler # Thermometer ID

32170023

Corrected Temp 1.8

Therm. Type

ice Present? ice Type

Ice Container

Elevated Temp?

1

IR

Wet

Υ

Loose

N

ppb

basis

Dry weight

parts per billion

as-received basis.

Lancaster Laboratories Environmental

Dalau Minimum Oventitation Lavel

Explanation of Symbols and Abbreviations

The following defines common symbols and abbreviations used in reporting technical data:

BMQL	Below Minimum Quantitation Level	mL	milliliter(s)
С	degrees Celsius	MPN	Most Probable Number
cfu	colony forming units	N.D.	non-detect
CP Units	cobalt-chloroplatinate units	ng	nanogram(s)
F	degrees Fahrenheit	NTU	nephelometric turbidity units
g	gram(s)	pg/L	picogram/liter
IU	International Units	RL	Reporting Limit
kg	kilogram(s)	TNTC	Too Numerous To Count
L	liter(s)	μg	microgram(s)
lb.	pound(s)	μL	microliter(s)
m3	cubic meter(s)	umhos/cm	micromhos/cm
meq	milliequivalents	MCL	Maximum Contamination Limit
mg	milligram(s)		
<	less than		
>	greater than		
ppm		• .	kilogram (mg/kg) or one gram per million grams. For grams per liter (mg/l), because one liter of water has a weig

Analytical test results meet all requirements of the associated regulatory program (i.e., NELAC (TNI), DoD, and ISO 17025) unless otherwise noted under the individual analysis.

very close to a kilogram. For gases or vapors, one ppm is equivalent to one microliter per liter of gas.

Results printed under this heading have been adjusted for moisture content. This increases the analyte weight

concentration to approximate the value present in a similar sample without moisture. All other results are reported on an

Measurement uncertainty values, as applicable, are available upon request.

Tests results relate only to the sample tested. Clients should be aware that a critical step in a chemical or microbiological analysis is the collection of the sample. Unless the sample analyzed is truly representative of the bulk of material involved, the test results will be meaningless. If you have questions regarding the proper techniques of collecting samples, please contact us. We cannot be held responsible for sample integrity, however, unless sampling has been performed by a member of our staff.

This report shall not be reproduced except in full, without the written approval of the laboratory.

Times are local to the area of activity. Parameters listed in the 40 CFR Part 136 Table II as "analyze immediately" are not performed within 15 minutes.

WARRANTY AND LIMITS OF LIABILITY - In accepting analytical work, we warrant the accuracy of test results for the sample as submitted. THE FOREGOING EXPRESS WARRANTY IS EXCLUSIVE AND IS GIVEN IN LIEU OF ALL OTHER WARRANTIES, EXPRESSED OR IMPLIED. WE DISCLAIM ANY OTHER WARRANTIES, EXPRESSED OR IMPLIED, INCLUDING A WARRANTY OF FITNESS FOR PARTICULAR PURPOSE AND WARRANTY OF MERCHANTABILITY. IN NO EVENT SHALL EUROFINS LANCASTER LABORATORIES ENVIRONMENTAL, LLC BE LIABLE FOR INDIRECT, SPECIAL, CONSEQUENTIAL, OR INCIDENTAL DAMAGES INCLUDING, BUT NOT LIMITED TO, DAMAGES FOR LOSS OF PROFIT OR GOODWILL REGARDLESS OF (A) THE NEGLIGENCE (EITHER SOLE OR CONCURRENT) OF EUROFINS LANCASTER LABORATORIES ENVIRONMENTAL AND (B) WHETHER EUROFINS LANCASTER LABORATORIES ENVIRONMENTAL HAS BEEN INFORMED OF THE POSSIBILITY OF SUCH DAMAGES. We accept no legal responsibility for the purposes for which the client uses the test results. No purchase order or other order for work shall be accepted by Eurofins Lancaster Laboratories Environmental which includes any conditions that vary from the Standard Terms and Conditions, and Eurofins Lancaster Laboratories Environmental hereby objects to any conflicting terms contained in any acceptance or order submitted by client.



Data Qualifiers

Qualifier	Definition
С	Result confirmed by reanalysis
D1	Indicates for dual column analyses that the result is reported from column 1
D2	Indicates for dual column analyses that the result is reported from column 2
E	Concentration exceeds the calibration range
K1	Initial Calibration Blank is above the QC limit and the sample result is ND
K2	Continuing Calibration Blank is above the QC limit and the sample result is ND
K3	Initial Calibration Verification is above the QC limit and the sample result is ND
K4	Continuing Calibration Verification is above the QC limit and the sample result is ND
J (or G, I, X)	Estimated value >= the Method Detection Limit (MDL or DL) and < the Limit of Quantitation (LOQ or RL)
Р	Concentration difference between the primary and confirmation column >40%. The lower result is reported.
P^	Concentration difference between the primary and confirmation column > 40%. The higher result is reported.
U	Analyte was not detected at the value indicated
V	Concentration difference between the primary and confirmation column >100%. The reporting limit is raised
	due to this disparity and evident interference.
W	The dissolved oxygen uptake for the unseeded blank is greater than 0.20 mg/L.
Z	Laboratory Defined - see analysis report

PB96226f28

Additional Organic and Inorganic CLP qualifiers may be used with Form 1 reports as defined by the CLP methods. Qualifiers specific to Dioxin/Furans and PCB Congeners are detailed on the individual Analysis Report.

5/15/2019



Certificate of Analysis

FINAL REPORT

Work Orders: 9D24059

Project: [none]

5/14/2019 **Report Date:**

4/24/2019 **Received Date:**

1 workday **Turnaround Time:**

> (949) 261-1022 **Phones:**

> > (949) 260-3297 Fax:

P.O. #:

Billing Code:

Attn: Patty Mata

Client: TestAmerica - Irvine CA 17461 Derian Ave, Suite 100

Irvine, CA 92614

Dear Patty Mata,

Enclosed are the results of analyses for samples received 4/24/19 with the Chain-of-Custody document. The samples were received in good condition, at 2.9 °C and on ice. All analyses met the method criteria except as noted in the case narrative or in the report with data qualifiers.

Sample Results

Sample:	Arroyo_Simi_20190424_Grab							Sampled: 04/24/19 7:3	0 by Client
	9D24059-01 (Water)								
Analyte			Result	MDL	MRL	Units	Dil	Analyzed	Qualifier
Method: EPA	A 525.2M	Batch ID: W9D1502	Instr: GCMS13		Prepared: 0	4/24/19 14:38		Analyst: EFC	
Chlorpyrifo	os		ND	6.9	10	ng/l	1	05/14/19 11:48	
Diazinon			ND	5.2	10	ng/l	1	05/14/19 11:48	
Surrogate(s)									
1,3-Dimetl	hyl-2-nitrobenzene		120%		76-128	Conc: 60	01	05/14/19 11:48	
Triphenyl I	phosphate		112%		40-163	Conc: 5	62	05/14/19 11:48	

9D24059 Page 1 of 3 14859 Clark Avenue, City of Industry CA, 91745 | Phone: (626) 336-2139 | Fax: (626) 336-2634



Certificate of Analysis

1	Quality	Control	Results
	Quality	COLLIGO	11634113

					Spike	Source		%REC		RPD	
Analyte	Result	MDL	MRL	Units	Level	Result	%REC	Limits	RPD	Limit	Qualifie
Blank (W9D1502-BLK1)				P	repared: 04/24/	19 Analyzed: (05/14/19				
Chlorpyrifos	ND	6.9	10	ng/l							
Diazinon	2	5.2	10	ng/l							
Surrogate(s) 1,3-Dimethyl-2-nitrobenzene	513			ng/l	500		103	76-128			
Triphenyl phosphate	679			ng/l	500		136	40-163			
LCS (W9D1502-BS1)				P	repared: 04/24/	19 Analyzed: (05/14/19				
Chlorpyrifos	57.9	6.9	10	ng/l	50.0		116	37-169			
Diazinon		5.2	10	ng/l	50.0		16	43-152			BS-03,
Surrogate(s) 1,3-Dimethyl-2-nitrobenzene	530			ng/l	500		106	76-128			
Triphenyl phosphate	647			ng/l	500		129	40-163			
Matrix Spike (W9D1502-MS1)	Source	: 9D24059-0)1	P	repared: 04/24/	19 Analyzed: (05/14/19				
Chlorpyrifos	72.3	6.9	10	ng/l	50.0	ND	145	37-168			
Diazinon	10.0	5.2	10	ng/l	50.0	ND	99	36-153			
Surrogate(s) 1,3-Dimethyl-2-nitrobenzene	551			ng/l	500		110	76-128			
Triphenyl phosphate	673			ng/l	500		135	40-163			
Matrix Spike Dup (W9D1502-MSD1)	Source	: 9D24059-0	01	Р	repared: 04/24/	19 Analyzed: (05/14/19				
Chlorpyrifos	62.9	6.9	10	ng/l	50.0	ND	126	37-168	14	30	
Diazinon	.2.0	5.2	10	ng/l	50.0	ND	84	36-153	17	30	
Surrogate(s) 1,3-Dimethyl-2-nitrobenzene	556			ng/l	500		111	76-128			
Triphenyl phosphate				ng/l	500		136	40-163			

9D24059 Page 2 of 3 14859 Clark Avenue, City of Industry CA, 91745 | Phone: (626) 336-2139 | Fax: (626) 336-2634



Certificate of Analysis

FINAL REPORT

Notes and Definitions

ltem	Definition
BS-03	The recovery of this analyte in the BS/LCS was outside the control limits. The sample result was accepted based on another acceptable BS/LCS and/or MS and MSD that meet BS criteria.
J	Estimated conc. detected <mrl and="">MDL.</mrl>
ND	NOT DETECTED at or above the Method Reporting Limit (MRL). If Method Detection Limit (MDL) is reported, then ND means not detected at or above the MDL.
Dil	Dilution
dry	Sample results reported on a dry weight basis
RPD	Relative Percent Difference
% Rec	Percent Recovery
Source	Sample that was matrix spiked or duplicated.
MDL	Method Detection Limit
MRL	The minimum levels, concentrations, or quantities of a target variable (e.g., target analyte) that can be reported with a specified degree of confidence. The MRL is also known as Limit of Quantitation (LOQ) and Detection Limit for Reporting (DLR)
MDA	Minimum Detectable Activity
NR	Not Reportable
TIC	Tentatively Identified Compound (TIC) using mass spectrometry. The reported concentration is relative concentration based on the nearest internal standard. If the library search produces no matches at, or above 85%, the compound is reported as unknown.

Any remaining sample(s) will be disposed of one month from the final report date unless other arrangements are made in advance. An Absence of Total Coliform meets the drinking water standards as established by the California State Water Resources Control Board (SWRCB) All results are expressed on wet weight basis unless otherwise specified.

All samples collected by Weck Laboratories have been sampled in accordance to laboratory SOP Number MIS 002.

Reviewed by:







Regina Giancola **Project Manager**

> EPA-UCMR #CA00211 • HW-DOH # • ISO 17025 #L2457.01 • LACSD #10143 • NELAP-CA #04229CA • NELAP-OR #4047 • NJ-DEP #CA015 • NV-DEP #NAC 445A • SCAQMD #93LA1006

This is a complete final report. The information in this report applies to the samples analyzed in accordance with the chain-of-custody document. Weck Laboratories certifies that the test results meet all requirements of TNI unless noted by qualifiers or written in the Case Narrative. This analytical report must be reproduced in its entirety.

Page 3 of 3 14859 Clark Avenue, City of Industry CA, 91745 | Phone: (626) 336-2139 | Fax: (626) 336-2634

TRAETIGE

			Time of Time of Tempo. Velocity Check of Check o	Time of Reedings: 072. ph 6.96 pt unit Temp 18.74 Gyr: Velocity 6.0 these Field reedings 90 Checked by: 24.75 DatesTime: 4.24.75 Com	Time of Temp. Veloci Veloci Check of C	Time of Temp. Vetoci Check Check Check Check Heed Heed Heed	Time C Fred r Fred r Check Check Check Hold	Time of Field of Fiel	Time of Reedings: 032.5 pH 6.96 pt unit Temp 18.34 (gre Vetocity 0.0 these Checked by: 24.75 / 03 Deterrine: 4.24.75 / 03 Extract within 24-fours of earrging Hood Hood Hood
	des. Chlotene + PCBs only (ESOB)	foncial (mothers a Lungs out) (conc)							
	——————————————————————————————————————	Cyloribitujos' Dissenson (EeSS S)		× Chlorpyridos, Diazeron (E626.2)	T × Chlorpyrides, Diazeron (E626 2)	T × Chlorpyrdos, Diazeron (E625.2)	x × Chlorpyrifos, Diezeron (E626.2)	T Chlorpyridos, Diezeron (E626.2)	T × Culoublujos, Diezeron (E626.2)
P &	Manager: Katherine Miller Mac 520.904 6944 (cell) Mark Dominick Manager: Kathertre Miller Manager: Kathertre Miller Manager: Mark Dominick Manager: Mark Dominick Manager: Mark Dominick Manager: Mark Dominick Manager: Mark Manager: Mark Manager: Mark Manager: Mark Manager: Manag	10 ect Manager. Katherine Miller 10. 289 3606, 520.904 8944 (cell) Field Manager. Mark Dominick 12. 234. 5033, 818.599 0702 (cell) # of Cont. Preservative Boate# Miswisco Field # of Cont. Preservative Boate# Mi	70.299 3606, 520.904, 8844 (cell) Field Manager. Katherine Miller 70.299 3606, 520.904, 8844 (cell) Field Manager. Mark Dominick 8.234, 5033, 818, 599 0702 (cell) # of Cont. Preservative Boote # MSIMSO Colect Manager	10 10 10 10 10 10 10 10	10 10 10 10 10 10 10 10	10 10 10 10 10 10 10 10	10 10 10 10 10 10 10 10		
Sestiments's services under this CCC shull be partained in accordance with the TSCs while Benick Service Agreements 5014-86 Featonemes by und between things & Adams, the the debtained and mile and affiliative affiliative and affiliative a	Project 520.289 Field N Field N 978.234	### Project Manager. Katherine 520.289.8606, 520.904.6844 Feld Manager. Mark Domin 978.234.5033, 818.599.0702 ###################################	Project Manager. Katherine	Project Manager. Katherine	Project Manager. Katherine	Project Manager: Katherine	Project Manager: Katherine	Project Manager: Katherine 520.289.8606, 520.904.8944	Project Manager. Katherine 520,289.8606, 520.904.6944 Field Manager. Mark Domi 978,234.5033, 818.599 0702 WS 11. Glass Amber 6 HCI WS 11. Class Amber 2 HCI
520,289	520.289 Field N 978.234	520,289.8606, 520.904.8944 Feld Manager. Mark Domit 978.234.5033, 818.599 0702 978.234.5033, 818.599 0702 978.234.5033, 818.599 0702 978.234.5033, 818.599 0702 978.234.5033, 818.599 0702	520,289,8606,520,904,6844 Field Manager. Mark Domit 978,234,5033,818,599 0702 84rx Container Type # of Cont. Preservative WS 250 mt Poly 3 HNOs, WS 11, Glass Amber 6 HCI	520,289,8606,520,904,6844 Field Manager. Mark Domin 978,234,5033,818,599 0702 978,234,5033,818,599 0702 144,000 148,000 148,000 148,000 148,000 148,000 148,000 148,000 148,000 148,000 148,000 148,000 148,000	Feld Manager. Mark Domings Feld Mark Domi	### 520,289,8606,520,904,8944 ### Feld Manager Mask Domin 978,234,5033,818,599,0702 ### Container Type # of Cont. Preservative ### 11 Glass Amber 6 HCT ### 11 Glass Amber 2 None	### 520,289,3606,520,904,8944 #### Feld Manager. Mark Domin ### Contents Type # of Cont. Preservative ### 256 mt Poly 3 HNO, WS 11, Glass Amber 6 None WS 11, Class Amber 2 HCI WG 11, Class Amber 2 None	### 520,289,3606,520,904,8944 ### Feld Manager. Mark Domin ### Container Type # of Cont. Preservative ### 11. Glass Amber 6 Hich ### 11. Glass Amber 2 Hich ### 11. Glass Amber 3 Hich ### 12. Glass Amber 3 Hich ### 13. Glass Amber 3 Hich ### 14. Glass Amber 3 Hich ### 15. G	520,289,8606,520,904,6844
	lanagar. Mark Dominick 5033, 818.599 0702 (cell)	Field Manager Mark Dominick 978.234.5033, 818.599 0702 (cell) Sample Contemns Type # of Cont. Preservative Bottle # MSMSO	Feld Manager Mark Dominick	Field Manager Mark Dominick	Sample Field Manager Mark Dominick	Sample Field Manager Mark Dominick	Field Manager Mark Dominick	Field Manager Mark Dominick	Sample Field Manager Mark Dominick

Chief Information Sub Context Lab)	Lab PM: Patel, Urvashi E-Maii Urvashi patel@testamericainc.com	Carner Tracking No(s):	COCYG
Compary Compary Compary Weck Laboratories, Inc. Meck Laboratories, Inc. Doub Date Requested (days): TAT Requested (days): Cat. 917451396 Proper Final Recip MPDES SSFL outfals Sample Date Final Recip MPDES SSFL outfals Sample Identification - Cifent ID (Lab ID) Sample ID (Lab	E-Mail. urvashi patel@testamericainc.com Accondiatons Beneiral (Sea ente)	•	440-137643.1
Adress Adres Adre	Acceptations Received (See note):	State of Organ: California	Page 1 of 1
Address Addres	State Program - California		Job #: 440-239842-1
City of Industry Size Zin City of Industry Size Size Size Size Size Size Size Size	Analysis	Analysis Requested	Preservation Codes:
Proper Emair Boeing NPDES SSFL outfalts Boeing NPDES SSFL outfalts Sample Sample Identification - Client ID (Lab ID) Sample Date Sample Identification - Client ID (Lab ID) Sample ID (Lab ID) Sample Identification - Client ID (Lab ID) Sample ID (Lab ID) Sa			B - NaCH C - Zn Acetata D - Nitric Acid E - NattSC4
Emair Project Name Boeing NPDES SSFL outfalls Sample Sample Identification - Client ID (Lab ID) Sample Identification - Client ID (Lab ID) Sample Identification - Client ID (Lab ID) Sample Date Time Gagaia Arroyo_Simi_20190424_Grab (440-238942-1) A/24/19 Pacific Project Sample Identification - Client ID (Lab ID) Sample I		. = 1 2.]	- ' -
Sample Identification - Client ID (Lab ID) Sample Date Time G-can Arroyo_Simi_20190424_Grab (440-238842-1) Arroyo_Simi_20190424_Grab (440-238842-1) Arroyo_Simi_abration are subject to charge. TestAmerica Laboratories, inc. places the ownershy of method. Note: Since laboratory accreditation in the State of Ongar isted above for analysatestsmatick being analyzed, the samples must Laboratories, inc. places the ownershy of Custods.	nd Ch		I. ke J. Di Water
Sample Identification - Client ID (Lab ID) Sample G=com Sample (C=com Sample Identification - Client ID (Lab ID) Arroyo_Simi_20190424_Grab (440-239842-1) Arroyo_Simi_20190424_Grab (540-239842-1)	s nont	Bulek	K - EDIA W - pH 4-5 1 EDA Z - other (specify)
Sample Identification - Cifent ID (Lab ID) Sample Date Time Garaca Arroyo_Simi_20190424_Grab (440-239842-1) Arroyo_Simi_20190424_Grab (440-239842-1) Arroyo_Simi_20190424_Grab (440-239842-1) Arroyo_Simi_20190424_Grab (440-239842-1) Pacific Pacific Note Since laboratory accreditations are subject to change. TestAmerica Laboratores, inc. places the ownership of method, above for analysas/lests/marks being analyzed, the samples must laboratories, inc. alternion in the State of Ongan tasked above for analysas/lests/marks being analyzed, the samples must laboratories, inc. alternion in the State of Ongan tasked above for analysas/lests/marks being analyzed, the samples must laboratories, inc. alternion in method, and of Custody	94 (0) F G-5	100 30	Oditer:
Sample Identification - Cifent ID (Lab ID) Arroyo_Simi_20190424_Grab (440-239842-1) Arroyo_Simi_201900424_Grab (440-239842-1) Arroyo_Simi_201900424_Grab (440-239842-1) Arroyo_Simi_20190424_Grab (440-239842-1)	Matrix The Matrix The (Newstar, Street, Street	and	
Arroyo_Simi_20190424_Grab (440-239842-1) 4/24/19 07:30 Pacific	X		Special instructions/Note:
Note: Since laboratory accreditations are subject to charge. TestAmerica Laboratores, inc. places the ownership of method, sourcetily maintain accreditation in the State of Origin listed above for analyses/lests/matrix being analyzed, the samples must laboratories, his attention immediately if all requested accreditations are current to date, return the signed Chain of Custod	Water X		Deliver same day as pick up -24 hour hold time for 525 2 -2 ompds!
Note Since taboratory accreditations are subject to charge. TestAmerica Laboratores, inc. places the ownerstup of method is currently maintain accreditation in the State of Origin tisfed above for analyses/tests/matrix being analyzed, the samples must Laboratories, inc. attention immediately if all requested accreditations are current to date, return the signed Chain of Custod.			
Note: Since laboratory accreditations are subject to change, TestAmerica Laboratories, inc. places the ownership of method. I courently maintain accreditation in the State of Origin Issed above for analysis/tests/matrix being analyzial, the samples must be taboratories, the attention immediately field requested accreditations are current to date, return the signed Chain of Custodi.			
Note Since aboratory accreditations are subject to charge. TestAmerica Laboratores, inc. places the ownership of method, s currently maintain accreditation in the State of Origan Issed above for analysis/lests/matrix being analyzed, the samples must be Laboratories, inc. attention immediately if all requested accreditations are current to date, return the signed Chain of Custod			
Note Since taboratory accreditations are subject to charge, TestAmerica Laboratores, inc. places the ownerstup of method, sourcently maintain accreditation in the State of Ongar issed above for analysextests/matrix being analyzed, the samples must Laboratories, inc. attention immediately if all requested accreditations are current to date, return the signed Chain of Custodi			
Note Since laboratory accreditations are subject to change. TestAmerica Laboratories, Inc. places the ownership of method, connently maintain accreditation in the State of Ongar listed above for analysis/tests/marks being analyzed, the samples must be aboratories, fine attention immediately if all requested accreditations are current to date, return the signed Chain of Custody.			
	is anayte & accrecitation compliance upon out subcontract laborate be stropped back to the TestAmence laboratory or other mature lody affesting to band complicance to TestAmence Laboratores.	retories. This sample shipment is forwarded stones will be provided. Any changes to according	i under chan-of-custody. If the laboratory does n editation status should be brought to TestAmento
Possible Hazard Identification	Sample Disposal (A fee may	Sample Disposal (A fee may be assessed if samples are retained longer than 1 month)	ned forger than 1 month)
Deliverable Requested: I, II, IV, Other (specify) Primary Deliverable Rank: 2	Special Instructions/QC Requirements	ements:	ING COL
Empty Xit Relinquished by:	Time:	Method of Shipment,	
Reinquistred by:	Company Received by:	Date/Time	Сопралу
Reinquisted by:	Company Received by:	Date/Time	Company
Reinquistied by	Company Received by:	Oate/Trne.	Соправу
Custody Seals Intact: Custody Seal No.:	Cooler Temperature(s) °C and Other Remarks	ther Remarks	

Client: Haley & Aldrich, Inc.

Job Number: 440-239842-1

Login Number: 239842 List Source: Eurofins TestAmerica, Irvine

List Number: 1

Creator: Bonta, Lucia F

Creator: Bonta, Lucia F		
Question	Answer	Comment
Radioactivity wasn't checked or is = background as measured by a survey meter.</td <td>True</td> <td></td>	True	
The cooler's custody seal, if present, is intact.	N/A	Not present
Sample custody seals, if present, are intact.	N/A	Not Present
The cooler or samples do not appear to have been compromised or tampered with.	True	
Samples were received on ice.	True	
Cooler Temperature is acceptable.	True	
Cooler Temperature is recorded.	True	
COC is present.	True	
COC is filled out in ink and legible.	True	
COC is filled out with all pertinent information.	True	
Is the Field Sampler's name present on COC?	True	
There are no discrepancies between the containers received and the COC.	True	
Samples are received within Holding Time (excluding tests with immediate HTs)	True	
Sample containers have legible labels.	True	
Containers are not broken or leaking.	True	
Sample collection date/times are provided.	True	
Appropriate sample containers are used.	True	
Sample bottles are completely filled.	True	
Sample Preservation Verified.	N/A	
There is sufficient vol. for all requested analyses, incl. any requested MS/MSDs	True	
Containers requiring zero headspace have no headspace or bubble is <6mm (1/4").	True	
Multiphasic samples are not present.	True	
Samples do not require splitting or compositing.	True	
Residual Chlorine Checked.	N/A	

Eurofins TestAmerica, Irvine

Annual Comprehensive Site Compliance Evaluation Report

ANNUAL COMPREHENSIVE SITE COMPLIANCE EVALUATION REPORT REPORTING YEAR JULY 1, 2018 – JUNE 30, 2019

This Annual Comprehensive Site Compliance Evaluation Report (Report) was prepared for The Boeing Company (Boeing) Santa Susana Field Laboratory (Site), located in Simi Hills, Ventura County, California in general accordance with Attachment G (Section IX.D.) of the Site's Waste Discharge Requirements (National Pollutant Discharge Elimination System [NPDES] Permit No. CA0001309, CI No. 6027). This Report evaluates compliance with the Site-Wide SWPPP during reporting year July 1, 2018 – June 30, 2019. The Annual Comprehensive Site Compliance Evaluation (Annual Evaluation) was conducted between May 20 and 23, 2019 by Haley & Aldrich:

- 1. Dwayne Baluran, QSP, CESSWI
- 2. Mark Dominick, PG, QSD

The Inspectors observed minor amounts of sediment delivered or accumulated around sediment control BMPs due to the areas upstream from most of the BMPs being well-vegetated with a diversity of plants including:

- California sagebrush
- Purple sage
- Deerweed
- Purple needlegrass
- Chamise
- Toyon
- Brome
- Fescue
- Climbing penstemon
- Buckwheat
- California bush sunflower
- Black sage

REVIEW OF VISUAL OBSERVATIONS RECORDS AND SAMPLING AND ANALYSIS RESULTS

For reporting year July 1, 2018 – June 30, 2019 the Inspectors reviewed all inspection forms during the Annual Evaluation, up to May 2019, that documented inspections/visual observations. All inspection forms that were completed for the reporting year after the Annual Evaluation were reviewed by June 30, 2019; each inspection form was complete or revised as needed. A process exists and has been implemented for non-compliance items to be properly evaluated and corrected.

Sampling and analysis results are evaluated in each quarterly Discharge Monitoring Report (DMR).

ANNUAL COMPREHENSIVE SITE COMPLIANCE EVALUATION REPORT REPORTING YEAR JULY 1, 2018 – JUNE 30, 2019

POTENTIAL POLLUTANT SOURCE VISUAL INSPECTION

For reporting year July 1, 2018 – June 30, 2019, the Inspectors conducted visual inspections at the Site during the Annual Evaluation at buildings, equipment, and surrounding areas to evaluate the status of existing potential pollutant sources. Areas where known potential pollutants exist have Best Management Practices (BMPs) implemented to minimize and/or eliminate the potential for pollutant releases. No additional areas were identified that require additional BMPs.

BEST MANAGEMENT PRACTICE REVIEW

For reporting year July 1, 2018 – June 30, 2019, the Inspectors reviewed and evaluated the structural and non-structural BMPs at the Site during the during the Annual Evaluation. The Inspectors determined the BMPs were adequate, properly implemented and required minor maintenance and in compliance with the SWPPP and BMP Plan. The onsite evaluation did result in recommendations which the Inspectors identified on the inspection forms and verified that the corrective actions were completed prior to the issuance of the Second Quarter DMR or scheduled to be completed during the Third Quarter of 2019.

SWPPP REVISIONS AND SCHEDULE

The Los Angeles Regional Water Quality Control Board (Regional Board) adopted the 2015 NPDES Permit No. R4-2015-0033 on February 12, 2015, effective April 1, 2015, to revise the existing 2010 NPDES Permit No. R4-2010-0090. A revised SWPPP was submitted to the Regional Board in accordance with the terms of the new 2015 Permit on June 30, 2016. The most recent Site-Wide SWPPP was updated in accordance with the terms of the 2015 Permit and submitted to the Regional Board on December 14, 2018 as version 5. Version 6 of the SWPPP will be completed in the fall 2019 based on observations made during the Annual Evaluation. Revisions include:

- Updated text to Surface Water Discharges (section 2.4.1);
- Added text to Surface Water Ponds (section 2.4.2);
- Added text to Surface Water Monitoring Locations (section 2.4.3);
- Added text to Groundwater Treatment (section 2.5.2);
- Updated text to Inactive and Non-Operational Areas (section 2.7);
- Updated text to Area I (section 2.8.1.1);
- Removed text from Area IV (section 2.8.1.4);
- Updated text to Dust and Particulate Generating Activities (section 2.8.2);
- Added text to Non-Stormwater Discharges (section 2.8.4);
- Added text to Potential Soil Erosion (section 2.8.5);
- Added text to Northern Drainage (section 2.8.6.1);
- Updated text to Interim Soil Removal Actions (section 2.8.6.2);

ANNUAL COMPREHENSIVE SITE COMPLIANCE EVALUATION REPORT REPORTING YEAR JULY 1, 2018 – JUNE 30, 2019

- Added text to Pollutants with Potential to be Present (section 3.2);
- Updated text to Good Housekeeping and Preventative Maintenance (section 4.1.1);
- Added text to Erosion Control and Site Stabilization (section 4.1.7);
- Added text to New BMPs to be Implemented (section 4.3);
- Updated figures;
- Updated BMP Plan (Appendix B);
- Updated SPRP (Appendix E); and
- Updated inspection form (Appendix F).

NON-COMPLIANCE INCIDENTS AND CORRECTIVE ACTIONS TAKEN

As part of the Annual Evaluation, the Inspectors reviewed the non-compliance issues (Permit Limit exceedances) discussed in the DMRs and reviewed the corrective actions during the evaluation period. The Inspectors have determined that the corrective actions were adequate and appropriate and have been completed. During the onsite portion of the annual evaluation, minor recommendations were made to Boeing and the Inspectors have determined that the recommendations were either completed prior to the issuance of the Second Quarter DMR or scheduled to be completed during the Third Quarter of 2019.

CERTIFICATION

Per NPDES Permit Appendix G, Section IX.D, the signature and certification requirements for this evaluation report are included in the DMR text.

APPENDIX F

Second Quarter 2019 Bioassessment Sampling Report

Date: June 10th, 2019

To: Katherine Miller

Haley & Aldrich

600 South Meyer Avenue, Suite 100

Tucson, AZ 85701-2554

From: Scott Johnson

Laboratory Director

Aquatic Bioassay and Consulting Laboratories

29 N. Olive St. Ventura, CA 93001



RE: BIOASSESSMENT SAMPLING FOR THE BOEING COMPANY AT THE SANTA SUSANA FIELD LABORATORY (2019)

The Bioassessment Sampling and Analysis Plan for The Boeing Company at the Santa Susana Field Laboratory (SSFL) specifies that spring/summer bioassessment sampling occur from four to six weeks following the last major storm event of the 2019 rain season. This time period was established by, and is included in, the state-wide bioassessment protocols established by the State of California's Surface Water Ambient Monitoring Program (SWAMP 2016). Flowing water through a stream reach over this period of time is necessary for the aquatic benthic macroinvertebrate (BMI) community that might reside there to become established and ensures that valid BMI samples will be collected.

The 2018 to 2019 rain year was characterized by above average rainfall amounts. Between July, 2018 and April, 2019 a total of 24.84 inches of rain fell on the SSFL property. The last significant rainfall occurred in March (total = 2.96 inches) (Figure 1). On May 1st, 2019, two days after trace rain (0.04 inches) fell, the two NPDES permitted sites on the SSFL were visited by Aquatic Bioassay and Consulting Laboratory Biologists to determine if bioassessment samples could be collected. Neither SSFL-001 nor SSFL-006 had flow and both were completely dry across their entire reaches (see photos).

If you have any questions regarding this memo or future sampling plans, please contact me directly.

Sincerely,

Scott Johnson Laboratory Director 805 643 5621 x 11

scott@aquaticbioassay.com



SSFL Rainfall (July 2018 thru April 2019) 8.0 6.0 Rainfall (inches) 4.0 2.0 0.0 Sep-18 Oct-18 Nov-18 Dec-18 Jan-19 Feb-19 Mar-19 Apr-19 Aug-18

Figure 1. Rainfall (inches) measured July 2018 thru April 2019 at SSFL.



Figure 2. Photos taken downstream and upstream of each permitted discharge point from the SSFL property (2019).

