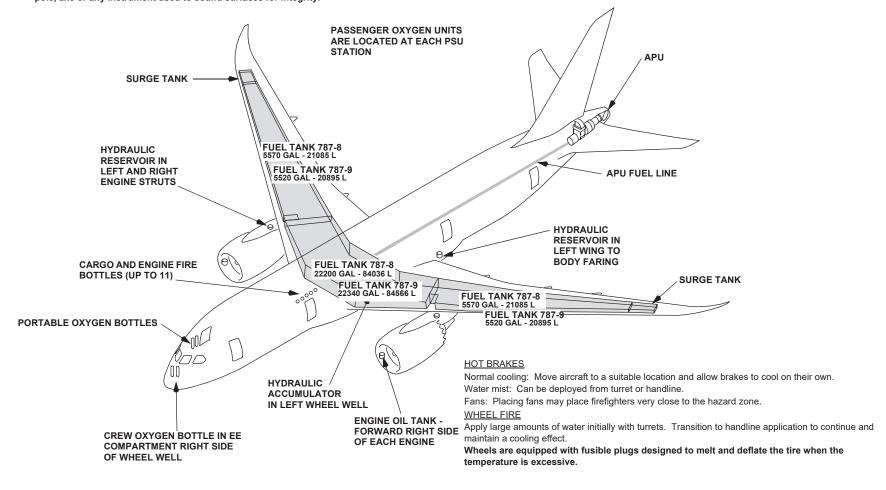


FLAMMABLE MATERIAL LOCATIONS

CAUTION: Rescue crews wearing full PPE to include SCBA's must use caution when moving across sections of aircraft that have been exposed to fatigue or fire as the result of an accident.

Crews need to verify the integrity of the surface area before moving their weight and equipment across it. Signs could include but are not limited to deformity of structure, visual signs of flame impingement or uneven surfaces. Surface integrity can be checked with a pike pole, axe or any instrument used to sound surfaces for integrity.

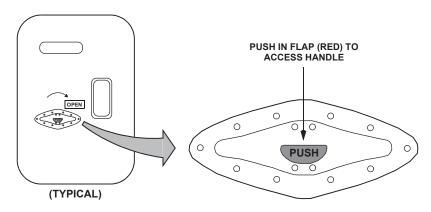


WARNING: Approach landing gear trucks from forward or aft at a 45 degree angle when approaching hot brakes or fighting a wheel fire, as rims and tires may pose a fragmentation hazard.



EMERGENCY RESCUE ACCESS-1

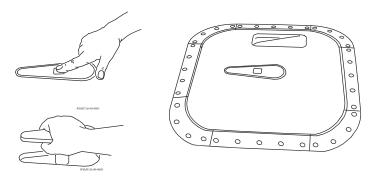
1 ENTRY/SERVICE DOOR EXTERNAL HANDLE



TO OPEN DOOR:

- 1. PUSH IN RED FLAP.
- 2. PULL HANDLE FROM RECESS.
- 3. ROTATE HANDLE 180 DEGREES IN THE DIRECTION OF THE "OPEN" ARROW.
- 4. PULL DOOR OUTWARD.

2 CREW OVERHEAD ESCAPE HATCH EXTERNAL HANDLE

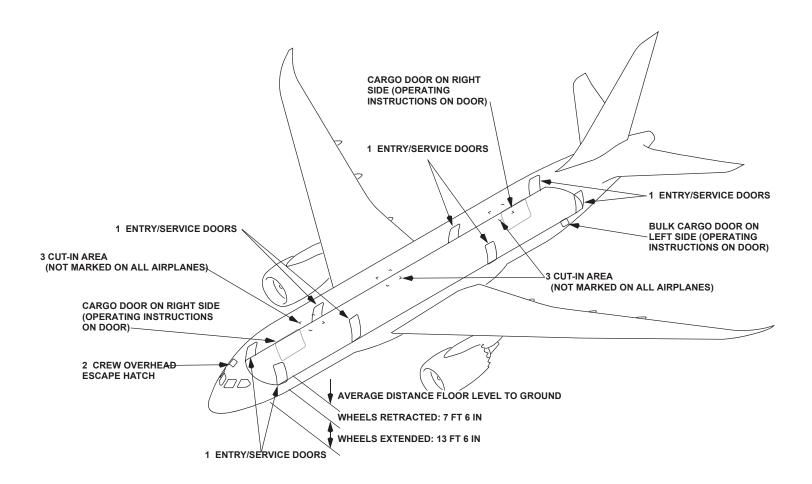


TO OPEN HATCH:

- 1. PUSH RELEASE TRIGGER ON HANDLE (HANDLE WILL SPRING OUT FROM RECESS APPROXIMATELY 3 INCHES).
- 2. ROTATE HANDLE 180°.
- 3. PUSH HATCH INWARD.

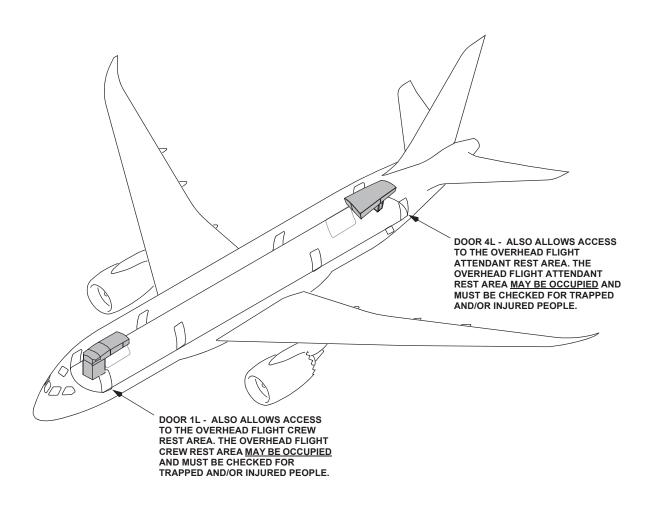


EMERGENCY RESCUE ACCESS-2



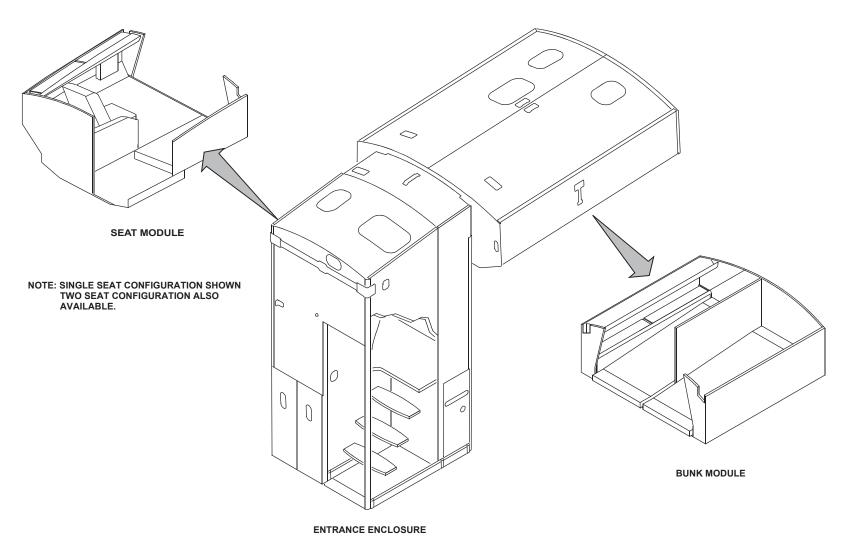


EMERGENCY RESCUE ACCESS-3





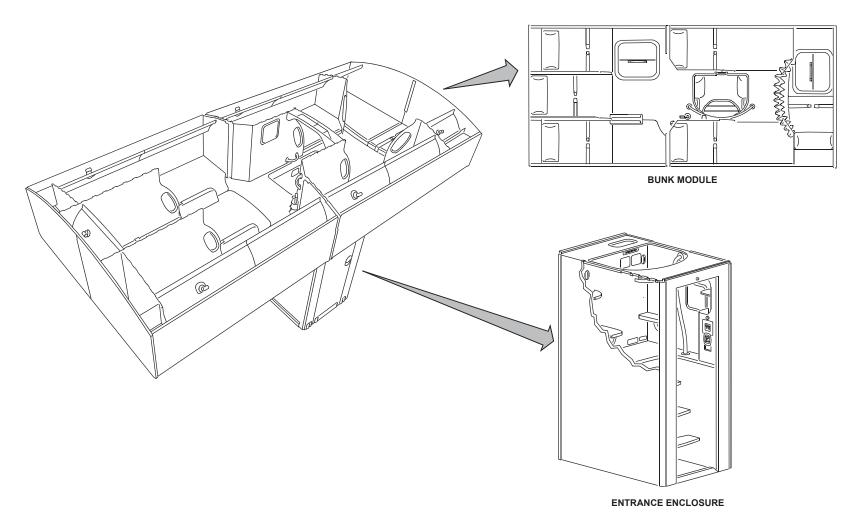
EMERGENCY RESCUE ACCESS-4



OVERHEAD FLIGHT CREW REST AREA



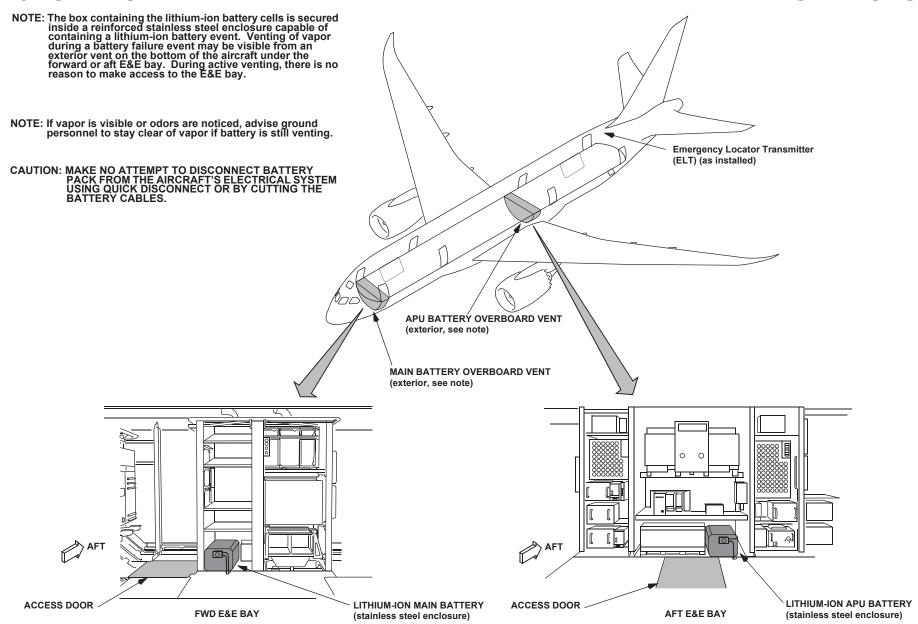
EMERGENCY RESCUE ACCESS-5



OVERHEAD FLIGHT ATTENDANT REST AREA

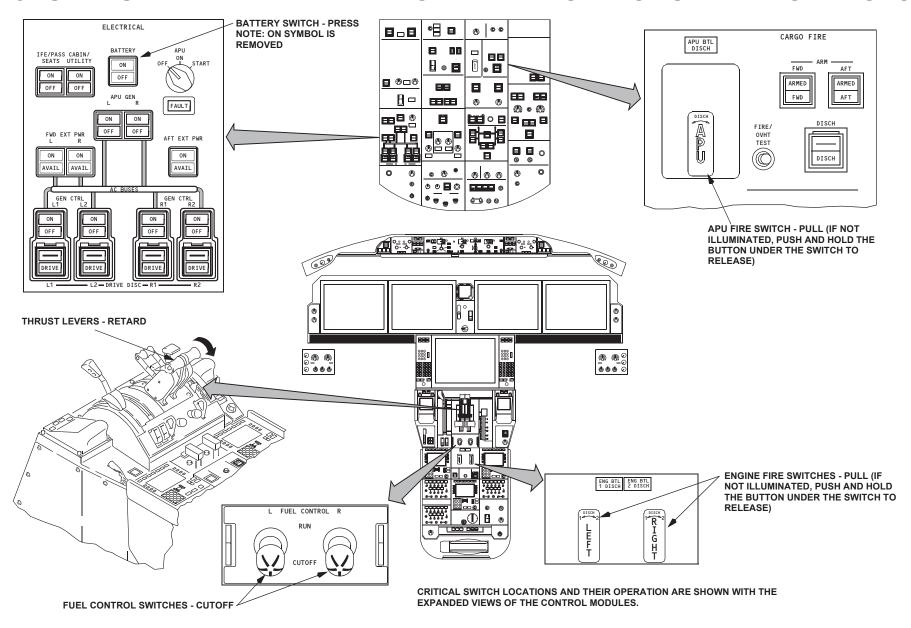


BATTERY LOCATIONS



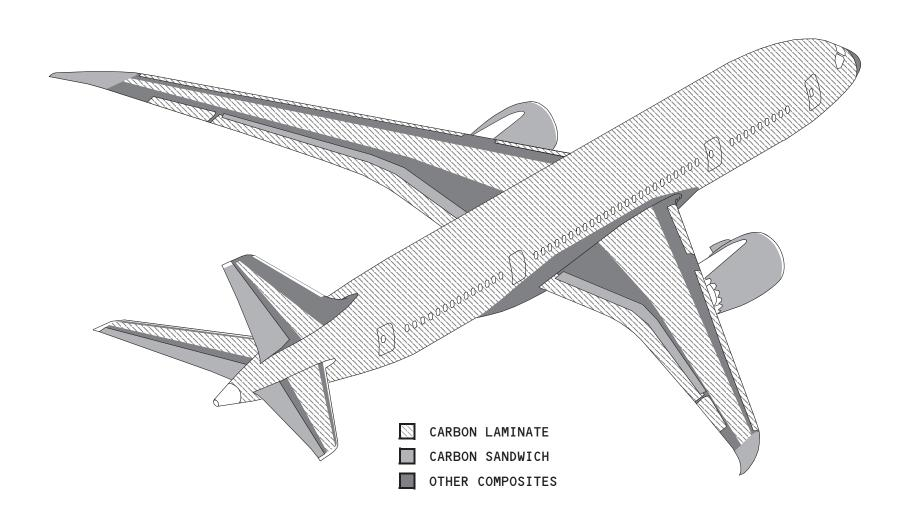


FLIGHT DECK CONTROL SWITCH LOCATIONS





COMPOSITE MATERIALS LOCATIONS





PASSENGER SEATBELT AIRBAGS

Passenger Seatbelt Airbags

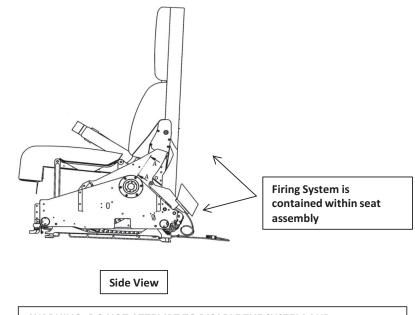
NOTE: Some models have optional seatbelt airbags. These seatbelts are noticeably thicker due to the airbag mechanism.

Lap Inflatable Seatbelt

Front View

Note: Firing system is contained in seat assembly and consists of a high pressure (up to 7,400 psi) compressed gas cylinder (inflator) that is actuated by an independent battery.

CAUTION: AVOID AREA IN FRONT OF THE UNDEPLOYED AIRBAG SEAT. DO NOT PLACE EQUIPMENT ON OR NEAR THE SEAT, STAND CLEAR OF UN-DEPLOYED AIRBAGS.



WARNING: DO NOT ATTEMPT TO DISABLE THE SYSTEM AND NEVER ASSUME THAT DISCONNECTING POWER WILL DISABLE THE AIRBAG SYSTEM. THIS SHOULD ONLY BE DONE BY PROPERLY TRAINED MECHANICS.